

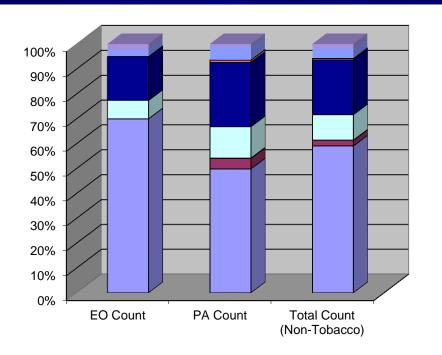
Rational Drug Therapy Program

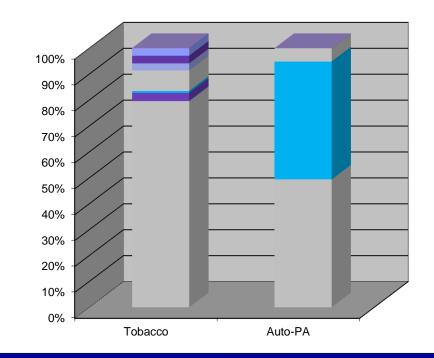
WVBMS Drug Utilization Board September 28, 2016 Presented by Stephen A. Small, M.S., R.Ph. West Virginia University School of Pharmacy



June 2016 Program Summary

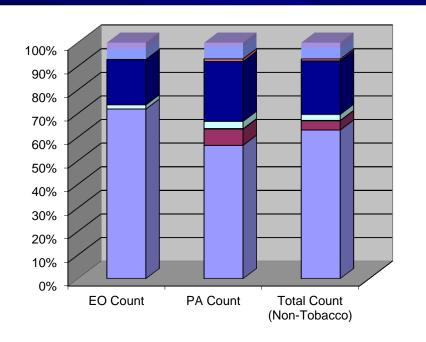
EO/PA Status	EO Count	% of EO Total	PA Count	% of PA Total	Total Count	% of Total
APPROVED	2558	69.93%	2160	49.82%	4718	59.02%
CALLTRACK	0	0.00%	181	4.17%	181	2.26%
CANCEL	0	0.00%	6	0.14%	6	0.08%
CLOSED	270	7.38%	548	12.64%	818	10.23%
DENIED	643	17.58%	1122	25.88%	1765	22.08%
INPROCESS	0	2.84%	37	0.85%	37	0.46%
MEDREVIEW	104	2.27%	230	5.30%	334	4.18%
PENDING	83	2.27%	52	1.20%	135	1.69%
Total Program	3658	43.02%	4336	50.99%	7994	94.01%
# Member ID# s	2531	1.45	3558	1.22	6089	1.31

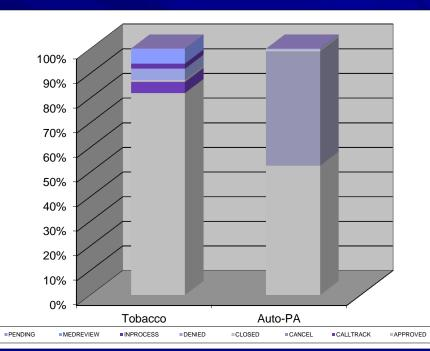




July 2016 Program Summary

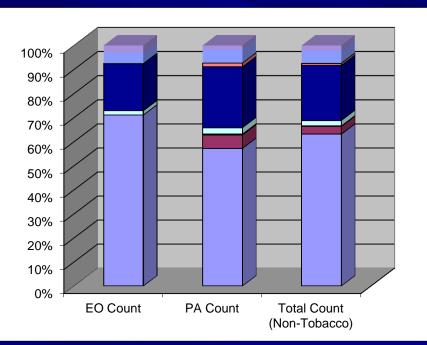
EO/PA Status	EO Count	% of EO Total	PA Count	% of PA Total	Total Count	% of Total
APPROVED	2192	71.89%	2390	56.57%	4582	62.99%
CALLTRACK	0	0.00%	290	6.86%	290	3.99%
CANCEL	0	0.00%	6	0.14%	6	0.08%
CLOSED	55	1.80%	133	3.15%	188	2.58%
DENIED	583	19.12%	1069	25.30%	1652	22.71%
INPROCESS	2	4.49%	48	1.14%	50	0.69%
MEDREVIEW	137	2.62%	220	5.21%	357	4.91%
PENDING	80	2.62%	69	1.63%	149	2.05%
Total Program	3049	39.33%	4225	54.50%	7274	93.83%
# Member ID# s	2271	1.34	3390	1.25	5661	1.28

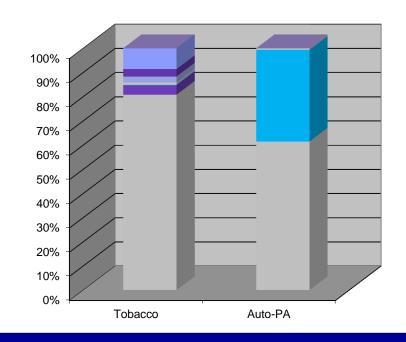




August 2016 Program Summary

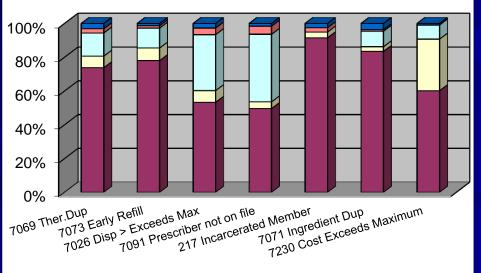
EO/PA Status	EO Count	% of EO Total	PA Count	% of PA Total	Total Count	% of Total
APPROVED	2538	71.11%	2752	57.27%	5290	63.17%
CALLTRACK	0	0.00%	269	5.60%	269	3.21%
CANCEL	0	0.00%	14	0.29%	14	0.17%
CLOSED	64	1.79%	130	2.71%	194	2.32%
DENIED	697	19.53%	1214	25.27%	1911	22.82%
INPROCESS	1	4.46%	73	1.52%	74	0.88%
MEDREVIEW	159	3.08%	271	5.64%	430	5.13%
PENDING	110	3.08%	82	1.71%	192	2.29%
Total Program	3569	40.08%	4805	53.96%	8374	94.04%
# Member ID# s	3424	1.04	4624	1.04	8048	1.04

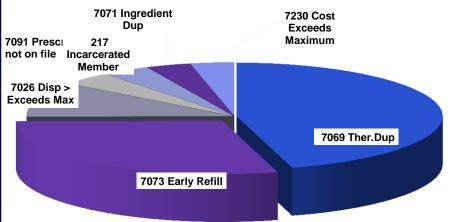




June 2016 Edit Overrides (EO)

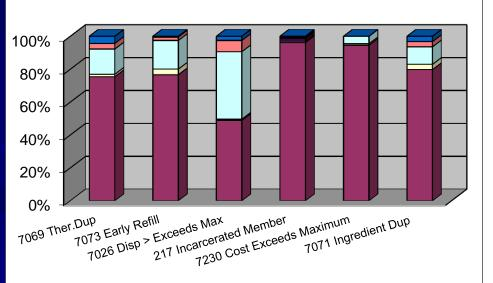
				7091	217	7071	7230 Cost
Edit Override	7069	7073 Early		Prescriber not	Incarcerated	Ingredient	Exceeds
Status	Ther.Dup	Refill	Exceeds Max	on file	Member	Dup	Maximum
APPROVED	73.78%	78.03%	53.31%	49.60%	91.53%	83.49%	60.19%
CLOSED	6.83%	7.43%	6.93%	4.00%	3.39%	2.75%	30.56%
DENIED	13.74%	11.80%	33.13%	40.00%	0.00%	9.17%	8.33%
INPROCESS	0.00%	0.00%	0.00%	0.00%	0.00%	0.00%	0.00%
MEDREVIEW	2.51%	1.42%	3.92%	4.80%	2.54%	0.92%	0.00%
PENDING	3.14%	1.31%	2.71%	1.60%	2.54%	3.67%	0.93%
Total EO's	1434	915	332	125	118	109	108

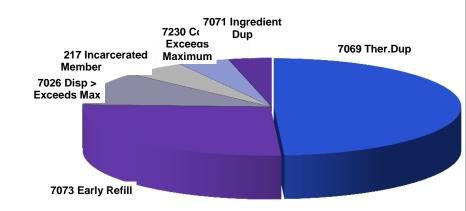




July 2016 Edit Overrides (EO)

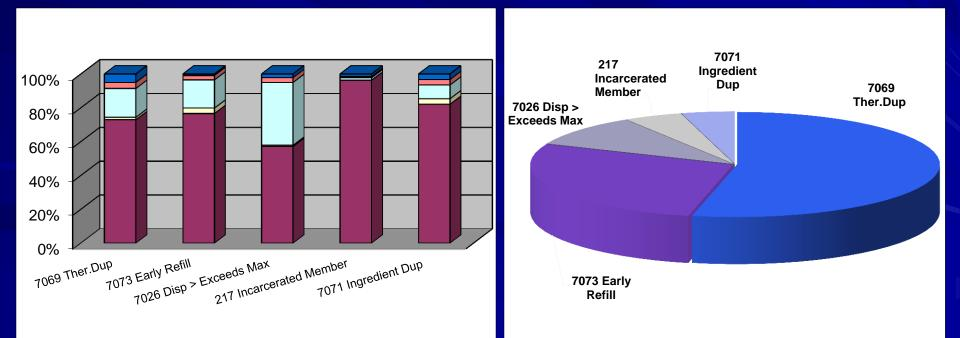
Edit Override Status	7069 Ther.Dup	7073 Early Refill	7026 Disp > Exceeds Max	217 Incarcerated Member	7230 Cost Exceeds Maximum	7071 Ingredient Dup
APPROVED	75.45%	76.66%	48.92%	96.24%	94.59%	79.79%
CLOSED	1.50%	3.40%	0.72%	0.00%	0.90%	3.19%
DENIED	15.31%	17.43%	41.01%	0.75%	4.50%	10.64%
INPROCESS	0.00%	0.00%	0.00%	1.50%	0.00%	0.00%
MEDREVIEW	3.39%	2.07%	6.83%	0.75%	0.00%	3.19%
PENDING	4.34%	0.44%	2.52%	0.75%	0.00%	3.19%
Total EO's	1247	677	278	133	111	94





August 2016 Edit Overrides (EO)

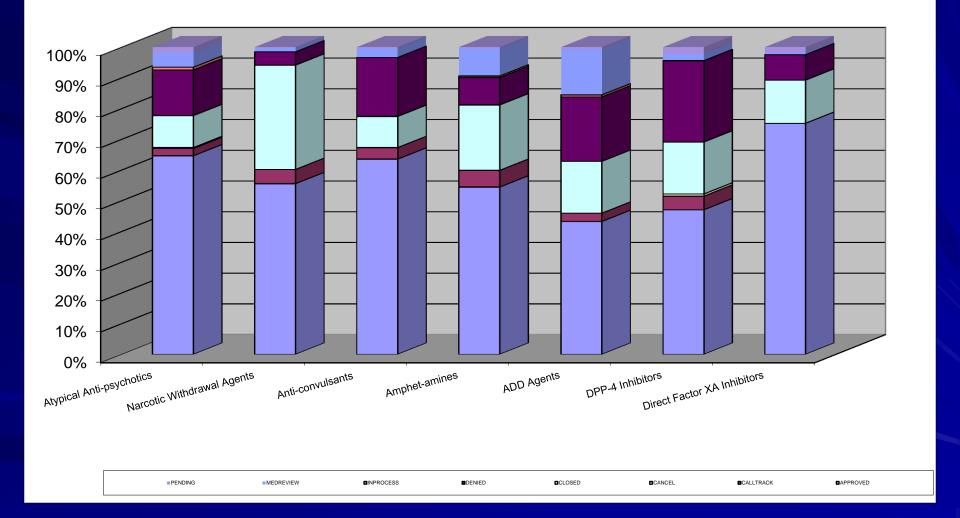
Edit Override		7073 Early	7026 Disp >	217 Incarcerated	
Status	7069 Ther.Dup	Refill	Exceeds Max	Member	7071 Ingredient Dup
APPROVED	72.98%	76.62%	57.14%	96.30%	82.11%
CLOSED	1.42%	3.23%	0.71%	0.00%	3.25%
DENIED	17.07%	16.67%	37.14%	1.48%	8.13%
INPROCESS	0.00%	0.00%	0.00%	0.00%	0.00%
MEDREVIEW	3.56%	2.61%	2.86%	0.74%	3.25%
PENDING	4.98%	0.87%	2.14%	1.48%	3.25%
Total EO's	1547	804	280	135	123



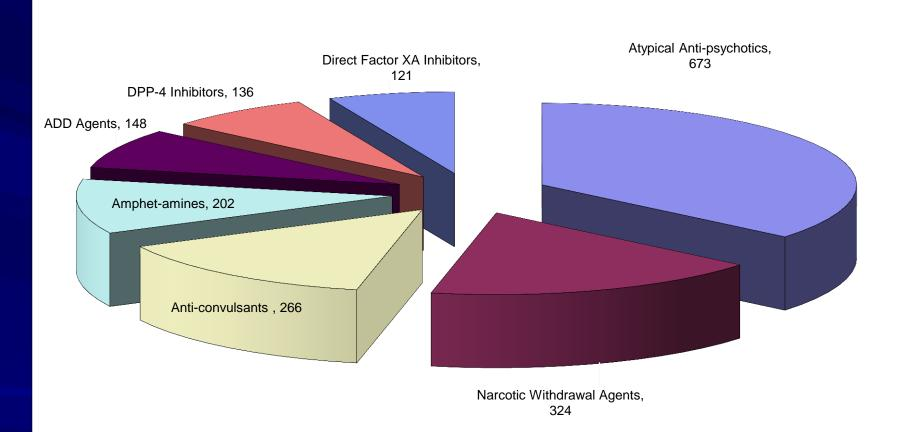
June 2016 Prior Approvals

	Atypical Anti- psychotics	Narcotic Withdrawal Agents	Anti- convulsants	Amphet- amines	ADD Agents	DPP-4 Inhibitors	Direct Factor XA Inhibitors
APPROVED	64.64%	55.56%	63.53%	54.46%	43.24%	47.06%	75.21%
CALLTRACK	2.38%	4.63%	3.76%	5.45%	2.70%	4.41%	0.00%
CANCEL	0.30%	0.00%	0.00%	0.00%	0.00%	0.74%	0.00%
CLOSED	10.40%	33.95%	10.15%	21.29%	16.89%	16.91%	14.05%
DENIED	14.86%	4.32%	19.17%	8.91%	20.95%	26.47%	8.26%
INPROCESS	0.89%	0.00%	0.00%	0.50%	0.68%	0.00%	0.00%
MEDREVIEW	4.75%	1.23%	3.01%	8.91%	14.86%	2.21%	0.83%
PENDING	1.78%	0.31%	0.38%	0.50%	0.68%	2.21%	1.65%
Totals	673	324	266	202	148	136	121

June 2016 PA Status Graph



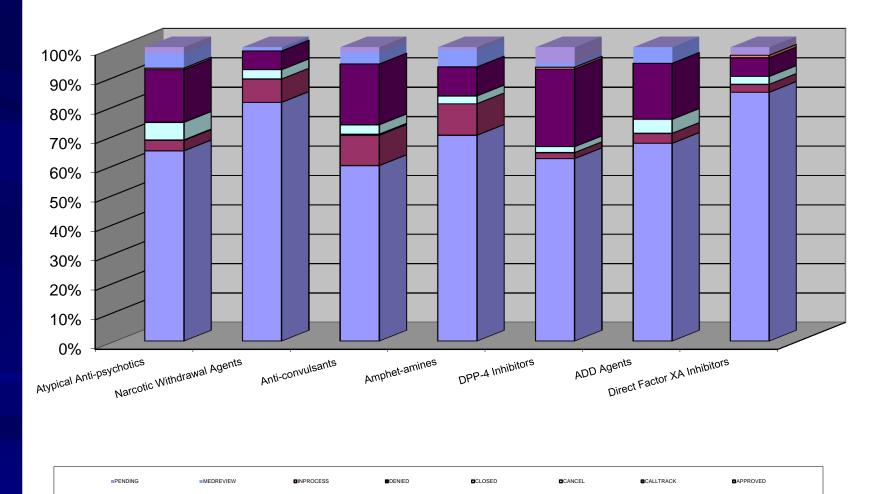
June 2016 PA Program Graph



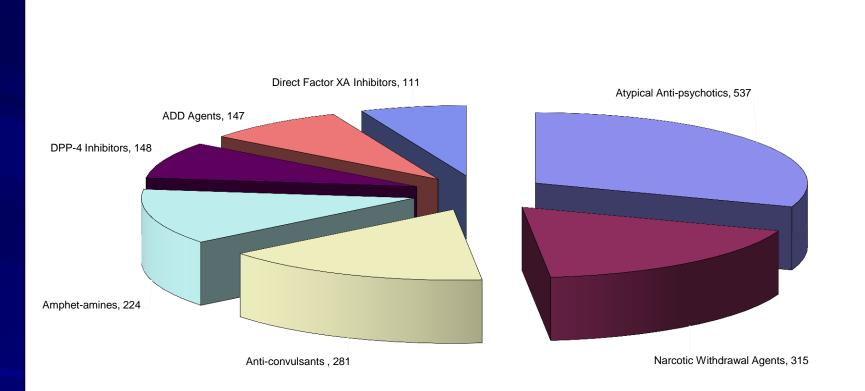
July 2016 Prior Approvals

	Atypical Anti- psychotics	Narcotic Withdrawal Agents	Anti- convulsants	Amphet- amines	DPP-4 Inhibitors	ADD Agents	Direct Factor XA Inhibitors
APPROVED	64.80%	81.27%	59.79%	70.09%	62.16%	67.35%	84.68%
CALLTRACK	3.54%	7.94%	10.32%	10.71%	2.03%	3.40%	2.70%
CANCEL	0.19%	0.00%	0.36%	0.00%	0.00%	0.00%	0.00%
CLOSED	5.96%	3.17%	3.20%	2.68%	2.03%	4.76%	2.70%
DENIED	17.88%	6.35%	20.64%	9.82%	26.35%	19.05%	6.31%
INPROCESS	0.56%	0.00%	0.00%	0.00%	0.68%	0.00%	0.90%
MEDREVIEW	5.03%	1.27%	3.91%	5.80%	1.35%	5.44%	0.00%
PENDING	2.05%	0.00%	1.78%	0.89%	5.41%	0.00%	2.70%
Totals	537	315	281	224	148	147	111

July 2016 PA Status Graph



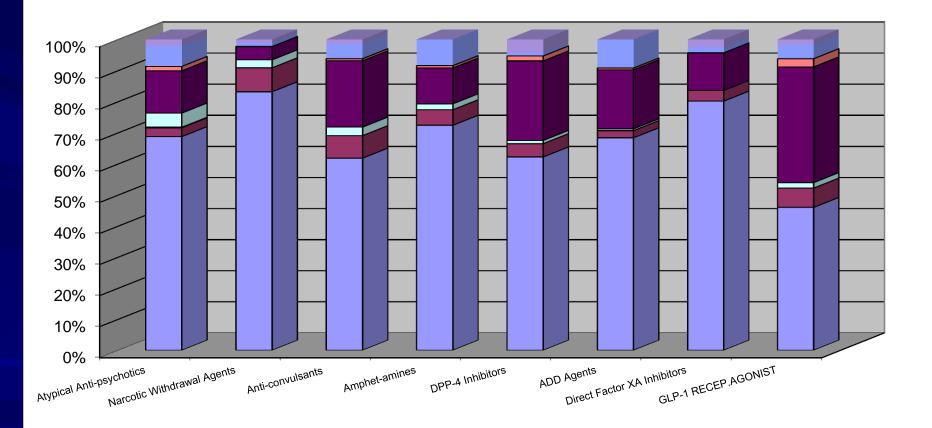
July 2016 PA Program Graph



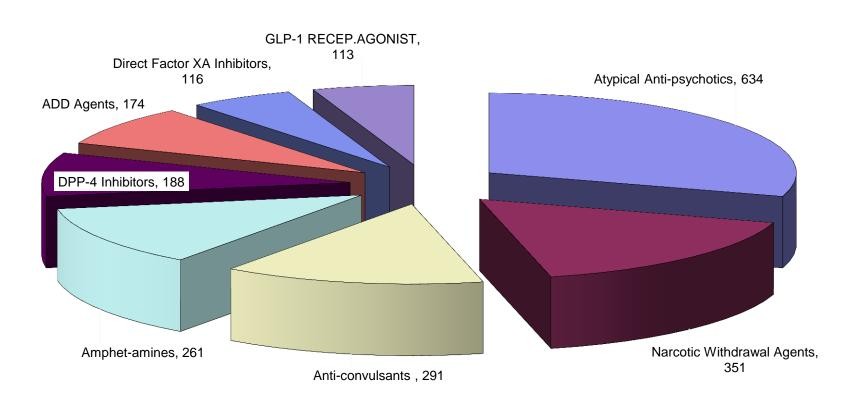
August 2016 Prior Approvals

	Atypical Anti- psychotics	Narcotic Withdrawal Agents	Anti- convulsants	Amphet- amines	DPP-4 Inhibitors	ADD Agents	Direct Factor XA Inhibitors	GLP-1 RECEP. AGONIST
APPROVED	68.77%	83.19%	61.86%	72.41%	62.23%	68.39%	80.17%	46.02%
CALLTRACK	2.84%	7.69%	7.22%	4.98%	4.26%	2.30%	3.45%	6.19%
CANCEL	0.16%	0.00%	0.00%	0.00%	0.00%	0.00%	0.00%	0.00%
CLOSED	4.57%	2.56%	2.75%	1.92%	1.06%	0.57%	0.00%	1.77%
DENIED	13.56%	4.27%	21.31%	11.49%	25.53%	18.97%	12.07%	37.17%
INPROCESS	1.42%	0.00%	0.69%	0.77%	1.60%	0.57%	0.00%	2.65%
MEDREVIEW	6.62%	1.14%	4.81%	8.43%	1.06%	9.20%	1.72%	4.42%
PENDING	2.05%	1.14%	1.37%	0.00%	4.26%	0.00%	2.59%	1.77%
Totals	634	351	291	261	188	174	116	113

August 2016 PA Status Graph



August 2016 PA Program Graph



Therapy Duplications by Class

Therapeutic Class	August	July	June	Total
ANALGESICS, NARCOTICS	91	167	219	477
SELECTIVE SEROTONIN REUPTAKE INHIBITOR (SSRIS)	150	127	128	405
ANTI-ANXIETY DRUGS	81	81	125	287
TX FOR ATTENTION DEFICIT-HYPERACT(ADHD)/NARCOLEPSY	117	69	76	262
SEROTONIN-NOREPINEPHRINE REUPTAKE-INHIB (SNRIS)	99	78	82	259
ANTICONVULSANTS	85	65	98	248
SEDATIVE-HYPNOTICS,NON-BARBITURATE	58	57	114	229
ADRENERGICS, AROMATIC, NON-CATECHOLAMINE	104	46	44	194
NSAIDS, CYCLOOXYGENASE INHIBITOR TYPE	66	55	48	169
ANTIPSYCHOTICS, ATYPICAL, DOPAMINE, & SEROTONIN ANTAG	71	49	47	167
PROTON-PUMP INHIBITORS	60	44	34	138
INSULINS	49	44	35	128
HYPOTENSIVES, ACE INHIBITORS	46	39	41	126
HYPOTENSIVES,SYMPATHOLYTIC	46	43	35	124
SKELETAL MUSCLE RELAXANTS	25	31	37	<mark>93</mark>
HYPOTENSIVES, ANGIOTENSIN RECEPTOR ANTAGONIST	29	27	25	81
LIPOTROPICS	27	25	22	74
ANTIHYPERLIPIDEMIC - HMG COA REDUCTASE INHIBITORS	32	19	21	72
ANTIHYPERGLY, INCRETIN MIMETIC (GLP-1 RECEP. AGONIST)	18	15	15	48
TX FOR ADHD - SELECTIVE ALPHA-2A RECEPTOR AGONIST	13	18	7	38
ANTI-PSYCHOTICS, PHENOTHIAZINES	12	9	13	34
ANGIOTENSIN RECEPTOR ANTAG./THIAZIDE DIURETIC COMB	10	10	12	32
PLATELET AGGREGATION INHIBITORS	14	7	9	30
BETA-ADRENERGIC BLOCKING AGENTS	10	12	7	29



Any Questions?