

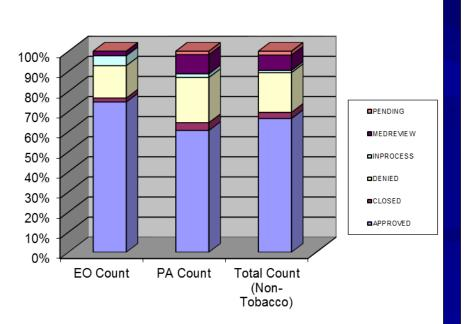
Rational Drug Therapy Program

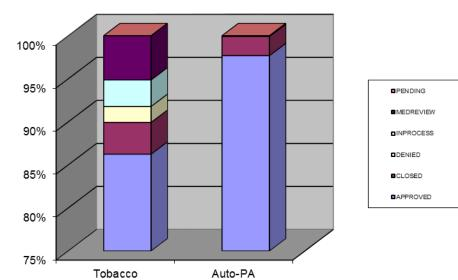
WVBMS Drug Utilization Board November 18, 2015 Presented by Stephen A. Small, M.S., R.Ph. West Virginia University School of Pharmacy



September 2015 Program Summary

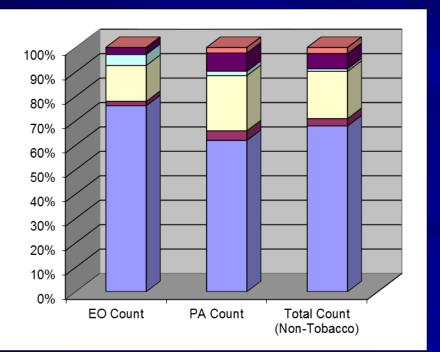
Status	EO Count	% of EO Total	PA Count	% of PA Total	Total Count	% of Total
APPROVED	2256	74.70%	2529	50.96%	4785	59.94%
CALLTRACK	0	0.00%	791	15.94%	791	9.91%
CLOSED	59	1.95%	161	3.24%	220	2.76%
DENIED	486	16.09%	937	18.88%	1423	17.83%
INPROCESS	3	4.93%	77	1.55%	80	1.00%
MEDREVIEW	149	2.22%	399	8.04%	548	6.86%
PENDING	67	2.22%	69	1.39%	136	1.70%
Total Program	3020	35.59%	4963	58.49%	7983	94.08%
# Member ID# s	2327	1.30	4170	1.19	6497	1.23

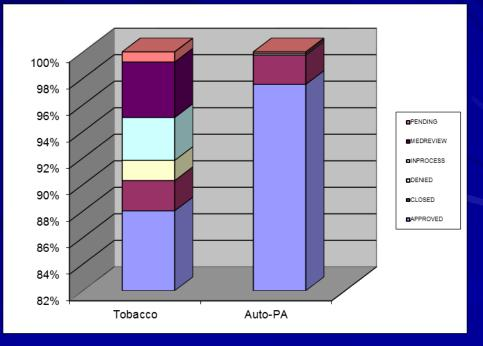




October 2015 Program Summary

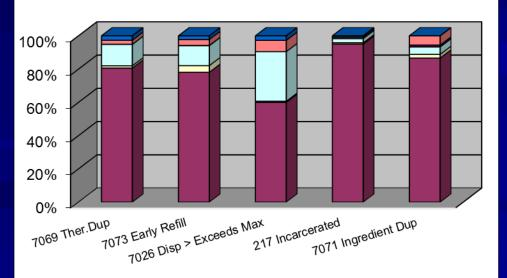
Status	EO Count	% of EO Total	PA Count	% of PA Total	Total Count	% of Total
APPROVED	2276	76.15%	2589	56.28%	4865	64.11%
CALLTRACK	0	0.00%	422	9.17%	422	5.56%
CLOSED	52	1.74%	164	3.57%	216	2.85%
DENIED	440	14.72%	944	20.52%	1384	18.24%
INPROCESS	1	4.48%	74	1.61%	75	0.99%
MEDREVIEW	134	2.88%	313	6.80%	447	5.89%
PENDING	86	2.88%	94	2.04%	180	2.37%
Total Program	2989	36.81%	4600	56.65%	7589	93.46%
# Member ID# s	2279	1.31	3723	1.24	6002	1.26

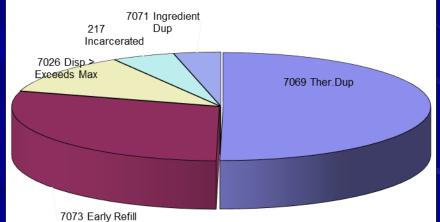




September 2015 Edit Overrides (EO)

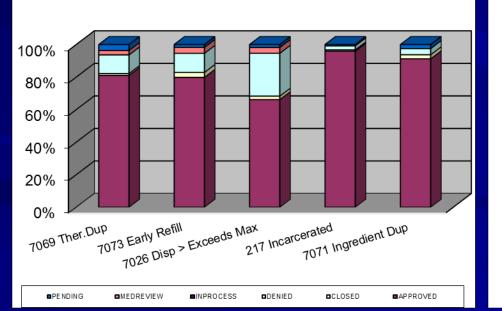
			7026 Disp >		7071
	7069	7073 Early	Exceeds	217	Ingredient
EO Status	Ther.Dup	Refill	Max	Incarcerated	Dup
APPROVED	80.61%	78.10%	60.00%	95.00%	86.67%
CLOSED	1.37%	3.99%	0.68%	0.83%	2.22%
DENIED	12.87%	11.98%	29.83%	2.50%	4.44%
INPROCESS	0.08%	0.14%	0.00%	0.00%	1.11%
MEDREVIEW	2.41%	3.58%	6.78%	0.83%	5.56%
PENDING	2.65%	2.20%	2.71%	0.83%	0.00%
Total EO's	1243	726	295	120	90

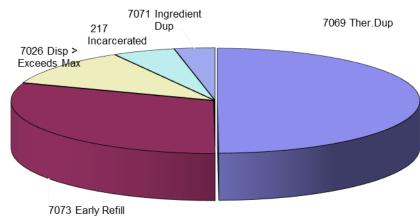




October 2015 Edit Overrides (EO)

EO Status	7069 Ther.Dup	7073 Early Refill	7026 Disp > Exceeds Max	217 Incarcerated	7071 Ingredient Dup
APPROVED	81.08%	79.84%	66.19%	95.93%	91.25%
CLOSED	1.13%	3.03%	2.14%	0.81%	2.50%
DENIED	11.40%	11.73%	26.33%	2.44%	3.75%
INPROCESS	0.08%	0.00%	0.00%	0.00%	0.00%
MEDREVIEW	2.67%	3.69%	3.56%	0.00%	0.00%
PENDING	3.64%	1.71%	1.78%	0.81%	2.50%
Total EO's	1237	759	281	123	80

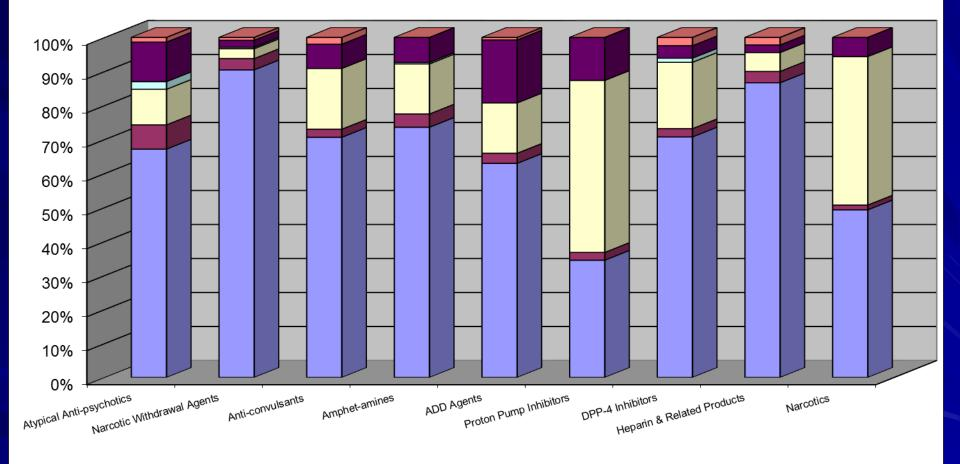




September 2015 PA Stats

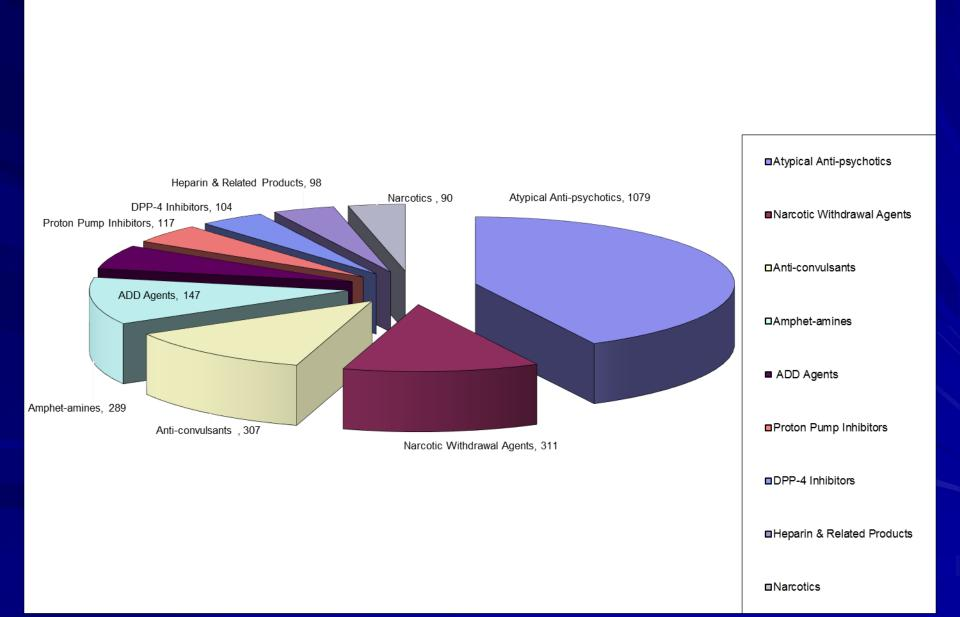
	Atypical Anti- psychotics	Narcotic Withdrawal Agents	Anti- convulsants		Amphet- amines	ADD Agents
APPROVED	63.67%	70.10%	57.98	3%	58.82%	57.82%
CALLTRACK	5.19%	22.51%	17.92	2%	20.07%	8.16%
CLOSED	6.77%	2.57%	1.95	%	3.11%	2.72%
DENIED	9.92%	2.25%	14.66	5%	11.76%	13.61%
INPROCESS	2.13%	0.32%	0.00	%	0.35%	0.00%
MEDREVIEW	11.03%	1.61%	5.86%		5.88%	17.01%
PENDING	1.30%	0.64%	1.63%		0.00%	0.68%
Totals	1079	311	307	7	289	147
	Proton Pump Inhibitors	DPP-4 Inl	hibitors		in & Related roducts	Narcotics
APPROVED	25.64%	55.77	55.77%		9.59%	38.89%
CALLTRACK	25.64%	21.15	5%		8.16%	21.11%
CLOSED	1.71%	1.92	1.92%		3.06%	1.11%
DENIED	37.61%	15.38	3%	5.10%		34.44%
INPROCESS	0.00%	0.96	%	0.00%		0.00%
MEDREVIEW	9.40%	2.88	%		2.04%	4.44%
PENDING	0.00%	1.92	%		2.04%	0.00%
Totals	117	104	1		98	90

September 2015 PA Status Graph



 OPENDING
 OMEDREVIEW
 DINPROCESS
 ODENIED
 OCLOSED
 OAPPROVED

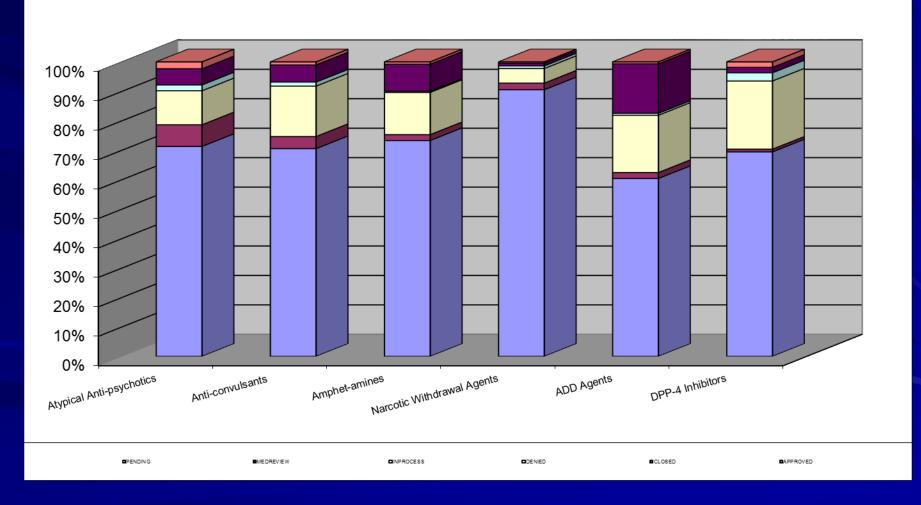
September 2015 PA Distribution



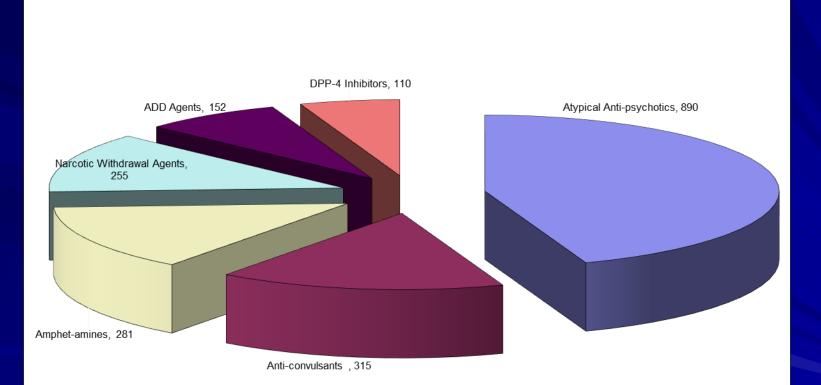
October 2015 PA Stats

Status	Atypical Anti- psychotics	Anti- convulsants	Amphet- amines	Narcotic Withdrawal Agents	ADD Agents	DPP-4 Inhibitors
APPROVED	68.65%	65.40%	65.48%	78.82%	59.21%	68.18%
CALLTRACK	3.71%	7.30%	10.68%	12.94%	1.97%	1.82%
CLOSED	7.08%	3.81%	1.78%	1.96%	1.97%	0.91%
DENIED	11.12%	15.87%	12.81%	4.31%	19.08%	22.73%
INPROCESS	1.91%	1.27%	0.36%	0.78%	0.66%	2.73%
MEDREVIEW	5.28%	5.40%	8.19%	0.78%	16.45%	1.82%
PENDING	2.25%	0.95%	0.71%	0.39%	0.66%	1.82%
Totals	890	315	281	255	152	110

October 2015 PA Status Graph



October 2015 PA Distribution



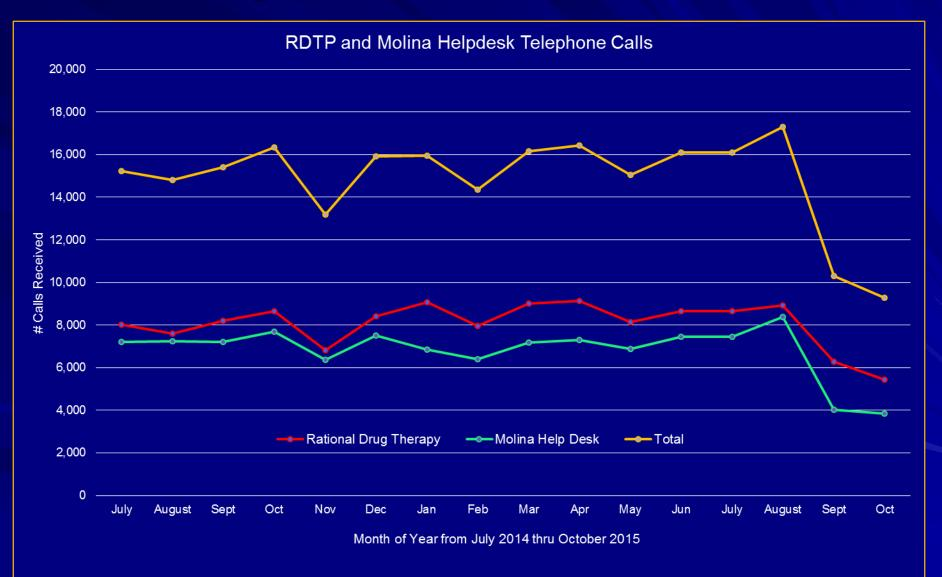
Therapy Duplications by Class

HIC3	Definition	Count
	September	
H3A	ANALGESICS, NARCOTICS	290
H2S	SELECTIVE SEROTONIN REUPTAKE INHIBITOR (SSRIS)	164
H7C	SEROTONIN-NOREPINEPHRINE REUPTAKE-INHIB (SNRIS)	126
C4G	INSULINS	62
H7T	ANTIPSYCHOTICS, ATYPICAL, DOPAMINE, & SEROTONIN ANTAG	55
S2B	NSAIDS, CYCLOOXYGENASE INHIBITOR TYPE	52
D4J	PROTON-PUMP INHIBITORS	52
A4B	HYPOTENSIVES,SYMPATHOLYTIC	47
A4D	HYPOTENSIVES, ACE INHIBITORS	41
H6H	SKELETAL MUSCLE RELAXANTS	35
	October	
H3A	ANALGESICS, NARCOTICS	287
H2S	SELECTIVE SEROTONIN REUPTAKE INHIBITOR (SSRIS)	151
H7C	SEROTONIN-NOREPINEPHRINE REUPTAKE-INHIB (SNRIS)	129
H7T	ANTIPSYCHOTICS, ATYPICAL, DOPAMINE, & SEROTONIN ANTAG	57
A4B	HYPOTENSIVES,SYMPATHOLYTIC	53
D4J	PROTON-PUMP INHIBITORS	53
S2B	NSAIDS, CYCLOOXYGENASE INHIBITOR TYPE	49
C4G	INSULINS	48
M4D	ANTIHYPERLIPIDEMIC - HMG COA REDUCTASE INHIBITORS	40
A4D	HYPOTENSIVES, ACE INHIBITORS	39

Therapeutic Duplication by Drug

GCN Seqno	Drug Name	Drug Strength	Count
	September		
047430	HYDROCODONE/ACETAMINOPHEN	5 MG-325MG	43
057892	DULOXETINE HCL	30 MG	36
048977	OXYCODONE HCL/ACETAMINOPHEN	10MG-325MG	30
057893	DULOXETINE HCL	60 MG	28
004222	OXYCODONE HCL/ACETAMINOPHEN	5 MG-325MG	26
046404	VENLAFAXINE HCL	75 MG	24
046228	SERTRALINE HCL	50 MG	22
046405	VENLAFAXINE HCL	150 MG	20
047431	HYDROCODONE/ACETAMINOPHEN	7.5-325MG	19
030623	HYDROCODONE/ACETAMINOPHEN	10MG-325MG	19
	October		
030623	HYDROCODONE/ACETAMINOPHEN	10MG-325MG	35
046404	VENLAFAXINE HCL	75 MG	35
047430	HYDROCODONE/ACETAMINOPHEN	5 MG-325MG	28
057892	DULOXETINE HCL	30 MG	25
048977	OXYCODONE HCL/ACETAMINOPHEN	10MG-325MG	23
057893	DULOXETINE HCL	60 MG	22
004222	OXYCODONE HCL/ACETAMINOPHEN	5 MG-325MG	22
047431	HYDROCODONE/ACETAMINOPHEN	7.5-325MG	21
046214	FLUOXETINE HCL	20 MG	21
013467	OXYCODONE HCL	10 MG	20

Change in Calls due to MCO



Telephone Productivity

September Program	Calls Presented	Avg Queue Time	Calls Handled	Avg Speed of Answer	Avg / Max Handle Time	Calls Handled 0-60 Sec. / Percent	Calls Abandoned	Avg / Max Time to Abandon	Abandonment Rate Percent
Rational Drug Therapy Program	6271	00:00:21	6171	00:00:19	00:02:08	5742	99	00:02:20	1.58%
					00:19:33	91.56%		00:17:50	
Molina Help Desk	4037	00:00:32	3943	00:00:30	00:01:49	3363	94	00:01:21	2.33%
					00:23:40	83.30%		00:09:51	
Totals	10308		10114			9105	266		2.15%
						88.33%			
October Program	Calls Presented	Avg Queue Time	Calls Handled	Avg Speed of Answer	Avg / Max Handle Time	Calls Handled 0-60 Sec. / Percent	Calls Abandoned	Avg / Max Time to Abandon	Abandonment Rate Percent
Rational Drug Therapy Program	5428	00:00:22	5337	00:00:19	00:02:17	5177	91	00:03:21	1.68%
					00:28:45	95.38%		00:44:36	
Molina Help Desk	3847	00:00:27	3782	00:00:26	00:01:52	3582	64	00:01:29	1.66%
					00:22:43	93.11%		00:16:36	
Totals	9275		9119			8759	155		1.67%
						94.44%			



Any Questions?