

# Rational Drug Therapy Program

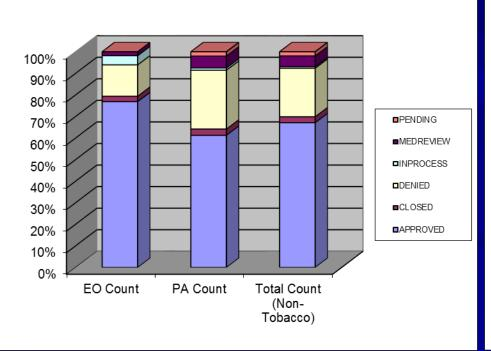
WVBMS Drug Utilization Board May 25, 2015

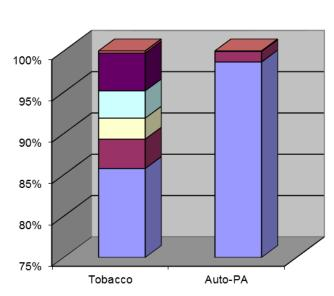
Presented by Stephen A. Small, M.S., R.Ph. West Virginia University School of Pharmacy



February 2015 Program Summary

| EO/PA Status   | <b>EO</b> Count | % of EO Total | PA Count | % of PA Total | Total Count | % of Total |
|----------------|-----------------|---------------|----------|---------------|-------------|------------|
| APPROVED       | 3946            | 76.86%        | 5236     | 59.59%        | 9182        | 65.96%     |
| CALLTRACK      | 0               | 0.00%         | 242      | 2.75%         | 242         | 1.74%      |
| CLOSED         | 128             | 2.49%         | 247      | 2.81%         | 375         | 2.69%      |
| DENIED         | 746             | 14.53%        | 2331     | 26.53%        | 3077        | 22.10%     |
| INPROCESS      | 3               | 4.25%         | 88       | 1.00%         | 91          | 0.65%      |
| MEDREVIEW      | 218             | 1.81%         | 474      | 5.39%         | 692         | 4.97%      |
| PENDING        | 93              | 1.81%         | 169      | 1.92%         | 262         | 1.88%      |
| Total Program  | 5134            | 34.72%        | 8787     | 59.42%        | 13921       | 94.14%     |
| # Member ID# s | 4911            | 1.05          | 8496     | 1.03          | 13407       | 1.04       |

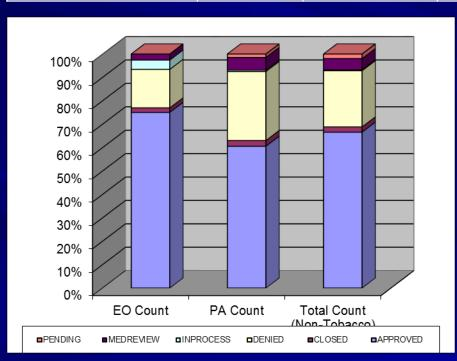


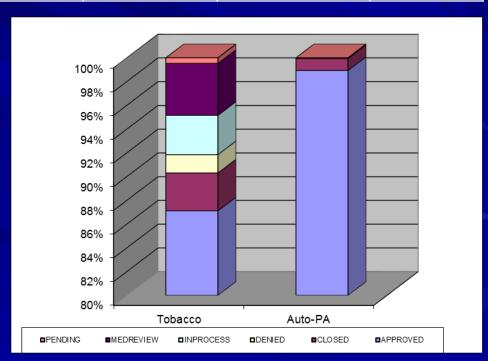




March 2015 Program Summary

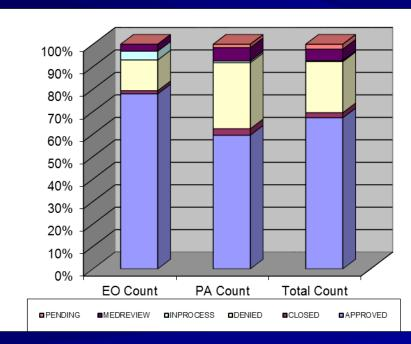
| EO/PA Status   | EO Count | % of EO Total | PA Count | % of PA Total | Total Count | %t of Total |
|----------------|----------|---------------|----------|---------------|-------------|-------------|
| APPROVED       | 4194     | 75.01%        | 4701     | 58.88%        | 8895        | 65.52%      |
| CALLTRACK      | 0        | 0.00%         | 227      | 2.84%         | 227         | 1.67%       |
| CLOSED         | 108      | 1.93%         | 191      | 2.39%         | 299         | 2.20%       |
| DENIED         | 918      | 16.42%        | 2287     | 28.64%        | 3205        | 23.61%      |
| INPROCESS      | 5        | 3.97%         | 42       | 0.53%         | 47          | 0.35%       |
| MEDREVIEW      | 222      | 2.58%         | 425      | 5.32%         | 647         | 4.77%       |
| PENDING        | 144      | 2.58%         | 111      | 1.39%         | 255         | 1.88%       |
| Total Program  | 5591     | 38.49%        | 7984     | 54.96%        | 13575       | 93.45%      |
| # Member ID# s | 4911     | 1.14          | 8496     | 0.94          | 13407       | 1.01        |

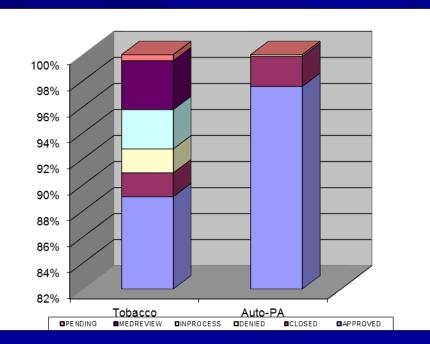




### April 2015 Program Summary

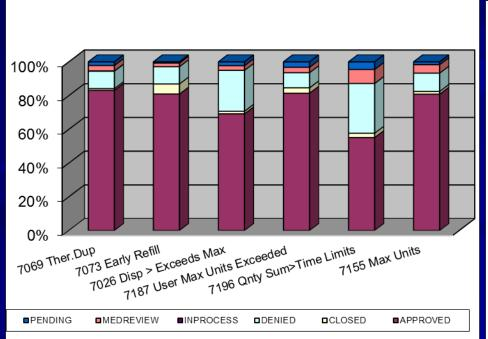
| EO/PA Status   | EO Count | % of EO Total | PA Count | % of PA Total | Total Count | %t of Total |
|----------------|----------|---------------|----------|---------------|-------------|-------------|
| APPROVED       | 4371     | 77.94%        | 4587     | 57.89%        | 8958        | 66.20%      |
| CALLTRACK      | 0        | 0.00%         | 219      | 2.76%         | 219         | 1.62%       |
| CLOSED         | 79       | 1.41%         | 220      | 2.78%         | 299         | 2.21%       |
| DENIED         | 766      | 13.66%        | 2265     | 28.58%        | 3031        | 22.40%      |
| INPROCESS      | 0        | 3.92%         | 59       | 0.74%         | 59          | 0.44%       |
| MEDREVIEW      | 220      | 3.07%         | 457      | 5.77%         | 677         | 5.00%       |
| PENDING        | 172      | 3.07%         | 117      | 1.48%         | 289         | 2.14%       |
| Total Program  | 5608     | 38.33%        | 7924     | 54.16%        | 13532       | 92.49%      |
| # Member ID# s | 5436     | 1.03          | 7713     | 1.03          | 13149       | 1.03        |

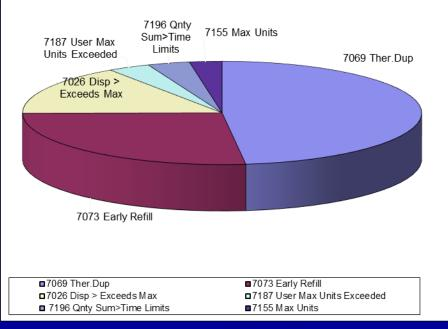




February 2015 Edit Overrides (EO)

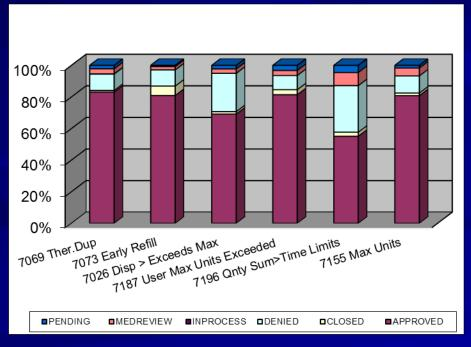
| Edit Override<br>Status | 7069<br>Ther.Dup | 7073 Early<br>Refill | 7026 Disp ><br>Exceeds Max | 7187 User<br>Max Units<br>Exceeded | 7196 Qnty<br>Sum>Time<br>Limits | 7155 Max<br>Units |
|-------------------------|------------------|----------------------|----------------------------|------------------------------------|---------------------------------|-------------------|
| APPROVED                | 83.10%           | 80.93%               | 69.19%                     | 81.41%                             | 55.13%                          | 80.83%            |
| CLOSED                  | 1.05%            | 5.97%                | 1.54%                      | 3.21%                              | 2.56%                           | 1.67%             |
| DENIED                  | 10.34%           | 10.23%               | 24.23%                     | 8.97%                              | 29.49%                          | 10.83%            |
| INPROCESS               | 0.14%            | 0.00%                | 0.00%                      | 0.00%                              | 0.00%                           | 0.00%             |
| MEDREVIEW               | 3.23%            | 2.13%                | 2.80%                      | 3.21%                              | 8.33%                           | 5.00%             |
| PENDING                 | 2.14%            | 0.74%                | 2.24%                      | 3.21%                              | 4.49%                           | 1.67%             |
| Total EO's              | 2195             | 1222                 | 714                        | 156                                | 156                             | 120               |

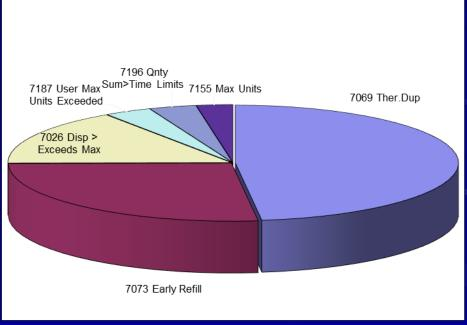




#### March 2015 Edit Overrides (EO)

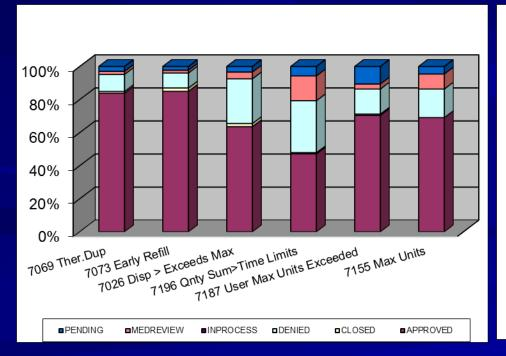
|               |          |            |             | 7187 User | 7196 Qnty |          |
|---------------|----------|------------|-------------|-----------|-----------|----------|
| Edit Override | 7069     | 7073 Early | 7026 Disp > | Max Units | Sum>Time  | 7155 Max |
| Status        | Ther.Dup | Refill     | Exceeds Max | Exceeded  | Limits    | Units    |
| APPROVED      | 83.10%   | 80.93%     | 69.19%      | 81.41%    | 55.13%    | 80.83%   |
| CLOSED        | 1.05%    | 5.97%      | 1.54%       | 3.21%     | 2.56%     | 1.67%    |
| DENIED        | 10.34%   | 10.23%     | 24.23%      | 8.97%     | 29.49%    | 10.83%   |
| INPROCESS     | 0.14%    | 0.00%      | 0.00%       | 0.00%     | 0.00%     | 0.00%    |
| MEDREVIEW     | 3.23%    | 2.13%      | 2.80%       | 3.21%     | 8.33%     | 5.00%    |
| PENDING       | 2.14%    | 0.74%      | 2.24%       | 3.21%     | 4.49%     | 1.67%    |
| Total EO's    | 2195     | 1222       | 714         | 156       | 156       | 120      |

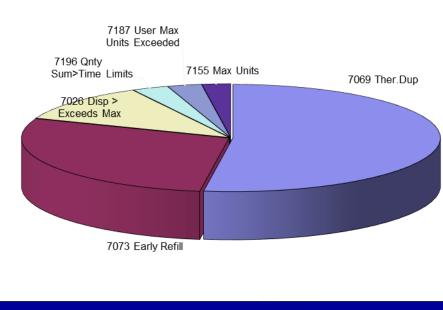




April 2015 Edit Overrides (EO)

| Edit Override<br>Status | 7069<br>Ther.Dup | 7073 Early<br>Refill | 7026 Disp ><br>Exceeds Max | 7196 Qnty<br>Sum>Time<br>Limits | 7187 User<br>Max Units<br>Exceeded | 7155 Max<br>Units |
|-------------------------|------------------|----------------------|----------------------------|---------------------------------|------------------------------------|-------------------|
| APPROVED                | 83.87%           | 84.98%               | 63.59%                     | 47.14%                          | 70.45%                             | 69.09%            |
| CLOSED                  | 1.04%            | 2.05%                | 1.95%                      | 0.71%                           | 0.76%                              | 0.00%             |
| DENIED                  | 10.29%           | 9.03%                | 27.00%                     | 31.43%                          | 15.15%                             | 17.27%            |
| INPROCESS               | 0.00%            | 0.00%                | 0.00%                      | 0.00%                           | 0.00%                              | 0.00%             |
| MEDREVIEW               | 1.86%            | 1.69%                | 4.09%                      | 15.00%                          | 3.03%                              | 9.09%             |
| PENDING                 | 2.94%            | 2.26%                | 3.37%                      | 5.71%                           | 10.61%                             | 4.55%             |
| Total EO's              | 2585             | 1418                 | 563                        | 140                             | 132                                | 110               |



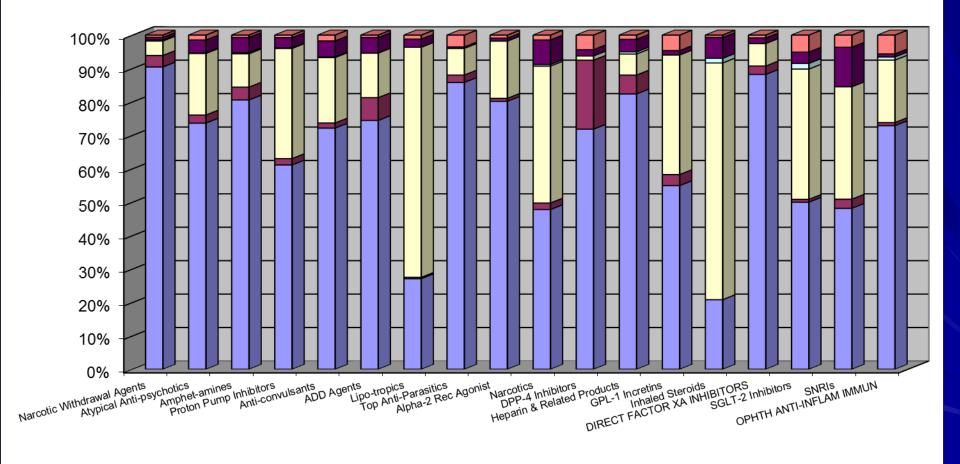


### February 2015 PA Stats

|           | Narcotic<br>Withdrawal<br>Agents | Atypical<br>Anti-<br>psychotics | Amphet-<br>amines | Proton<br>Pump<br>Inhibitors | Anti-<br>convulsants | ADD<br>Agents | Lipo-tropics | Top Anti-<br>Parasitics | Alpha-2 Rec<br>Agonist |
|-----------|----------------------------------|---------------------------------|-------------------|------------------------------|----------------------|---------------|--------------|-------------------------|------------------------|
| APPROVED  | 86.35%                           | 71.81%                          | 77.22%            | 60.45%                       | 70.94%               | 70.65%        | 26.69%       | 83.98%                  | 79.82%                 |
| CALLTRACK | 4.55%                            | 2.52%                           | 4.19%             | 1.13%                        | 1.70%                | 5.12%         | 1.59%        | 2.16%                   | 0.45%                  |
| CLOSED    | 3.28%                            | 2.36%                           | 3.69%             | 1.88%                        | 1.51%                | 6.48%         | 0.40%        | 2.16%                   | 0.90%                  |
| DENIED    | 4.13%                            | 17.95%                          | 9.55%             | 32.58%                       | 19.25%               | 12.63%        | 67.73%       | 7.79%                   | 17.04%                 |
| INPROCESS | 0.32%                            | 0.16%                           | 0.34%             | 0.19%                        | 0.19%                | 0.00%         | 0.00%        | 0.00%                   | 0.00%                  |
| MEDREVIEW | 0.74%                            | 3.78%                           | 4.36%             | 3.01%                        | 4.72%                | 4.44%         | 2.39%        | 0.43%                   | 0.90%                  |
| PENDING   | 0.63%                            | 1.42%                           | 0.67%             | 0.75%                        | 1.70%                | 0.68%         | 1.20%        | 3.46%                   | 0.90%                  |
| Totals    | 945                              | 635                             | 597               | 531                          | 530                  | 293           | 251          | 231                     | 223                    |

|           | Narcotics | DPP-4<br>Inhibitors | Heparin &<br>Related<br>Products | GPL-1<br>Incretins | Inhaled<br>Steroids | DIRECT<br>FACTOR XA<br>INHIBITORS |        | SNRIs  | OPHTH ANTI-<br>INFLAM IMMUN |
|-----------|-----------|---------------------|----------------------------------|--------------------|---------------------|-----------------------------------|--------|--------|-----------------------------|
| APPROVED  | 46.89%    | 67.65%              | 80.86%                           | 53.90%             | 20.55%              | 86.07%                            | 48.36% | 47.32% | 72.90%                      |
| CALLTRACK | 1.91%     | 5.88%               | 1.85%                            | 1.95%              | 1.37%               | 2.46%                             | 3.28%  | 1.79%  | 0.00%                       |
| CLOSED    | 1.91%     | 19.41%              | 5.56%                            | 3.25%              | 0.00%               | 2.46%                             | 0.82%  | 2.68%  | 0.93%                       |
| DENIED    | 40.19%    | 1.18%               | 6.17%                            | 35.06%             | 69.86%              | 6.56%                             | 37.70% | 33.04% | 18.69%                      |
| INPROCESS | 0.48%     | 0.00%               | 0.62%                            | 0.00%              | 1.37%               | 0.00%                             | 1.64%  | 0.00%  | 0.93%                       |
| MEDREVIEW | 7.18%     | 1.76%               | 3.70%                            | 1.30%              | 6.16%               | 1.64%                             | 3.28%  | 11.61% | 0.93%                       |
| PENDING   | 1.44%     | 4.12%               | 1.23%                            | 4.55%              | 0.68%               | 0.82%                             | 4.92%  | 3.57%  | 5.61%                       |
| Totals    | 209       | 170                 | 165                              | 154                | 146                 | 122                               | 122    | 112    | 107                         |

## February 2015 PA Status Graph



PENDING

■MEDREVIEW

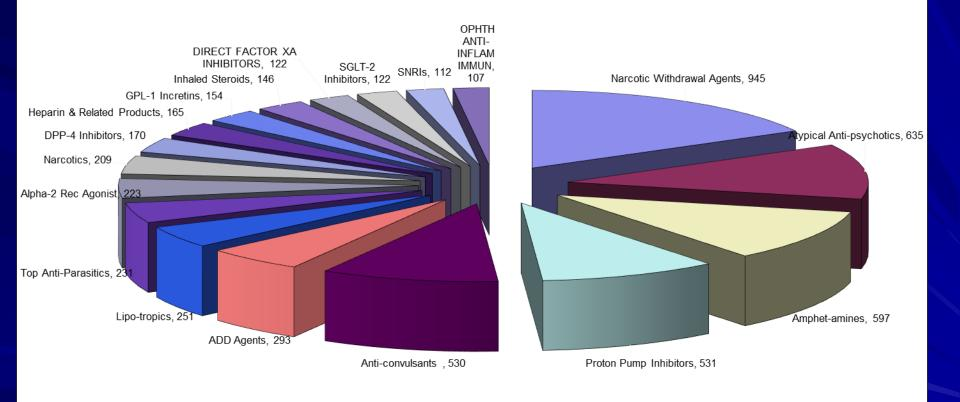
■INPROCESS

DENIED

■CLOSED

APPROVED

### February 2015 PA Distribution




### March 2015 PA Stats

|           | Narcotic<br>Withdrawal<br>Agents | Atypical<br>Anti-<br>psychotics | Amphet-<br>amines | Proton<br>Pump<br>Inhibitors | Anti-<br>convulsants | ADD<br>Agents | Lipo-tropics | Top Anti-<br>Parasitics | Alpha-2 Rec<br>Agonist |
|-----------|----------------------------------|---------------------------------|-------------------|------------------------------|----------------------|---------------|--------------|-------------------------|------------------------|
| APPROVED  | 86.35%                           | 71.81%                          | 77.22%            | 60.45%                       | 70.94%               | 70.65%        | 26.69%       | 83.98%                  | 79.82%                 |
| CALLTRACK | 4.55%                            | 2.52%                           | 4.19%             | 1.13%                        | 1.70%                | 5.12%         | 1.59%        | 2.16%                   | 0.45%                  |
| CLOSED    | 3.28%                            | 2.36%                           | 3.69%             | 1.88%                        | 1.51%                | 6.48%         | 0.40%        | 2.16%                   | 0.90%                  |
| DENIED    | 4.13%                            | 17.95%                          | 9.55%             | 32.58%                       | 19.25%               | 12.63%        | 67.73%       | 7.79%                   | 17.04%                 |
| INPROCESS | 0.32%                            | 0.16%                           | 0.34%             | 0.19%                        | 0.19%                | 0.00%         | 0.00%        | 0.00%                   | 0.00%                  |
| MEDREVIEW | 0.74%                            | 3.78%                           | 4.36%             | 3.01%                        | 4.72%                | 4.44%         | 2.39%        | 0.43%                   | 0.90%                  |
| PENDING   | 0.63%                            | 1.42%                           | 0.67%             | 0.75%                        | 1.70%                | 0.68%         | 1.20%        | 3.46%                   | 0.90%                  |
| Totals    | 945                              | 635                             | 597               | 531                          | 530                  | 293           | 251          | 231                     | 223                    |

|           | Narcotics | DPP-4  | Heparin &<br>Related<br>Products | GPL-1<br>Incretins | Inhaled<br>Steroids | DIRECT<br>FACTOR XA<br>INHIBITORS |        | SNRIs  | OPHTH ANTI-<br>INFLAM IMMUN |
|-----------|-----------|--------|----------------------------------|--------------------|---------------------|-----------------------------------|--------|--------|-----------------------------|
| APPROVED  | 46.89%    | 67.65% | 80.86%                           | 53.90%             | 20.55%              | 86.07%                            | 48.36% | 47.32% | 72.90%                      |
| CALLTRACK | 1.91%     | 5.88%  | 1.85%                            | 1.95%              | 1.37%               | 2.46%                             | 3.28%  | 1.79%  | 0.00%                       |
| CLOSED    | 1.91%     | 19.41% | 5.56%                            | 3.25%              | 0.00%               | 2.46%                             | 0.82%  | 2.68%  | 0.93%                       |
| DENIED    | 40.19%    | 1.18%  | 6.17%                            | 35.06%             | 69.86%              | 6.56%                             | 37.70% | 33.04% | 18.69%                      |
| INPROCESS | 0.48%     | 0.00%  | 0.62%                            | 0.00%              | 1.37%               | 0.00%                             | 1.64%  | 0.00%  | 0.93%                       |
| MEDREVIEW | 7.18%     | 1.76%  | 3.70%                            | 1.30%              | 6.16%               | 1.64%                             | 3.28%  | 11.61% | 0.93%                       |
| PENDING   | 1.44%     | 4.12%  | 1.23%                            | 4.55%              | 0.68%               | 0.82%                             | 4.92%  | 3.57%  | 5.61%                       |
| Totals    | 209       | 170    | 165                              | 154                | 146                 | 122                               | 122    | 112    | 107                         |

### March 2015 PA Status Graph



PENDING

■MEDREVIEW

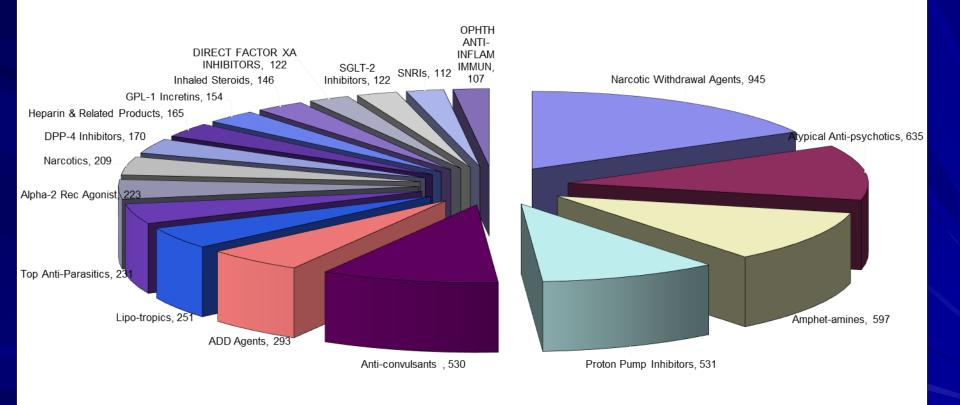
■INPROCESS

DENIED

■CLOSED

APPROVED

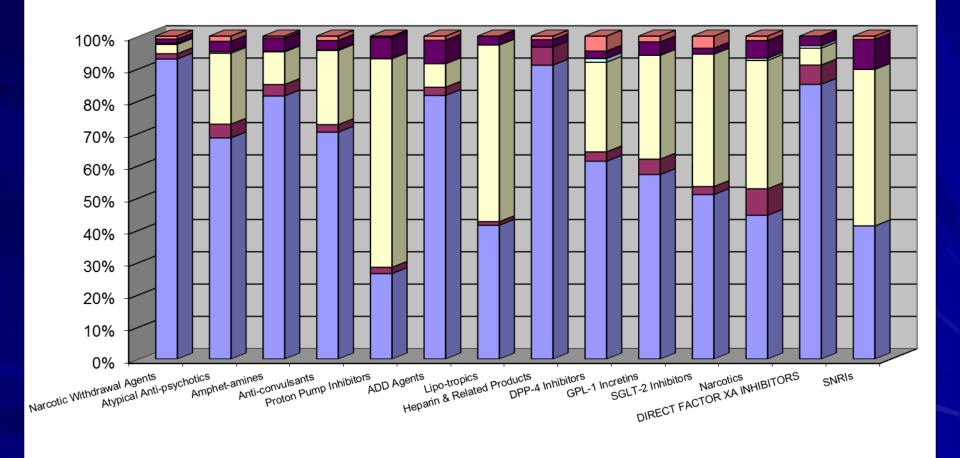
#### March 2015 PA Distribution



### April 2015 PAs

|           | Narcotic<br>Withdrawal<br>Agents | Atypical Anti-<br>psychotics | Amphet-<br>amines | Anti-<br>convulsants | Proton<br>Pump<br>Inhibitors | ADD Agents        | Lipo-tropics |
|-----------|----------------------------------|------------------------------|-------------------|----------------------|------------------------------|-------------------|--------------|
| APPROVED  | 89.10%                           | 66.52%                       | 78.38%            | 69.73%               | 25.95%                       | 79.58%            | 41.21%       |
| CALLTRACK | 4.12%                            | 2.86%                        | 3.78%             | 0.77%                | 1.91%                        | 2.50%             | 0.55%        |
| CLOSED    | 1.56%                            | 4.15%                        | 3.42%             | 2.30%                | 1.91%                        | 2.50%             | 1.10%        |
| DENIED    | 2.78%                            | 21.32%                       | 9.73%             | 22.80%               | 63.36%                       | 7.08%             | 54.40%       |
| INPROCESS | 0.33%                            | 0.43%                        | 0.18%             | 0.19%                | 0.00%                        | 0.00%             | 0.00%        |
| MEDREVIEW | 1.22%                            | 3.15%                        | 3.96%             | 2.87%                | 6.49%                        | 7.08%             | 2.75%        |
| PENDING   | 0.89%                            | 1.57%                        | 0.54%             | 1.34%                | 0.38%                        | 1.25%             | 0.00%        |
| Totals    | 899                              | 699                          | 555               | 522                  | 262                          | 240               | 182          |
|           |                                  |                              |                   |                      |                              |                   |              |
|           | Heparin &                        |                              |                   |                      |                              | DIRECT            |              |
|           | Related                          | DPP-4                        | GPL-1             | SGLT-2               |                              | FACTOR XA         |              |
|           | Products                         | Inhibitors                   | Incretins         | Inhibitors           | Narcotics                    | <b>INHIBITORS</b> | SNRIs        |
| APPROVED  | 90.00%                           | 60.92%                       | 56.80%            | 50.00%               | 42.76%                       | 84.44%            | 40.82%       |
| CALLTRACK | 1.11%                            | 0.57%                        | 0.59%             | 1.83%                | 3.95%                        | 0.74%             | 1.02%        |
| CLOSED    | 5.56%                            | 2.87%                        | 4.73%             | 2.44%                | 7.89%                        | 5.93%             | 0.00%        |
| DENIED    | 0.00%                            | 27.59%                       | 31.95%            | 40.24%               | 38.16%                       | 5.19%             | 47.96%       |
| INPROCESS | 0.00%                            | 1.15%                        | 0.00%             | 0.00%                | 0.66%                        | 0.74%             | 0.00%        |
| MEDREVIEW | 2.22%                            | 2.30%                        | 4.14%             | 1.83%                | 5.26%                        | 2.96%             | 9.18%        |
| PENDING   | 1.11%                            | 4.60%                        | 1.78%             | 3.66%                | 1.32%                        | 0.00%             | 1.02%        |
| Totals    | 180                              | 174                          | 169               | 164                  | 152                          | 132               | 98           |

### April 2015 PA Status Graph



■INPROCESS

■ DENIED

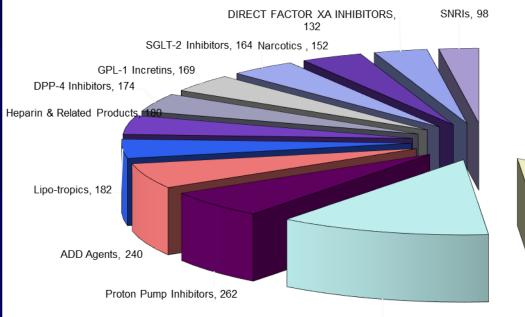
■CLOSED

■PENDING

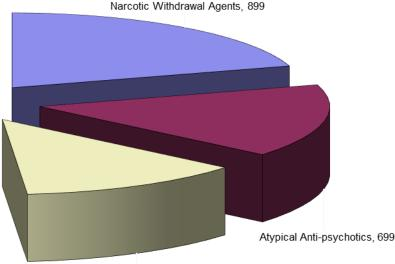
■MEDREVIEW

■APPROVED

### April 2015 PA Distribution







Amphet-amines, 555

# April EO Appeals

|                              | Drug       |                          | _                                |
|------------------------------|------------|--------------------------|----------------------------------|
| Drug Name                    | Strength   | Edit Number              | Reason                           |
| NEORAL 25 MG GELATIN CAPSULE | 25 MG      | Transplant               | Brand Medically Necessary        |
| VALSARTAN                    | 160 MG     | Hypertension, Type 2 DM  | <b>Brand Medically Necessary</b> |
| ZORTRESS 0.5 MG TABLET       | 0.5 MG     | Transplant               | <b>Brand Medically Necessary</b> |
| METOPROLOL SUCCINATE         | 50 MG      | Heart Failure            | Duplication of Therapy           |
| METOPROLOL SUCCINATE         | 50 MG      | Heart Failure            | Duplication of Therapy           |
| OXYCODONE HCL/APAP           | 10MG-325MG | Interstitial cystitis    | Duplication of Therapy           |
| SOTALOL HCL                  | 160 MG     | Arrythymia               | Duplication of Therapy           |
| SOTALOL HCL                  | 160 MG     | Arrythymia               | Duplication of Therapy           |
| SUB-Q INSULIN DEVICE,        | 40 UNIT    | Type II DM               | Duplication of Therapy           |
| GUANFACINE HCL               | 3 MG       | ADHD                     | Duplications of Therapy          |
| SERTRALINE HCL               | 100 MG     | Major Depressive Episode | Duplications of Therapy          |
| VENLAFAXINE HCL              | 75 MG      | Major Depressive Episode | Duplications of Therapy          |
| DULOXETINE HCL               | 30 MG      | Major Depressive Episode | Ingredient Duplications          |
| AZITHROMYCIN                 | 250 MG     | Hypogamaglobinemia       | Max Days Exceeded                |
| FLEET BISACODYL 10 MG ENEMA  | 10MG/30ML  | Constipation             | Non-covered product              |
| DEXMETHYLPHENIDATE HCL       | 10 MG      | ADHD/ODD/Autism          | Units/Day                        |
|                              |            | Excessive Daytime        |                                  |
| MODAFINIL                    | 100 MG     | Sleepiness               | Units/Day                        |
| INSULIN                      |            |                          |                                  |
| GLARGINE,HUM.REC.ANLOG       | 100/ML (3) | Type 2 DM                | Units/RX Exceeded                |

# April 2015 PA Appeals

| Drug Name                     | Drug Strength | Edit Number                |
|-------------------------------|---------------|----------------------------|
| ABILIFY 1 MG/ML SOLUTION      | 1 MG/ML       | Autism/PPD                 |
| ACYCLOVIR 5% OINTMENT         | 5 %           | Herpes Simplex             |
| AFINITOR 5 MG TABLET          | 5 MG          | Tuerous Sclerosis          |
| AMANTADINE 100 MG CAPSULE     | 100 MG        | EPS Side effects           |
| ARIPIPRAZOLE                  | 5 MG          | Major Depressive Episode   |
| BELSOMRA 10 MG TABLET         | 10 MG         | Chronic Insomnia           |
| BUPRENORPHINE 8 MG TABLET SL  | 8 MG          | Methadone Withdrawal       |
| BUTRANS 15 MCG/HR PATCH       | 15 MCG/HR     | Lumbar Disc Degeneration   |
| BYDUREON 2 MG VIAL            | 2 MG          | Type 2 DM                  |
| CANAGLIFLOZIN                 | 100 MG        | Type II DM                 |
| CORTICOTROPIN                 | 80 UNIT/ML    | Rheumatoid Arthritis       |
| GUANFACINE HCL ER 2 MG TABLET | 2 MG          | ADHD/Autism                |
| HUMIRA 40 MG/0.8 ML SYRINGE   | 40MG/0.8ML    | Psoriatic Arthritis        |
| INDOCIN 50 MG SUPPOSITORY     | 50 MG         | Migraines                  |
| INSULIN GLULISINE             | 100/ML.       | Type 1 DM                  |
| LIDOCAINE 5% PATCH            | 5%(700MG)     | Lumbar Stenosis            |
| LIDOCAINE 5% PATCH            | 5%(700MG)     | LBP diagnosis              |
| LOVENOX 80 MG/0.8 ML SYRINGE  | 80MG/0.8ML    | Bilateral Pulmonary Emboli |
| LUMIZYME 50 MG VIAL           | 50 MG         | Pompe disease              |
| LUPRON DEPOT 3.75 MG KIT      | 3.75 MG       | Pregnancy Prevention       |
| METHADONE HCL                 | 10 MG         | Charcot joint              |
| METHADONE HCL                 | 5 MG          | Chronic Pain               |

### April 2015 Appeals

| Drug Name                    | Drug Strength | Edit Number                  |
|------------------------------|---------------|------------------------------|
| ONFI 2.5 MG/ML SUSPENSION    | 2.5 MG/ML     | Lennox-Gastraut Seizures     |
| ONFI 2.5 MG/ML SUSPENSION    | 2.5 MG/ML     | Generalized Seizures         |
| ONFI 20 MG TABLET            | 20 MG         | Intractable Seizures         |
| OTEZLA 30 MG TABLET          | 30 MG         | Placque Psoriasis            |
| OXANDROLONE 2.5 MG TABLET    | 2.5 MG        | Growth Hormone Deficiency    |
| OXANDROLONE 2.5 MG TABLET    | 2.5 MG        | Failure to Thrive            |
| OXANDROLONE 2.5 MG TABLET    | 2.5 MG        | Failure to Thrive            |
| PRISTIQ ER 50 MG TABLET      | 50 MG         | Major Depressive Episode     |
| REBIF 44 MCG/0.5 ML SYRINGE  | 44MCG/.5ML    | Multiple Sclerosis           |
| RISPERIDONE 0.25 MG TABLET   | 0.25 MG       | Bipolar Disorder             |
| RISPERIDONE 1 MG/ML SOLUTION | 1 MG/ML       | Autism/PPD                   |
| RISPERIDONE 1 MG/ML SOLUTION | 1 MG/ML       | ADHD, ODD, Bipolar Disorder  |
| ROZEREM 8 MG TABLET          | 8 MG          | Insomnia                     |
| ROZEREM 8 MG TABLET          | 8 MG          | Insomnia                     |
| SIMCOR 500-40 MG TABLET      | 500MG-40MG    | Hypercholesterolemia         |
| TESTOSTERONE CYP 200 MG/ML   | 200 MG/ML     | Hypogonadism                 |
| TRACLEER 62.5 MG TABLET      | 62.5 MG       | Pulmonary Hypertension       |
| VIMPAT 50 MG TABLET          | 50 MG         | Multifocal epilepsy          |
| VOLTAREN 1% GEL              | 1 %           | Joint Pain                   |
| VOLTAREN 1% GEL              | 1 %           | Osteoarthritis               |
| VYVANSE 10 MG CAPSULE        | 10 MG         | ADHD                         |
| XELJANZ 5 MG TABLET          | 5 MG          | Rheumatoid Arthritis         |
| XOLAIR 150 MG VIAL           | 150 MG        | Chronic Idiopathic Urticaria |

### Issues

Any Questions?