

# WEST VIRGINIA VITAL STATISTICS 2018



### SEVENTY-SECOND ANNUAL REPORT

# WEST VIRGINIA VITAL STATISTICS 2018



Jim Justice Governor

Bill J. Crouch
Cabinet Secretary
West Virginia Department of Health and Human Resources

Ayne Amjad, MD, MPH
Commissioner and State Health Officer
Bureau for Public Health

Amy Atkins, MPA
Deputy Commissioner, Health Improvement
Bureau for Public Health

Birgit A. Shanholtzer, MA
Director, Health Statistics Center
Bureau for Public Health

Matthew R. Wickert, BS State Registrar Health Statistics Center

R. Douglas Thompson, Deputy State Registrar Health Statistics Center

Tom Light, Primary Author 2018 WV Vital Statistics

### Statistical Staff Contributing to This Report

Tonya A. Chaney, MA, Division of Epidemiology Manager Allysa B. Crews, MS, Epidemiologist

\*\*\* All individuals listed were in office at time of report distribution. \*\*\*

For more information about Health Statistics Center statistics and publications (hard copy and WEB versions), please visit:

http://www.wvdhhr.org/bph/hsc/ or call (304) 558-9100

All material appearing in this report is in the public domain and may be reproduced or copied without permission; citation as to source, however, is appreciated.

Recommended citation: West Virginia Vital Statistics, 2018, West Virginia Department of Health and Human Resources, Bureau for Public Health, Health Statistics Center

### TABLE OF CONTENTS

|       |               | <u>.</u>   | Page |
|-------|---------------|--|------|
| Fore  | word          |  | 1    |
| 2018  | West Virgini  | a and United States Vital Statistics Review  | 2    |
| Selec | cted Records  | and Trivia, West Virginia, 2018  | 3    |
| Aver  | age Day Stati | stics, West Virginia, 2018   | 4    |
| POPU  | JLATION       |  | 5    |
|       | Population S  | Summary  | 6    |
|       | Exhibit 1:    | West Virginia Population, 1925-2018  | 7    |
|       | Table 1:      | West Virginia Population by County, 2017 and 2018  | 8    |
|       | Table 2:      | West Virginia Population Characteristics, 2010 and 2018  Distribution by Gender, Age and Race      | 9    |
|       | Table 3:      | Age Group Distribution by County West Virginia Population, 2018 Estimate (Both Genders)            | 10   |
|       | Exhibit 2:    | Population Density per Square Mile by County West Virginia, 2018                                   | 16   |
|       | Exhibit 3:    | Per Capita Personal Income by County West Virginia, 2018   | 17   |
|       | Table 4:      | Births, Deaths, Natural Increase or Decrease and Net Migration West Virginia Population, 1975-2018 | 18   |
| BIRT  | HS            |  | 19   |
|       | Birth Summa   | ary  | 20   |
|       | Exhibit 4:    | Number and Rate of Resident Births (Compared to Deaths) West Virginia, 1925-2018                   | 23   |
|       | Table 5:      | Summary Totals West Virginia Resident Births, 2018   | 24   |

| Table C.   | Disthesia lak ha Ann of Mathan   | Page |
|------------|--|------|
| Table 6:   | Birthweight by Age of Mother West Virginia Resident Births, 2018   | 25   |
| Table 7:   | Selected Factors by Birthweight of Infant West Virginia Resident Births, 2018  | 26   |
| Exhibit 5: | Birthweight in Grams West Virginia Resident Births, 2018   | 27   |
| Exhibit 6: | Age of Mother West Virginia Resident Births, 2018  | 27   |
| Table 8:   | Marital Status by Age of Mother West Virginia Resident Births, 2014-2018   | 28   |
| Exhibit 7: | Marital Status by Age of Mother West Virginia Resident Births, 2018  | 28   |
| Exhibit 8: | Percent of Births to Unmarried Mothers West Virginia Resident Births, 1950-2018  | 29   |
| Exhibit 9: | Percent of Births to Unmarried Mothers and Unmarried Mothers with Paternity Affidavit West Virginia Occurrence Births, 1975-2018     | 30   |
| Table 9:   | Selected Factors by Race of Mother West Virginia Resident Births, 2018   | 31   |
| Table 10:  | Prenatal Care by Mother's Race, Marital Status and Education West Virginia Resident Births, 2018                                     | 32   |
| Table 11:  | Births by Method of Delivery Number and Percent by Facility of Occurrence West Virginia, 2018  | 34   |
| Table 12:  | Full-Term Births (39 or More Weeks Gestation) by Method of Delivery Number and Percent by Facility of Occurrence West Virginia, 2018 | 35   |
| Table 13:  | Labor-Induced Births by Method of Delivery Number and Percent by Facility of Occurrence West Virginia, 2018                          | 36   |
|            | ······································   |      |

|     |             | ,  | Page |
|-----|-------------|--|------|
|     | Table 14:   | Mother's Marital Status and Method of Paternity Establishment Unmarried Mothers by Hospital of Birth West Virginia Occurrences, 2018                 | 37   |
|     | Table 15:   | Out-of-State Occurrences West Virginia Resident Births, 2014-2018  | 38   |
|     | Table 16:   | Out-of-State Residents Born in West Virginia West Virginia Occurrence Births, 2014-2018  | 38   |
| DEA | THS         | West Viiginia Geodi Tenee Sittis, 2017 2010  |      |
|     |             | nary   |      |
|     | Exhibit 10: | Number and Rate of Resident Deaths (Compared to Births) West Virginia, 1925-2018   | 43   |
|     | Table 17:   | Summary Totals West Virginia Resident Deaths, 2018   | 44   |
|     | Table 18:   | Out-of-State Occurrences West Virginia Resident Deaths, 2014-2018  | 45   |
|     | Table 19:   | Deaths to Out-of-State Residents West Virginia Occurrence Deaths, 2014-2018  | 45   |
|     | Exhibit 11: | 2017 West Virginia and United States Resident Deaths Leading Causes of Death   | 46   |
|     | Table 20:   | Top Twenty Leading Causes of Years of Potential Life Lost Before Age 75 Compared to Actual Deaths of All Ages West Virginia Residents, 2017 and 2018 |      |
|     | Exhibit 12: | Top Ten Causes of Years of Potential Life Lost Before Age 75 Compared to Resident Deaths of All Ages West Virginia Resident Deaths, 2018             | 48   |
|     | Table 21:   | Leading Causes of Death by Age Group and Gender West Virginia Resident Deaths, 2018  |      |
|     | Exhibit 13: | 2018 Ten Leading Causes of Death by Gender West Virginia Resident Death Rates  | 53   |

|               |  | Page |
|---------------|--|------|
| Table 22:     | Types of Firearm Injury Deaths by Age Group and Gender West Virginia Residents, 2018                                     | 54   |
| Table 23:     | Motor Vehicle Accident Injury Deaths Transportation Role of Decedent at the Time of Injury West Virginia Residents, 2018 | 55   |
| Table 24:     | Non-Transport Accidental Injury Deaths Place Where Injury Occurred West Virginia Residents, 2018                         | 55   |
| Table 25:     | Causes of Resident Deaths: Number and Rate West Virginia, 2018   | 56   |
| Table 26:     | Selected Causes of Resident Deaths: Number by Race West Virginia, 2018   | 70   |
| Table 27:     | Selected Causes of Male Resident Deaths: Number by Race West Virginia, 2018  | 71   |
| Table 28:     | Selected Causes of Female Resident Deaths: Number by Race West Virginia, 2018  | 72   |
| Table 29:     | Selected Causes of Resident Deaths by Age Group West Virginia, 2018  | 73   |
| Table 30:     | Selected Causes of Resident Deaths by Month of Occurrence West Virginia, 2018  | 74   |
| INFANT AND FE | TAL DEATHS   | 75   |
| Infant and    | d Fetal Death Summary  | 76   |
| Table 31:     | Fetal, Neonatal and Postneonatal Deaths: Number and Rate/Ratio West Virginia Resident Deaths, 1925-2018                  | 79   |
| Exhibit 14:   | Fetal, Neonatal and Postneonatal Deaths West Virginia Resident Perinatal Deaths, 2018                                    | 80   |
| Table 32:     | Causes of Resident Infant Deaths by Age West Virginia, 2018  | 81   |

|     | T-bl- 22.   | Course of Decident Infant Deaths by Birthy wight   | Page |
|-----|-------------|--|------|
|     | Table 33:   | Causes of Resident Infant Deaths by Birthweight West Virginia, 2018                              | 83   |
|     | Table 34:   | Births and Infant Deaths by Selected Risk Factors and Demographics West Virginia Residents, 2018 | 85   |
|     | Exhibit 15: | Resident Infant Death Rates by County West Virginia, 2009-2013 and 2014-2018                     | 86   |
|     | Table 35:   | Causes of Resident Fetal Deaths West Virginia, 2014-2018   | 87   |
| IND | UCED TERMIN | IATIONS OF PREGNANCY (ITOP)  | 89   |
|     | Induced Te  | rminations of Pregnancy (ITOP) Summary   | 90   |
|     | Table 36:   | ITOP by Age of Female and Weeks of Gestation West Virginia Occurrences, 2018                     | 92   |
|     | Table 37:   | ITOP by Age of Female and Marital Status West Virginia Occurrences, 2018                         | 92   |
|     | Table 38:   | ITOP by Age of Female and Previous Live Births West Virginia Occurrences, 2018                   | 93   |
|     | Table 39:   | Previous ITOPs by Age of Female West Virginia Occurrences, 2018                                  | 93   |
| MAF | RRIAGES AND | DIVORCES   | 94   |
|     | Marriage a  | nd Divorce Summary   | 95   |
|     | Exhibit 16: | Marriages and Divorces West Virginia, 1970-2018  | 97   |
|     | Table 40:   | All Marriages by Age of Bride and Groom West Virginia, 2018                                      | 98   |
|     | Table 41:   | Male-Female Marriages by Age of Bride and Groom West Virginia, 2018                              | 99   |

|      | Table 42:    | Same-Sex Marriages by Age West Virginia, 2018  | <u>age</u> |
|------|--------------|--|------------|
|      | Exhibit 17:  | All Marriages by Month of Occurrence West Virginia, 2018   | 101        |
|      | Table 43:    | All Marriages by Previous Marital Status West Virginia, 2018   | 102        |
|      | Table 44:    | All Marriages by Number of Previous Marriages West Virginia, 2018                                      | 102        |
|      | Table 45:    | Male-Female Marriages by Previous Marital Status West Virginia, 2018                                   | 103        |
|      | Table 46:    | Male-Female Marriages by Number of Previous Marriages West Virginia, 2018                              | 103        |
|      | Table 47:    | Same-Sex Marriages by Previous Marital Status West Virginia, 2018                                      | 104        |
|      | Table 48:    | Same-Sex Marriages by Number of Previous Marriages West Virginia, 2018                                 | 104        |
|      | Table 49:    | All Divorces and Annulments by Age of Petitioner and Respondent West Virginia, 2018                    | 105        |
|      | Table 50:    | Male-Female Divorces and Annulments by Age of Husband and Wife West Virginia, 2018                     | 106        |
| -    | Table 51:    | All Divorces and Annulments by Duration of Marriage and Number of Children West Virginia, 2018         | 107        |
| -    | Table 52:    | Male-Female Divorces and Annulments by Duration of Marriage and Number of Children West Virginia, 2018 | 108        |
| COUN | NTY-LEVEL DA | ATA  |            |
|      |              |  |            |
| ,    | County and C | City Summary   | ΤTO        |

| County Births: |  | rage  |
|----------------|--|-------|
| Table 53:      | Number of Births by County of Residence and Occurrence Birth Rates by County of Residence West Virginia Births, 2018   | . 111 |
| Table 54:      | Number of Births by County of Residence West Virginia, 2014-2018   | 112   |
| Table 55:      | Number and Percent of Low Birthweight Births by County of Residence West Virginia, 2018  | 113   |
| Table 56:      | Age of Mother by County West Virginia Resident Births, 2018  | 114   |
| Table 57:      | Mother's Marital Status and Method of Paternity Establishment for Unmarried Mothers by County West Virginia Occurrence Births, 2018  | 115   |
| Table 58:      | Births by Month by County West Virginia Residents, 2018  | 116   |
| Table 59:      | Place of Delivery, Gender of Child by Race of Mother and Marital Status of Mother by County West Virginia Resident Births, 2018  | 117   |
| Table 60:      | Trimester Prenatal Care Began by County West Virginia Resident Births, 2018  | 118   |
| Table 61:      | Number of Prenatal Visits by County West Virginia Resident Births, 2018  | 119   |
| Table 62:      | Pregnancy Risk Factors, Cesarean Sections, Delivery Complications, Congenital Anomalies and/or Abnormal Conditions of the Newborn Percent of Total Births by County of Residence West Virginia Resident Births, 2018 | 120   |
| County Deaths: |  |       |
| Table 63:      | Number of Deaths by Race and County of Residence West Virginia, 2018   | 121   |

|             |  | <u>Page</u> |
|-------------|--|-------------|
| Table 64:   | Number of Male Deaths by Race and County of Residence West Virginia, 2018  | 122         |
| Table 65:   | Number of Female Deaths by Race and County of Residence West Virginia, 2018  | 123         |
| Table 66:   | Number of Deaths by County of Residence and Occurrence West Virginia, 2018   | 124         |
| Table 67:   | Method of Disposition by County of Residence/Occurrence West Virginia Deaths, 2018   | 125         |
| Table 68:   | Number of Deaths by County of Residence West Virginia, 2014-2018   | 127         |
| Table 69:   | Age at Death by County of Residence West Virginia, 2018  | 128         |
| Table 70:   | Place Death Occurred by County of Residence West Virginia, 2018  | 129         |
| Table 71:   | Firearm Injury Deaths by Type of Injury and County West Virginia Residents, 2018   | 130         |
| Table 72:   | Motor Vehicle Accident Injury Deaths by County Transportation Role of Decedent at the Time of Injury West Virginia Residents, 2018 | 131         |
| Table 73:   | Number and Rate of Resident Infant Deaths by County West Virginia, 2014-2018   | 132         |
| Table 74:   | Number and Ratio of Resident Fetal Deaths by County West Virginia, 2014-2018   | 133         |
| Exhibit 18: | Diseases of the Heart Mortality Rates by County West Virginia Resident Deaths, 2014-2018   | 134         |
| Exhibit 19: | Malignant Neoplasm Mortality Rates by County West Virginia Resident Deaths, 2014-2018  | 135         |

|       | Table 75:     | Selected Causes of Resident Deaths Number and Rate by County West Virginia, 2018  | <u>Page</u><br>136 |
|-------|---------------|---|--------------------|
| Cour  | nty Marriages | s and Divorces:   |                    |
|       | Table 76:     | Marriages by County of Occurrence Male-Female, Same-Sex and All Marriages West Virginia, 2018                             | 150                |
|       | Table 77:     | All Marriages by Month of Occurrence West Virginia by County, 2018  | 151                |
|       | Table 78:     | Male-Female Marriages by Month of Occurrence West Virginia by County, 2018  | 152                |
|       | Table 79:     | Number of Marriages by County West Virginia, 2014-2018  | 153                |
|       | Table 80:     | Divorces and Annulments by County of Occurrence Male-Female, Same-Sex and All Divorces and Annulments West Virginia, 2018 | 154                |
|       | Table 81:     | All Divorces and Annulments by Month of Occurrence West Virginia, 2018  | 155                |
|       | Table 82:     | Male-Female Divorces and Annulments by Month of Occurrence West Virginia, 2018  | 156                |
|       | Table 83:     | Divorces and Annulments by County of Occurrence West Virginia, 2014-2018  | 157                |
| CITY- | -LEVEL DATA   |   | 158                |
|       | Table 84:     | Number and Rate of Births by City of Residence West Virginia, 2018  | 159                |
|       | Table 85:     | Selected Causes of Resident Deaths  Number and Rate by City  West Virginia, 2018  | 160                |

| NDIXES  |  |
|---|--|
| APPENDIX A: ICD-10 Codes                              |  |
| Groupings of ICD-10 Codes                             |  |
| APPENDIX B: Methodology, Rates/Ratios and Definitions |  |
| Methodology   |  |
| Rates and Ratios                                      |  |
| Definitions   |  |
| APPENDIX C: Grams Conversion                          |  |
| Converting Pounds/Ounces into Grams                   |  |

### **FOREWORD**

The West Virginia Vital Statistics 2018 publication provides an in-depth look at births, deaths, marriages, and divorces that occurred among state residents in 2018.

West Virginia had a natural decrease in population (excess of deaths over births) for the tenth year in a row. West Virginia dropped in overall population between 2017 and 2018 and only twelve of the 55 counties gained population.

The number of total births decreased (18,679 to 18,243) from 2017 to 2018. In 2015, state births dropped below 20,000 for the first time on record. The births to teenage mothers also decreased. Births to unmarried mothers rose slightly in 2018 as more than two out of every five births continue to occur out of wedlock. Among the unmarried mothers giving birth in West Virginia, a father was established through a paternity affidavit in 71.0% of these births, decreasing from 72.4% in 2017.

Of the women who gave birth in 2018, 79.1% received prenatal care during the first trimester of pregnancy while 23.8% smoked during pregnancy. The percentage of low birthweight babies decreased from 9.6% in 2017 to 9.4% 2018. In 2018, 34.1% of all babies were delivered by Cesarean section.

The number of deaths increased by 172 in 2018. The average age at death for West Virginians was 69.0 for men and 75.2 for women. Heart disease, the leading cause of death in West Virginia for the third consecutive year, cancer, chronic lower respiratory disease and accidents were the four leading causes of death, accountable for 56.0% of all deaths in West Virginia. Motor vehicle traffic accident deaths decreased by only 4 in 2018, from 337 to 333.

The infant death rate decreased from 7.1 per 1,000 live births in 2017 to 7.0 in 2018. The number of deaths to infants under one year of age also decreased by five from 133 to 128. Over eighty-five percent of infant deaths (85.2%) were due to conditions originating in the perinatal period, congenital malformations and SIDS (Sudden Infant Death Syndrome). The fetal death ratio decreased from 5.7 per 1,000 live births in 2017 to 5.6 in 2018. Almost all (90.3%) fetal deaths were due to conditions originating in the perinatal period.

The induced termination of pregnancy (ITOP) section contains statistics for terminations performed in West Virginia only. There were 1,508 ITOPs performed in the state in 2018 compared with 1,449 in 2017. In 2018, 42 of these procedures involved a minor under the age of 18 compared with 38 in 2017.

West Virginia made allowance for same-sex marriages beginning in October 2014. However, overall marriages decreased for the seventh year in a row, from 11,464 in 2017 to 10,950. Same-sex marriages increased from 184 in 2017 to 215 in 2018. Divorces also decreased from 6,502 in 2017 to 5,879 in 2018. One hundred forty-one of those divorces were among same-sex couples.

Because of limited funds and the high cost of printing, please make copies of this publication and share it with others. Please note that this report can be accessed online later in the year at <a href="http://www.wvdhhr.org/bph/hsc/statserv/">http://www.wvdhhr.org/bph/hsc/statserv/</a> along with other statistical publications. If you need any additional information, please contact the Health Statistics Center at (304) 558-9100 or request online at <a href="http://www.wvdhhr.org/bph/hsc/contactUs.asp">http://www.wvdhhr.org/bph/hsc/contactUs.asp</a>.

Birgit A. Shanholtzer Director Health Statistics Center

## 2018 West Virginia and United States Vital Statistics Review

|                             | West Virginia |       | United States*** |       |
|-----------------------------|---------------|-------|------------------|-------|
|                             | Number        | Rate* | Number           | Rate* |
| Live Births                 | 18,243        | 10.1  | 3,791,712        | 11.6  |
| Deaths                      | 23,462        | 13.0  | 2,839,205        | 8.7   |
| Fetal Deaths                | 103           | **5.6 | N/A              | N/A   |
| Neonatal Deaths             | 79            | **4.3 | 14,289           | **3.8 |
| Infant Deaths               | 128           | **7.0 | 21,467           | **5.7 |
| Marriages                   | 10,950        | 6.1   | 2,132,853        | 6.5   |
| Divorces & Annulments       | 5,879         | 3.3   | 782,038          | 2.9   |
| Natural Increase (Decrease) | (5,219)       | (2.9) | 952,507          | 2.9   |
| Population (2018 Estimate)  | 1,805,832     |       | 327,167,434      |       |

<sup>\*</sup>Rates based on 2018 U.S. Census Bureau estimates. http://census.gov/

(Births) <a href="http://wonder.cdc.gov">http://wonder.cdc.gov</a>

(Deaths, Neonatal and Infant Deaths) - CDC Wonder <a href="http://wonder.cdc.gov/">http://wonder.cdc.gov/</a>

(Marriages and Divorces) *National Vital Statistics Report.*<a href="https://www.cdc.gov/nchs/data/dvs/national">https://www.cdc.gov/nchs/data/dvs/national</a> marriage divorce rates 00-18.pdf

Note: U.S. divorces exclude data from California, Hawaii, Indiana, Minnesota and New Mexico.

West Virginia Bureau for Public Health Health Statistics Center, Vital Statistics System, 2022

<sup>\*\*</sup>Ratio/rate per 1,000 live births.

<sup>\*\*\*</sup>CDC Wonder and National Center for Health Statistics.

### Selected Records and Trivia West Virginia, 2018

#### **Natality**

Oldest Father: 67 Oldest Mother: 52
Youngest Father: 14 Youngest Mother: 13

Highest Live Birth Order: 15<sup>th</sup> Delivery – 14 siblings (brothers and sisters)

Day Most Births Occurred: July 23 - (80) Day Fewest Births Occurred: December 2 - (17)

Number of Live Born Twins: 588 Number of Live Born Triplets: 6 Number of Live Born Quadruplets: 0

### **Most Popular Names for Babies**

| Boys' Names | <u>Number</u> | Girls' Names | <u>Number</u> |
|-------------|---------------|--------------|---------------|
| Mason       | 106           | Emma         | 102           |
| Grayson     | 99            | Olivia       | 96            |
| Elijah      | 94            | Ava          | 95            |
| Liam        | 94            | Harper       | 90            |
| Easton      | 76            | Amelia       | 83            |
| Carter      | 73            | Isabella     | 78            |
| John        | 73            | Paisley      | 69            |
| Owen        | 73            | Willow       | 64            |
| Colton      | 72            | Ella         | 59            |
| Wyatt       | 72            | Abigail      | 58            |

### **Mortality**

Oldest Male Decedent: 106 Oldest Female Decedent: 108

Number of Male Decedents 100 Yrs. & Older: 19 Number of Female Decedents 100 Yrs. & Older: 125 Day Most Deaths Occurred: January 4 - (100) Day Fewest Deaths Occurred: July 30 - (34)

### Marriage (Male-Female Marriages Only)

Oldest Groom: 91 Oldest Bride: 88
Youngest Groom: 17 Youngest Bride: 16

Largest Age Difference with Bride Older: 32 Years Largest Age Difference with Groom Older: 46 Years

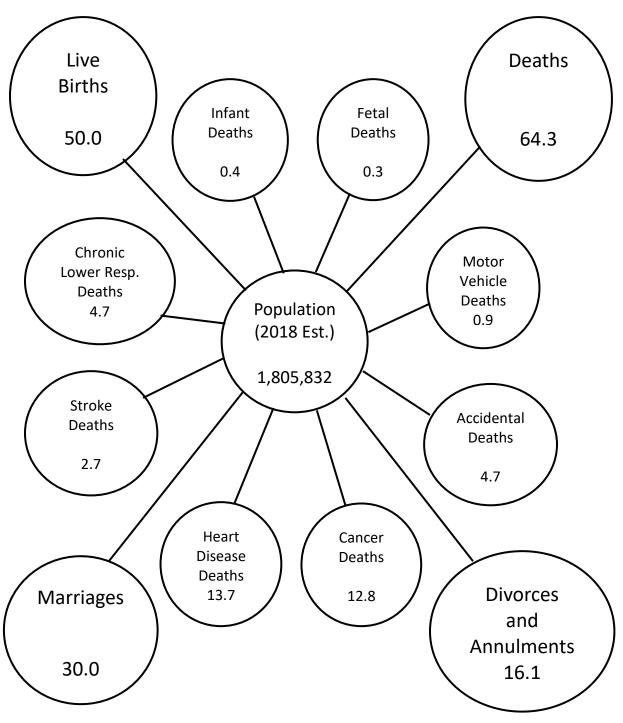
#### <u>Divorce</u> (Male-Female Divorces Only)

Oldest Male Divorcé: 92
Youngest Male Divorcé: 19
Youngest Female Divorcée: 18

Marriage of Longest Duration Ending in Divorce: 68 Years

West Virginia Bureau for Public Health Health Statistics Center, Vital Statistics System, 2022

# Average Day Statistics West Virginia, 2018



West Virginia Bureau for Public Health Health Statistics Center, Vital Statistics System, 2022



# West Virginia Vital Statistics **Population**

### **Population Summary**

In 2018, 5,219 West Virginians were lost to the total population as a result of resident deaths exceeding resident births. The U.S. Census Bureau shows an overall decrease (approximately 2.5%) in the state's population since 2010, from 1,852,994 to 1,805,832. This decrease is the result of a mostly natural decrease (excess of deaths over births) as well as a growth in the excess of outmigration over inmigration during that span.

Even though there has been a decrease in the overall population from 2010 to 2018, less than one-fifth (9) of the state's 55 counties have shown an increase. Furthermore, only a little more than one-fourth (14) of the state's 50 largest cities have shown an increase in population since the 2010 Census.

The U.S. Census Bureau estimates the population during non-census years and can be found at <a href="www.census.gov">www.census.gov</a>. Updates are officially announced as of July 1 every year until the decennial census, which is on April 1. Every year, the actual estimates change from previous years, but vintage years are still available on their website.

### West Virginia Population, 1925-2018 Exhibit 1



|       |            | Change in    | Population |
|-------|------------|--------------|------------|
| Year  | Population | .,           | Percentage |
|       |            | Years        | Change     |
| 1925* | 1,593,005  |              |            |
| 1930  | 1,729,205  | 1925 to 1930 | 8.5%       |
| 1935* | 1,856,354  | 1930 to 1935 | 7.4%       |
| 1940  | 1,901,974  | 1935 to 1940 | 2.5%       |
| 1945* | 1,708,000  | 1940 to 1945 | -10.2%     |
| 1950  | 2,005,552  | 1945 to 1950 | 17.4%      |
| 1955* | 1,880,000  | 1950 to 1955 | -6.3%      |
| 1960  | 1,860,421  | 1955 to 1960 | -1.0%      |
| 1965* | 1,786,000  | 1960 to 1965 | -4.0%      |
| 1970  | 1,744,237  | 1965 to 1970 | -2.3%      |
| 1975* | 1,803,000  | 1970 to 1975 | 3.4%       |
| 1980  | 1,949,644  | 1975 to 1980 | 8.1%       |
| 1985* | 1,936,000  | 1980 to 1985 | -0.7%      |
| 1990  | 1,793,477  | 1985 to 1990 | -7.4%      |
| 1995* | 1,828,000  | 1990 to 1995 | 1.9%       |
| 2000  | 1,808,344  | 1995 to 2000 | -1.1%      |
| 2005* | 1,816,856  | 2000 to 2005 | 0.5%       |
| 2010  | 1,852,994  | 2005 to 2010 | 2.0%       |
| 2015* | 1,844,128  | 2010 to 2015 | -0.5%      |
| 2016* | 1,831,102  | 2015 to 2016 | -0.7%      |
| 2017* | 1,815,857  | 2016 to 2017 | -0.8%      |
| 2018* | 1,805,832  | 2017 to 2018 | -0.6%      |

West Virginia Bureau for Public Health Health Statistics Center, Vital Statistics System, 2022 \*Population Estimates www.census.gov

West Virginia Population by County, 2017 and 2018 Table 1

| County     | 2017    | 2018    | County     | 2017      | 2018      |
|------------|---------|---------|------------|-----------|-----------|
| Barbour    | 16,497  | 16,535  | Monongalia | 105,030   | 106,420   |
| Berkeley   | 114,920 | 117,123 | Monroe     | 13,402    | 13,280    |
| Boone      | 22,349  | 21,951  | Morgan     | 17,686    | 17,787    |
| Braxton    | 14,237  | 14,089  | Nicholas   | 25,043    | 24,842    |
| Brooke     | 22,443  | 22,203  | Ohio       | 42,035    | 41,755    |
| Cabell     | 94,958  | 93,224  | Pendleton  | 6,996     | 6,997     |
| Calhoun    | 7,307   | 7,254   | Pleasants  | 7,512     | 7,507     |
| Clay       | 8,764   | 8,632   | Pocahontas | 8,456     | 8,414     |
| Doddridge  | 8,560   | 8,406   | Preston    | 33,679    | 33,839    |
| Fayette    | 43,521  | 43,018  | Putnam     | 56,792    | 56,682    |
| Gilmer     | 8,005   | 8,026   | Raleigh    | 75,022    | 74,254    |
| Grant      | 11,670  | 11,626  | Randolph   | 28,785    | 28,823    |
| Greenbrier | 35,287  | 34,786  | Ritchie    | 9,774     | 9,721     |
| Hampshire  | 23,471  | 23,347  | Roane      | 14,043    | 13,932    |
| Hancock    | 29,448  | 29,094  | Summers    | 12,993    | 12,760    |
| Hardy      | 13,717  | 13,775  | Taylor     | 16,930    | 16,862    |
| Harrison   | 67,811  | 67,554  | Tucker     | 6,915     | 6,955     |
| Jackson    | 28,976  | 28,706  | Tyler      | 8,795     | 8,746     |
| Jefferson  | 56,338  | 56,811  | Upshur     | 24,465    | 24,415    |
| Kanawha    | 183,293 | 180,454 | Wayne      | 40,153    | 39,944    |
| Lewis      | 16,226  | 16,024  | Webster    | 8,372     | 8,285     |
| Lincoln    | 20,825  | 20,599  | Wetzel     | 15,437    | 15,270    |
| Logan      | 32,925  | 32,607  | Wirt       | 5,794     | 5,830     |
| McDowell   | 18,456  | 18,223  | Wood       | 85,104    | 84,203    |
| Marion     | 56,337  | 56,097  | Wyoming    | 21,210    | 20,786    |
| Marshall   | 31,190  | 30,785  |            |           |           |
| Mason      | 26,801  | 26,718  |            |           |           |
| Mercer     | 59,753  | 59,131  | WV Total   | 1,815,857 | 1,805,832 |
| Mineral    | 27,222  | 26,940  |            |           |           |
| Mingo      | 24,127  | 23,785  |            |           |           |

West Virginia Bureau for Public Health

Health Statistics Center, Vital Statistics System, 2022

# West Virginia Population Characteristics, 2010 and 2018 Distribution by Gender, Age and Race Table 2

| Charactaristic   | 2010 C    | Census  | 2018 Es   | timate  |
|--|-----------|---------|-----------|---------|
| Characteristic   | Number    | Percent | Number    | Percent |
| <u>Total</u>   | 1,852,994 | 100.0%  | 1,805,832 | 100.0%  |
| <u>Gender</u>  |           |         |           |         |
| Male   | 913,586   | 49.3%   | 894,340   | 49.5%   |
| Female   | 939,408   | 50.7%   | 911,492   | 50.5%   |
| Age  |           |         |           |         |
| Less than 5 Years  | 104,060   | 5.6%    | 95,257    | 5.3%    |
| 5-17 Years   | 283,358   | 15.3%   | 268,903   | 14.9%   |
| 18-44 Years  | 627,191   | 33.8%   | 588,971   | 32.6%   |
| 45-64 Years  | 540,981   | 29.2%   | 492,823   | 27.3%   |
| 65 Years and Older   | 297,404   | 16.0%   | 359,878   | 19.9%   |
| Race   |           |         |           |         |
| White or Caucasian   | 1,739,988 | 93.9%   | 1,687,993 | 93.5%   |
| Black or African American                                    | 63,124    | 3.4%    | 65,231    | 3.6%    |
| Asian, Native Hawaiian and Other Pacific Islander            | 12,834    | 0.7%    | 15,866    | 0.9%    |
| American Indian, Eskimo, Aleutian Islander and Alaska Native | 3,787     | 0.2%    | 4,526     | 0.3%    |
| All Other Races  | 33,261    | 1.8%    | 32,216    | 1.8%    |
| <u>Hispanic Origin*</u>                                      | 22,268    | 1.2%    | 30,201    | 1.7%    |

<sup>\*</sup>May be of any race

2010 and 2018 Census Source: http://www.census.gov

West Virginia Bureau for Public Health

Health Statistics Center, Vital Statistics System, 2022

**Both Genders:** 

| County     | Less<br>Than 5<br>Years | 5-14<br>Years | 15-24<br>Years | 25-34<br>Years | 35-44<br>Years | 45-54<br>Years | 55-64<br>Years | 65-74<br>Years | 75-84<br>Years | 85+<br>Years | Total   |
|------------|-------------------------|---------------|----------------|----------------|----------------|----------------|----------------|----------------|----------------|--------------|---------|
| Barbour    | 824                     | 1,862         | 2,469          | 1,812          | 1,838          | 2,048          | 2,349          | 1,922          | 1,046          | 365          | 16,535  |
| Berkeley   | 7,180                   | 15,367        | 13,499         | 16,524         | 15,544         | 16,342         | 15,492         | 11,042         | 4,737          | 1,396        | 117,123 |
| Boone      | 1,117                   | 2,659         | 2,436          | 2,229          | 2,813          | 3,014          | 3,280          | 2,818          | 1,203          | 382          | 21,951  |
| Braxton    | 701                     | 1,543         | 1,439          | 1,602          | 1,568          | 1,886          | 2,120          | 1,937          | 954            | 339          | 14,089  |
| Brooke     | 976                     | 2,221         | 2,780          | 2,254          | 2,397          | 2,802          | 3,483          | 3,048          | 1,565          | 677          | 22,203  |
| Cabell     | 5,016                   | 10,267        | 15,526         | 11,463         | 10,983         | 10,863         | 11,564         | 10,057         | 5,318          | 2,167        | 93,224  |
| Calhoun    | 347                     | 779           | 666            | 685            | 821            | 979            | 1,198          | 1,072          | 515            | 192          | 7,254   |
| Clay       | 473                     | 1,100         | 930            | 859            | 1,021          | 1,136          | 1,337          | 1,039          | 547            | 190          | 8,632   |
| Doddridge  | 320                     | 718           | 1,045          | 990            | 1,035          | 1,209          | 1,268          | 1,091          | 553            | 177          | 8,406   |
| Fayette    | 2,276                   | 5,107         | 4,583          | 4,744          | 5,255          | 5,522          | 6,479          | 5,328          | 2,712          | 1,012        | 43,018  |
| Gilmer     | 295                     | 678           | 1,371          | 1,179          | 1,094          | 1,061          | 943            | 747            | 445            | 213          | 8,026   |
| Grant      | 638                     | 1,221         | 1,208          | 1,206          | 1,235          | 1,588          | 1,693          | 1,610          | 901            | 326          | 11,626  |
| Greenbrier | 1,799                   | 3,785         | 3,530          | 3,749          | 4,090          | 4,408          | 5,326          | 4,721          | 2,438          | 940          | 34,786  |
| Hampshire  | 1,108                   | 2,398         | 2,489          | 2,418          | 2,608          | 3,374          | 3,723          | 3,244          | 1,493          | 492          | 23,347  |
| Hancock    | 1,301                   | 3,159         | 2,963          | 3,035          | 3,339          | 3,954          | 4,621          | 3,812          | 1,982          | 928          | 29,094  |
| Hardy      | 722                     | 1,624         | 1,368          | 1,461          | 1,563          | 1,911          | 2,111          | 1,805          | 956            | 254          | 13,775  |
| Harrison   | 3,717                   | 8,255         | 7,394          | 8,040          | 8,318          | 8,934          | 9,756          | 7,520          | 3,954          | 1,666        | 67,554  |
| Jackson    | 1,536                   | 3,469         | 3,172          | 3,098          | 3,320          | 3,914          | 4,341          | 3,228          | 1,948          | 680          | 28,706  |
| Jefferson  | 3,033                   | 7,239         | 6,925          | 6,481          | 7,324          | 8,619          | 7,992          | 5,840          | 2,546          | 812          | 56,811  |
| Kanawha    | 9,554                   | 20,259        | 19,916         | 22,009         | 21,844         | 22,596         | 27,004         | 21,831         | 10,982         | 4,459        | 180,454 |
| Lewis      | 889                     | 1,947         | 1,656          | 1,803          | 1,930          | 2,185          | 2,308          | 1,956          | 1,020          | 330          | 16,024  |
| Lincoln    | 1,169                   | 2,607         | 2,168          | 2,135          | 2,568          | 2,853          | 3,084          | 2,403          | 1,262          | 350          | 20,599  |
| Logan      | 1,760                   | 3,719         | 3,516          | 3,650          | 4,191          | 4,323          | 4,847          | 4,193          | 1,826          | 582          | 32,607  |
| McDowell   | 980                     | 2,145         | 1,730          | 1,995          | 2,063          | 2,338          | 3,008          | 2,379          | 1,166          | 419          | 18,223  |
| Marion     | 3,107                   | 6,207         | 8,216          | 6,547          | 6,641          | 7,013          | 7,403          | 6,300          | 3,328          | 1,335        | 56,097  |
| Marshall   | 1,505                   | 3,342         | 3,220          | 3,513          | 3,417          | 4,106          | 4,796          | 4,154          | 1,957          | 775          | 30,785  |
| Mason      | 1,429                   | 3,206         | 2,801          | 2,936          | 3,241          | 3,377          | 4,145          | 3,202          | 1,736          | 645          | 26,718  |
| Mercer     | 3,383                   | 6,788         | 6,813          | 6,911          | 6,735          | 7,246          | 8,249          | 7,622          | 3,859          | 1,525        | 59,131  |
| Mineral    | 1,406                   | 2,987         | 3,230          | 3,101          | 2,925          | 3,690          | 3,760          | 3,465          | 1,859          | 517          | 26,940  |
| Mingo      | 1,424                   | 2,944         | 2,479          | 2,629          | 2,977          | 3,221          | 3,609          | 2,920          | 1,209          | 373          | 23,785  |

West Virginia Bureau for Public Health
Health Statistics Center, Vital Statistics System 2022

**Both Genders:** 

| County     | Less<br>Than 5<br>Years | 5-14<br>Years | 15-24<br>Years | 25-34<br>Years | 35-44<br>Years | 45-54<br>Years | 55-64<br>Years | 65-74<br>Years | 75-84<br>Years | 85+<br>Years | Total     |
|------------|-------------------------|---------------|----------------|----------------|----------------|----------------|----------------|----------------|----------------|--------------|-----------|
| Monongalia | 5,301                   | 9,422         | 24,894         | 18,161         | 12,840         | 11,089         | 11,265         | 8,247          | 3,565          | 1,636        | 106,420   |
| Monroe     | 608                     | 1,521         | 1,303          | 1,343          | 1,424          | 1,783          | 1,979          | 1,891          | 1,060          | 368          | 13,280    |
| Morgan     | 727                     | 1,823         | 1,901          | 1,794          | 1,922          | 2,592          | 2,921          | 2,479          | 1,252          | 376          | 17,787    |
| Nicholas   | 1,311                   | 2,977         | 2,408          | 2,752          | 2,810          | 3,293          | 3,738          | 3,344          | 1,692          | 517          | 24,842    |
| Ohio       | 2,091                   | 4,486         | 5,604          | 4,781          | 4,585          | 4,917          | 6,186          | 5,042          | 2,630          | 1,433        | 41,755    |
| Pendleton  | 341                     | 706           | 645            | 680            | 695            | 849            | 1,187          | 1,003          | 605            | 286          | 6,997     |
| Pleasants  | 373                     | 770           | 863            | 929            | 981            | 1,097          | 1,058          | 850            | 443            | 143          | 7,507     |
| Pocahontas | 411                     | 815           | 760            | 925            | 907            | 1,062          | 1,412          | 1,221          | 680            | 221          | 8,414     |
| Preston    | 1,712                   | 3,715         | 3,395          | 4,553          | 4,322          | 4,582          | 4,782          | 4,097          | 2,008          | 673          | 33,839    |
| Putnam     | 3,032                   | 7,203         | 6,361          | 6,307          | 7,538          | 7,883          | 7,970          | 6,205          | 3,224          | 959          | 56,682    |
| Raleigh    | 3,991                   | 8,949         | 7,959          | 9,124          | 9,478          | 9,163          | 10,273         | 9,200          | 4,292          | 1,825        | 74,254    |
| Randolph   | 1,455                   | 3,015         | 3,314          | 3,546          | 3,264          | 3,770          | 4,152          | 3,620          | 1,960          | 727          | 28,823    |
| Ritchie    | 489                     | 1,082         | 978            | 964            | 1,096          | 1,354          | 1,563          | 1,286          | 668            | 241          | 9,721     |
| Roane      | 657                     | 1,683         | 1,440          | 1,410          | 1,610          | 1,836          | 2,242          | 1,826          | 909            | 319          | 13,932    |
| Summers    | 515                     | 1,161         | 1,203          | 1,369          | 1,578          | 1,683          | 2,074          | 1,869          | 943            | 365          | 12,760    |
| Taylor     | 889                     | 1,914         | 1,683          | 2,068          | 2,115          | 2,339          | 2,443          | 1,970          | 1,041          | 400          | 16,862    |
| Tucker     | 294                     | 545           | 694            | 720            | 777            | 994            | 1,110          | 1,050          | 576            | 195          | 6,955     |
| Tyler      | 444                     | 968           | 895            | 873            | 927            | 1,247          | 1,411          | 1,154          | 593            | 234          | 8,746     |
| Upshur     | 1,311                   | 2,864         | 3,444          | 2,770          | 2,687          | 3,067          | 3,306          | 2,879          | 1,585          | 502          | 24,415    |
| Wayne      | 2,075                   | 4,585         | 4,463          | 4,408          | 4,771          | 5,445          | 5,783          | 4,865          | 2,597          | 952          | 39,944    |
| Webster    | 393                     | 947           | 837            | 835            | 886            | 1,127          | 1,336          | 1,168          | 552            | 204          | 8,285     |
| Wetzel     | 814                     | 1,696         | 1,682          | 1,580          | 1,626          | 2,043          | 2,309          | 1,904          | 1,203          | 413          | 15,270    |
| Wirt       | 290                     | 749           | 570            | 605            | 669            | 777            | 990            | 709            | 378            | 93           | 5,830     |
| Wood       | 4,756                   | 9,811         | 9,209          | 9,635          | 10,005         | 11,217         | 12,361         | 9,819          | 5,480          | 1,910        | 84,203    |
| Wyoming    | 992                     | 2,422         | 2,278          | 2,172          | 2,549          | 2,732          | 3,230          | 2,833          | 1,188          | 390          | 20,786    |
| WV Total   | 95,257                  | 205,431       | 220,321        | 215,362        | 216,760        | 234,453        | 258,370        | 212,837        | 107,141        | 39,900       | 1,805,832 |

West Virginia Bureau for Public Health Health Statistics Center, Vital Statistics System 2022

### Males:

| County     | Less<br>Than 5<br>Years | 5-14<br>Years | 15-24<br>Years | 25-34<br>Years | 35-44<br>Years | 45-54<br>Years | 55-64<br>Years | 65-74<br>Years | 75-84<br>Years | 85+<br>Years | Total  |
|------------|-------------------------|---------------|----------------|----------------|----------------|----------------|----------------|----------------|----------------|--------------|--------|
| Barbour    | 420                     | 943           | 1,168          | 901            | 892            | 1,017          | 1,145          | 952            | 488            | 123          | 8,049  |
| Berkeley   | 3,682                   | 7,788         | 6,847          | 8,232          | 7,646          | 8,172          | 7,703          | 5,270          | 2,186          | 569          | 58,095 |
| Boone      | 566                     | 1,404         | 1,310          | 1,154          | 1,366          | 1,503          | 1,602          | 1,341          | 563            | 128          | 10,937 |
| Braxton    | 360                     | 786           | 748            | 844            | 802            | 942            | 1,083          | 962            | 475            | 120          | 7,122  |
| Brooke     | 504                     | 1,149         | 1,437          | 1,178          | 1,198          | 1,384          | 1,711          | 1,427          | 688            | 226          | 10,902 |
| Cabell     | 2,663                   | 5,333         | 7,616          | 5,935          | 5,555          | 5,432          | 5,472          | 4,613          | 2,240          | 726          | 45,585 |
| Calhoun    | 166                     | 392           | 315            | 351            | 417            | 485            | 608            | 565            | 244            | 74           | 3,617  |
| Clay       | 245                     | 590           | 484            | 432            | 502            | 556            | 680            | 524            | 277            | 70           | 4,360  |
| Doddridge  | 158                     | 378           | 681            | 592            | 590            | 665            | 638            | 560            | 273            | 90           | 4,625  |
| Fayette    | 1,173                   | 2,595         | 2,523          | 2,480          | 2,720          | 2,872          | 3,200          | 2,601          | 1,192          | 302          | 21,658 |
| Gilmer     | 164                     | 361           | 792            | 886            | 754            | 675            | 500            | 382            | 208            | 76           | 4,798  |
| Grant      | 320                     | 618           | 635            | 624            | 615            | 805            | 851            | 768            | 434            | 126          | 5,796  |
| Greenbrier | 928                     | 1,908         | 1,899          | 1,847          | 2,032          | 2,123          | 2,589          | 2,280          | 1,089          | 340          | 17,035 |
| Hampshire  | 561                     | 1,285         | 1,309          | 1,268          | 1,292          | 1,730          | 1,879          | 1,666          | 724            | 201          | 11,915 |
| Hancock    | 664                     | 1,622         | 1,529          | 1,558          | 1,647          | 1,990          | 2,241          | 1,821          | 807            | 298          | 14,177 |
| Hardy      | 364                     | 829           | 709            | 763            | 802            | 979            | 1,037          | 900            | 460            | 89           | 6,932  |
| Harrison   | 1,910                   | 4,322         | 3,785          | 4,002          | 4,162          | 4,466          | 4,783          | 3,543          | 1,661          | 548          | 33,182 |
| Jackson    | 770                     | 1,857         | 1,672          | 1,603          | 1,653          | 1,916          | 2,121          | 1,561          | 854            | 259          | 14,266 |
| Jefferson  | 1,583                   | 3,700         | 3,552          | 3,224          | 3,620          | 4,273          | 3,951          | 2,820          | 1,160          | 304          | 28,187 |
| Kanawha    | 4,783                   | 10,344        | 10,097         | 10,895         | 10,828         | 11,032         | 12,734         | 10,093         | 4,576          | 1,534        | 86,916 |
| Lewis      | 475                     | 965           | 877            | 906            | 992            | 1,094          | 1,141          | 940            | 443            | 133          | 7,966  |
| Lincoln    | 579                     | 1,329         | 1,122          | 1,082          | 1,261          | 1,445          | 1,515          | 1,164          | 575            | 133          | 10,205 |
| Logan      | 876                     | 1,932         | 1,804          | 1,899          | 2,139          | 2,182          | 2,305          | 1,994          | 759            | 215          | 16,105 |
| McDowell   | 484                     | 1,105         | 885            | 1,027          | 1,046          | 1,155          | 1,395          | 1,179          | 494            | 147          | 8,917  |
| Marion     | 1,592                   | 3,149         | 4,234          | 3,341          | 3,355          | 3,494          | 3,617          | 2,985          | 1,463          | 462          | 27,692 |
| Marshall   | 757                     | 1,725         | 1,651          | 1,836          | 1,752          | 2,077          | 2,349          | 1,995          | 840            | 280          | 15,262 |
| Mason      | 756                     | 1,662         | 1,454          | 1,328          | 1,543          | 1,657          | 1,984          | 1,553          | 762            | 226          | 12,925 |
| Mercer     | 1,729                   | 3,520         | 3,480          | 3,400          | 3,221          | 3,521          | 3,795          | 3,551          | 1,708          | 470          | 28,395 |
| Mineral    | 698                     | 1,582         | 1,709          | 1,629          | 1,474          | 1,845          | 1,769          | 1,635          | 859            | 203          | 13,403 |
| Mingo      | 716                     | 1,535         | 1,296          | 1,265          | 1,466          | 1,578          | 1,758          | 1,417          | 557            | 136          | 11,724 |

West Virginia Bureau for Public Health Health Statistics Center, Vital Statistics System 2022

### Males:

| County     | Less<br>Than 5<br>Years | 5-14<br>Years | 15-24<br>Years | 25-34<br>Years | 35-44<br>Years | 45-54<br>Years | 55-64<br>Years | 65-74<br>Years | 75-84<br>Years | 85+<br>Years | Total   |
|------------|-------------------------|---------------|----------------|----------------|----------------|----------------|----------------|----------------|----------------|--------------|---------|
| Monongalia | 2,752                   | 4,905         | 13,104         | 9,958          | 6,865          | 5,662          | 5,520          | 4,072          | 1,554          | 546          | 54,938  |
| Monroe     | 309                     | 801           | 678            | 693            | 722            | 875            | 1,007          | 889            | 523            | 141          | 6,638   |
| Morgan     | 378                     | 946           | 994            | 891            | 970            | 1,355          | 1,433          | 1,222          | 579            | 146          | 8,914   |
| Nicholas   | 647                     | 1,523         | 1,272          | 1,387          | 1,349          | 1,609          | 1,794          | 1,670          | 780            | 184          | 12,215  |
| Ohio       | 1,064                   | 2,280         | 2,745          | 2,457          | 2,354          | 2,408          | 2,974          | 2,355          | 1,095          | 416          | 20,148  |
| Pendleton  | 183                     | 349           | 334            | 354            | 373            | 433            | 603            | 503            | 267            | 140          | 3,539   |
| Pleasants  | 207                     | 406           | 484            | 576            | 578            | 597            | 551            | 425            | 218            | 41           | 4,083   |
| Pocahontas | 199                     | 396           | 407            | 507            | 479            | 558            | 738            | 604            | 358            | 67           | 4,313   |
| Preston    | 847                     | 1,979         | 1,751          | 2,480          | 2,293          | 2,423          | 2,430          | 1,994          | 932            | 238          | 17,367  |
| Putnam     | 1,576                   | 3,675         | 3,264          | 3,176          | 3,673          | 3,932          | 3,900          | 2,920          | 1,428          | 327          | 27,871  |
| Raleigh    | 2,046                   | 4,526         | 4,225          | 4,972          | 4,922          | 4,759          | 4,861          | 4,429          | 1,864          | 619          | 37,223  |
| Randolph   | 756                     | 1,516         | 1,838          | 1,992          | 1,775          | 1,997          | 2,116          | 1,745          | 931            | 250          | 14,916  |
| Ritchie    | 245                     | 552           | 506            | 500            | 533            | 669            | 822            | 635            | 313            | 87           | 4,862   |
| Roane      | 327                     | 813           | 760            | 711            | 799            | 917            | 1,116          | 913            | 416            | 102          | 6,874   |
| Summers    | 266                     | 558           | 565            | 528            | 654            | 750            | 938            | 955            | 402            | 143          | 5,759   |
| Taylor     | 422                     | 1,016         | 891            | 1,145          | 1,090          | 1,181          | 1,241          | 971            | 458            | 141          | 8,556   |
| Tucker     | 157                     | 277           | 416            | 366            | 384            | 500            | 559            | 528            | 289            | 78           | 3,554   |
| Tyler      | 234                     | 492           | 474            | 433            | 466            | 654            | 677            | 593            | 274            | 101          | 4,398   |
| Upshur     | 670                     | 1,461         | 1,675          | 1,407          | 1,363          | 1,536          | 1,626          | 1,437          | 746            | 185          | 12,106  |
| Wayne      | 1,066                   | 2,324         | 2,317          | 2,201          | 2,266          | 2,697          | 2,780          | 2,306          | 1,207          | 363          | 19,527  |
| Webster    | 204                     | 481           | 445            | 427            | 444            | 572            | 645            | 585            | 273            | 69           | 4,145   |
| Wetzel     | 420                     | 856           | 872            | 823            | 790            | 1,002          | 1,143          | 929            | 534            | 129          | 7,498   |
| Wirt       | 143                     | 402           | 310            | 300            | 321            | 379            | 498            | 380            | 204            | 32           | 2,969   |
| Wood       | 2,422                   | 4,987         | 4,684          | 4,801          | 4,944          | 5,574          | 5,924          | 4,541          | 2,388          | 640          | 40,905  |
| Wyoming    | 509                     | 1,258         | 1,155          | 1,091          | 1,214          | 1,375          | 1,584          | 1,408          | 536            | 144          | 10,274  |
| WV Total   | 48,695                  | 105,487       | 113,786        | 110,658        | 108,963        | 117,479        | 125,636        | 102,071        | 47,628         | 13,937       | 894,340 |

West Virginia Bureau for Public Health Health Statistics Center, Vital Statistics System 2022

### Females:

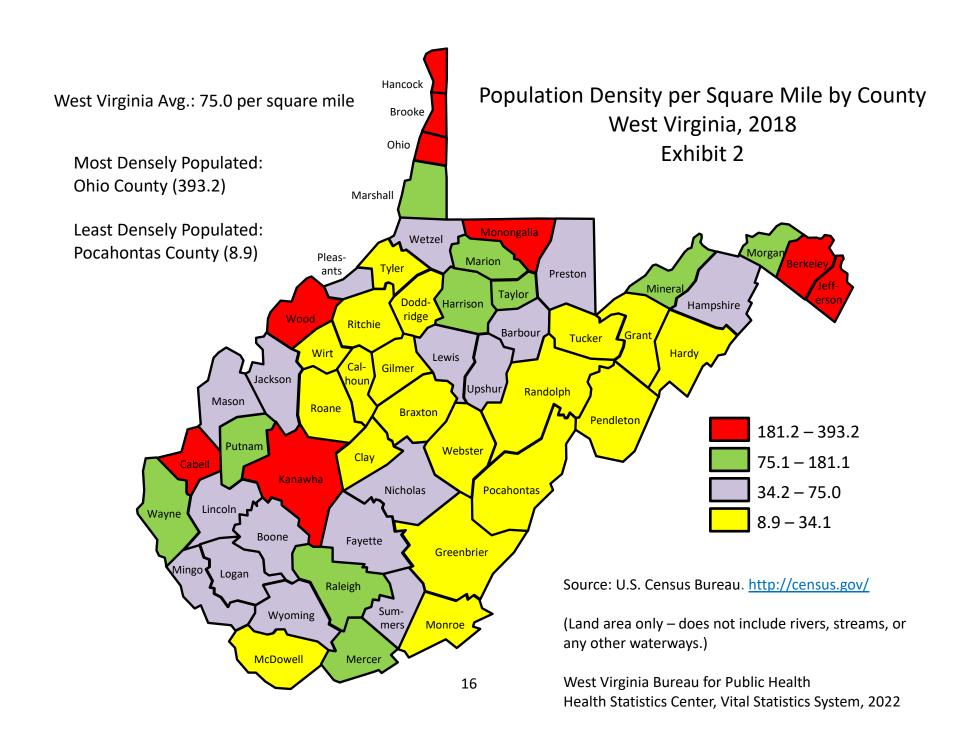
| County     | Less<br>Than 5<br>Years | 5-14<br>Years | 15-24<br>Years | 25-34<br>Years | 35-44<br>Years | 45-54<br>Years | 55-64<br>Years | 65-74<br>Years | 75-84<br>Years | 85+<br>Years | Total  |
|------------|-------------------------|---------------|----------------|----------------|----------------|----------------|----------------|----------------|----------------|--------------|--------|
| Barbour    | 404                     | 919           | 1,301          | 911            | 946            | 1,031          | 1,204          | 970            | 558            | 242          | 8,486  |
| Berkeley   | 3,498                   | 7,579         | 6,652          | 8,292          | 7,898          | 8,170          | 7,789          | 5,772          | 2,551          | 827          | 59,028 |
| Boone      | 551                     | 1,255         | 1,126          | 1,075          | 1,447          | 1,511          | 1,678          | 1,477          | 640            | 254          | 11,014 |
| Braxton    | 341                     | 757           | 691            | 758            | 766            | 944            | 1,037          | 975            | 479            | 219          | 6,967  |
| Brooke     | 472                     | 1,072         | 1,343          | 1,076          | 1,199          | 1,418          | 1,772          | 1,621          | 877            | 451          | 11,301 |
| Cabell     | 2,353                   | 4,934         | 7,910          | 5,528          | 5,428          | 5,431          | 6,092          | 5,444          | 3,078          | 1,441        | 47,639 |
| Calhoun    | 181                     | 387           | 351            | 334            | 404            | 494            | 590            | 507            | 271            | 118          | 3,637  |
| Clay       | 228                     | 510           | 446            | 427            | 519            | 580            | 657            | 515            | 270            | 120          | 4,272  |
| Doddridge  | 162                     | 340           | 364            | 398            | 445            | 544            | 630            | 531            | 280            | 87           | 3,781  |
| Fayette    | 1,103                   | 2,512         | 2,060          | 2,264          | 2,535          | 2,650          | 3,279          | 2,727          | 1,520          | 710          | 21,360 |
| Gilmer     | 131                     | 317           | 579            | 293            | 340            | 386            | 443            | 365            | 237            | 137          | 3,228  |
| Grant      | 318                     | 603           | 573            | 582            | 620            | 783            | 842            | 842            | 467            | 200          | 5,830  |
| Greenbrier | 871                     | 1,877         | 1,631          | 1,902          | 2,058          | 2,285          | 2,737          | 2,441          | 1,349          | 600          | 17,751 |
| Hampshire  | 547                     | 1,113         | 1,180          | 1,150          | 1,316          | 1,644          | 1,844          | 1,578          | 769            | 291          | 11,432 |
| Hancock    | 637                     | 1,537         | 1,434          | 1,477          | 1,692          | 1,964          | 2,380          | 1,991          | 1,175          | 630          | 14,917 |
| Hardy      | 358                     | 795           | 659            | 698            | 761            | 932            | 1,074          | 905            | 496            | 165          | 6,843  |
| Harrison   | 1,807                   | 3,933         | 3,609          | 4,038          | 4,156          | 4,468          | 4,973          | 3,977          | 2,293          | 1,118        | 34,372 |
| Jackson    | 766                     | 1,612         | 1,500          | 1,495          | 1,667          | 1,998          | 2,220          | 1,667          | 1,094          | 421          | 14,440 |
| Jefferson  | 1,450                   | 3,539         | 3,373          | 3,257          | 3,704          | 4,346          | 4,041          | 3,020          | 1,386          | 508          | 28,624 |
| Kanawha    | 4,771                   | 9,915         | 9,819          | 11,114         | 11,016         | 11,564         | 14,270         | 11,738         | 6,406          | 2,925        | 93,538 |
| Lewis      | 414                     | 982           | 779            | 897            | 938            | 1,091          | 1,167          | 1,016          | 577            | 197          | 8,058  |
| Lincoln    | 590                     | 1,278         | 1,046          | 1,053          | 1,307          | 1,408          | 1,569          | 1,239          | 687            | 217          | 10,394 |
| Logan      | 884                     | 1,787         | 1,712          | 1,751          | 2,052          | 2,141          | 2,542          | 2,199          | 1,067          | 367          | 16,502 |
| McDowell   | 496                     | 1,040         | 845            | 968            | 1,017          | 1,183          | 1,613          | 1,200          | 672            | 272          | 9,306  |
| Marion     | 1,515                   | 3,058         | 3,982          | 3,206          | 3,286          | 3,519          | 3,786          | 3,315          | 1,865          | 873          | 28,405 |
| Marshall   | 748                     | 1,617         | 1,569          | 1,677          | 1,665          | 2,029          | 2,447          | 2,159          | 1,117          | 495          | 15,523 |
| Mason      | 673                     | 1,544         | 1,347          | 1,608          | 1,698          | 1,720          | 2,161          | 1,649          | 974            | 419          | 13,793 |
| Mercer     | 1,654                   | 3,268         | 3,333          | 3,511          | 3,514          | 3,725          | 4,454          | 4,071          | 2,151          | 1,055        | 30,736 |
| Mineral    | 708                     | 1,405         | 1,521          | 1,472          | 1,451          | 1,845          | 1,991          | 1,830          | 1,000          | 314          | 13,537 |
| Mingo      | 708                     | 1,409         | 1,183          | 1,364          | 1,511          | 1,643          | 1,851          | 1,503          | 652            | 237          | 12,061 |

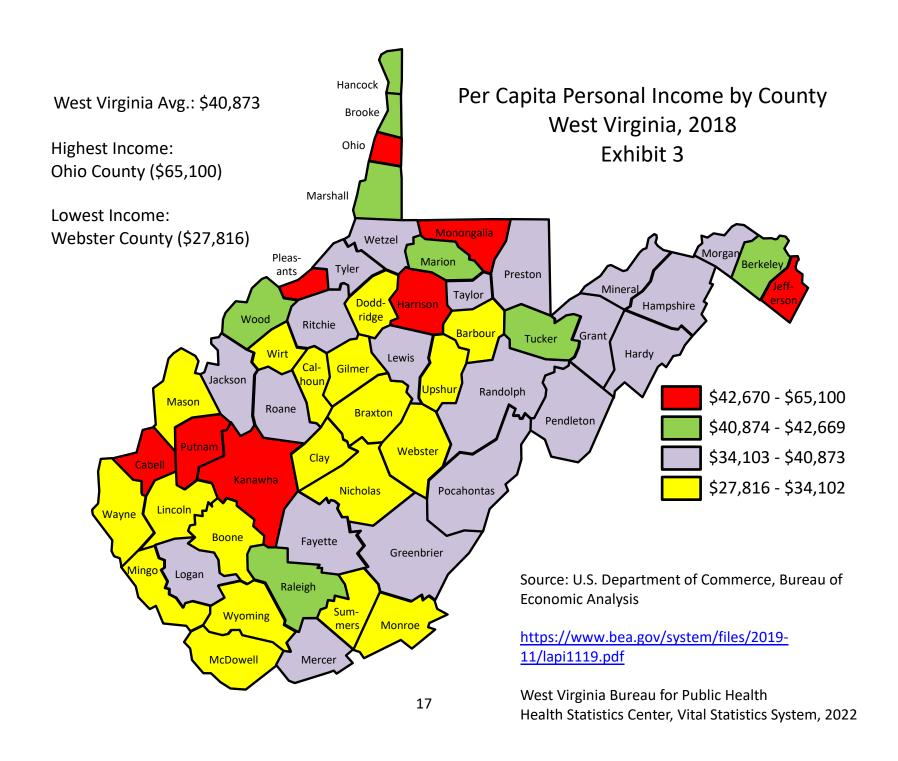
West Virginia Bureau for Public Health Health Statistics Center, Vital Statistics System 2022

### Females:

| County     | Less<br>Than 5<br>Years | 5-14<br>Years | 15-24<br>Years | 25-34<br>Years | 35-44<br>Years | 45-54<br>Years | 55-64<br>Years | 65-74<br>Years | 75-84<br>Years | 85+<br>Years | Total   |
|------------|-------------------------|---------------|----------------|----------------|----------------|----------------|----------------|----------------|----------------|--------------|---------|
| Monongalia | 2,549                   | 4,517         | 11,790         | 8,203          | 5,975          | 5,427          | 5,745          | 4,175          | 2,011          | 1,090        | 51,482  |
| Monroe     | 299                     | 720           | 625            | 650            | 702            | 908            | 972            | 1,002          | 537            | 227          | 6,642   |
| Morgan     | 349                     | 877           | 907            | 903            | 952            | 1,237          | 1,488          | 1,257          | 673            | 230          | 8,873   |
| Nicholas   | 664                     | 1,454         | 1,136          | 1,365          | 1,461          | 1,684          | 1,944          | 1,674          | 912            | 333          | 12,627  |
| Ohio       | 1,027                   | 2,206         | 2,859          | 2,324          | 2,231          | 2,509          | 3,212          | 2,687          | 1,535          | 1,017        | 21,607  |
| Pendleton  | 158                     | 357           | 311            | 326            | 322            | 416            | 584            | 500            | 338            | 146          | 3,458   |
| Pleasants  | 166                     | 364           | 379            | 353            | 403            | 500            | 507            | 425            | 225            | 102          | 3,424   |
| Pocahontas | 212                     | 419           | 353            | 418            | 428            | 504            | 674            | 617            | 322            | 154          | 4,101   |
| Preston    | 865                     | 1,736         | 1,644          | 2,073          | 2,029          | 2,159          | 2,352          | 2,103          | 1,076          | 435          | 16,472  |
| Putnam     | 1,456                   | 3,528         | 3,097          | 3,131          | 3,865          | 3,951          | 4,070          | 3,285          | 1,796          | 632          | 28,811  |
| Raleigh    | 1,945                   | 4,423         | 3,734          | 4,152          | 4,556          | 4,404          | 5,412          | 4,771          | 2,428          | 1,206        | 37,031  |
| Randolph   | 699                     | 1,499         | 1,476          | 1,554          | 1,489          | 1,773          | 2,036          | 1,875          | 1,029          | 477          | 13,907  |
| Ritchie    | 244                     | 530           | 472            | 464            | 563            | 685            | 741            | 651            | 355            | 154          | 4,859   |
| Roane      | 330                     | 870           | 680            | 699            | 811            | 919            | 1,126          | 913            | 493            | 217          | 7,058   |
| Summers    | 249                     | 603           | 638            | 841            | 924            | 933            | 1,136          | 914            | 541            | 222          | 7,001   |
| Taylor     | 467                     | 898           | 792            | 923            | 1,025          | 1,158          | 1,202          | 999            | 583            | 259          | 8,306   |
| Tucker     | 137                     | 268           | 278            | 354            | 393            | 494            | 551            | 522            | 287            | 117          | 3,401   |
| Tyler      | 210                     | 476           | 421            | 440            | 461            | 593            | 734            | 561            | 319            | 133          | 4,348   |
| Upshur     | 641                     | 1,403         | 1,769          | 1,363          | 1,324          | 1,531          | 1,680          | 1,442          | 839            | 317          | 12,309  |
| Wayne      | 1,009                   | 2,261         | 2,146          | 2,207          | 2,505          | 2,748          | 3,003          | 2,559          | 1,390          | 589          | 20,417  |
| Webster    | 189                     | 466           | 392            | 408            | 442            | 555            | 691            | 583            | 279            | 135          | 4,140   |
| Wetzel     | 394                     | 840           | 810            | 757            | 836            | 1,041          | 1,166          | 975            | 669            | 284          | 7,772   |
| Wirt       | 147                     | 347           | 260            | 305            | 348            | 398            | 492            | 329            | 174            | 61           | 2,861   |
| Wood       | 2,334                   | 4,824         | 4,525          | 4,834          | 5,061          | 5,643          | 6,437          | 5,278          | 3,092          | 1,270        | 43,298  |
| Wyoming    | 483                     | 1,164         | 1,123          | 1,081          | 1,335          | 1,357          | 1,646          | 1,425          | 652            | 246          | 10,512  |
| WV Total   | 46,562                  | 99,944        | 106,535        | 104,704        | 107,797        | 116,974        | 132,734        | 110,766        | 59,513         | 25,963       | 911,492 |

West Virginia Bureau for Public Health Health Statistics Center, Vital Statistics System 2022





### Births, Deaths, Natural Increase or Decrease and Net Migration West Virginia Population, 1975-2018

### Table 4

|   |  | Number             | Number              | Natural               | Net       | Percent |  |  |  |
|---|--|--------------------|---------------------|-----------------------|-----------|---------|--|--|--|
| Voor  | Donulation   | of                 | of                  |                       |           |         |  |  |  |
| Year  | Population   |                    |                     | Increase or           | Migration | Change  |  |  |  |
|   |  | Births             | Deaths              | Decrease              | (+ or -)  | (%)     |  |  |  |
| 1975  | 1,803,000  | 27,960             | 19,479              | 8,481                 | 10,519    | 1.07%   |  |  |  |
| 1976  | 1,833,000  | 28,586             | 19,660              | 8,926                 | 21,074    | 1.66%   |  |  |  |
| 1977  | 1,853,000  | 30,020             | 19,201              | 10,819                | 9,181     | 1.09%   |  |  |  |
| 1978  | 1,860,000  | 28,950             | 19,351              | 9,599                 | (2,599)   | 0.38%   |  |  |  |
| 1979  | 1,878,000  | 29,726             | 18,871              | 10,855                | 7,145     | 0.97%   |  |  |  |
| 1980 - a  | 1,949,644  | 29,438             | 19,718              | 9,720                 | 61,924    | 3.81%   |  |  |  |
| 1981  | 1,954,000  | 27,810             | 19,039              | 8,771                 | (4,415)   | 0.22%   |  |  |  |
| 1982  | 1,957,000  | 27,263             | 18,796              | 8,467                 | (5,467)   | 0.15%   |  |  |  |
| 1983  | 1,965,000  | 25,875             | 19,293              | 6,582                 | 1,418     | 0.41%   |  |  |  |
| 1984  | 1,952,000  | 24,551             | 19,182              | 5,369                 | (18,369)  | -0.66%  |  |  |  |
| 1985  | 1,936,000  | 24,108             | 19,425              | 4,683                 | (20,683)  | -0.82%  |  |  |  |
| 1986  | 1,919,000  | 23,179             | 19,858              | 3,321                 | (20,321)  | -0.88%  |  |  |  |
| 1987  | 1,898,000  | 22,424             | 19,763              | 2,661                 | (23,661)  | -1.09%  |  |  |  |
| 1988  | 1,877,000  | 21,849             | 19,780              | 2,069                 | (23,069)  | -1.11%  |  |  |  |
| 1989 - b  | 1,857,000  | 22,067             | 19,525              | 2,542                 | (22,542)  | -1.07%  |  |  |  |
| 1990 - a  | 1,793,477  | 22,582             | 19,360              | 3,222                 | (66,745)  | -3.42%  |  |  |  |
| 1991  | 1,799,000  | 22,509             | 19,951              | 2,558                 | 2,965     | 0.31%   |  |  |  |
| 1992  | 1,809,000  | 22,156             | 19,696              | 2,460                 | 7,540     | 0.56%   |  |  |  |
| 1993  | 1,818,000  | 21,793             | 20,331              | 1,462                 | 7,538     | 0.50%   |  |  |  |
| 1994  | 1,823,000  | 21,360             | 19,945              | 1,415                 | 3,585     | 0.28%   |  |  |  |
| 1995  | 1,828,000  | 21,158             | 20,128              | 1,030                 | 3,970     | 0.27%   |  |  |  |
| 1996  | 1,826,000  | 20,744             | 20,314              | 430                   | (2,430)   | -0.11%  |  |  |  |
| 1997  | 1,816,000  | 20,735             | 20,872              | (137)                 | (9,863)   | -0.55%  |  |  |  |
| 1998  | 1,811,000  | 20,729             | 20,764              | (35)                  | (4,965)   | -0.28%  |  |  |  |
| 1999 - с  | 1,807,000  | 20,731             | 20,993              | (262)                 | (3,738)   | -0.22%  |  |  |  |
| 2000 - a  | 1,808,344  | 20,860             | 21,127              | (267)                 | 1,611     | 0.07%   |  |  |  |
| 2001  | 1,801,916  | 20,430             | 20,978              | (548)                 | (5,880)   | -0.36%  |  |  |  |
| 2002  | 1,801,873  | 20,725             | 20,999              | (274)                 | 231       | 0.00%   |  |  |  |
| 2003  | 1,810,354  | 20,986             | 21,299              | (313)                 | 8,794     | 0.47%   |  |  |  |
| 2004  | 1,815,354  | 20,911             | 20,776              | 135                   | 4,865     | 0.28%   |  |  |  |
| 2005  | 1,816,856  | 20,834             | 20,773              | 61                    | 1,441     | 0.08%   |  |  |  |
| 2006  | 1,818,470  | 20,931             | 20,649              | 282                   | 1,332     | 0.09%   |  |  |  |
| 2007  | 1,812,035  | 22,017             | 21,067              | 950                   | (7,385)   | -0.35%  |  |  |  |
| 2008  | 1,814,468  | 21,493             | 21,551              | (58)                  | 2,491     | 0.13%   |  |  |  |
| 2009 - d  | 1,819,777  | 21,275             | 21,385              | (110)                 | 5,419     | 0.29%   |  |  |  |
| 2010 - a  | 1,852,994  | 20,471             | 21,278              | (807)                 | 34,024    | 1.83%   |  |  |  |
| 2011 - e  | 1,855,364  | 20,705             | 21,870              | (1,165)               | 3,535     | 0.13%   |  |  |  |
| 2012 - f  | 1,855,413  | 20,813             | 21,586              | (773)                 | 822       | 0.00%   |  |  |  |
| 2013 - g  | 1,854,304  | 20,829             | 21,846              | (1,017)               | (92)      | -0.06%  |  |  |  |
| 2014 - h  | 1,850,326  | 20,303             | 22,164              | (1,861)               | (2,117)   | -0.21%  |  |  |  |
| 2015 - i  | 1,844,128  | 19,778             | 22,643              | (2,865)               | (3,333)   | -0.33%  |  |  |  |
| 2016 - j  | 1,831,102  | 19,070             | 22,721              | (3,651)               | (9,375)   | -0.71%  |  |  |  |
| 2017 - k  | 1,815,857  | 18,679             | 23,290              | (4,611)               | (10,634)  | -0.83%  |  |  |  |
| 2018 – I  | 1,805,832  | 18,243             | 23,462              | (5,219)               | (4,806)   | -0.55%  |  |  |  |
| b. Source of popu<br><u>Current F</u><br>c. Source of popu<br>d. Source of popu<br>e. Source of popu<br>f. Source of popu<br>h. Source of popu<br>i. Source of popu | a. Population enumerated as of April 1 of the specified year. (U.S. Department of Commerce, Bureau of the Census) b. Source of population data 1971 through 1989: U.S. Department of Commerce, Bureau of the Census,  Current Population Reports. Series P-25 and P-26. c. Source of population data 1991 through 1999: Regional Research Institute, WVU and U.S. Bureau of the Census. d. Source of population data 2001 through 2009: http://www.census.gov/popest/counties/CO-EST2009-popchg2000_2009.html e. Source of population data 2011: http://www.census.gov/popest/counties/CO-EST2011-popchg2010_2011.html f. Source of population data 2012: http://www.census.gov/popest/counties/CO-EST2012-popchg2010_2012.html g. Source of population data 2013: http://www.census.gov/popest/counties/CO-EST2013-popchg2010_2013.html h. Source of population data 2014: http://www.census.gov/popest/counties/CO-EST2014-popchg2010_2014.html i. Source of population data 2015: http://www.census.gov/popest/counties/CO-EST2015-popchg2010_2015.html |                    |                     |                       |           |         |  |  |  |
| j. Source of popu   | ılation data 2016: http://wv   | ww.census.gov/pope | st/counties/CO-EST2 | 2016-popchg2010 2016. | html      |         |  |  |  |

West Virginia Bureau for Public Health

Health Statistics Center, Vital Statistics System, 2022

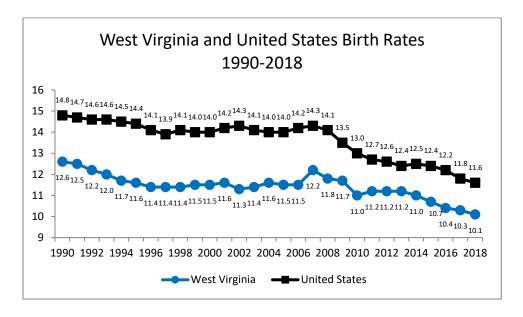
j. Source of population data 2016: http://www.census.gov/popest/counties/CO-EST2016-popchg2010 2016.html k. Source of population data 2017: <a href="http://www.census.gov/popest/counties/CO-EST2017-popchg2010">http://www.census.gov/popest/counties/CO-EST2017-popchg2010</a> 2017.html . Source of population data 2018: <a href="http://www.census.gov/popest/counties/CO-EST2018-popchg2010">http://www.census.gov/popest/counties/CO-EST2018-popchg2010</a> 2018.html



# West Virginia Vital Statistics **Births**

### **Birth Summary**

West Virginia's resident live births decreased by 436 or 2.3%, from 18,679 in 2017 to 18,243 in 2018. This is the fourth year in a row where births are below 20,000. The 2018 birth rate also decreased 2.0% from 10.3 per 1,000 population in 2017 to 10.1. The U.S. 2018 birth rate was 11.6 live births per 1,000 population, decreasing 1.7% from the 2017 rate of 11.8. As the graph below shows, West Virginia's birth rate has been well below the national rate since 1990. It continued its overall decline until 1996 and remained relatively stable from 1996 to 2006, 2008-2010 and 2012-2018 with a slight increase in 2007 and 2011.



The 2018 U.S. fertility rate of 59.1 live births per 1,000 women aged 15-44 was lower (2.6%) than the 2017 rate (60.7). West Virginia's fertility rate decreased 1.4%, from 58.0 in 2017 to 57.2 in 2018. A comparison of West Virginia and U.S. age-specific fertility rates is displayed below:

|                           | Fertility Rates* by Age Group West Virginia and United States, 2018 |                          |    |        |  |  |  |  |  |  |
|---------------------------|---|--------------------------|----|--------|--|--|--|--|--|--|
| 15-19 20-44 Total (15-44) |   |                          |    |        |  |  |  |  |  |  |
| WV                        | U.S.**  | U.S.**                   | WV | U.S.** |  |  |  |  |  |  |
| 25.3                      | 17.4  | 17.4 63.0 66.9 57.2 59.1 |    |        |  |  |  |  |  |  |

<sup>\*</sup>All fertility rates were calculated using 2018 estimated population, U.S. Department of Commerce, Bureau of the Census.

\*\*CDC Wonder, http://wonder.cdc.gov/

The fertility rate among women aged 15-19 in West Virginia was 45.4% higher than that among young women in the U.S. (25.3 vs. 17.4). The fertility rate among women aged 20-44 was 5.8% lower in

the state than in the nation (63.0 vs. 66.9).

The number of births to teen mothers (ages 10-19) decreased by 102 (7.2%), from 1,423 in 2017 to 1,321 in 2018. This is the fifth year in a row where teen births have been below 2,000. The percentage of total births represented by teen births also decreased from 7.6% in 2017 to 7.2% in 2018. The lower fertility rate among older women, however, resulted in teenage births continuing to constitute a higher proportion of total births than was found nationally (4.8% in 2018).

The percentage of births occurring out of wedlock was the same in 2017 and 2018. Nearly half (45.4%) of West Virginia resident births were to unwed mothers. The percentages of white and black births that occurred out of wedlock in West Virginia in 2018 were 44.3% and 72.5%, respectively, compared to 44.3% and 73.2% in 2017. In the U.S. in 2015, 28.9% of births to white mothers (non-Hispanic) and 69.6% of births to black mothers (non-Hispanic) occurred out of wedlock. The percentage of teen births to unmarried teen mothers in the state was the same (88.1%) for both 2017 and 2018.

There were a total of 1,716 low birthweight babies (those weighing less than 2,500 grams or 5½ pounds) born to West Virginia residents in 2018, 9.4% of all births. Of the 1,716 low birthweight infants, 1,214 or 70.8% were preterm babies born before 37 weeks of gestation. Of all 2018 resident births with a known gestational age, 11.9% were preterm babies. In 2018, 9.2% of babies born to white mothers and 14.2% of babies born to black mothers were low birthweight. Nationally, 8.3% of all infants weighed less than 2,500 grams at birth in 2018; 6.8% of births to white mothers (non-Hispanic) and 13.4% of births to black mothers (non-Hispanic) were of low birthweight.

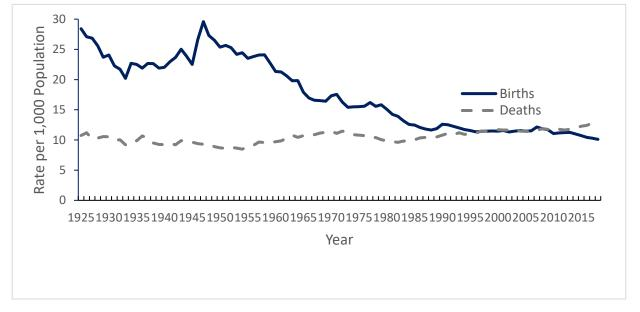
In 2018, 79.1% of West Virginia mothers, with known prenatal care, began their care during the first trimester of pregnancy, compared with 77.5% of mothers nationwide. Among those with known prenatal care, 79.9% of white mothers began care during the first trimester and 68.9% of black mothers did so. U.S. figures show that 82.2% of white, non-Hispanic mothers and 67.3% of black, non-Hispanic mothers had first trimester care. No prenatal care was received by 1.7% of white mothers and 2.4% of black mothers.

Over one in five (23.8%) of the births in 2018 were to mothers who smoked during their pregnancies. National figures from 2018 show that 6.5% of women giving birth reported smoking during pregnancy. Among the state mothers who reported smoking during pregnancy, 15.3% of the babies born were low birthweight, compared with 7.5% among non-smoking mothers. More than one-third (34.1%) of 2018 state births were delivered by Cesarean section, compared with a national rate of 30.4%. One or more medical risk factors were reported in 44.1% of the state resident births in 2018. Maternal drug use during pregnancy was reported in 9.3% of all resident births in 2018 while one or more complications of labor and/or delivery were reported for 35.4% of the state resident births.

The statistics presented in this publication refer to resident data unless otherwise indicated. A resident birth is determined by the residence of the mother when she gives birth, i.e., if she lives in West Virginia. An occurrence birth is determined by where the mother gives birth. If a mother lives in West Virginia but gives birth in Michigan, that is defined as a West Virginia resident birth and will be included as part of West Virginia's resident statistics; however, it is considered a Michigan occurrence.

## Number and Rate of Resident Births (Compared to Deaths) West Virginia, 1925-2018





|      | Birt      | hs         | Dea    | aths       |
|------|-----------|------------|--------|------------|
| Year | Number of | Rate per   | Number | Rate per   |
| Teal | Live      | 1,000      | of     | 1,000      |
|      | Births    | Population | Deaths | Population |
| 1925 | 45,240    | 28.4       | 17,132 | 10.8       |
| 1930 | 41,614    | 24.1       | 18,220 | 10.5       |
| 1935 | 41,775    | 22.5       | 18,342 | 9.9        |
| 1940 | 41,900    | 22.0       | 17,577 | 9.2        |
| 1945 | 38,446    | 22.5       | 16,464 | 9.6        |
| 1950 | 50,850    | 25.4       | 17,459 | 8.7        |
| 1955 | 44,199    | 23.5       | 16,712 | 8.9        |
| 1960 | 39,696    | 21.3       | 18,040 | 9.7        |
| 1965 | 31,958    | 17.9       | 19,121 | 10.7       |
| 1970 | 30,194    | 17.3       | 19,924 | 11.4       |
| 1975 | 27,960    | 15.5       | 19,479 | 10.8       |
| 1980 | 29,438    | 15.1       | 19,178 | 9.8        |
| 1985 | 24,108    | 12.5       | 19,425 | 10.0       |
| 1990 | 22,582    | 12.6       | 19,360 | 10.8       |
| 1995 | 21,158    | 11.6       | 20,128 | 11.0       |
| 2000 | 20,860    | 11.5       | 21,127 | 11.7       |
| 2005 | 20,834    | 11.5       | 20,773 | 11.4       |
| 2010 | 20,471    | 11.0       | 21,278 | 11.5       |
| 2011 | 20,705    | 11.2       | 21,870 | 11.8       |
| 2012 | 20,813    | 11.2       | 21,586 | 11.6       |
| 2013 | 20,829    | 11.2       | 21,856 | 11.8       |
| 2014 | 20,303    | 11.0       | 22,164 | 12.0       |
| 2015 | 19,778    | 10.7       | 22,643 | 12.3       |
| 2016 | 19,070    | 10.4       | 22,721 | 12.4       |
| 2017 | 18,679    | 10.3       | 23,293 | 12.8       |
| 2018 | 18,243    | 10.1       | 23,462 | 13.0       |

West Virginia Bureau for Public Health

Health Statistics Center, Vital Statistics System, 2022

### Summary Totals West Virginia Resident Births, 2018 Table 5

| Characteristic                       | Number | Percent | Characteristic                          | Number | Percent |
|--------------------------------------|--------|---------|---|--------|---------|
| Total                                | 18,243 | 100.0%  |   |        |         |
|                                      |        |         | Mother's Marital Status                 |        |         |
| Gender                               | 0.425  | E4 70/  | White or Caucasian                      | 0.422  | FF 70/  |
| Male                                 | 9,425  | 51.7%   | Married                                 | 9,423  | 55.7%   |
| Female                               | 8,818  | 48.3%   | Not Married                             | 7,484  | 44.3%   |
| Unknown                              | 0      |         | Unknown                                 | 1      |         |
| Race of Mother                       |        |         | Black or African American               |        |         |
| White or Caucasian                   | 16,908 | 92.9%   | Married                                 | 178    | 27.5%   |
| Black or African American            | 647    | 3.6%    | Not Married                             | 469    | 72.5%   |
| Asian, Hawaiian or Pacific Islander  | 197    | 1.1%    | Unknown                                 | 0      |         |
| Native American or Aleutian Islander | 24     | 0.1%    |   |        |         |
| Two or More Races                    | 402    | 2.2%    | All Other Races                         |        |         |
| All Other Races                      | 27     | 0.1%    | Married                                 | 333    | 51.2%   |
| Unknown                              | 38     |         | Not Married                             | 317    | 48.8%   |
|                                      |        |         | Unknown                                 | 0      |         |
| Attendant at Birth                   |        |         |   |        |         |
| Physician                            | 16,523 | 90.6%   | Unknown                                 |        |         |
| Certified Nurse Midwife              | 1,490  | 8.2%    | Married                                 | 8      | 57.1%   |
| Direct Entry Midwife                 | 41     | 0.2%    | Not Married                             | 6      | 42.9%   |
| Lay Midwife                          | 94     | 0.5%    | Unknown                                 | 24     |         |
| EMT/Paramedic                        | 0      | 0.0%    |   |        |         |
| Other                                | 95     | 0.5%    |   |        |         |
| Unknown                              | 0      |         | Method of Delivery                      |        |         |
|                                      |        |         | Vaginal                                 | 11,749 | 64.4%   |
| Place of Birth                       |        |         | Vaginal after Previous Cesarean Section | 273    | 1.5%    |
| Hospital                             | 18,127 | 99.4%   | Cesarean Section                        | 6,221  | 34.1%   |
| Home                                 | 99     | 0.5%    | Primary                                 | 3,546  | 19.4%   |
| Freestanding Birthing Center         | 12     | 0.1%    | Repeat                                  | 2,675  | 14.7%   |
| En Route to Hospital                 | 0      | 0.0%    |   |        |         |
| Clinic or Center                     | 0      | 0.0%    |   |        |         |
| Other Specified Address (Not Home)   | 5      | 0.0%    | One or More Reported Factors            |        |         |
| Unknown                              | 0      |         | Medical Risk Factors                    | 8,043  | 44.1%   |
|                                      |        |         | Complications of Labor and/or Delivery  | 6,457  | 35.4%   |
| Mother's Smoking Status              |        |         | Congenital Malformations                | 338    | 1.9%    |
| Smoked During Pregnancy              | 4,342  | 23.8%   | Abnormal Conditions of the Newborn      | 2,830  | 15.5%   |

West Virginia Bureau for Public Health Health Statistics Center, Vital Statistics System, 2022 Percentages are calculated excluding unknown.

Birthweight by Age of Mother West Virginia Resident Births, 2018 Table 6

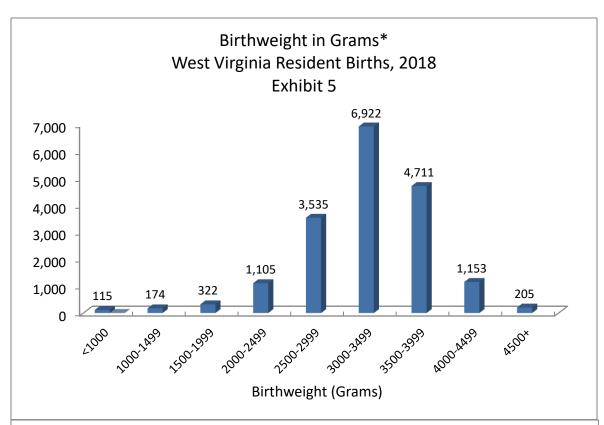
| D. II.  |                | Age of Mother  |                |                |                |                |                |                |                |         |        |  |  |  |
|---|----------------|----------------|----------------|----------------|----------------|----------------|----------------|----------------|----------------|---------|--------|--|--|--|
| Birthweight                                     | 10-14<br>Years | 15-17<br>Years | 18-19<br>Years | 20-24<br>Years | 25-29<br>Years | 30-34<br>Years | 35-39<br>Years | 40-44<br>Years | 45 and<br>Over | Unknown | Total  |  |  |  |
| Less than 1,000 Grams<br>(Less than 2.205 lbs.) | 0              | 3              | 17             | 26             | 33             | 23             | 11             | 2              | 0              | 0       | 115    |  |  |  |
| 1,000 - 1,499 Grams<br>(2.205 - 3.305 lbs.)     | 0              | 2              | 14             | 42             | 67             | 30             | 14             | 2              | 3              | 0       | 174    |  |  |  |
| 1,500 - 1,999 Grams<br>(3.307 - 4.407 lbs.)     | 0              | 4              | 11             | 90             | 91             | 72             | 36             | 11             | 7              | 0       | 322    |  |  |  |
| 2,000 - 2,499 Grams<br>(4.409 - 5.509 lbs.)     | 0              | 19             | 73             | 320            | 331            | 213            | 110            | 29             | 10             | 0       | 1,105  |  |  |  |
| 2,500 - 2,999 Grams<br>(5.512 - 6.612 lbs.)     | 2              | 61             | 226            | 1,011          | 1,067          | 743            | 327            | 72             | 26             | 0       | 3,535  |  |  |  |
| 3,000 - 3,499 Grams<br>(6.614 - 7.714 lbs.)     | 6              | 96             | 417            | 2,070          | 2,204          | 1,401          | 600            | 103            | 25             | 0       | 6,922  |  |  |  |
| 3,500 - 3,999 Grams<br>(7.716 - 8.816 lbs.)     | 2              | 63             | 239            | 1,247          | 1,551          | 1,073          | 451            | 70             | 15             | 0       | 4,711  |  |  |  |
| 4,000 - 4,499 Grams<br>(8.819 - 9.919 lbs.)     | 0              | 8              | 47             | 284            | 360            | 301            | 132            | 19             | 2              | 0       | 1,153  |  |  |  |
| 4,500 or more Grams<br>(9.921 or more lbs.)     | 0              | 2              | 9              | 37             | 66             | 66             | 19             | 5              | 1              | 0       | 205    |  |  |  |
| Unknown   | 0              | 0              | 0              | 1              | 0              | 0              | 0              | 0              | 0              | 0       | 1      |  |  |  |
| Total   | 10             | 258            | 1,053          | 5,128          | 5,770          | 3,922          | 1,700          | 313            | 89             | 0       | 18,243 |  |  |  |

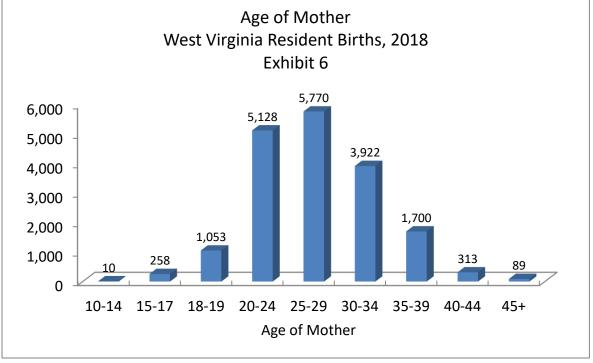
West Virginia Bureau for Public Health

#### Selected Factors by Birthweight of Infant West Virginia Resident Births, 2018 Table 7

|  |           | / Low<br>weight | ř          | itely Low<br>weight |                | rmal<br>weight  | Unknown<br>Birthweight | Total          |
|--|-----------|-----------------|------------|---------------------|----------------|-----------------|------------------------|----------------|
| Factor   |           | ) Grams         | ř          | 199 Grams           | •              | + Grams         | Dirtiweight            | Total          |
|  | Number    | Percent*        | Number     | Percent*            | Number         | Percent*        | Number                 | Numbe          |
| Total Births   | 289       | 1.6%            | 1.427      | 7.8%                | 16.526         | 90.6%           | 1                      | 18.243         |
| Maternal Age   |           |                 |            |                     |                |                 |                        |                |
| < 20 Years<br>< 15 Years   | 36<br>0   | 2.7%<br>0.0%    | 107<br>0   | 8.1%<br>0.0%        | 1,178<br>10    | 89.2%<br>100.0% | 0                      | 1,321<br>10    |
| Maternal Race  |           |                 |            |                     |                |                 |                        |                |
| White or Caucasian   | 264       | 1.6%            | 1,291      | 7.6%                | 15,352         | 90.8%           | 1                      | 16,90          |
| Black or African American  | 16        | 2.5%            | 76         | 11.7%               | 555            | 85.8%           | 0                      | 647            |
| All Other Races<br>Unknown   | 8<br>1    | 1.2%<br>2.6%    | 56<br>4    | 8.6%<br>10.5%       | 586<br>33      | 90.2%<br>86.8%  | 0                      | 650<br>38      |
| Entry Into Prenatal Care   |           |                 |            |                     |                |                 |                        |                |
| First Trimester  | 208       | 1.5%            | 1.016      | 7.1%                | 13.066         | 91.4%           | 1                      | 14.29          |
| Second Trimester   | 36        | 1.4%            | 257        | 9.9%                | 2.300          | 88.7%           | 0                      | 2.593          |
| Third Trimester  | 8<br>28   | 1.0%<br>8.4%    | 52         | 6.2%                | 782            | 92.9%<br>70.5%  | 0                      | 842<br>332     |
| No Prenatal Care<br>Unknown  | 9         | 4.9%            | 70<br>32   | 21.1%<br>17.3%      | 234<br>144     | 70.5%           | 0                      | 185            |
| Gestational Age  |           |                 |            |                     |                |                 |                        |                |
| < 32 Weeks   | 232       | 73.7%           | 77         | 24.4%               | 6              | 1.9%            | 1                      | 316            |
| 32-36 Weeks  | 52        | 2.8%            | 853        | 46.2%               | 943            | 51.0%           | 0                      | 1,848          |
| 37-38 Weeks  | 2         | 0.0%            | 411        | 7.6%                | 5.002          | 92.4%           | 0                      | 5.415          |
| 39+ Weeks<br>Unknown   | 3<br>0    | 0.0%<br>0.0%    | 86<br>0    | 0.8%<br>0.0%        | 10.567<br>8    | 99.2%<br>100.0% | 0                      | 10.65<br>8     |
| Mother's Education Level   |           |                 |            |                     |                |                 |                        |                |
| 8th Grade or Less  | 0         | 0.0%            | 26         | 13.8%               | 162            | 86.2%           | 0                      | 188            |
| 9th-12th Grade, No Diploma   | 45        | 2.1%            | 236        | 11.0%               | 1,856          | 86.9%           | 0                      | 2,137          |
| High School Graduate or GED Completed<br>Some College Credit but No Degree | 122<br>49 | 2.1%<br>1.2%    | 510<br>298 | 8.6%<br>7.5%        | 5.277<br>3.641 | 89.3%<br>91.3%  | 1<br>0                 | 5.910<br>3.988 |
| Associate's Degree   | 31        | 1.2%            | 115        | 6.2%                | 1.714          | 92.2%           | 0                      | 1.860          |
| Bachelor's Degree  | 19        | 0.7%            | 155        | 6.1%                | 2,360          | 93.1%           | 0                      | 2,534          |
| Master's Degree  | 16        | 1.4%            | 60         | 5.1%                | 1,105          | 93.6%           | Ō                      | 1,18           |
| Doctorate or Professional Degree   | 5         | 1.3%            | 21         | 5.4%                | 362            | 93.3%           | 0                      | 388            |
| Unknown  | 2         | 3.5%            | 6          | 10.5%               | 49             | 86.0%           | 0                      | 57             |
| Mother's Marital Status  |           |                 |            |                     |                |                 |                        |                |
| Married  | 123       | 1.2%            | 637        | 6.4%                | 9.182          | 92.4%           | 0                      | 9.94           |
| Not Married<br>Unknown   | 165<br>1  | 2.0%<br>4.0%    | 789<br>1   | 9.5%<br>4.0%        | 7.321<br>23    | 88.5%<br>92.0%  | 1 0                    | 8.276<br>25    |
| Ulikiluwil   | 1         | 4.0%            | 1 1        | 4.0%                | 23             | 92.0%           | 0                      | 25             |

West Virginia Bureau for Public Health Health Statistics Center, Vital Statistics System, 2022 \*Percentages are calculated excluding unknown birthweight.

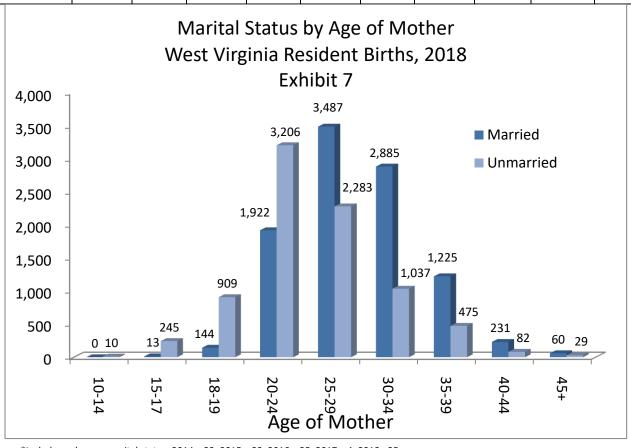




<sup>\*</sup>See Appendix C, page 182 for grams/pounds conversion. West Virginia Bureau for Public Health Health Statistics Center, Vital Statistics System, 2022

Marital Status by Age of Mother West Virginia Resident Births, 2014-2018 Table 8

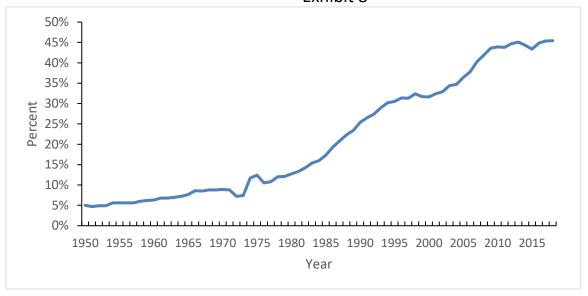
|                  | 201      | 14             | 201      | 15             | 201      | 16             | 20:      | 17             | 20       | 18             |
|------------------|----------|----------------|----------|----------------|----------|----------------|----------|----------------|----------|----------------|
| Age of<br>Mother | Married* | Un-<br>married |
| 10-14            | 0        | 25             | 0        | 10             | 0        | 16             | 0        | 10             | 0        | 10             |
| 15-17            | 27       | 474            | 22       | 374            | 18       | 354            | 18       | 271            | 13       | 245            |
| 18-19            | 269      | 1,185          | 247      | 1,063          | 168      | 1,004          | 148      | 976            | 144      | 909            |
| 20-24            | 2,479    | 3,701          | 2,391    | 3,512          | 2,147    | 3,356          | 2,070    | 3,346          | 1,922    | 3,206          |
| 25-29            | 3,903    | 2,047          | 3,933    | 2,073          | 3,710    | 2,159          | 3,490    | 2,249          | 3,487    | 2,283          |
| 30-34            | 3,009    | 1,036          | 3,033    | 1,005          | 2,995    | 1,082          | 2,926    | 1,065          | 2,885    | 1,037          |
| 35-39            | 1,358    | 398            | 1,274    | 432            | 1,246    | 463            | 1,266    | 441            | 1,225    | 475            |
| 40-44            | 219      | 89             | 265      | 85             | 214      | 76             | 238      | 91             | 231      | 82             |
| 45+              | 54       | 29             | 37       | 22             | 39       | 23             | 51       | 23             | 60       | 29             |
| Unknown          | 1        | 0              | 0        | 0              | 0        | 0              | 0        | 0              | 0        | 0              |
| WV Total         | 11,319   | 8,984          | 11,202   | 8,576          | 10,537   | 8,533          | 10,207   | 8,472          | 9,967    | 8,276          |



<sup>\*</sup>Includes unknown marital status: 2014 – 23; 2015 – 33; 2016 – 25; 2017 – 4; 2018 - 25

West Virginia Bureau for Public Health

#### Percent of Births to Unmarried Mothers West Virginia Residents, 1950-2018 Exhibit 8

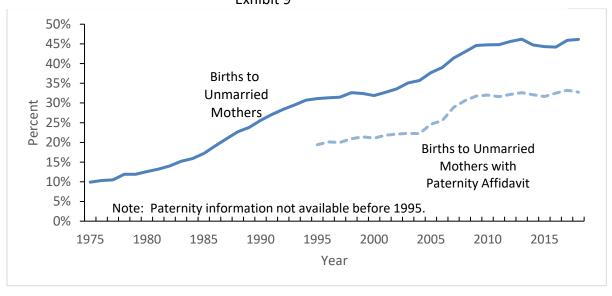


| Va.  |        | nt Births to<br>led Mothers |
|------|--------|-----------------------------|
| Year |        | Percent of                  |
|      | Number | Total                       |
|      |        | Births                      |
| 1950 | 2,519  | 5.0%                        |
| 1955 | 2,472  | 5.6%                        |
| 1960 | 2,485  | 6.3%                        |
| 1965 | 2,464  | 7.7%                        |
| 1970 | 2,699  | 8.9%                        |
| 1975 | 3,471  | 12.4%                       |
| 1980 | 3,743  | 12.7%                       |
| 1985 | 4,159  | 17.3%                       |
| 1990 | 5,739  | 25.4%                       |
| 1995 | 6,462  | 30.5%                       |
| 2000 | 6,595  | 31.6%                       |
| 2005 | 7,589  | 36.4%                       |
| 2010 | 8,970  | 43.9%                       |
| 2011 | 9,059  | 43.8%                       |
| 2012 | 9,300  | 44.7%                       |
| 2013 | 9,378  | 45.1%                       |
| 2014 | 8,984  | 44.3%                       |
| 2015 | 8,576  | 43.4%                       |
| 2016 | 8,533  | 44.8%                       |
| 2017 | 8,472  | 45.4%                       |
| 2018 | 8,276  | 45.4%                       |

Note: 2010 through 2018 percentages are calculated excluding unknown marital status.

West Virginia Bureau for Public Health

Percent of Births to Unmarried Mothers and Unmarried Mothers with Paternity Affidavit West Virginia Occurrence Births, 1975-2018 Exhibit 9



|      |               |                   | Occurr         | ence Births       |
|------|---------------|-------------------|----------------|-------------------|
|      | Occurrence Bi | rths to Unmarried | to Unmar       | ried Mothers      |
|      | M             | others            | with Father Es | tablished Through |
| Year |               |                   | Paterni        | ty Affidavit      |
|      |               | Percent of        |                | Percent of        |
|      | Number        | Total             | Number         | Total             |
|      |               | Births            |                | Births            |
| 1975 | 2,767         | 9.9%              | N/A            | N/A               |
| 1980 | 3,786         | 12.6%             | N/A            | N/A               |
| 1985 | 4,354         | 17.2%             | N/A            | N/A               |
| 1990 | 6,046         | 25.6%             | N/A            | N/A               |
| 1995 | 6,890         | 31.1%             | 4,300          | 19.4%             |
| 2000 | 6,904         | 31.9%             | 4,563          | 21.1%             |
| 2005 | 7,964         | 37.7%             | 5,199          | 24.6%             |
| 2006 | 8,236         | 39.0%             | 5,382          | 25.5%             |
| 2007 | 9,076         | 41.4%             | 6,326          | 28.9%             |
| 2008 | 9,205         | 43.0%             | 6,552          | 30.6%             |
| 2009 | 9,485         | 44.6%             | 6,755          | 31.8%             |
| 2010 | 9,289         | 44.8%             | 6,638          | 32.0%             |
| 2011 | 9,383         | 44.8%             | 6,624          | 31.6%             |
| 2012 | 9,645         | 45.6%             | 6,805          | 32.2%             |
| 2013 | 9,752         | 46.2%             | 6,891          | 32.6%             |
| 2014 | 9,184         | 44.7%             | 6,592          | 32.1%             |
| 2015 | 9,047         | 44.3%             | 6,463          | 31.7%             |
| 2016 | 9,021         | 44.2%             | 6,453          | 32.5%             |
| 2017 | 8,837         | 45.9%             | 6,396          | 33.2%             |
| 2018 | 8,772         | 46.1%             | 6,225          | 32.7%             |

Note: 2008 through 2018 percentages are calculated excluding unknown marital status.

West Virginia Bureau for Public Health

Selected Factors by Race of Mother West Virginia Resident Births, 2018 Table 9

|                           | Wh     | ite      | Bla    | ck or    | А      | .II      |         |        |          |
|---------------------------|--------|----------|--------|----------|--------|----------|---------|--------|----------|
| Factor                    | 0      | r        | Afr    | ican     | Otl    | her      | Unknown | To     | tal      |
| Factor                    | Cauc   | asian    | Ame    | erican   | Ra     | ces      |         |        |          |
|                           | Number | Percent* | Number | Percent* | Number | Percent* | Number  | Number | Percent* |
| Total Births              | 16,908 |          | 647    |          | 650    |          | 38      | 18,243 |          |
| Low Birthweight (< 2,500) | 1,555  | 9.2%     | 92     | 14.2%    | 64     | 9.8%     | 5       | 1,716  | 9.4%     |
| Maternal Age              |        |          |        |          |        |          |         |        |          |
| Mothers < 20 Years        | 1,222  | 7.2%     | 43     | 6.6%     | 56     | 8.6%     | 0       | 1,321  | 7.2%     |
| Mothers < 15 Years        | 8      | 0.0%     | 1      | 0.2%     | 1      | 0.2%     | 0       | 10     | 0.1%     |
| Entry Into Prenatal Care  |        |          |        |          |        |          |         |        |          |
| First Trimester           | 13,375 | 79.9%    | 435    | 68.9%    | 463    | 71.8%    | 18      | 14,291 | 79.1%    |
| Second Trimester          | 2,324  | 13.9%    | 134    | 21.2%    | 126    | 19.5%    | 9       | 2,593  | 14.4%    |
| Third Trimester           | 752    | 4.5%     | 47     | 7.4%     | 38     | 5.9%     | 5       | 842    | 4.7%     |
| No Prenatal Care          | 293    | 1.7%     | 15     | 2.4%     | 18     | 2.8%     | 6       | 332    | 1.8%     |
| Unknown                   | 164    |          | 16     |          | 5      |          | 0       | 185    |          |
| Gestational Age           |        |          |        |          |        |          |         |        |          |
| < 32 Weeks                | 286    | 1.7%     | 19     | 2.9%     | 10     | 1.5%     | 1       | 316    | 1.7%     |
| 32-36 Weeks               | 1,703  | 10.1%    | 73     | 11.3%    | 66     | 10.2%    | 6       | 1,848  | 10.1%    |
| 37-38 Weeks               | 5,012  | 29.7%    | 203    | 31.4%    | 190    | 29.3%    | 10      | 5,415  | 29.7%    |
| 39+ Weeks                 | 9,900  | 58.6%    | 352    | 54.4%    | 383    | 59.0%    | 21      | 10,656 | 58.4%    |
| Unknown                   | 7      |          | 0      |          | 1      |          | 0       | 8      |          |
| Place of Birth            |        |          |        |          |        |          |         |        |          |
| Hospital*                 | 16,808 | 99.4%    | 647    | 100.0%   | 646    | 99.4%    | 38      | 18,139 | 99.4%    |
| Non-Hospital              | 100    | 0.6%     | 0      | 0.0%     | 4      | 0.6%     | 0       | 104    | 0.6%     |
| Unknown                   | 0      |          | 0      |          | 0      |          | 0       | 0      |          |
|                           |        |          |        |          |        |          |         |        |          |

<sup>\*</sup>Percentages in each category are calculated as a total for that race excluding unknown.

West Virginia Bureau for Public Health

<sup>\*\*</sup>Includes hospitals, en route to hospital and birthing centers

#### Prenatal Care by Mother's Race, Marital Status and Education West Virginia Resident Births, 2018 Table 10

|                                       | Time Prenatal Care Began |          |        |          |        |          |        |          |       |        |  |
|---------------------------------------|--------------------------|----------|--------|----------|--------|----------|--------|----------|-------|--------|--|
| Dinth Chanastanistics                 | F                        | irst     | Sed    | cond     | TI     | hird     |        | No       |       | T-4-1  |  |
| Birth Characteristics                 | Trin                     | nester   | Trim   | nester   | Trin   | nester   | С      | are      | Un-   | Total  |  |
|                                       | Number                   | Percent* | Number | Percent* | Number | Percent* | Number | Percent* | known |        |  |
| Mother's Race: All Races              | 14,291                   | 79.1%    | 2.593  | 14.4%    | 842    | 4.7%     | 332    | 1.8%     | 185   | 18.243 |  |
| Mother's Marital Status               | , -                      |          | ,      |          |        |          |        |          |       |        |  |
| Married                               | 8,356                    | 84.8%    | 1,060  | 10.8%    | 351    | 3.6%     | 90     | 0.9%     | 85    | 9,942  |  |
| Not Married                           | 5,921                    | 72.4%    | 1,526  | 18.7%    | 489    | 6.0%     | 240    | 2.9%     | 100   | 8,276  |  |
| Unknown                               | 14                       | 56.0%    | 7      | 28.0%    | 2      | 8.0%     | 2      | 8.0%     | 0     | 25     |  |
| Mother's Educational Level            |                          |          |        |          |        |          |        |          |       |        |  |
| 8th Grade or Less                     | 117                      | 62.6%    | 54     | 28.9%    | 13     | 7.0%     | 3      | 1.6%     | 1     | 188    |  |
| 9th-12th Grade, No Diploma            | 1,409                    | 67.1%    | 441    | 21.0%    | 164    | 7.8%     | 86     | 4.1%     | 37    | 2,137  |  |
| High School Graduate or GED Completed | 4,437                    | 75.8%    | 978    | 16.7%    | 307    | 5.2%     | 128    | 2.2%     | 60    | 5,910  |  |
| Some College Credit but No Degree     | 3,106                    | 78.6%    | 577    | 14.6%    | 202    | 5.1%     | 66     | 1.7%     | 37    | 3,988  |  |
| Associate's Degree                    | 1,588                    | 86.4%    | 179    | 9.7%     | 49     | 2.7%     | 22     | 1.2%     | 22    | 1,860  |  |
| Bachelor's Degree                     | 2,201                    | 87.5%    | 237    | 9.4%     | 63     | 2.5%     | 14     | 0.6%     | 19    | 2,534  |  |
| Master's Degree                       | 1,060                    | 90.3%    | 85     | 7.2%     | 23     | 2.0%     | 6      | 0.5%     | 7     | 1,181  |  |
| Doctorate or Professional Degree      | 346                      | 89.4%    | 29     | 7.5%     | 12     | 3.1%     | 0      | 0.0%     | 1     | 388    |  |
| Unknown                               | 27                       | 48.2%    | 13     | 23.2%    | 9      | 16.1%    | 7      | 12.5%    | 1     | 57     |  |
| Mother's Race: White or Caucasian     | 13,375                   | 79.9%    | 2,324  | 13.9%    | 752    | 4.5%     | 293    | 1.7%     | 164   | 16,908 |  |
| Mother's Marital Status               |                          |          |        |          |        |          |        |          |       |        |  |
| Married                               | 7,975                    | 85.3%    | 970    | 10.4%    | 314    | 3.4%     | 86     | 0.9%     | 78    | 9,423  |  |
| Not Married                           | 5,399                    | 73.0%    | 1,354  | 18.3%    | 438    | 5.9%     | 207    | 2.8%     | 86    | 7,484  |  |
| Unknown                               | 1                        | 100.0%   | 0      | 0.0%     | 0      | 0.0%     | 0      | 0.0%     | 0     | 1      |  |
| Mother's Educational Level            |                          |          |        |          |        |          |        |          |       |        |  |
| 8th Grade or Less                     | 109                      | 63.0%    | 49     | 28.3%    | 12     | 6.9%     | 3      | 1.7%     | 1     | 174    |  |
| 9th-12th Grade, No Diploma            | 1,305                    | 67.5%    | 406    | 21.0%    | 149    | 7.7%     | 74     | 3.8%     | 33    | 1,967  |  |
| High School Graduate or GED Completed | 4,184                    | 76.3%    | 892    | 16.3%    | 288    | 5.3%     | 120    | 2.2%     | 54    | 5,538  |  |
| Some College Credit but No Degree     | 2,880                    | 79.3%    | 516    | 14.2%    | 178    | 4.9%     | 59     | 1.6%     | 34    | 3,667  |  |
| Associate's Degree                    | 1,523                    | 86.9%    | 162    | 9.2%     | 49     | 2.8%     | 19     | 1.1%     | 20    | 1,773  |  |
| Bachelor's Degree                     | 2,068                    | 88.9%    | 203    | 8.7%     | 45     | 1.9%     | 11     | 0.5%     | 15    | 2,342  |  |
| Master's Degree                       | 993                      | 91.1%    | 72     | 6.6%     | 19     | 1.7%     | 6      | 0.6%     | 5     | 1,095  |  |
| Doctorate or Professional Degree      | 308                      | 91.7%    | 20     | 6.0%     | 8      | 2.4%     | 0      | 0.0%     | 1     | 337    |  |
| Unknown                               | 5                        | 35.7%    | 4      | 28.6%    | 4      | 28.6%    | 1      | 7.1%     | 1     | 15     |  |

West Virginia Bureau for Public Health

Health Statistics Center, Vital Statistics System, 2022

\*Percentages are calculated excluding unknown.

#### Prenatal Care by Mother's Race, Marital Status and Education West Virginia Resident Births, 2018 Table 10 (Cont'd)

|  | Time Prenatal Care Began |          |        |          |        |          |        |          |              |       |
|--|--------------------------|----------|--------|----------|--------|----------|--------|----------|--------------|-------|
| Birth Characteristics                    | Fi                       | rst      | Sec    | ond      | Th     | nird     | 1      | No       | 11           | Total |
| Birth Characteristics                    | Trim                     | ester    | Trim   | ester    | Trim   | ester    | С      | are      | Un-<br>known | TOtal |
|  | Number                   | Percent* | Number | Percent* | Number | Percent* | Number | Percent* | KIIOWII      |       |
| Mother's Race: Black or African American | 435                      | 68.9%    | 134    | 21.2%    | 47     | 7.4%     | 15     | 2.4%     | 16           | 647   |
| Mother's Marital Status                  |                          |          |        |          |        |          |        |          |              |       |
| Married                                  | 130                      | 74.7%    | 26     | 14.9%    | 18     | 10.3%    | 0      | 0.0%     | 4            | 178   |
| Not Married                              | 305                      | 66.7%    | 108    | 23.6%    | 29     | 6.3%     | 15     | 3.3%     | 12           | 469   |
| Unknown                                  | 0                        | 0.0%     | 0      | 0.0%     | 0      | 0.0%     | 0      | 0.0%     | 0            | 0     |
| Mother's Educational Level               |                          |          |        |          |        |          |        |          |              |       |
| 8th Grade or Less                        | 2                        | 66.7%    | 1      | 33.3%    | 0      | 0.0%     | 0      | 0.0%     | 0            | 3     |
| 9th-12th Grade, No Diploma               | 61                       | 67.8%    | 14     | 15.6%    | 8      | 8.9%     | 7      | 7.8%     | 3            | 93    |
| High School Graduate or GED Completed    | 142                      | 68.3%    | 53     | 25.5%    | 9      | 4.3%     | 4      | 1.9%     | 5            | 213   |
| Some College Credit but No Degree        | 121                      | 68.0%    | 38     | 21.3%    | 16     | 9.0%     | 3      | 1.7%     | 3            | 181   |
| Associate's Degree                       | 34                       | 77.3%    | 10     | 22.7%    | 0      | 0.0%     | 0      | 0.0%     | 1            | 45    |
| Bachelor's Degree                        | 40                       | 64.5%    | 11     | 17.7%    | 10     | 16.1%    | 1      | 1.6%     | 2            | 64    |
| Master's Degree                          | 26                       | 81.3%    | 4      | 12.5%    | 2      | 6.3%     | 0      | 0.0%     | 2            | 34    |
| Doctorate or Professional Degree         | 9                        | 64.3%    | 3      | 21.4%    | 2      | 14.3%    | 0      | 0.0%     | 0            | 14    |
| Unknown                                  | 0                        | 0.0%     | 0      | 0.0%     | 0      | 0.0%     | 0      | 0.0%     | 0            | 0     |
| Mother's Race: All Other Races           | 463                      | 71.8%    | 126    | 19.5%    | 38     | 5.9%     | 18     | 2.8%     | 5            | 650   |
| Mother's Marital Status                  |                          |          |        |          |        |          |        |          |              |       |
| Married                                  | 249                      | 75.5%    | 63     | 19.1%    | 17     | 5.2%     | 1      | 0.3%     | 3            | 333   |
| Not Married                              | 214                      | 67.9%    | 63     | 20.0%    | 21     | 6.7%     | 17     | 5.4%     | 2            | 317   |
| Unknown                                  | 0                        | 0.0%     | 0      | 0.0%     | 0      | 0.0%     | 0      | 0.0%     | 0            | 0     |
| Mother's Educational Level               |                          |          |        |          |        |          |        |          |              |       |
| 8th Grade or Less                        | 6                        | 54.5%    | 4      | 36.4%    | 1      | 9.1%     | 0      | 0.0%     | 0            | 11    |
| 9th-12th Grade, No Diploma               | 43                       | 56.6%    | 21     | 27.6%    | 7      | 9.2%     | 5      | 6.6%     | 1            | 77    |
| High School Graduate or GED Completed    | 111                      | 70.3%    | 33     | 20.9%    | 10     | 6.3%     | 4      | 2.5%     | 1            | 159   |
| Some College Credit but No Degree        | 105                      | 75.0%    | 23     | 16.4%    | 8      | 5.7%     | 4      | 2.9%     | 0            | 140   |
| Associate's Degree                       | 31                       | 75.6%    | 7      | 17.1%    | 0      | 0.0%     | 3      | 7.3%     | 1            | 42    |
| Bachelor's Degree                        | 93                       | 73.8%    | 23     | 18.3%    | 8      | 6.3%     | 2      | 1.6%     | 2            | 128   |
| Master's Degree                          | 41                       | 78.8%    | 9      | 17.3%    | 2      | 3.8%     | 0      | 0.0%     | 0            | 52    |
| Doctorate or Professional Degree         | 29                       | 78.4%    | 6      | 16.2%    | 2      | 5.4%     | 0      | 0.0%     | 0            | 37    |
| Unknown                                  | 4                        | 100.0%   | 0      | 0.0%     | 0      | 0.0%     | 0      | 0.0%     | 0            | 4     |

West Virginia Bureau for Public Health

Health Statistics Center, Vital Statistics System, 2022

\*Percentages are calculated excluding unknown.

#### Births by Method of Delivery Number and Percent by Facility of Occurrence West Virginia, 2018 Table 11

|  | Method of Delivery |        |          |          |          |          |          |          |          |         |          |       |
|--|--------------------|--------|----------|----------|----------|----------|----------|----------|----------|---------|----------|-------|
|  |                    |        |          | Vag      | inal     |          | -        |          |          |         |          |       |
| Hospital                                       |                    | Vag    | ginal    | aft      |          | То       | tal      | Prin     | narv     | Ren     | peat     | Un-   |
| Trospital                                      | Total              | ١      | 5        | Cesarear |          | Cesarear |          |          | •        |         |          |       |
|  |                    | Ni la  | D+*      |          |          |          |          | Cesarear |          | Cesarea |          | known |
|  | 1                  | Number | Percent* | Number   | Percent* | Number   | Percent* | Number   | Percent* | Number  | Percent* |       |
| Berkeley Medical Center                        | 1,080              | 763    | 70.6%    | 18       | 1.7%     | 299      | 27.7%    | 196      | 18.1%    | 103     | 9.5%     | 0     |
| Bluefield Regional Medical Center              | 526                | 325    | 61.8%    | 5        | 1.0%     | 196      | 37.3%    | 128      | 24.3%    | 68      | 12.9%    | 0     |
| C.A.M.C Women & Children's Hospital            | 2,781              | 1,680  | 60.4%    | 45       | 1.6%     | 1,056    | 38.0%    | 582      | 20.9%    | 474     | 17.0%    | 0     |
| Cabell-Huntington Hospital                     | 2,666              | 1,669  | 62.6%    | 29       | 1.1%     | 968      | 36.3%    | 529      | 19.8%    | 439     | 16.5%    | 0     |
| Camden-Clark Medical Center Memorial Campus    | 1,290              | 747    | 57.9%    | 11       | 0.9%     | 532      | 41.2%    | 257      | 19.9%    | 275     | 21.3%    | 0     |
| Davis Medical Center                           | 255                | 177    | 69.4%    | 1        | 0.4%     | 77       | 30.2%    | 39       | 15.3%    | 38      | 14.9%    | 0     |
| Fairmont Regional Medical Center               | 91                 | 70     | 76.9%    | 4        | 4.4%     | 17       | 18.7%    | 6        | 6.6%     | 11      | 12.1%    | 0     |
| Grant Memorial Hospital                        | 258                | 147    | 57.0%    | 0        | 0.0%     | 111      | 43.0%    | 65       | 25.2%    | 46      | 17.8%    | 0     |
| Greenbrier Valley Medical Center               | 439                | 328    | 74.7%    | 5        | 1.1%     | 106      | 24.1%    | 71       | 16.2%    | 35      | 8.0%     | Ö     |
| Hampshire Memorial Hospital                    | 1                  | 1      | 100.0%   | 0        | 0.0%     | 0        | 0.0%     | 0        | 0.0%     | 0       | 0.0%     | 0     |
| Jackson General Hospital                       | 2                  | 1      | 50.0%    | 0        | 0.0%     | 1        | 50.0%    | 1        | 50.0%    | 0       | 0.0%     | 0     |
| Logan Regional Medical Center                  | 193                | 108    | 56.0%    | 0        | 0.0%     | 85       | 44.0%    | 84       | 43.5%    | 1       | 0.5%     | 0     |
| Monongalia General Hospital                    | 1,118              | 779    | 69.7%    | 15       | 1.3%     | 324      | 29.0%    | 174      | 15.6%    | 150     | 13.4%    | 0     |
| Ohio Vallev Medical Center                     | 249                | 153    | 61.4%    | 3        | 1.2%     | 93       | 37.3%    | 57       | 22.9%    | 36      | 14.5%    | 0     |
| Pleasant Valley Hospital                       | 115                | 79     | 68.7%    | 3        | 2.6%     | 33       | 28.7%    | 15       | 13.0%    | 18      | 15.7%    | 0     |
| Potomac Valley Hospital                        | 1                  | 1      | 100.0%   | o o      | 0.0%     | 0        | 0.0%     | 0        | 0.0%     | 0       | 0.0%     | 0     |
| Preston Memorial Hospital                      | 3                  | 3      | 100.0%   | Ö        | 0.0%     | Ö        | 0.0%     | ő        | 0.0%     | Ö       | 0.0%     | 0     |
| Princeton Community Hospital                   | 551                | 394    | 71.5%    | 5        | 0.9%     | 152      | 27.6%    | 87       | 15.8%    | 65      | 11.8%    | 0     |
| Raleigh General Hospital                       | 987                | 678    | 68.7%    | 14       | 1.4%     | 295      | 29.9%    | 155      | 15.7%    | 140     | 14.2%    | Ö     |
| St. Joseph's Hospital                          | 313                | 230    | 73.5%    | 3        | 1.0%     | 80       | 25.6%    | 46       | 14.7%    | 34      | 10.9%    | 0     |
| St. Mary's Medical Center                      | 361                | 255    | 70.6%    | 4        | 1.1%     | 102      | 28.3%    | 66       | 18.3%    | 36      | 10.0%    | 0     |
| Stonewall Jackson Memorial Hospital            | 164                | 88     | 53.7%    | 6        | 3.7%     | 70       | 42.7%    | 38       | 23.2%    | 32      | 19.5%    | 0     |
| Summers County Appalachian Regional Hospital   | 1                  | 1      | 100.0%   | ő        | 0.0%     | 0        | 0.0%     | 0        | 0.0%     | 0       | 0.0%     | 0     |
| Summersville Regional Medical Center           | 4                  | 4      | 100.0%   | Ö        | 0.0%     | Ö        | 0.0%     | ő        | 0.0%     | Ö       | 0.0%     | 0     |
| Thomas Memorial Hospital                       | 953                | 521    | 54.7%    | 11       | 1.2%     | 421      | 44.2%    | 187      | 19.6%    | 234     | 24.6%    | Ö     |
| United Hospital Center                         | 1,056              | 730    | 69.1%    | 30       | 2.8%     | 296      | 28.0%    | 155      | 14.7%    | 141     | 13.4%    | 0     |
| University Healthcare Jefferson Medical Center | 181                | 124    | 68.5%    | 3        | 1.7%     | 54       | 29.8%    | 26       | 14.4%    | 28      | 15.5%    | Ö     |
| WVU Hospitals, Inc.                            | 1,483              | 888    | 59.9%    | 39       | 2.6%     | 556      | 37.5%    | 358      | 24.1%    | 198     | 13.4%    | 0     |
| Weirton Medical Center                         | 451                | 278    | 61.6%    | 7        | 1.6%     | 166      | 36.8%    | 86       | 19.1%    | 80      | 17.7%    | 0     |
| Wheeling Hospital                              | 1,309              | 841    | 64.2%    | 10       | 0.8%     | 458      | 35.0%    | 366      | 28.0%    | 92      | 7.0%     | 0     |
| WomenCare Birth Center                         | 12                 | 12     | 100.0%   | 0        | 0.0%     | 0        | 0.0%     | 0        | 0.0%     | 0       | 0.0%     | ő     |
| Non-Hospital                                   | 147                | 137    | 93.8%    | 9        | 6.2%     | 0        | 0.0%     | 0        | 0.0%     | 0       | 0.0%     | 1     |
| Tron hospital                                  | 1 /                | 15,    | 33.070   |          | 0.270    |          | 0.070    |          | 0.070    |         | 0.070    | -     |
| West Virginia Total Occurrences                | 19,041             | 12,212 | 64.1%    | 280      | 1.5%     | 6,548    | 34.4%    | 3,774    | 19.8%    | 2,774   | 14.6%    | 1     |

West Virginia Bureau for Public Health Health Statistics Center, Vital Statistics System, 2022 \*Percentages are calculated excluding unknown

#### Full-Term Births (39 or More Weeks Gestation) by Method of Delivery Number and Percent by Facility of Occurrence West Virginia, 2018 Table 12

|  | Method of Delivery |        |          |          |          |          |          |          |          |        |           |         |
|--|--------------------|--------|----------|----------|----------|----------|----------|----------|----------|--------|-----------|---------|
|  |                    |        |          | Vag      | inal     |          |          |          |          |        |           |         |
| Hospital                                       | 1                  | Vag    | inal     | aft      | er       | То       | tal      | Prin     | narv     | Rer    | peat      | Un-     |
|  | Total              |        | ,        | Cesarear | _        | Cesarear |          | Cesarear | •        | •      | n Section | known   |
|  |                    | Number | Dauaa*   | Number   | Percent* | Number   | Percent* | Number   | Percent* | Number | Percent*  | KIIOWII |
|  | -                  | Number | Percent* | Number   | Percent. | Number   | Percent. | Number   | Percent. | Number | Percent   |         |
| Berkeley Medical Center                        | 661                | 489    | 74.0%    | 11       | 1.7%     | 161      | 24.4%    | 113      | 17.1%    | 48     | 7.3%      | 0       |
| Bluefield Regional Medical Center              | 287                | 187    | 65.2%    | 4        | 1.4%     | 96       | 33.4%    | 62       | 21.6%    | 34     | 11.8%     | 0       |
| C.A.M.C Women & Children's Hospital            | 1,357              | 847    | 62.4%    | 29       | 2.1%     | 481      | 35.4%    | 260      | 19.2%    | 221    | 16.3%     | 0       |
| Cabell-Huntington Hospital                     | 1,377              | 926    | 67.2%    | 12       | 0.9%     | 439      | 31.9%    | 211      | 15.3%    | 228    | 16.6%     | 0       |
| Camden-Clark Medical Center Memorial Campus    | 627                | 381    | 60.8%    | 10       | 1.6%     | 236      | 37.6%    | 123      | 19.6%    | 113    | 18.0%     | 0       |
| Davis Medical Center                           | 174                | 130    | 74.7%    | 1        | 0.6%     | 43       | 24.7%    | 21       | 12.1%    | 22     | 12.6%     | 0       |
| Fairmont Regional Medical Center               | 64                 | 49     | 76.6%    | 3        | 4.7%     | 12       | 18.8%    | 4        | 6.3%     | 8      | 12.5%     | 0       |
| Grant Memorial Hospital                        | 183                | 105    | 57.4%    | 0        | 0.0%     | 78       | 42.6%    | 42       | 23.0%    | 36     | 19.7%     | 0       |
| Greenbrier Valley Medical Center               | 307                | 229    | 74.6%    | 3        | 1.0%     | 75       | 24.4%    | 47       | 15.3%    | 28     | 9.1%      | 0       |
| Hampshire Memorial Hospital                    | 1                  | 1      | 100.0%   | 0        | 0.0%     | 0        | 0.0%     | 0        | 0.0%     | 0      | 0.0%      | 0       |
| Jackson General Hospital                       | 1                  | 0      | 0.0%     | 0        | 0.0%     | 1        | 100.0%   | 1        | 100.0%   | 0      | 0.0%      | 0       |
| Logan Regional Medical Center                  | 103                | 62     | 60.2%    | 0        | 0.0%     | 41       | 39.8%    | 41       | 39.8%    | 0      | 0.0%      | 0       |
| Monongalia General Hospital                    | 801                | 562    | 70.2%    | 7        | 0.9%     | 232      | 29.0%    | 126      | 15.7%    | 106    | 13.2%     | 0       |
| Ohio Valley Medical Center                     | 150                | 93     | 62.0%    | 2        | 1.3%     | 55       | 36.7%    | 36       | 24.0%    | 19     | 12.7%     | 0       |
| Pleasant Valley Hospital                       | 87                 | 58     | 66.7%    | 2        | 2.3%     | 27       | 31.0%    | 11       | 12.6%    | 16     | 18.4%     | 0       |
| Potomac Valley Hospital                        | 0                  | 0      | 0.0%     | 0        | 0.0%     | 0        | 0.0%     | 0        | 0.0%     | 0      | 0.0%      | 0       |
| Preston Memorial Hospital                      | 0                  | 0      | 0.0%     | 0        | 0.0%     | 0        | 0.0%     | 0        | 0.0%     | 0      | 0.0%      | 0       |
| Princeton Community Hospital                   | 306                | 222    | 72.5%    | 2        | 0.7%     | 82       | 26.8%    | 46       | 15.0%    | 36     | 11.8%     | 0       |
| Raleigh General Hospital                       | 613                | 423    | 69.0%    | 7        | 1.1%     | 183      | 29.9%    | 96       | 15.7%    | 87     | 14.2%     | 0       |
| St. Joseph's Hospital                          | 212                | 159    | 75.0%    | 1        | 0.5%     | 52       | 24.5%    | 26       | 12.3%    | 26     | 12.3%     | 0       |
| St. Mary's Medical Center                      | 244                | 172    | 70.5%    | 3        | 1.2%     | 69       | 28.3%    | 45       | 18.4%    | 24     | 9.8%      | 0       |
| Stonewall Jackson Memorial Hospital            | 118                | 65     | 55.1%    | 5        | 4.2%     | 48       | 40.7%    | 23       | 19.5%    | 25     | 21.2%     | 0       |
| Summers County Appalachian Regional Hospital   | 0                  | 0      | 0.0%     | 0        | 0.0%     | 0        | 0.0%     | 0        | 0.0%     | 0      | 0.0%      | 0       |
| Summersville Regional Medical Center           | 1                  | 1      | 100.0%   | 0        | 0.0%     | Ö        | 0.0%     | 0        | 0.0%     | 0      | 0.0%      | Ö       |
| Thomas Memorial Hospital                       | 552                | 288    | 52.2%    | 7        | 1.3%     | 257      | 46.6%    | 114      | 20.7%    | 143    | 25.9%     | 0       |
| United Hospital Center                         | 669                | 469    | 70.1%    | 20       | 3.0%     | 180      | 26.9%    | 92       | 13.8%    | 88     | 13.2%     | 0       |
| University Healthcare Jefferson Medical Center | 126                | 92     | 73.0%    | 2        | 1.6%     | 32       | 25.4%    | 14       | 11.1%    | 18     | 14.3%     | Ö       |
| WVU Hospitals, Inc.                            | 673                | 472    | 70.1%    | 26       | 3.9%     | 175      | 26.0%    | 103      | 15.3%    | 72     | 10.7%     | Ö       |
| Weirton Medical Center                         | 305                | 190    | 62.3%    | 6        | 2.0%     | 109      | 35.7%    | 51       | 16.7%    | 58     | 19.0%     | Ö       |
| Wheeling Hospital                              | 875                | 576    | 65.8%    | 7        | 0.8%     | 292      | 33.4%    | 230      | 26.3%    | 62     | 7.1%      | 0       |
| WomenCare Birth Center                         | 11                 | 11     | 100.0%   | ó        | 0.0%     | 0        | 0.0%     | 0        | 0.0%     | 0      | 0.0%      | ő       |
| Non-Hospital                                   | 97                 | 90     | 92.8%    | 7        | 7.2%     | Ö        | 0.0%     | Ö        | 0.0%     | Ö      | 0.0%      | Ö       |
|  |                    |        |          |          |          |          |          |          |          |        |           |         |
| West Virginia Total Occurrences                | 10,982             | 7,349  | 66.9%    | 177      | 1.6%     | 3,456    | 31.5%    | 1,938    | 17.6%    | 1,518  | 13.8%     | 0       |

West Virginia Bureau for Public Health

Health Statistics Center, Vital Statistics System, 2022

\*Percentages are calculated excluding unknown

#### Labor-Induced Births by Method of Delivery Number and Percent by Facility of Occurrence West Virginia, 2018 Table 13

|  | Method of Delivery |        |          |          |           |          |          |          |          |        |           |         |
|--|--------------------|--------|----------|----------|-----------|----------|----------|----------|----------|--------|-----------|---------|
|  |                    |        |          | Vag      | inal      |          |          |          |          |        |           |         |
| Hospital                                       |                    | Vag    | inal     | aft      | ter       | То       | tal      | Prin     | narv     | Rer    | peat      | Un-     |
| '  | Total              |        | •        | Cesarear | n Section | Cesarear | Section  | Cesarear | •        |        | n Section | known   |
|  |                    | Number | Percent* | Number   | Percent*  | Number   | Percent* | Number   | Percent* | Number | Percent*  | KIIOWII |
|  |                    |        |          |          |           |          |          |          |          |        |           |         |
| Berkeley Medical Center                        | 340                | 279    | 82.1%    | 3        | 0.9%      | 58       | 17.1%    | 57       | 16.8%    | 1      | 0.3%      | 0       |
| Bluefield Regional Medical Center              | 249                | 199    | 79.9%    | 1        | 0.4%      | 49       | 19.7%    | 43       | 17.3%    | 6      | 2.4%      | 0       |
| C.A.M.C Women & Children's Hospital            | 2,558              | 1,613  | 63.1%    | 41       | 1.6%      | 904      | 35.3%    | 512      | 20.0%    | 392    | 15.3%     | 0       |
| Cabell-Huntington Hospital                     | 1,573              | 1,330  | 84.6%    | 14       | 0.9%      | 229      | 14.6%    | 196      | 12.5%    | 33     | 2.1%      | 0       |
| Camden-Clark Medical Center Memorial Campus    | 384                | 308    | 80.2%    | 5        | 1.3%      | 71       | 18.5%    | 65       | 16.9%    | 6      | 1.6%      | 0       |
| Davis Medical Center                           | 74                 | 61     | 82.4%    | 0        | 0.0%      | 13       | 17.6%    | 13       | 17.6%    | 0      | 0.0%      | 0       |
| Fairmont Regional Medical Center               | 33                 | 28     | 84.8%    | 2        | 6.1%      | 3        | 9.1%     | 3        | 9.1%     | 0      | 0.0%      | 0       |
| Grant Memorial Hospital                        | 106                | 81     | 76.4%    | 0        | 0.0%      | 25       | 23.6%    | 25       | 23.6%    | 0      | 0.0%      | 0       |
| Greenbrier Valley Medical Center               | 219                | 185    | 84.5%    | 2        | 0.9%      | 32       | 14.6%    | 31       | 14.2%    | 1      | 0.5%      | 0       |
| Hampshire Memorial Hospital                    | 0                  | 0      | 0.0%     | 0        | 0.0%      | 0        | 0.0%     | 0        | 0.0%     | 0      | 0.0%      | 0       |
| Jackson General Hospital                       | 1                  | 0      | 0.0%     | 0        | 0.0%      | 1        | 100.0%   | 1        | 100.0%   | 0      | 0.0%      | 0       |
| Logan Regional Medical Center                  | 63                 | 48     | 76.2%    | 0        | 0.0%      | 15       | 23.8%    | 15       | 23.8%    | 0      | 0.0%      | 0       |
| Monongalia General Hospital                    | 372                | 298    | 80.1%    | 7        | 1.9%      | 67       | 18.0%    | 65       | 17.5%    | 2      | 0.5%      | 0       |
| Ohio Valley Medical Center                     | 83                 | 57     | 68.7%    | 1        | 1.2%      | 25       | 30.1%    | 25       | 30.1%    | 0      | 0.0%      | 0       |
| Pleasant Valley Hospital                       | 41                 | 32     | 78.0%    | 1        | 2.4%      | 8        | 19.5%    | 8        | 19.5%    | 0      | 0.0%      | 0       |
| Potomac Valley Hospital                        | 0                  | 0      | 0.0%     | 0        | 0.0%      | 0        | 0.0%     | 0        | 0.0%     | 0      | 0.0%      | 0       |
| Preston Memorial Hospital                      | 0                  | 0      | 0.0%     | 0        | 0.0%      | 0        | 0.0%     | 0        | 0.0%     | 0      | 0.0%      | 0       |
| Princeton Community Hospital                   | 290                | 243    | 83.8%    | 3        | 1.0%      | 44       | 15.2%    | 42       | 14.5%    | 2      | 0.7%      | 0       |
| Raleigh General Hospital                       | 374                | 316    | 84.5%    | 2        | 0.5%      | 56       | 15.0%    | 56       | 15.0%    | 0      | 0.0%      | 0       |
| St. Joseph's Hospital                          | 134                | 107    | 79.9%    | 1        | 0.7%      | 26       | 19.4%    | 20       | 14.9%    | 6      | 4.5%      | 0       |
| St. Mary's Medical Center                      | 228                | 182    | 79.8%    | 2        | 0.9%      | 44       | 19.3%    | 40       | 17.5%    | 4      | 1.8%      | 0       |
| Stonewall Jackson Memorial Hospital            | 57                 | 44     | 77.2%    | 1        | 1.8%      | 12       | 21.1%    | 12       | 21.1%    | 0      | 0.0%      | 0       |
| Summers County Appalachian Regional Hospital   | 0                  | 0      | 0.0%     | 0        | 0.0%      | 0        | 0.0%     | 0        | 0.0%     | 0      | 0.0%      | 0       |
| Summersville Regional Medical Center           | Ō                  | 0      | 0.0%     | 0        | 0.0%      | Ö        | 0.0%     | Ö        | 0.0%     | 0      | 0.0%      | 0       |
| Thomas Memorial Hospital                       | 490                | 387    | 79.0%    | 9        | 1.8%      | 94       | 19.2%    | 85       | 17.3%    | 9      | 1.8%      | 0       |
| United Hospital Center                         | 435                | 353    | 81.1%    | 10       | 2.3%      | 72       | 16.6%    | 67       | 15.4%    | 5      | 1.1%      | 0       |
| University Healthcare Jefferson Medical Center | 72                 | 56     | 77.8%    | 1        | 1.4%      | 15       | 20.8%    | 15       | 20.8%    | 0      | 0.0%      | 0       |
| WVU Hospitals. Inc.                            | 608                | 452    | 74.3%    | 21       | 3.5%      | 135      | 22.2%    | 123      | 20.2%    | 12     | 2.0%      | 0       |
| Weirton Medical Center                         | 184                | 151    | 82.1%    | 4        | 2.2%      | 29       | 15.8%    | 26       | 14.1%    | 3      | 1.6%      | 0       |
| Wheeling Hospital                              | 474                | 386    | 81.4%    | 3        | 0.6%      | 85       | 17.9%    | 85       | 17.9%    | 0      | 0.0%      | 0       |
| WomenCare Birth Center                         | 0                  | 0      | 0.0%     | 0        | 0.0%      | 0        | 0.0%     | 0        | 0.0%     | 0      | 0.0%      | 0       |
| Non-Hospital                                   | 10                 | 9      | 90.0%    | 1        | 10.0%     | 0        | 0.0%     | 0        | 0.0%     | 0      | 0.0%      | 0       |
| 14011 1103pital                                | 10                 |        | 30.070   | _        | 10.070    |          | 0.070    |          | 0.070    |        | 0.070     |         |
| West Virginia Total Occurrences                | 9,452              | 7,205  | 76.2%    | 135      | 1.4%      | 2,112    | 22.3%    | 1,630    | 17.2%    | 482    | 5.1%      | 0       |

West Virginia Bureau for Public Health Health Statistics Center, Vital Statistics System, 2022 \*Percentages are calculated excluding unknown

## Mother's Marital Status and Method of Paternity Establishment Unmarried Mothers by Hospital of Birth West Virginia Occurrences, 2018 Table 14

|   |                 | Mothe                        | er's Marital   | Status                    | Mother U                           | nmarried with<br>Established           | h Paternity                                  |   |
|---|-----------------|------------------------------|----------------|---------------------------|------------------------------------|--|--|---|
| Hospital                                | Total<br>Births | Married<br>(or Un-<br>known) | Un-<br>married | Percent<br>Un-<br>married | Paternity<br>Affidavit<br>Accepted | Percent of<br>Un-<br>married<br>Births | Father<br>Established<br>by Other<br>Methods | Mother<br>Unmarried<br>with Father<br>Unknown |
| Berkeley Medical Center                 | 1,080           | 459                          | 621            | 57.5%                     | 458                                | 73.8%                                  | 21   | 142   |
| Bluefield Regional Medical Center       | 526             | 234                          | 292            | 55.5%                     | 176                                | 60.3%                                  | 5  | 111   |
| C.A.M.C Women & Children's Hospital     | 2,781           | 1,521                        | 1,260          | 45.3%                     | 883                                | 70.1%                                  | 25   | 352   |
| Cabell-Huntington Hospital              | 2,666           | 1,432                        | 1,234          | 46.3%                     | 907                                | 73.5%                                  | 39   | 288   |
| Camden-Clark Medical Center Memorial    | 1,290           | 680                          | 610            | 47.3%                     | 367                                | 60.2%                                  | 15   | 228   |
| Davis Medical Center                    | 255             | 133                          | 122            | 47.8%                     | 89                                 | 73.0%                                  | 3  | 30  |
| Fairmont Regional Medical Center        | 91              | 31                           | 60             | 65.9%                     | 38                                 | 63.3%                                  | 5  | 17  |
| Grant Memorial Hospital                 | 258             | 122                          | 136            | 52.7%                     | 112                                | 82.4%                                  | 2  | 22  |
| Greenbrier Valley Medical Center        | 439             | 236                          | 203            | 46.2%                     | 148                                | 72.9%                                  | 7  | 48  |
| Hampshire Memorial Hospital             | 1               | 1                            | 0              | 0.0%                      | 0                                  | 0.0%                                   | 0  | 0   |
| Jackson General Hospital                | 2               | 1                            | 1              | 50.0%                     | 0                                  | 0.0%                                   | 0  | 1   |
| Logan Regional Medical Center           | 193             | 90                           | 103            | 53.4%                     | 48                                 | 46.6%                                  | 4  | 51  |
| Monongalia General Hospital             | 1,118           | 774                          | 344            | 30.8%                     | 261                                | 75.9%                                  | 5  | 78  |
| Ohio Valley Medical Center              | 249             | 122                          | 127            | 51.0%                     | 92                                 | 72.4%                                  | 3  | 32  |
| Pleasant Valley Hospital                | 115             | 53                           | 62             | 53.9%                     | 46                                 | 74.2%                                  | 4  | 12  |
| Potomac Valley Hospital                 | 1               | 1                            | 0              | 0.0%                      | 0                                  | 0.0%                                   | 0  | 0   |
| Preston Memorial Hospital               | 3               | 1                            | 2              | 66.7%                     | 2                                  | 100.0%                                 | 0  | 0   |
| Princeton Community Hospital            | 551             | 309                          | 242            | 43.9%                     | 158                                | 65.3%                                  | 6  | 78  |
| Raleigh General Hospital                | 987             | 440                          | 547            | 55.4%                     | 331                                | 60.5%                                  | 12   | 204   |
| St. Joseph's Hospital                   | 313             | 174                          | 139            | 44.4%                     | 99                                 | 71.2%                                  | 4  | 36  |
| St. Mary's Medical Center               | 361             | 257                          | 104            | 28.8%                     | 75                                 | 72.1%                                  | 5  | 24  |
| Stonewall Jackson Memorial Hospital     | 164             | 69                           | 95             | 57.9%                     | 62                                 | 65.3%                                  | 5  | 28  |
| Summers County Appalachian Regional     | 1               | 0                            | 1              | 100.0%                    | 0                                  | 0.0%                                   | 0  | 1   |
| Summersville Regional Medical Center    | 4               | 2                            | 2              | 50.0%                     | 0                                  | 0.0%                                   | 0  | 2   |
| Thomas Memorial Hospital                | 953             | 486                          | 467            | 49.0%                     | 361                                | 77.3%                                  | 7  | 99  |
| United Hospital Center                  | 1,056           | 553                          | 503            | 47.6%                     | 398                                | 79.1%                                  | 8  | 97  |
| University Healthcare Jefferson Medical | 181             | 87                           | 94             | 51.9%                     | 77                                 | 81.9%                                  | 0  | 17  |
| WVU Hospitals, Inc.                     | 1,483           | 952                          | 531            | 35.8%                     | 373                                | 70.2%                                  | 10   | 148   |
| Weirton Medical Center                  | 451             | 221                          | 230            | 51.0%                     | 172                                | 74.8%                                  | 10   | 48  |
| Wheeling Hospital                       | 1,309           | 721                          | 588            | 44.9%                     | 466                                | 79.3%                                  | 9  | 113   |
| WomenCare Birth Center                  | 12              | 9                            | 3              | 25.0%                     | 3                                  | 100.0%                                 | 0  | 0   |
| Non-Hospital                            | 147             | 98                           | 49             | 33.3%                     | 23                                 | 46.9%                                  | 1  | 25  |
| WV Total Occurrences                    | 19,041          | 10,269                       | 8,772          | 46.1%                     | 6,225                              | 71.0%                                  | 215  | 2,332   |

West Virginia Bureau for Public Health

#### Out-of-State Occurrences West Virginia Resident Births, 2014-2018 Table 15

| State                      | 2014<br>Births | 2015<br>Births | 2016<br>Births | 2017<br>Births | 2018<br>Births |
|----------------------------|----------------|----------------|----------------|----------------|----------------|
| Virginia                   | 911            | 936            | 868            | 933            | 901            |
| Maryland                   | 674            | 622            | 622            | 626            | 612            |
| Ohio                       | 561            | 476            | 418            | 465            | 461            |
| Kentucky                   | 140            | 142            | 143            | 167            | 141            |
| Pennsylvania               | 99             | 112            | 89             | 106            | 106            |
| North Carolina             | 3              | 3              | 7              | 6              | 4              |
| District of Columbia       | 4              | 5              | 3              | 2              | 6              |
| Tennessee                  | 6              | 2              | 7              | 1              | 2              |
| Florida                    | 0              | 4              | 2              | 1              | 6              |
| Texas                      | 5              | 2              | 3              | 0              | 3              |
| Utah                       | 0              | 1              | 2              | 1              | 2              |
| California                 | 2              | 1              | 0              | 2              | 0              |
| Georgia                    | 2              | 0              | 1              | 2              | 0              |
| New Jersey                 | 0              | 1              | 1              | 2              | 1              |
| All Other States/Countries | 6              | 10             | 5              | 8              | 8              |
| Total                      | 2,413          | 2,317          | 2,171          | 2,322          | 2,253          |

#### Out-of-State Resident Births Born in West Virginia West Virginia Occurrence Births, 2014-2018 Table 16

| State                      | 2014<br>Births | 2015<br>Births | 2016<br>Births | 2017<br>Births | 2018<br>Births |
|----------------------------|----------------|----------------|----------------|----------------|----------------|
| Ohio                       | 1,611          | 1,733          | 1,785          | 1,728          | 1,788          |
| Kentucky                   | 351            | 471            | 415            | 419            | 465            |
| Pennsylvania               | 287            | 317            | 352            | 329            | 370            |
| Virginia                   | 276            | 282            | 276            | 262            | 249            |
| Maryland                   | 93             | 99             | 96             | 105            | 102            |
| North Carolina             | 6              | 12             | 9              | 5              | 8              |
| Tennessee                  | 6              | 7              | 5              | 6              | 7              |
| Texas                      | 7              | 7              | 2              | 6              | 7              |
| Florida                    | 1              | 9              | 7              | 2              | 8              |
| South Carolina             | 4              | 2              | 6              | 4              | 4              |
| Louisiana                  | 3              | 1              | 4              | 2              | 4              |
| Georgia                    | 3              | 1              | 1              | 3              | 4              |
| New York                   | 2              | 3              | 2              | 2              | 3              |
| Alabama                    | 2              | 1              | 1              | 2              | 5              |
| Illinois                   | 3              | 1              | 3              | 4              | 0              |
| Michigan                   | 3              | 1              | 3              | 1              | 3              |
| All Other States/Countries | 8              | 18             | 23             | 18             | 24             |
| Total                      | 2,666          | 2,965          | 2,990          | 2,898          | 3,051          |



# **Deaths**

#### **Death Summary**

The number of West Virginia resident deaths increased by 172, from 23,290 in 2017 to 23,462 in 2018. The state's crude death rate rose from 2017 at 12.8 per 1,000 population to 13.0 in 2018. The average age at death for West Virginians in 2018 was 72.0 (69.0 for men and 75.2 for women), compared to the 2017 average of 71.7 (68.9 for men and 74.7 for women). In 2018, 144 West Virginia residents who died were age 100 or older. The oldest man was 106 years old while the oldest woman was 108 years old at the time of death.

Heart disease was the leading cause of death in the Mountain State for the third straight year. Heart disease, cancer and chronic lower respiratory disease were the three leading causes of death, accounting for 48.7% of West Virginia resident deaths in 2018. Compared with 2017, the number of state deaths due to heart disease increased by 148 or 3.0%, while cancer deaths increased by 18 or 0.4%. Influenza/pneumonia deaths (the ninth leading cause of death in West Virginia) were also on the rise in 2018, increasing by 17.2% from 2017. Deaths caused by nephritis, nephrotic syndrome and nephrosis (the tenth leading cause) increased by 55 or 12.6%. Diabetes mellitus deaths increased by 68 or 7.9% and dementia, the seventh leading cause of death in Mountain State increased by 16 or 1.8%. Alzheimer's disease remained the eighth leading cause of death in West Virginia increasing by 19 or 2.5%. Deaths due to stroke, which remained the fifth leading cause of death, decreased by 69 or 6.5%.

Accidental deaths were the fourth leading cause of death in West Virginia for the first time in three years. The number of accidental deaths declined by 167 (8.9%), from 1,880 in 2017 to 1,713 in 2018. Accidents were the leading cause of death for ages one through 44 years. Motor vehicle accidents and accidental poisoning fatalities were the two leading causes of death for young adults aged 15 through 24, accounting for over half (50.5%) of all deaths for this age group in 2018. Motor vehicle accident deaths decreased by only four or 1.2%, from 337 in 2017 to 333 in 2018. West Virginia's 2018 motor vehicle fatalities included seven children under five years of age, three more than 2017. Accidental poisoning deaths were still a major concern in West Virginia, but it decreased by 139 (14.3%) from 974 in 2017 to 835 in 2018. Accidental poisoning accounted for forty percent (39.9%) of all deaths in the age group of 25-34.

Suicides increased by nine, from 395 to 404 between 2017 and 2018. Male suicides increased by 13 or 4.2%, from 308 in 2017 to 321 in 2018; the number of female suicides (83) was four less or 4.6% than the 87 in 2017. Sixty-four percent (64.4%) of all suicide deaths were firearm related; 66.7% of male suicides and 55.4% of female suicides. The average age of death for suicide in 2018 was 47.5 years. While suicide was the 11th leading cause of death overall, it was the second leading cause of death for ages 15-34. The number of suicides among persons aged 19 and under was 14 in 2018, three more than 2017.

Homicides decreased by nine or 8.0%, from 112 in 2017 to 103 in 2018. Seventy-four of the homicide victims were male, 29 were female. The average age at death for a homicide victim in 2018 was 39.4 years. There were six homicide victims under the age of five in 2018, one more than 2017. Nearly two-thirds (66.0%) of 2018 homicide deaths were due to firearms.

The statistics presented in this publication refer to resident data unless otherwise indicated. A resident death is determined by where the decedent last lived at the time of death. An occurrence death is determined by where the decedent died. If a person lived in West Virginia but died in Missouri, that is defined as a West Virginia resident death and will be included as part of West Virginia's resident statistics; however, it is considered a Missouri occurrence.

Data structure for deaths changed extensively in the middle of 2017. There is more diversity in determining the race of the decedent. The new structure allows more options and the ability to accurately report more than one race. The decedent's education was asked previously by the number of years they were educated with 12 years being a high school graduate for example. It is reported as  $9^{th} - 12^{th}$  grade with no diploma, high school graduate, some college credit but no degree, etc. There are now factors which state whether tobacco was a contributory factor in the cause of death and for women, if they were pregnant at the time or within one year of their death. Also, a section was added pertaining to transport accidents stating if the occupant was the driver, passenger, etc. and if seatbelts or any other restraint was used. Where applicable, it also states if helmets were worn.

Whether tobacco was a contributory factor in West Virginia resident deaths was not reported for over half of the deaths in 2018. Less than one-third (31.5%) where it was reported, tobacco was either a definite or a probable contributing factor. There were 487 female resident deaths among women of childbearing age, age 15-44, with 25 of those women reported as either being pregnant at the time or within one year of their death. However, 329 of the deaths (67.6%) had an unknown or no listing. Slightly over half (54.7%) of the 333 motor vehicle accident deaths reported whether a seatbelt was worn. Only 42.9% of those deaths reported a seatbelt was worn at the time of death. The transportation role was more accurately reported with 274 (82.3%) of the motor vehicle deaths. Two-thirds (66.8%) of the motor vehicle fatalities were the driver and over twenty percent (21.9%) were passengers. The remaining 11.3% involved a pedestrian or some other role.

#### Years of Potential Life Lost (YPLL)

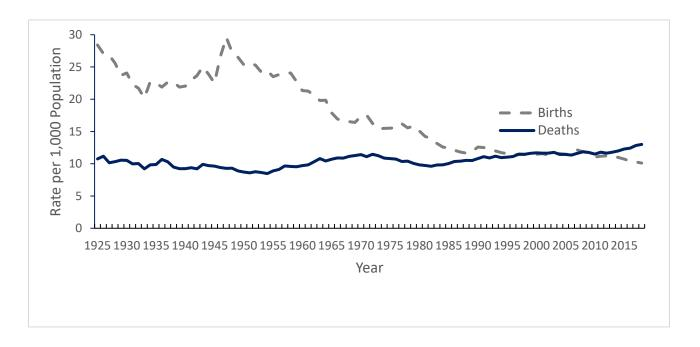
YPLL is a measure of mortality calculated as the difference between age 75 (an average life span) and the age at death. Using YPLL before age 75, the sum of YPLL across all causes of death represents the total YPLL for all persons dying before the age of 75. A person dying at the age of 46 would, therefore, contribute 29 years to the total YPLL (75-46=29). YPLL is an important tool in emphasizing and evaluating causes of premature death.

The YPLL from all causes decreased 2.2%, from 193,917 YPLL in 2017 to 189,635 in 2018. The four leading causes of YPLL in 2018 were malignant neoplasms (34,072 YPLL), non-motor vehicle accidents (32,434 YPLL), diseases of the heart (26,710 YPLL) and suicides (11,282 YPLL). Combined, these four causes accounted for over half (55.1%) of all years of potential life lost in 2018. In comparison to 2017, YPLL attributed to malignant neoplasms increased from 17.4% to 18.0% of the total YPLL, non-motor vehicle accidents decreased from 19.4% to 17.1%, YPLL due

to diseases of the heart increased from 12.7% to 14.1% and the percentage of total YPLL due to suicides increased from 5.4% to 5.9%.

Note: All percentage differences in this summary are calculated by using the previous year's result as the denominator.

### Number and Rate of Resident Deaths (Compared to Births) West Virginia, 1925-2018 Exhibit 10



|      | Dea    | ths        | Bir     | ths        |
|------|--------|------------|---------|------------|
| Year | Number | Rate per   | Number  | Rate per   |
| real | of     | 1,000      | of Live | 1,000      |
|      | Deaths | Population | Births  | Population |
| 1925 | 17,132 | 10.8       | 45,240  | 28.4       |
| 1930 | 18,220 | 10.5       | 41,614  | 24.1       |
| 1935 | 18,342 | 9.9        | 41,775  | 22.5       |
| 1940 | 17,577 | 9.2        | 41,900  | 22.0       |
| 1945 | 16,464 | 9.6        | 38,446  | 22.5       |
| 1950 | 17,459 | 8.7        | 50,850  | 25.4       |
| 1955 | 16,712 | 8.9        | 44,199  | 23.5       |
| 1960 | 18,040 | 9.7        | 39,696  | 21.3       |
| 1965 | 19,121 | 10.7       | 31,958  | 17.9       |
| 1970 | 19,924 | 11.4       | 30,194  | 17.3       |
| 1975 | 19,479 | 10.8       | 27,960  | 15.5       |
| 1980 | 19,178 | 9.8        | 29,438  | 15.1       |
| 1985 | 19,425 | 10.0       | 24,108  | 12.5       |
| 1990 | 19,360 | 10.8       | 22,582  | 12.6       |
| 1995 | 20,128 | 11.0       | 21,158  | 11.6       |
| 2000 | 21,127 | 11.7       | 20,860  | 11.5       |
| 2005 | 20,773 | 11.4       | 20,834  | 11.5       |
| 2010 | 21,278 | 11.5       | 20,471  | 11.0       |
| 2011 | 21,870 | 11.8       | 20,705  | 11.2       |
| 2012 | 21,586 | 11.6       | 20,813  | 11.2       |
| 2013 | 21,846 | 11.8       | 20,829  | 11.2       |
| 2014 | 22,164 | 12.0       | 20,303  | 11.0       |
| 2015 | 22,643 | 12.3       | 19,778  | 10.7       |
| 2016 | 22,721 | 12.4       | 19,070  | 10.4       |
| 2017 | 23,290 | 12.8       | 18,679  | 10.3       |
| 2018 | 23,462 | 13.0       | 18,243  | 10.1       |

West Virginia Bureau for Public Health

### Summary Totals West Virginia Resident Deaths, 2018 Table 17

| Characteristic                    | Number | Percent | Characteristic                              | Number | Percent |
|-----------------------------------|--------|---------|---|--------|---------|
| Total                             |        |         | Place Death Occurred                        |        |         |
| Residence                         | 23,462 | 100.0%  | WV Hospital                                 | 7,281  | 31.0%   |
| Occurrence                        | 22,921 | 200.075 | Home  | 7,131  | 30.4%   |
|                                   | ,      |         | Licensed Nursing Home                       | 3.824  | 16.3%   |
| <u>Gender</u>                     |        |         | Hospice Care                                | 2,521  | 10.7%   |
| Male                              | 12,125 | 51.7%   | Named Place or Street Address               | Ô      | 0.0%    |
| Female                            | 11,337 | 48.3%   | Out-of-State Hospital                       | 1,514  | 6.5%    |
|                                   |        |         | Other Personal Care                         | 1,115  | 4.8%    |
| Disposition of Death              |        |         | En Route to Hospital                        | 76     | 0.3%    |
| Burial                            | 12,308 | 53.8%   | Clinic or Center                            | 0      | 0.0%    |
| Cremation                         | 8,812  | 38.5%   | Other and Unknown                           | 0      | 0.0%    |
| Removal from State                | 1,190  | 5.2%    |   |        |         |
| Donation                          | 519    | 2.3%    | <u>Race</u>                                 |        |         |
| Other                             | 58     | 0.3%    | White or Caucasian                          | 22,645 | 96.5%   |
| Unknown                           | 575    |         | Black or African American                   | 708    | 3.0%    |
|                                   |        |         | All Other Races                             | 109    | 0.5%    |
| Age at Death                      |        |         |   |        |         |
| Less than One Year of Age         | 128    | 0.5%    | <u>Leading Causes of Death</u>              |        |         |
| One to Four Years                 | 17     | 0.1%    | Diseases of the Heart                       | 5,015  | 21.4%   |
| Five to Fourteen Years            | 39     | 0.2%    | Malignant Neoplasms                         | 4,676  | 19.9%   |
| Fifteen to Nineteen Years         | 57     | 0.2%    | Accidents, All Forms                        | 1,723  | 7.3%    |
| Twenty to Twenty-Four Years       | 139    | 0.6%    | Chronic Lower Respiratory Disease           | 1,713  | 7.3%    |
| Twenty-Five to Thirty-Four Years  | 511    | 2.2%    | Cerebrovascular Disease                     | 989    | 4.2%    |
| Thirty-Five to Forty-Four Years   | 770    | 3.3%    | Dementia                                    | 932    | 4.0%    |
| Forty-Five to Fifty-Four Years    | 1,540  | 6.6%    | Diabetes Mellitus                           | 920    | 3.9%    |
| Fifty-Five to Sixty-Four Years    | 3,380  | 14.4%   | Alzheimer's Disease                         | 790    | 3.4%    |
| Sixty-Five to Seventy-Four Years  | 5,002  | 21.3%   | Influenza and Pneumonia                     | 539    | 2.3%    |
| Seventy-Five to Eighty-Four Years | 5,824  | 24.8%   | Nephritis, Nephrotic Syndrome and Nephrosis | 491    | 2.1%    |
| Eighty-Five Years and Older       | 6,055  | 25.8%   | All Other Causes (Residual)                 | 5,674  | 24.2%   |

Note: En Route to Hospital includes any patient status listed as Dead On Arrival

West Virginia Bureau for Public Health

#### Out-of-State Occurrences West Virginia Resident Deaths, 2014-2018 Table 18

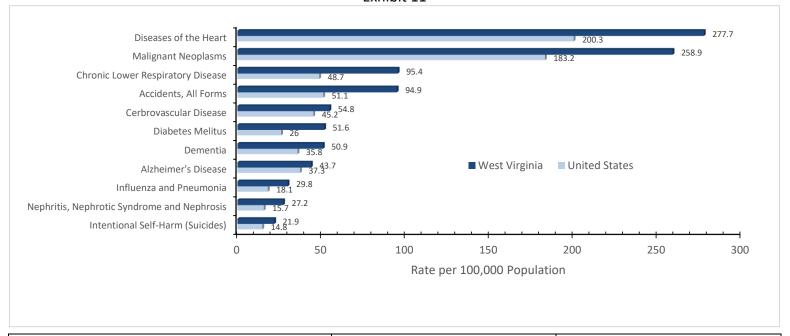
| State                      | 2014<br>Deaths | 2015<br>Deaths | 2016<br>Deaths | 2017<br>Deaths | 2018<br>Deaths |
|----------------------------|----------------|----------------|----------------|----------------|----------------|
| Ohio                       | 681            | 604            | 709            | 671            | 665            |
| Virginia                   | 609            | 603            | 578            | 621            | 537            |
| Maryland                   | 274            | 301            | 259            | 281            | 286            |
| Pennsylvania               | 208            | 171            | 289            | 293            | 254            |
| Kentucky                   | 178            | 178            | 200            | 252            | 238            |
| North Carolina             | 53             | 71             | 60             | 77             | 74             |
| Florida                    | 46             | 46             | 50             | 47             | 59             |
| South Carolina             | 14             | 17             | 20             | 23             | 21             |
| Tennessee                  | 12             | 20             | 4              | 22             | 37             |
| District of Columbia       | 15             | 20             | 19             | 16             | 16             |
| Georgia                    | 11             | 11             | 7              | 9              | 8              |
| California                 | 5              | 2              | 10             | 8              | 8              |
| Texas                      | 8              | 5              | 3              | 9              | 8              |
| All Other States/Countries | 33             | 56             | 51             | 51             | 50             |
| Total                      | 2,147          | 2,105          | 2,259          | 2,380          | 2,261          |

#### Deaths to Out-of-State Residents West Virginia Occurrence Deaths, 2014-2018 Table 19

| State                      | 2014<br>Deaths | 2015<br>Deaths | 2016<br>Deaths | 2017<br>Deaths | 2018<br>Deaths |
|----------------------------|----------------|----------------|----------------|----------------|----------------|
| Ohio                       | 800            | 845            | 807            | 818            | 840            |
| Virginia                   | 169            | 192            | 183            | 178            | 192            |
| Pennsylvania               | 161            | 178            | 147            | 177            | 183            |
| Maryland                   | 145            | 157            | 155            | 187            | 164            |
| Kentucky                   | 184            | 155            | 121            | 145            | 156            |
| Florida                    | 18             | 25             | 27             | 39             | 35             |
| North Carolina             | 23             | 17             | 13             | 18             | 24             |
| Michigan                   | 11             | 6              | 12             | 21             | 14             |
| South Carolina             | 8              | 5              | 6              | 16             | 16             |
| Tennessee                  | 8              | 10             | 6              | 8              | 7              |
| Texas                      | 9              | 2              | 8              | 9              | 8              |
| New York                   | 7              | 6              | 7              | 4              | 8              |
| All Other States/Countries | 45             | 42             | 47             | 46             | 73             |
| Total                      | 1,588          | 1,640          | 1,539          | 1,666          | 1,720          |

West Virginia Bureau for Public Health

#### 2018 West Virginia and United States Resident Deaths Leading Causes of Death Exhibit 11



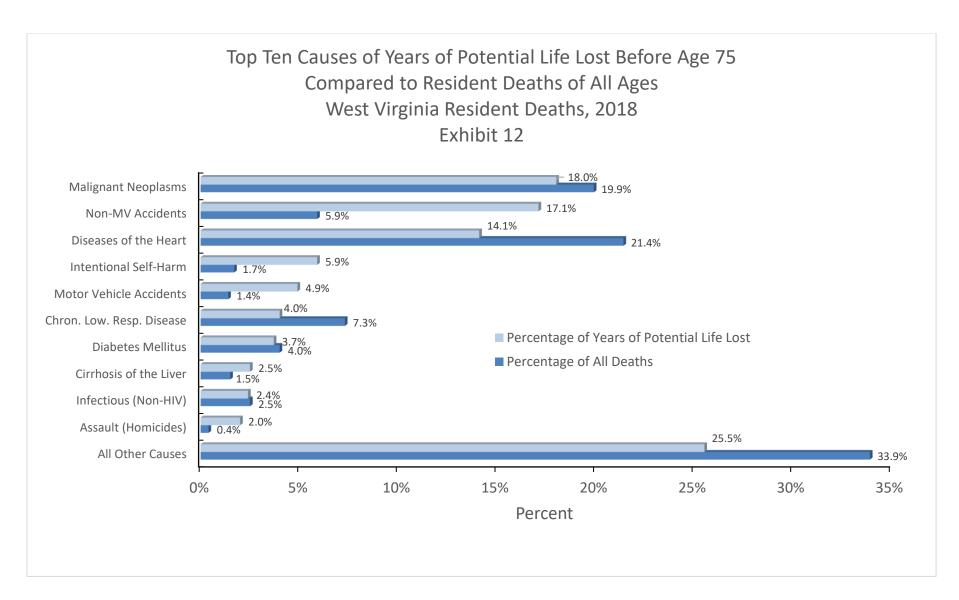
|   |        | West Virginia |         |           | United States* |         |  |  |
|---|--------|---------------|---------|-----------|----------------|---------|--|--|
| Leading Cause of Death                      | Number | Rate per      | Percent | Number    | Rate per       | Percent |  |  |
|   | of     | 100,000       | of      | of        | 100,000        | of      |  |  |
|   | Deaths | Population    | Total   | Deaths    | Population     | Total   |  |  |
| Diseases of the Heart                       | 5,015  | 277.7         | 21.4%   | 655,381   | 200.3          | 23.1%   |  |  |
| Malignant Neoplasms                         | 4,676  | 258.9         | 19.9%   | 599,274   | 183.2          | 21.1%   |  |  |
| Chronic Lower Respiratory Disease           | 1,723  | 95.4          | 7.3%    | 159,486   | 48.7           | 5.6%    |  |  |
| Accidents, All Forms                        | 1,713  | 94.9          | 7.3%    | 167,127   | 51.1           | 5.9%    |  |  |
| Cerebrovascular Disease                     | 989    | 54.8          | 4.2%    | 147,810   | 45.2           | 5.2%    |  |  |
| Diabetes Mellitus                           | 932    | 51.6          | 4.0%    | 84,946    | 26.0           | 3.0%    |  |  |
| Dementia                                    | 920    | 50.9          | 3.9%    | 117,202   | 35.8           | 4.1%    |  |  |
| Alzheimer's Disease                         | 790    | 43.7          | 3.4%    | 122,019   | 37.3           | 4.3%    |  |  |
| Influenza and Pneumonia                     | 539    | 29.8          | 2.3%    | 59,120    | 18.1           | 2.1%    |  |  |
| Nephritis, Nephrotic Syndrome and Nephrosis | 491    | 27.2          | 2.1%    | 51,386    | 15.7           | 1.8%    |  |  |
| Intentional Self-Harm (Suicides)            | 404    | 22.4          | 1.7%    | 48,344    | 14.8           | 1.7%    |  |  |
| Total for Leading Causes                    | 18,192 | 1,007.4       | 77.5%   | 2,212,095 | 676.1          | 77.9%   |  |  |
| All Other Causes (Residual)                 | 5,270  | 291.8         | 22.5%   | 627,110   | 191.7          | 22.1%   |  |  |
| Total for All Causes                        | 23,462 | 1,299.2       | 100.0%  | 2,839,205 | 867.8          | 100.0%  |  |  |

\* CDC Wonder - <u>http://wonder.cdc.gov</u> West Virginia Bureau for Public Health

### Top Twenty Leading Causes of Years of Potential Life Lost Before Age 75\* Compared to Actual Deaths of All Ages West Virginia Residents, 2017 and 2018 Table 20

| Cause of Death  | Yea     |         | ntial Life Lo<br>Age 75 | ost     | Actual Deaths |         |        |        |
|---|---------|---------|-------------------------|---------|---------------|---------|--------|--------|
|   | 20      | 17      | 20                      | 18      | 20            | 17      | 20     | 18     |
|   | Number  | Percent | Number                  | Percent | Number        | Percent | Number | Percen |
| All Causes  | 193,917 | 100.0%  | 189,635                 | 100.0%  | 23,290        | 100.0%  | 23,462 | 100.0% |
| Malignant Neoplasms (Cancer)  | 33,724  | 17.4%   | 34,072                  | 18.0%   | 4,658         | 20.0%   | 4,676  | 19.9%  |
| Non-Motor Vehicle Accidents   | 37,659  | 19.4%   | 32,434                  | 17.1%   | 1,543         | 6.6%    | 1,380  | 5.9%   |
| Diseases of the Heart   | 24,548  | 12.7%   | 26,710                  | 14.1%   | 4,867         | 20.9%   | 5,015  | 21.4%  |
| Intentional Self-Harm (Suicides)                                      | 10,488  | 5.4%    | 11,282                  | 5.9%    | 395           | 1.7%    | 404    | 1.7%   |
| Motor Vehicle Accidents   | 10,077  | 5.2%    | 9,384                   | 4.9%    | 337           | 1.4%    | 333    | 1.4%   |
| Chronic Lower Respiratory Diseases                                    | 7,995   | 4.1%    | 7,547                   | 4.0%    | 1,679         | 7.2%    | 1,723  | 7.3%   |
| Diabetes Mellitus   | 6,955   | 3.6%    | 6,949                   | 3.7%    | 864           | 3.7%    | 932    | 4.0%   |
| Chronic Liver Disease and Cirrhosis                                   | 4,663   | 2.4%    | 4,727                   | 2.5%    | 338           | 1.5%    | 352    | 1.5%   |
| Infectious and Parasitic Diseases (excluding HIV)                     | 4,280   | 2.2%    | 4,505                   | 2.4%    | 541           | 2.3%    | 581    | 2.5%   |
| Assault (Homicides)   | 3,846   | 2.0%    | 3,709                   | 2.0%    | 112           | 0.5%    | 103    | 0.4%   |
| Alcohol or Drug Psychoses, Dependence or Abuse                        | 3,389   | 1.7%    | 3,576                   | 1.9%    | 151           | 0.6%    | 158    | 0.7%   |
| Cerebrovascular Diseases (Stroke)                                     | 3,759   | 1.9%    | 3,558                   | 1.9%    | 1,058         | 4.5%    | 989    | 4.2%   |
| Congenital Malformations  | 3,693   | 1.9%    | 3,192                   | 1.7%    | 77            | 0.3%    | 67     | 0.3%   |
| Nephritis, Nephrotic Syndrome and Nephrosis                           | 1,913   | 1.0%    | 2,747                   | 1.4%    | 436           | 1.9%    | 491    | 2.1%   |
| Influenza and Pneumonia   | 1,764   | 0.9%    | 2,577                   | 1.4%    | 460           | 2.0%    | 539    | 2.3%   |
| Obesity   | 2,028   | 1.0%    | 1,705                   | 0.9%    | 108           | 0.5%    | 94     | 0.4%   |
| Injury Undetermined Whether Accidental or Purposely Inflicted         | 1,588   | 0.8%    | 1,618                   | 0.9%    | 54            | 0.2%    | 48     | 0.2%   |
| Essential Hypertension and Hypertensive Renal Disease                 | 2,203   | 1.1%    | 1,576                   | 0.8%    | 324           | 1.4%    | 256    | 1.1%   |
| Disorders Relating to Short Gestation and Unspecified Low Birthweight | 596     | 0.3%    | 961                     | 0.5%    | 8             | 0.0%    | 13     | 0.1%   |
| Benign Neoplasms/Neoplasms of Unknown Behavior                        | 524     | 0.3%    | 758                     | 0.4%    | 122           | 0.5%    | 118    | 0.5%   |
| All Other Causes (Residual)   | 28,228  | 14.6%   | 26,051                  | 13.7%   | 5,158         | 22.1%   | 5,190  | 22.19  |

West Virginia Bureau for Public Health Health Statistics Center, Vital Statistics System, 2022 \*Top 20 leading causes in 2018.



#### Leading Causes of Death by Age Group and Gender West Virginia Resident Deaths, 2018 Table 21

|   |        |         | Total. All A | ge Groups |   |         |
|---|--------|---------|--------------|-----------|---|---------|
| Leading Causes of Death                     | Ma     | ale     | Fem          | nale      | To  | tal     |
|   | Number | Percent | Number       | Percent   | Toent Number 23,462 5,015 4,676 1,723 1,713 989 932 920 790 539 491 | Percent |
| Total Deaths, All Causes                    | 12,125 |         | 11,337       |           | 23,462  |         |
| Diseases of the Heart                       | 2,689  | 22.2%   | 2,326        | 20.5%     | 5,015   | 21.4%   |
| Malignant Neoplasms (Cancer)                | 2,524  | 20.8%   | 2,152        | 19.0%     | 4,676   | 19.9%   |
| Chronic Lower Respiratory Disease           | 817    | 6.7%    | 906          | 8.0%      | 1,723   | 7.3%    |
| Accidents, All Forms                        | 1,093  | 9.0%    | 620          | 5.5%      | 1,713   | 7.3%    |
| Cerebrovascular Disease (Stroke)            | 416    | 3.4%    | 573          | 5.1%      | 989   | 4.2%    |
| Diabetes Mellitus                           | 505    | 4.2%    | 427          | 3.8%      | 932   | 4.0%    |
| Dementia                                    | 293    | 2.4%    | 627          | 5.5%      | 920   | 3.9%    |
| Alzheimer's Disease                         | 233    | 1.9%    | 557          | 4.9%      | 790   | 3.4%    |
| Influenza and Pneumonia                     | 260    | 2.1%    | 279          | 2.5%      | 539   | 2.3%    |
| Nephritis, Nephrotic Syndrome and Nephrosis | 259    | 2.1%    | 232          | 2.0%      | 491   | 2.1%    |
| All Other Causes (Residual)                 | 3,036  | 25.0%   | 2,638        | 23.3%     | 5,674   | 24.2%   |

|   |        |         | Less than | One Year |        |         |
|---|--------|---------|-----------|----------|--------|---------|
| Leading Causes of Death                                       | Ma     | ale     | Fem       | nale     | To     | tal     |
|   | Number | Percent | Number    | Percent  | Number | Percent |
| Total Deaths, All Causes                                      | 73     |         | 55        |          | 128    |         |
| Congenital Malformations                                      | 13     | 17.8%   | 17        | 30.9%    | 30     | 23.4%   |
| Disorders Relating to Short Gestation/Unspecified LBW         | 9      | 12.3%   | 3         | 5.5%     | 12     | 9.4%    |
| Accidents, All Forms  | 4      | 5.5%    | 2         | 3.6%     | 6      | 4.7%    |
| Sudden Infant Death Syndrome                                  | 3      | 4.1%    | 3         | 5.5%     | 6      | 4.7%    |
| Maternal Complications of Pregnancy                           | 4      | 5.5%    | 1         | 1.8%     | 5      | 3.9%    |
| Infections Specific to the Perinatal Period                   | 2      | 2.7%    | 2         | 3.6%     | 4      | 3.1%    |
| Infectious and Parasitic Diseases                             | 1      | 4.1%    | 3         | 1.8%     | 4      | 3.1%    |
| Injury Undetermined Whether Accidental or Purposely Inflicted | 3      | 4.1%    | 1         | 1.8%     | 4      | 3.1%    |
| Respiratory Distress Syndrome                                 | 3      | 4.1%    | 1         | 1.8%     | 4      | 3.1%    |
| Complications of Placenta, Cord, and Membrane                 | 3      | 4.1%    | 0         | 0.0%     | 3      | 2.3%    |
| Neonatal Hemorrhage   | 2      | 2.7%    | 1         | 1.8%     | 3      | 2.3%    |
| All Other Causes (Residual)                                   | 26     | 35.6%   | 21        | 38.2%    | 47     | 36.7%   |

|                             | One to Four Years |         |        |         |        |         |  |  |
|-----------------------------|-------------------|---------|--------|---------|--------|---------|--|--|
| Leading Causes of Death     | Ma                | ale     | Fem    | nale    | To     | tal     |  |  |
|                             | Number            | Percent | Number | Percent | Number | Percent |  |  |
| Total Deaths, All Causes    | 8                 |         | 9      |         | 17     |         |  |  |
| Accidents, All Forms        | 3                 | 37.5%   | 4      | 44.4%   | 7      | 41.2%   |  |  |
| Assault (Homicides)         | 2                 | 25.0%   | 2      | 22.2%   | 4      | 23.5%   |  |  |
| Ill-Defined Conditions      | 1                 | 12.5%   | 1      | 11.1%   | 2      | 11.8%   |  |  |
| All Other Causes (Residual) | 2                 | 25.0%   | 2      | 22.2%   | 4      | 23.5%   |  |  |

Note: Percentages in each category are calculated as a total for that gender.

West Virginia Bureau for Public Health

#### Leading Causes of Death by Age Group and Gender West Virginia Resident Deaths, 2018 Table 21 (Cont'd)

|                             |        | Five to Nine Years |        |         |        |         |  |  |  |
|-----------------------------|--------|--------------------|--------|---------|--------|---------|--|--|--|
| Leading Causes of Death     | Ma     | ale                | Fem    | nale    | Tot    | tal     |  |  |  |
|                             | Number | Percent            | Number | Percent | Number | Percent |  |  |  |
| Total Deaths, All Causes    | 10     |                    | 4      |         | 14     |         |  |  |  |
| Accidents, All Forms        | 2      | 20.0%              | 1      | 25.0%   | 3      | 21.4%   |  |  |  |
| Influenza and Pneumonia     | 1      | 10.0%              | 1      | 25.0%   | 2      | 14.3%   |  |  |  |
| Perinatal Conditions        | 2      | 20.0%              | 0      | 0.0%    | 2      | 14.3%   |  |  |  |
| All Other Causes (Residual) | 5      | 50.0%              | 2      | 50.0%   | 7      | 50.0%   |  |  |  |

|                                  | Ten to Fourteen Years |         |        |         |        |         |  |
|----------------------------------|-----------------------|---------|--------|---------|--------|---------|--|
| Leading Causes of Death          | Male                  |         | Female |         | Total  |         |  |
|                                  | Number                | Percent | Number | Percent | Number | Percent |  |
| Total Deaths, All Causes         | 15                    |         | 10     |         | 25     |         |  |
| Accidents, All Forms             | 4                     | 26.7%   | 2      | 20.0%   | 6      | 24.0%   |  |
| Malignant Neoplasms (Cancer)     | 2                     | 13.3%   | 3      | 30.0%   | 5      | 20.0%   |  |
| Intentional Self-Harm (Suicides) | 2                     | 13.3%   | 2      | 20.0%   | 4      | 16.0%   |  |
| All Other Causes (Residual)      | 7                     | 46.7%   | 3      | 30.0%   | 10     | 40.0%   |  |

|   | Fifteen to Twenty-Four Years |         |        |         |        |         |  |
|---|------------------------------|---------|--------|---------|--------|---------|--|
| Leading Causes of Death                                       | Male                         |         | Fem    | nale    | Total  |         |  |
|   |                              | Percent | Number | Percent | Number | Percent |  |
| Total Deaths, All Causes                                      | 137                          |         | 59     |         | 196    |         |  |
| Accidents, All Forms  | 72                           | 52.6%   | 35     | 59.3%   | 107    | 54.6%   |  |
| Intentional Self-Harm (Suicides)                              | 38                           | 27.7%   | 4      | 6.8%    | 42     | 21.4%   |  |
| Assault (Homicides)   | 5                            | 3.6%    | 3      | 5.1%    | 8      | 4.1%    |  |
| Injury Undetermined Whether Accidental or Purposely Inflicted | 3                            | 2.2%    | 3      | 5.1%    | 6      | 3.1%    |  |
| Malignant Neoplasms (Cancer)                                  | 5                            | 3.6%    | 1      | 1.7%    | 6      | 3.1%    |  |
| Diseases of the Heart   | 1                            | 0.7%    | 2      | 3.4%    | 3      | 1.5%    |  |
| All Other Causes (Residual)                                   | 13                           | 9.5%    | 11     | 18.6%   | 24     | 12.2%   |  |

|   |        | Twer    | nty-Five to T | hirty-Four | Years  |         |
|---|--------|---------|---------------|------------|--------|---------|
| Leading Causes of Death                                       | M      | Male    |               | Female     |        | tal     |
|   | Number | Percent | Number        | Percent    | Number | Percent |
| Total Deaths, All Causes                                      | 340    |         | 171           |            | 511    |         |
| Accidents, All Forms  | 184    | 54.1%   | 89            | 52.0%      | 273    | 53.4%   |
| Intentional Self-Harm (Suicides)                              | 51     | 15.0%   | 13            | 7.6%       | 64     | 12.5%   |
| Assault (Homicides)   | 24     | 7.1%    | 7             | 4.1%       | 31     | 6.1%    |
| Diseases of the Heart   | 22     | 6.5%    | 6             | 3.5%       | 28     | 5.5%    |
| Malignant Neoplasms (Cancer)                                  | 7      | 2.1%    | 9             | 5.3%       | 16     | 3.1%    |
| Diabetes Mellitus   | 6      | 1.8%    | 6             | 3.5%       | 12     | 2.3%    |
| Injury Undetermined Whether Accidental or Purposely Inflicted | 3      | 0.9%    | 3             | 1.8%       | 6      | 1.2%    |
| Obesity   | 1      | 0.3%    | 2             | 1.2%       | 3      | 0.6%    |
| Congenital Malformations                                      | 1      | 0.3%    | 2             | 1.2%       | 3      | 0.6%    |
| Nephritis, Nephrotic Syndrome and Nephrosis                   | 2      | 0.6%    | 1             | 0.6%       | 3      | 0.6%    |
| Chronic Liver Disease and Cirrhosis                           | 0      | 0.0%    | 2             | 1.2%       | 2      | 0.4%    |
| Septicemia  | 1      | 0.3%    | 1             | 0.6%       | 2      | 0.4%    |
| All Other Causes (Residual)                                   | 38     | 11.2%   | 30            | 17.5%      | 68     | 13.3%   |

Note: Percentages in each category are calculated as a total for that gender. West Virginia Bureau for Public Health Health Statistics Center, Vital Statistics System, 2022

#### Leading Causes of Death by Age Group and Gender West Virginia Resident Deaths, 2018 Table 21 (Cont'd)

|   | Thirty-Five to Forty-Four Years |         |        |         |        |         |  |
|---|---------------------------------|---------|--------|---------|--------|---------|--|
| Leading Causes of Death                     | Ma                              | ale     | Female |         | Total  |         |  |
|   | Number                          | Percent | Number | Percent | Number | Percent |  |
| Total Deaths, All Causes                    | 513                             |         | 257    |         | 770    |         |  |
| Accidents, All Forms                        | 206                             | 40.2%   | 92     | 35.8%   | 298    | 38.7%   |  |
| Diseases of the Heart                       | 64                              | 12.5%   | 28     | 10.9%   | 92     | 11.9%   |  |
| Malignant Neoplasms (Cancer)                | 41                              | 8.0%    | 47     | 18.3%   | 88     | 11.4%   |  |
| Intentional Self-Harm (Suicides)            | 55                              | 10.7%   | 13     | 5.1%    | 68     | 8.8%    |  |
| Assault (Homicides)                         | 15                              | 2.9%    | 4      | 1.6%    | 19     | 2.5%    |  |
| Chronic Liver Disease and Cirrhosis         | 14                              | 2.7%    | 4      | 1.6%    | 18     | 2.3%    |  |
| Diabetes Mellitus                           | 9                               | 1.8%    | 8      | 3.1%    | 17     | 2.2%    |  |
| Nephritis, Nephrotic Syndrome and Nephrosis | 9                               | 1.8%    | 2      | 0.8%    | 11     | 1.4%    |  |
| Influenza and Pneumonia                     | 6                               | 1.2%    | 4      | 1.6%    | 10     | 1.3%    |  |
| Obesity                                     | 7                               | 1.4%    | 3      | 1.2%    | 10     | 1.3%    |  |
| Septicemia                                  | 5                               | 1.0%    | 4      | 1.6%    | 9      | 1.2%    |  |
| Congenital Malformations                    | 2                               | 0.4%    | 6      | 2.3%    | 8      | 1.0%    |  |
| All Other Causes (Residual)                 | 80                              | 15.6%   | 42     | 16.3%   | 122    | 15.8%   |  |

|                                     |        | Fort    | y-Five to Fi | fty-Four Ye | ears   |         |
|-------------------------------------|--------|---------|--------------|-------------|--------|---------|
| Leading Causes of Death             | Male   |         | Female       |             | Total  |         |
|                                     | Number | Percent | Number       | Percent     | Number | Percent |
| Total Deaths, All Causes            | 938    |         | 602          |             | 1,540  |         |
| Malignant Neoplasms (Cancer)        | 149    | 15.9%   | 165          | 27.4%       | 314    | 20.4%   |
| Accidents, All Forms                | 199    | 21.2%   | 82           | 13.6%       | 281    | 18.2%   |
| Diseases of the Heart               | 175    | 18.7%   | 98           | 16.3%       | 273    | 17.7%   |
| Diabetes Mellitus                   | 42     | 4.5%    | 38           | 6.3%        | 80     | 5.2%    |
| Intentional Self-Harm (Suicides)    | 57     | 6.1%    | 23           | 3.8%        | 80     | 5.2%    |
| Chronic Liver Disease and Cirrhosis | 40     | 4.3%    | 24           | 4.0%        | 64     | 4.2%    |
| Chronic Lower Respiratory Disease   | 20     | 2.1%    | 23           | 3.8%        | 43     | 2.8%    |
| Cerebrovascular Disease (Stroke)    | 15     | 1.6%    | 17           | 2.8%        | 32     | 2.1%    |
| Obesity                             | 16     | 1.7%    | 9            | 1.5%        | 25     | 1.6%    |
| Influenza and Pneumonia             | 14     | 1.5%    | 10           | 1.7%        | 24     | 1.6%    |
| All Other Causes (Residual)         | 211    | 22.5%   | 113          | 18.8%       | 324    | 21.0%   |

|   | Fifty-Five to Sixty-Four Years |         |        |         |        |         |  |
|---|--------------------------------|---------|--------|---------|--------|---------|--|
| Leading Causes of Death                     | Male                           |         | Female |         | Total  |         |  |
|   | Number                         | Percent | Number | Percent | Number | Percent |  |
| Total Deaths, All Causes                    | 2,076                          |         | 1,304  |         | 3,380  |         |  |
| Malignant Neoplasms (Cancer)                | 572                            | 27.6%   | 402    | 30.8%   | 974    | 28.8%   |  |
| Diseases of the Heart                       | 467                            | 22.5%   | 206    | 15.8%   | 673    | 19.9%   |  |
| Chronic Lower Respiratory Disease           | 133                            | 6.4%    | 116    | 8.9%    | 249    | 7.4%    |  |
| Accidents, All Forms                        | 159                            | 7.7%    | 60     | 4.6%    | 219    | 6.5%    |  |
| Diabetes Mellitus                           | 106                            | 5.1%    | 65     | 5.0%    | 171    | 5.1%    |  |
| Chronic Liver Disease and Cirrhosis         | 84                             | 4.0%    | 40     | 3.1%    | 124    | 3.7%    |  |
| Cerebrovascular Disease (Stroke)            | 49                             | 2.4%    | 39     | 3.0%    | 88     | 2.6%    |  |
| Intentional Self-Harm (Suicides)            | 54                             | 2.6%    | 20     | 1.5%    | 74     | 2.2%    |  |
| Nephritis, Nephrotic Syndrome and Nephrosis | 28                             | 1.3%    | 30     | 2.3%    | 58     | 1.7%    |  |
| Influenza and Pneumonia                     | 28                             | 1.3%    | 27     | 2.1%    | 55     | 1.6%    |  |
| All Other Causes (Residual)                 | 396                            | 19.1%   | 299    | 22.9%   | 695    | 20.6%   |  |

Note: Percentages in each category are calculated as a total for that gender.

West Virginia Bureau for Public Health

#### Leading Causes of Death by Age Group and Gender West Virginia Resident Deaths, 2018 Table 21 (Cont'd)

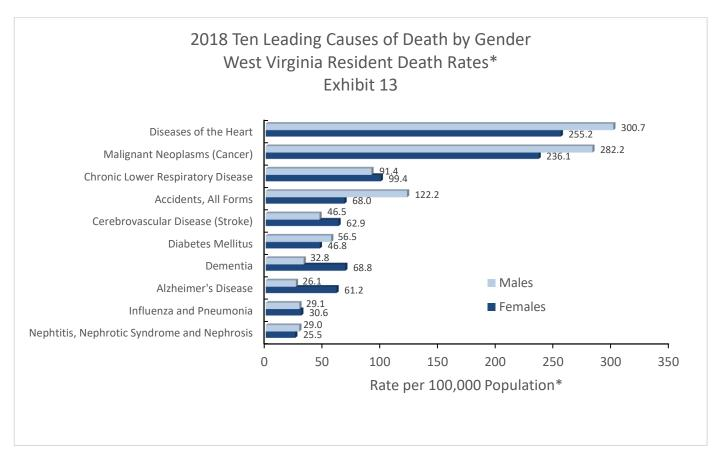
|   |        | Sixty-  | Five to Seve | enty-Four \ | <b>Years</b> |         |
|---|--------|---------|--------------|-------------|--------------|---------|
| Leading Causes of Death                     | Male   |         | Female       |             | Total        |         |
|   | Number | Percent | Number       | Percent     | Number       | Percent |
| Total Deaths, All Causes                    | 2,847  |         | 2,155        |             | 5,002        |         |
| Malignant Neoplasms (Cancer)                | 779    | 27.4%   | 601          | 27.9%       | 1,380        | 27.6%   |
| Diseases of the Heart                       | 613    | 21.5%   | 363          | 16.8%       | 976          | 19.5%   |
| Chronic Lower Respiratory Disease           | 259    | 9.1%    | 255          | 11.8%       | 514          | 10.3%   |
| Diabetes Mellitus                           | 141    | 5.0%    | 102          | 4.7%        | 243          | 4.9%    |
| Cerebrovascular Disease (Stroke)            | 96     | 3.4%    | 83           | 3.9%        | 179          | 3.6%    |
| Accidents, All Forms                        | 99     | 3.5%    | 58           | 2.7%        | 157          | 3.1%    |
| Nephritis, Nephrotic Syndrome and Nephrosis | 59     | 2.1%    | 58           | 2.7%        | 117          | 2.3%    |
| Septicemia                                  | 55     | 1.9%    | 55           | 2.6%        | 110          | 2.2%    |
| Influenza and Pneumonia                     | 60     | 2.1%    | 42           | 1.9%        | 102          | 2.0%    |
| Chronic Liver Disease and Cirrhosis         | 47     | 1.7%    | 32           | 1.5%        | 79           | 1.6%    |
| All Other Causes (Residual)                 | 639    | 22.4%   | 506          | 23.5%       | 1,145        | 22.9%   |

|   | Seventy-Five to Eighty-Four Years |         |        |         |        |         |  |
|---|-----------------------------------|---------|--------|---------|--------|---------|--|
| Leading Causes of Death                     | M                                 | ale     | Female |         | Total  |         |  |
|   | Number                            | Percent | Number | Percent | Number | Percent |  |
| Total Deaths, All Causes                    | 2,946                             |         | 2,878  |         | 5,824  |         |  |
| Diseases of the Heart                       | 693                               | 23.5%   | 593    | 20.6%   | 1,286  | 22.1%   |  |
| Malignant Neoplasms (Cancer)                | 666                               | 22.6%   | 552    | 19.2%   | 1,218  | 20.9%   |  |
| Chronic Lower Respiratory Disease           | 269                               | 9.1%    | 286    | 9.9%    | 555    | 9.5%    |  |
| Cerebrovascular Disease (Stroke)            | 127                               | 4.3%    | 198    | 6.9%    | 325    | 5.6%    |  |
| Dementia                                    | 118                               | 4.0%    | 162    | 5.6%    | 280    | 4.8%    |  |
| Alzheimer's Disease                         | 81                                | 2.7%    | 153    | 5.3%    | 234    | 4.0%    |  |
| Diabetes Mellitus                           | 112                               | 3.8%    | 106    | 3.7%    | 218    | 3.7%    |  |
| Accidents, All Forms                        | 98                                | 3.3%    | 73     | 2.5%    | 171    | 2.9%    |  |
| Nephritis, Nephrotic Syndrome and Nephrosis | 79                                | 2.7%    | 67     | 2.3%    | 146    | 2.5%    |  |
| Influenza and Pneumonia                     | 68                                | 2.3%    | 71     | 2.5%    | 139    | 2.4%    |  |
| All Other Causes (Residual)                 | 635                               | 21.6%   | 617    | 21.4%   | 1,252  | 21.5%   |  |

|   | Eighty-Five Years and Over |         |        |         |        |         |  |
|---|----------------------------|---------|--------|---------|--------|---------|--|
| Leading Causes of Death                     | Ma                         | ale     | Female |         | Total  |         |  |
|   | Number                     | Percent | Number | Percent | Number | Percent |  |
| Total Deaths, All Causes                    | 2,222                      |         | 3,833  |         | 6,055  |         |  |
| Diseases of the Heart                       | 653                        | 29.4%   | 1,029  | 26.8%   | 1,682  | 27.8%   |  |
| Malignant Neoplasms (Cancer)                | 303                        | 13.6%   | 372    | 9.7%    | 675    | 11.1%   |  |
| Dementia                                    | 141                        | 6.3%    | 421    | 11.0%   | 562    | 9.3%    |  |
| Alzheimer's Disease                         | 129                        | 5.8%    | 359    | 9.4%    | 488    | 8.1%    |  |
| Chronic Lower Respiratory Disease           | 135                        | 6.1%    | 221    | 5.8%    | 356    | 5.9%    |  |
| Cerebrovascular Disease (Stroke)            | 122                        | 5.5%    | 229    | 6.0%    | 351    | 5.8%    |  |
| Influenza and Pneumonia                     | 82                         | 3.7%    | 122    | 3.2%    | 204    | 3.4%    |  |
| Diabetes Mellitus                           | 89                         | 4.0%    | 102    | 2.7%    | 191    | 3.2%    |  |
| Accidents, All Forms                        | 63                         | 2.8%    | 122    | 3.2%    | 185    | 3.1%    |  |
| Nephritis, Nephrotic Syndrome and Nephrosis | 64                         | 2.9%    | 68     | 1.8%    | 132    | 2.2%    |  |
| All Other Causes (Residual)                 | 441                        | 19.8%   | 788    | 20.6%   | 1,229  | 20.3%   |  |

Note: Percentages in each category are calculated as a total for that gender.

West Virginia Bureau for Public Health



\*Using 2018 estimated Census data for WV: Males = 894,340; Females = 911,492

Types of Firearm Injury Deaths by Age Group and Gender West Virginia Residents, 2018

Table 22

|                                 |     |       |       | Ag    | e in Year | ´S    |       |       |     | Total |
|---------------------------------|-----|-------|-------|-------|-----------|-------|-------|-------|-----|-------|
|                                 | 0-9 | 10-14 | 15-19 | 20-24 | 25-34     | 35-44 | 45-54 | 55-64 | 65+ | TOLAI |
| Both Genders                    |     |       |       |       |           |       |       |       |     |       |
| Accidental                      | 0   | 0     | 0     | 2     | 2         | 0     | 0     | 1     | 2   | 7     |
| Intentional Self-Harm (Suicide) | 0   | 2     | 10    | 15    | 28        | 34    | 58    | 53    | 60  | 260   |
| Assault (Homicide)              | 1   | 0     | 1     | 6     | 25        | 17    | 10    | 3     | 5   | 68    |
| Legal Intervention              | 0   | 0     | 0     | 0     | 1         | 1     | 0     | 2     | 0   | 4     |
| Undetermined                    | 0   | 0     | 2     | 0     | 0         | 0     | 3     | 1     | 2   | 8     |
| Total                           | 1   | 2     | 13    | 23    | 56        | 52    | 71    | 60    | 69  | 347   |
| Male                            |     |       |       |       |           |       |       |       |     |       |
| Accidental                      | 0   | 0     | 0     | 2     | 1         | 0     | 0     | 1     | 2   | 6     |
| Intentional Self-Harm (Suicide) | 0   | 1     | 9     | 14    | 24        | 27    | 41    | 42    | 56  | 214   |
| Assault (Homicide)              | 0   | 0     | 1     | 4     | 20        | 14    | 5     | 3     | 4   | 51    |
| Legal Intervention              | 0   | 0     | 0     | 0     | 1         | 1     | 0     | 2     | 0   | 4     |
| Undetermined                    | 0   | 0     | 1     | 0     | 0         | 0     | 2     | 1     | 2   | 6     |
| Total                           | 0   | 1     | 11    | 20    | 46        | 42    | 48    | 49    | 64  | 281   |
| Female                          |     |       |       |       |           |       |       |       |     |       |
| Accidental                      | 0   | 0     | 0     | 0     | 1         | 0     | 0     | 0     | 0   | 1     |
| Intentional Self-Harm (Suicide) | 0   | 1     | 1     | 1     | 4         | 7     | 17    | 11    | 4   | 46    |
| Assault (Homicide)              | 1   | 0     | 0     | 2     | 5         | 3     | 5     | 0     | 1   | 17    |
| Legal Intervention              | 0   | 0     | 0     | 0     | 0         | 0     | 0     | 0     | 0   | 0     |
| Undetermined                    | 0   | 0     | 1     | 0     | 0         | 0     | 1     | 0     | 0   | 2     |
| Total                           | 1   | 1     | 2     | 3     | 10        | 10    | 23    | 11    | 5   | 66    |

West Virginia Bureau for Public Health

### Motor Vehicle Accident Injury Deaths Transportation Role of Decedent at the Time of Injury West Virginia Residents, 2018 Table 23

| Role of Decedent     | Male | Female | Total |
|----------------------|------|--------|-------|
| Driver/Operator      | 136  | 47     | 183   |
| Passenger            | 31   | 29     | 60    |
| Pedestrian           | 20   | 9      | 29    |
| Other Roles          | 2    | 0      | 2     |
| Unknown/Not Reported | 41   | 18     | 59    |
| Total                | 230  | 103    | 333   |

### Non-Transport Accidental Injury Deaths Place Where Injury Occurred West Virginia Residents, 2018 Table 24

| Place of Injury        | Male | Female | Total |
|------------------------|------|--------|-------|
| Home                   | 478  | 301    | 779   |
| Farm                   | 3    | 0      | 3     |
| Mine and Quarry        | 4    | 0      | 4     |
| Industrial Places      | 8    | 0      | 8     |
| Public Building        | 2    | 1      | 3     |
| Recreational Places    | 9    | 1      | 10    |
| Resident Institution   | 8    | 3      | 11    |
| Street and Highway     | 12   | 2      | 14    |
| Other Specified Places | 228  | 151    | 379   |
| Unspecified Places     | 85   | 54     | 139   |
| Total                  | 837  | 513    | 1,350 |

West Virginia Bureau for Public Health

| ICDA-10            | Cause of Dooth  | Number         | Do+      |
|--------------------|---|----------------|----------|
| Code               | Cause of Death  | of             | Rat      |
| Number             |   | Deaths         |          |
| 400-Z99*           | Total Deaths, All Causes  | 23,462         | 13.0     |
| \00-B99            | Certain Infectious and Parasitic Diseases   | 592            | 32.      |
| A00-A09            | Intestinal Infectious Diseases  | 71             | 3.9      |
| NO2                | Other Salmonella Infections   | 1              | 0.1      |
| .04                | Other Bacterial Intestinal Infections   | 51             | 2.8      |
| .09                | Diarrhea and Gastroenteritis of Presumed Infectious Origin  | 19             | 1.1      |
| 30-A49             | Other Bacterial Diseases  | 406            | 22.      |
| .31                | Infection due to Other Mycobacteria   | 3              | 0.2      |
| .32                | Listeriosis   | 2              | 0.1      |
| 40                 | Streptococcal Septicemia  | 3              | 0.3      |
| N41                | Other Septicemia  | 377            | 20.      |
| 48                 | Other Bacterial Diseases, Not Elsewhere Classified  | 4              | 0.       |
| 49                 | Bacterial Infection of Unspecified Site   | 17             | 0.9      |
| 75-A79             | Rickettsioses   | 1              | 0.:      |
| .77                | Spotted Fever   | 1              | 0.:      |
| .80-A89            | Viral Infections of the Central Nervous System  | 5              | 0.3      |
| \81                | Slow Virus Infections of Central Nervous System   | 5              | 0.3      |
| 190-A99            | Arthropod-Borne Viral Fevers and Viral Hemorrhagic Fevers   | 1              | 0.:      |
| .92                | Other Mosquito-Borne Viral Fevers   | 1              | 0.       |
| 00-B09             | Viral Infections Characterized by Skin and Mucous Membrane Lesions  | 3              | 0.       |
| 00                 | Herpesviral [Herpes Simplex] Infection  | 3              | 0        |
| 15-B19             | Viral Hepatitis   | 53             | 2.       |
| 315                | Acute Hepatitis a   | 15             | 0.       |
| 316                | Acute Hepatitis B   | 4              | 0.7      |
| 318                | Chronic Viral Hepatitis   | 31             | 1.       |
| 319                | Unspecified Viral Hepatitis   | 3              | 0.3      |
| 20-B24             | Human Immunodeficiency Virus [HIV] Disease  | 11             | 0.       |
| 320                | Human Immunodeficiency Virus [HIV] Disease Resulting in Infectious and Parasitic Diseases                                 | 5              | 0        |
| 321                | Human Immunodeficiency Virus [HIV] Disease Resulting in Malignant Neoplasms   | 1              | 0.       |
| 323                | Human Immunodeficiency Virus [HIV] Disease Resulting in Other Conditions  | 3              | 0.2      |
| 324                | Unspecified Human Immunodeficiency Virus [HIV] Disease  | 2              | 0.:      |
| 325-B34            | Other Viral Diseases  | 13             | 0.       |
| 325                | Cytomegaloviral Disease   | 1              | 0.1      |
| 327                | Infectious Mononucleosis  | 1              | 0.1      |
| 334                | Viral Infection of Unspecified Site   | 11             | 0.0      |
| 335-B49            | Mycoses   | 9              | 0        |
| 337                | Candidiasis   | 1              | 0.:      |
| 344                | Aspergillosis   | 2              | 0.:      |
| 349<br>350 BC4     | Unspecified Mycosis   | 6              | 0.3      |
| 350-B64            | Protozoal Diseases  | 1              | 0.:      |
| 359<br>300 B04     | Pneumocystisis  Saguelae of Infectious and Parasitic Diseases   | 1              | 0.:      |
| 890-B94<br>891     | Sequelae of Infectious and Parasitic Diseases   | 14             | 0.8      |
| 91<br>94           | Sequelae of Poliomyelitis Sequelae of Other and Unspecified Infectious and Parasitic Diseases                             | 13             | 0.       |
| 194<br>199         | Sequeiae of Other and Unspecified Infectious and Parasitic Diseases  Other Infectious Diseases                            | 4              | 0.       |
| 199<br>199         | Other and Unspecified Infectious Diseases   | 4              | 0        |
| :00-D48            | ·   |                | 265      |
| .00-D48<br>:00-С97 | Neoplasms  Malignant Neoplasms  | 4,794<br>4,676 | 258      |
| 00-097             |   | 4,676          | 0.       |
|                    | Malignant Neoplasm of Lip   |                |          |
| 01<br>02           | Malignant Neoplasm of Base of Tongue<br>Malignant Neoplasm of Other and Unspecified Parts of Tongue                       | 1 12           | 0.<br>0. |
| 05                 | Malignant Neoplasm of Other and Onspecified Parts of Tongue  Malignant Neoplasm of Palate                                 | 2              | 0.       |
| 06                 | Malignant Neoplasm of Other and Unspecified Parts of Mouth  | 21             | 1.       |
| 06<br>07           | Malignant Neoplasm of Other and Onspecified Parts of Mouth  Malignant Neoplasm of Parotid Gland                           | 21 2           | 0.       |
| :09                | Malignant Neoplasm of Parotic Gland  Malignant Neoplasm of Tonsil   | 10             | 0.       |
| :10                | Malignant Neoplasm of Tonsii  Malignant Neoplasm of Oropharynx  | 10             | 0.       |
|                    | Malignant Neoplasm of Oropharynx<br>Malignant Neoplasm of Nasopharynx   | 4              |          |
| 11                 |   | 1              | 0.       |
| 12                 | Malignant Neoplasm of Hyropharyny   |                | 0.       |
| C13<br>C14         | Malignant Neoplasm of Hypopharynx  Malignant Neoplasm of Other and III. Defined Sites in the Lip. Oral Cavity and Phanyny | 2 22           | 0.       |
| 144                | Malignant Neoplasm of Other and Ill-Defined Sites in the Lip, Oral Cavity and Pharynx                                     |                | 1.3      |

| ICDA-10        |   | Number      |             |
|----------------|---|-------------|-------------|
| Code           | Cause of Death  | of          | Rate        |
| Number         |   | Deaths      |             |
| C15-C26        | Malignant Neoplasms of Digestive Organs   | 1,146       | 63.5        |
| C15<br>C16     | Malignant Neoplasm of Esophagus<br>Malignant Neoplasm of Stomach  | 136<br>37   | 7.5<br>2.0  |
| C17            | Malignant Neoplasm of Small Intestine   | 6           | 0.3         |
| C18            | Malignant Neoplasm of Colon   | 366         | 20.3        |
| C19            | Malignant Neoplasm of Rectosigmoid Junction   | 19          | 1.1         |
| C20            | Malignant Neoplasm of Rectum  | 64          | 3.5         |
| C21            | Malignant Neoplasm of Anus and Anal Canal   | 6           | 0.3         |
| C22            | Malignant Neoplasm of Liver and Intrahepatic Bile Ducts   | 173         | 9.6         |
| C23            | Malignant Neoplasm of Gallbladder   | 17          | 0.9         |
| C24            | Malignant Neoplasm of Other and Unspecified Parts of the Biliary Tract  | 13          | 0.7         |
| C25            | Malignant Neoplasm of Pancreas  | 297         | 16.4        |
| C26<br>C30-C39 | Malignant Neoplasm of Other and Ill-Defined Digestive Organs Malignant Neoplasms of Respiratory and Intrathoracic Organs                | 12<br>1,415 | 0.7<br>78.4 |
| C30-C39        | Malignant Neoplasm of Nasal Cavity and Middle Ear   | 3           | 0.2         |
| C31            | Malignant Neoplasm of Accessory Sinuses   | 2           | 0.2         |
| C32            | Malignant Neoplasm of Larynx  | 46          | 2.5         |
| C34            | Malignant Neoplasm of Bronchus and Lung   | 1,360       | 75.3        |
| C37            | Malignant Neoplasm of Thymus  | 1           | 0.1         |
| C39            | Malignant Neoplasm of Other and III-Defined Sites in the Respiratory System and Intrathoracic Organs                                    | 3           | 0.2         |
| C40-C41        | Malignant Neoplasms of Bone and Articular Cartilage   | 12          | 0.7         |
| C41            | Malignant Neoplasm of Bone and Articular Cartilage of Other and Unspecified Sites   | 12          | 0.7         |
| C43-C44        | Melanoma and Other Malignant Neoplasms of Skin  | 113         | 6.3         |
| C43            | Malignant Neoplasm of Skin  | 79          | 4.4         |
| C44            | Other Malignant Neoplasms of Skin   | 34          | 1.9         |
| C45-C49<br>C45 | Malignant Neoplasms of Mesothelial and Soft Tissue  Mesothelioma  | 68<br>30    | 3.8<br>1.7  |
| C45            | Kaposi's Sarcoma  | 1           | 0.1         |
| C47            | Malignant Neoplasm of Peripheral Nerves and Autonomic Nervous System  | 1           | 0.1         |
| C48            | Malignant Neoplasm of Retroperitoneum and Peritoneum  | 5           | 0.3         |
| C49            | Malignant Neoplasm of Other Connective and Soft Tissue  | 31          | 1.7         |
| C50            | Malignant Neoplasm of Breast  | 302         | 16.7        |
| C50            | Malignant Neoplasm of Breast  | 302         | 16.7        |
| C51-C58        | Malignant Neoplasms of Female Genital Organs  | 224         | 12.4        |
| C51            | Malignant Neoplasm of Vulva   | 21          | 1.2         |
| C52            | Malignant Neoplasm of Vagina  | 2           | 0.1         |
| C53            | Malignant Neoplasm of Cervix Uteri  | 28          | 1.6         |
| C54<br>C55     | Malignant Neoplasm of Corpus Uteri<br>Malignant Neoplasm of Uterus, Part Unspecified  | 43<br>27    | 2.4<br>1.5  |
| C56            | Malignant Neoplasm of Ovary   | 94          | 5.2         |
| C57            | Malignant Neoplasm of Other and Unspecified Female Genital Organs   | 9           | 0.5         |
| C60-C63        | Malignant Neoplasms of Male Genital Organs  | 188         | 10.4        |
| C60            | Malignant Neoplasm of Penis   | 4           | 0.2         |
| C61            | Malignant Neoplasm of Prostate  | 179         | 9.9         |
| C62            | Malignant Neoplasm of Testis  | 5           | 0.3         |
| C64-C68        | Malignant Neoplasms of Urinary Tract  | 224         | 12.4        |
| C64            | Malignant Neoplasm of Kidney, Except Renal Pelvis   | 81          | 4.5         |
| C65            | Malignant Neoplasm of Renal Pelvis  | 1           | 0.1         |
| C66            | Malignant Neoplasm of Ureter  | 1           | 0.1         |
| C67            | Malignant Neoplasm of Bladder<br>Malignant Neoplasm of Other and Unspecified Urinary Organs   | 135         | 7.5         |
| C68<br>C69-C72 | Malignant Neoplasm of Other and Onspecified Orlnary Organs  Malignant Neoplasms of Eye, Brain and Other Parts of Central Nervous System | 6<br>115    | 0.3<br>6.4  |
| C69            | Malignant Neoplasm of Eye and Adnexa  | 4           | 0.4         |
| C71            | Malignant Neoplasm of Brain   | 110         | 6.1         |
| C72            | Malignant Neoplasm of Spinal Cord, Cranial Nerves and Other Parts of the Central Nervous System   | 1           | 0.1         |
| C73-C75        | Malignant Neoplasms of Other Endocrine Glands   | 16          | 0.9         |
| C73            | Malignant Neoplasm of Thyroid Gland   | 11          | 0.6         |
| C74            | Malignant Neoplasm of Adrenal Gland   | 5           | 0.3         |
| C76-C80        | Malignant Neoplasms of Ill-Defined, Secondary and Unspecified Sites   | 303         | 16.8        |
| C76            | Malignant Neoplasm of Other and III-Defined Sites   | 12          | 0.7         |

West Virginia Bureau for Public Health

| ICDA-10<br>Code | Cause of Death   | Number<br>of | Rate       |
|-----------------|--|--------------|------------|
| Number          |  | Deaths       |            |
| C77             | Secondary and Unspecified Malignant Neoplasm of Lymph Nodes  | 1            | 0.1        |
| C78             | Secondary and Malignant Neoplasm of Respiratory and Digestive Organs                               | 28           | 1.6        |
| C79             | Secondary Malignant Neoplasm of Other Sites  | 36           | 2.0        |
| C80             | Malignant Neoplasm without Specification of Site   | 226          | 12.5       |
| C81-C96         | Malignant Neoplasms of Lymphoid, Hematopoietic and Related Tissue                                  | 408          | 22.6       |
| C81             | Hodgkin's Disease  | 9            | 0.5        |
| C82             | Follocular [Nodular] Non-Hodgkin's Lymphoma  | 7            | 0.4        |
| C83             | Diffuse Non-Hodgkin's Lymphoma   | 21           | 1.2        |
| C84             | Peripheral and Cutaneous T-Cell Lymphoma   | 8            | 0.4        |
| C85             | Other and Unspecified Types of Non-Hodgkin's Lymphoma  | 104          | 5.8        |
| C88             | Malignant Immunoproliferative Diseases   | 3            | 0.2        |
| C90             | Multiple Myeloma and Malignant Plasma Cell Neoplasms   | 85           | 4.7        |
| C91             | Lymphoid Leukemia  | 36           | 2.0        |
| C92             | Myeloid Leukemia   | 98           | 5.4        |
| C93             | Monocytic Leukemia   | 2            | 0.1        |
| C95             | Leukemia of Unspecified Cell Type  | 35           | 1.9        |
| C97             | Malignant Neoplasm of Independent (Primary) Multiple Sites   | 52           | 2.9        |
| C97             | Malignant Neoplasm of Independent (Primary) Multiple Sites   | 52           | 2.9        |
| D00-D09         | In Situ Neoplasms  | 1            | 0.1        |
| D02             | Carcinoma in Situ of Middle Ear and Respiratory System   | 1            | 0.1        |
| D10-D36         | Benign Neoplasms   | 8            | 0.4        |
| D15             | Benign Neoplasm of Other and Unspecified Intrathoracic Organs                                      | 1            | 0.1        |
| D32             | Benign Neoplasm of Meninges  | 5            | 0.3        |
| D35             | Benign Neoplasm of Other and Unspecified Endocrine Gland   | 1            | 0.1        |
| D36             | Benign Neoplasm of Other and Unspecified Sites   | 1            | 0.1        |
| D37-D48         | Neoplasms of Uncertain or Unknown Behavior   | 109          | 6.0        |
| D37             | Neoplasm of Uncertain or Unknown Behavior of Oral Cavity and Digestive Organs                      | 5            | 0.3        |
| D38             | Neoplasm of Uncertain or Unknown Behavior of Middle Ear and Respiratory and Intrathoracic Organs   | 8            | 0.4        |
| D41             | Neoplasm of Uncertain or Unknown Behavior of Urinary Organs  | 5            | 0.3        |
| D42             | Neoplasm of Uncertain or Unknown Behavior of Meninges  | 1            | 0.1        |
| D43             | Neoplasm of Uncertain or Unknown Behavior of Brain and Central Nervous System                      | 12           | 0.7        |
| D44             | Neoplasm of Uncertain or Unknown Behavior of Endocrine Glands                                      | 4 2          | 0.2        |
| D45<br>D46      | Polycythemia Vera<br>Myelodysplastic Syndromes   | 44           | 0.1<br>2.4 |
| D46<br>D47      | Other Neoplasm of Uncertain or Unknown Behavior of Lymphoid, Hematopoietic and Related Tissue      | 13           | 0.7        |
| D47             | Neoplasm of Uncertain or Unknown Behavior of Other and Unspecified Sites                           | 15           | 0.7        |
| D50-D89         | Disease of the Blood and Blood-forming Organs and Certain Disorders Involving the Immune Mechanism | 93           | 5.1        |
| D50-D53         | Nutritional Anemias  | 2            | 0.1        |
| D50 D53         | Iron Deficiency Anemia   | 1            | 0.1        |
| D53             | Other Nutritional Anemias  | 1            | 0.1        |
| D55-D59         | Hemolytic Anemias  | 8            | 0.4        |
| D57             | Sickle-Cell Disorders  | 1            | 0.1        |
| D58             | Other Hereditary Hemolytic Anemias   | 3            | 0.2        |
| D59             | Acquired Hemolytic Anemia  | 4            | 0.2        |
| D60-D64         | Aplastic and Other Anemias   | 37           | 2.0        |
| D61             | Other Aplastic Anemias   | 7            | 0.4        |
| D62             | Acute Posthemorrhagic Anemia   | 7            | 0.4        |
| D64             | Other Anemias  | 23           | 1.3        |
| D65-D69         | Coagulation Defects, Purpura and Other Hemorrhagic Conditions                                      | 29           | 1.6        |
| D65             | Disseminated Intravascular Coagulation [Defibrination Syndrome]                                    | 13           | 0.7        |
| D68             | Other Coagulation Defects  | 7            | 0.4        |
| D69             | Purpura and Other Hemorrhagic Conditions   | 9            | 0.5        |
| D70-D77         | Other Diseases of Blood and Blood-forming Organs   | 9            | 0.5        |
| D70             | Agranulocytosis  | 2            | 0.1        |
| D72             | Other Disorders of White Blood Cells   | 3            | 0.2        |
| D75             | Other Diseases of Blood and-Blood forming Organs   | 1            | 0.1        |
| D76             | Certain Diseases Involving Lymphoreticular Tissue and Reticulohistiocytic System                   | 3            | 0.2        |
| D80-D89         | Certain Disorders Involving the Immune Mechanism   | 8            | 0.4        |
| D80             | Immunodeficiency with Predominantly Antibody Defects   | 1            | 0.1        |
| D86             | Sarcoidosis  | 6            | 0.3        |

| ICDA-10        |  | Number      |             |
|----------------|--|-------------|-------------|
| Code           | Cause of Death   | of          | Rate        |
|                | Cause of Death   |             | Nate        |
| Number         | Other Disorders have been been been as Machine Net Flourism Charles  | Deaths      | 0.1         |
| D89<br>E00-E90 | Other Disorders Involving the Immune Mechanism, Not Elsewhere Classified Endocrine, Nutritional and Metabolic Diseases | 1           | 0.1<br>78.7 |
| E00-E90        | Disorders of Thyroid Gland   | 1,421<br>30 | 1.7         |
| E03            | ,  | 25          | 1.7         |
| E05            | Other Hypothyroidism Thyrotoxicosis [Hyperthyroidism]  | 3           | 0.2         |
| E06            | Thyroiditis  | 1           | 0.2         |
| E07            | Other Disorders of Thyroid   | 1           | 0.1         |
| E10-E14        | Diabetes Mellitus  | 932         | 51.6        |
| E10            | Insulin-Dependent Diabetes Mellitus  | 43          | 2.4         |
| E11            | Non-Insulin-Dependent Diabetes Mellitus  | 385         | 21.3        |
| E14            | Unspecified Diabetes Mellitus  | 504         | 27.9        |
| E15-E16        | Other Disorders of Glucose Regulation and Pancreatic Internal Secretion  | 3           | 0.2         |
| E16            | Other Disorders of Pancreatic Internal Secretion   | 3           | 0.2         |
| E20-E35        | Disorders of Other Endocrine Glands  | 8           | 0.4         |
| E21            | Hypoparathyroidism and Other Disorders of Parathyroid Gland  | 2           | 0.1         |
| E23            | Hyperfunction and Other Disorders of Pituitary Gland   | 3           | 0.2         |
| E27            | Other Disorders of Adrenal Gland   | 3           | 0.2         |
| E40-E46        | Malnutrition   | 44          | 2.4         |
| E40            | Kwashiorkor  | 1           | 0.1         |
| E43            | Unspecified Severe Protein-Energy Malnutrition   | 21          | 1.2         |
| E44            | Protein-Energy Malnutrition of Moderate and Mild Degree  | 1           | 0.1         |
| E46            | Unspecified Protein-Energy Malnutrition  | 21          | 1.2         |
| E50-E64        | Other Nutritional Deficiencies   | 1           | 0.1         |
| E53            | Deficiency of Other B Group Vitamins   | 1           | 0.1         |
| E65-E68        | Obesity and Other Hyperalimentation  | 94          | 5.2         |
| E66            | Obesity  | 94          | 5.2         |
| E70-E90        | Metabolic Disorders  | 309         | 17.1        |
| E72            | Other Disorders of Amino-Acid Metabolism   | 2           | 0.1         |
| E74            | Other Disorders of Carbohydrate Metabolism   | 1           | 0.1         |
| E78            | Disorders of Lipoprotein Metabolism and Other Lipidemias   | 182         | 10.1        |
| E80            | Disorders of Porphyrin and Bilirubin Metabolism  | 1           | 0.1         |
| E83            | Disorders of Mineral Metabolism  | 4           | 0.2         |
| E84            | Cystic Fibrosis  | 3           | 0.2         |
| E85            | Amyloidosis  | 7           | 0.4<br>0.9  |
| E86<br>E87     | Volume Depletion Other Disorders of Fluid, Electrolyte and Acid-Base Balance   | 16<br>65    | 3.6         |
| E88            | Other Metabolic Disorders  | 28          | 1.6         |
| F00-F99        | Mental and Behavioral Disorders  | 1,109       | 61.4        |
| F00-F09        | Organic, Including Symptomatic, Mental Disorders   | 933         | 51.7        |
| F01            | Vascular Dementia  | 66          | 3.7         |
| F03            | Unspecified Dementia   | 854         | 47.3        |
| F05            | Delirium, Not Induced by Alcohol and Other Psychoactive Substances   | 6           | 0.3         |
| F06            | Other Mental Disorders due to Brain Damage and Dysfunction and to Physical Disease                                     | 6           | 0.3         |
| F07            | Personality and Behavioral Disorders due to Brain Disease, Damage and Dysfunction                                      | 1           | 0.1         |
| F10-F19        | Mental and Behavioral Disorders due to Psychoactive Substance Use  | 158         | 8.7         |
| F10            | Mental and Behavioral Disorders due to Use of Alcohol  | 89          | 4.9         |
| F11            | Mental and Behavioral Disorders due to Use of Opioids  | 1           | 0.1         |
| F17            | Mental and Behavioral Disorders due to Use of Tobacco  | 20          | 1.1         |
| F19            | Mental and Behavioral Disorders due to Multiple Drug Use and Use of Other Psychoactive Substances                      | 48          | 2.7         |
| F20-F29        | Schizophrenia, Schizotypal and Delusional Disorders  | 7           | 0.4         |
| F20            | Schizophrenia  | 4           | 0.2         |
| F22            | Persistent Delusional Disorders  | 1           | 0.1         |
| F25            | Schizoaffective Disorders  | 1           | 0.1         |
| F29            | Unspecified Nonorganic Psychosis   | 1           | 0.1         |
| F30-F39        | Mood [Affective] Disorders   | 3           | 0.2         |
| F32            | Depressive Episode   | 3           | 0.2         |
| F40-F48        | Neurotic, Stress-Related and Somatoform Disorders  | 1           | 0.1         |
| F41            | Other Anxiety Disorders  | 1           | 0.1         |
| F50-F59        | Behavioral Syndromes Associated with Physiological Disturbances and Physical Factors                                   | 1           | 0.1         |
| F54            | Psychological and Behavioral Factors Associated with Disorders or Diseases Classified Elsewhere                        | 1           | 0.1         |

| ICDA-10        |  | Number |            |
|----------------|--|--------|------------|
| Code           | Cause of Death   | of     | Rate       |
| Number         |  | Deaths |            |
| F70-F79        | Mental Retardation   | 1      | 0.1        |
| F79            | Unspecified Mental Retardation   | 1      | 0.1        |
| F80-F89        | Disorders of Psychological Development   | 3      | 0.2        |
| F81            | Specific Developmental Disorders of Scholastic Skills  | 1      | 0.1        |
| F84            | Pervasive Developmental Disorders  | 2      | 0.1        |
| F90-F99        | Behavioral and Emotional Disorders with Onset Usually Occurring in Childhood and Adolescence | 2      | 0.1        |
| F91            | Conduct Disorders  | 1      | 0.1        |
| F99            | Unspecified Mental Disorder  | 1      | 0.1        |
| F99            | Mental Disorder, Not Otherwise Specified   | 1      | 0.1        |
| G00-G99        | Diseases of the Nervous System   | 1,496  | 82.8       |
| G00-G09        | Inflammatory Diseases of the Central Nervous System  | 6      | 0.3        |
| G03            | Meningitis due to Other and Unspecified Causes   | 3      | 0.2        |
| G06            | Intracranial and Intraspinal Abscess and Granuloma   | 1      | 0.1        |
| G09            | Sequelae of Inflammatory Diseases of Central Nervous System                                  | 2      | 0.1        |
| G10-G14        | Systemic Atrophies Primarily Affecting the Central Nervous System                            | 63     | 3.5        |
| G10            | Huntington's Disease   | 11     | 0.6        |
| G12            | Spinal Muscular Atrophy and Related Syndromes  | 52     | 2.9        |
| G20-G26        | Extrapyramidal and Movement Disorders  | 238    | 13.2       |
| G20            | Parkinson's Disease  | 222    | 12.3       |
| G21            | Secondary Parkinsonism   | 4      | 0.2        |
| G23            | Other Degenerative Diseases of Basal Ganglia   | 11     | 0.6        |
| G25            | Other Extrapyramidal and Movement Disorders  | 1      | 0.1        |
| G30-G32        | Other Degenerative Diseases of the Nervous System  | 955    | 52.9       |
| G30            | Alzheimer's Disease  | 790    | 43.7       |
| G31            | Other Degenerative Diseases of Nervous System, Not Elsewhere Classified                      | 165    | 9.1        |
| G35-G37        | Demyelinating Diseases of the Central Nervous System   | 29     | 1.6        |
| G35            | Multiple Sclerosis   | 27     | 1.5        |
| G37            | Other Demyelinating  | 2      | 0.1        |
| G40-G47        | Episodic and Paroxysmal Disorders  | 30     | 1.7        |
| G40            | Epilepsy   | 14     | 0.8        |
| G41            | Status Epilepticus   | 11     | 0.6        |
| G45            | Transient Cerebral Ischemic Attacks and Related Syndromes                                    | 1      | 0.1        |
| G47            | Sleep Disorders  | 4      | 0.2        |
| G50-G59<br>G51 | Nerve, Nerve Root and Plexus Disorders   | 1<br>1 | 0.1<br>0.1 |
| G60-G64        | Facial Nerve Disorders   | 12     | 0.1        |
|                | Polyneuropathies and Other Disorders of the Peripheral Nervous System                        |        | _          |
| G60<br>G61     | Hereditary and Idiopathic Neuropathy Inflammatory Polyneuropathy                             | 1<br>9 | 0.1<br>0.5 |
| G62            | Other Polyneuropathies   | 2      | 0.5        |
| G70-G73        | Diseases of Myoneural Junction and Muscle  | 31     | 1.7        |
| G70-G73        | Myasthenia Gravis and Other Myoneural Disorders  | 13     | 0.7        |
| G71            | Primary Disorders of Muscles   | 14     | 0.8        |
| G71            | Other Myopathies   | 4      | 0.8        |
| G80-G83        | Cerebral Palsy and Other Paralytic Syndromes   | 42     | 2.3        |
| G80            | Infantile Cerebral Palsy   | 34     | 1.9        |
| G81            | Hemiplegia   | 1      | 0.1        |
| G82            | Paraplegia and Tetraplegia   | 6      | 0.3        |
| G83            | Other Paralytic Syndromes  | 1      | 0.1        |
| G90-G99        | Other Disorders of the Nervous System  | 89     | 4.9        |
| G90            | Disorders of Autonomic Nervous System  | 2      | 0.1        |
| G91            | Hydrocephalus  | 9      | 0.5        |
| G92            | Toxic Encephalopathy   | 2      | 0.1        |
| G93            | Other Disorders of Brain   | 76     | 4.2        |
| H60-H95        | Diseases of the Ear  | 1      | 0.1        |
| H65-H75        | Diseases of Middle Ear and Mastoid   | 1      | 0.1        |
| H66            | Suppurative and Unspecified Otitis Media   | 1      | 0.1        |
| 100-199        | Diseases of the Circulatory System   | 6,511  | 360.6      |
| 100-109, 111,  |  | 1      |            |
| 113, 120-151   | Diseases of the Heart  | 5,015  | 277.7      |
| 105-109        | Chronic Rheumatic Heart Diseases   | 15     | 0.8        |
| 105            | Rheumatic Mitral Valve Diseases  | 8      | 0.4        |

| ICDA 10         |   | Number       |            |
|-----------------|---|--------------|------------|
| ICDA-10<br>Code | Course of Dooth   | Number<br>Of | Doto       |
|                 | Cause of Death  |              | Rate       |
| Number          | Dhaumatic Triguraid Value Diseases  | Deaths       | 0.1        |
| 107<br>108      | Rheumatic Tricuspid Valve Diseases Multiple Valve Diseases  | 2 3          | 0.1<br>0.2 |
| 109             | Other Rheumatic Heart Diseases  | 2            | 0.2        |
| 110-115         | Hypertensive Diseases   | 567          | 31.4       |
| 110             | Essential (Primary) Hypertension  | 174          | 9.6        |
| 111             | Hypertensive Heart Disease  | 274          | 15.2       |
| 112             | Hypertensive Renal Disease  | 82           | 4.5        |
| I13             | Hypertensive Heart and Renal Disease  | 37           | 2.0        |
| 120-125         | Ischemic Heart Diseases   | 3,292        | 182.3      |
| 120             | Angina Pectoris   | 3            | 0.2        |
| 121             | Acute Myocardial Infarction   | 808          | 44.7       |
| 122             | Subsequent Myocardial Infarction  | 1            | 0.1        |
| 124             | Other Acute Ischemic Heart Diseases   | 29           | 1.6        |
| 125             | Chronic Ischemic Heart Disease  | 2,451        | 135.7      |
| 126-128         | Pulmonary Heart Disease and Diseases of Pulmonary Circulation   | 105          | 5.8        |
| 126             | Pulmonary Embolism  | 61           | 3.4        |
| 127             | Other Pulmonary Heart Diseases  | 44           | 2.4        |
| 130-152         | Other forms of Heart Diseases   | 1,292        | 71.5       |
| 131             | Other Diseases of Pericardium   | 9            | 0.5        |
| 133             | Acute and Subacute Endocarditis   | 18           | 1.0        |
| 134             | Nonrheumatic Mitral Valve Disorders   | 10           | 0.6        |
| 135             | Nonrheumatic Aortic Valve Disorders   | 79           | 4.4        |
| 138             | Endocarditis, Valve Unspecified   | 42           | 2.3        |
| 142             | Cardiomyopathy Atriguantriaular and Left Bundle Branch Black  | 156<br>6     | 8.6        |
| 144<br>145      | Atrioventricular and Left Bundle-Branch Block Other Conduction Disorders  | 13           | 0.3<br>0.7 |
| 145             | Cardiac Arrest  | 22           | 1.2        |
| 147             | Paroxysmal Tachycardia  | 7            | 0.4        |
| 147             | Atrial Fibrillation and Flutter   | 232          | 12.8       |
| 149             | Other Cardiac Arrhythmias   | 43           | 2.4        |
| 150             | Heart Failure   | 560          | 31.0       |
| 151             | Complications and Ill-Defined Descriptions of Heart Disease   | 95           | 5.3        |
| 160-169         | Cerebrovascular Diseases  | 989          | 54.8       |
| 160             | Subarachnoid Hemorrhage   | 41           | 2.3        |
| 161             | Intracerebral Hemorrhage  | 138          | 7.6        |
| 162             | Other Nontraumatic Intracranial Hemorrhage  | 48           | 2.7        |
| 163             | Cerebral Infarction   | 92           | 5.1        |
| 164             | Stroke, Not Specified as Hemorrhage or Infarction   | 517          | 28.6       |
| 167             | Other Cerebrovascular Diseases  | 58           | 3.2        |
| 169             | Sequelae of Cerebrovascular Disease   | 95           | 5.3        |
| 170-179         | Diseases of Arteries, Arterioles and Capillaries  | 213          | 11.8       |
| 170             | Atherosclerosis   | 61           | 3.4        |
| 171             | Aortic Aneurysm and Dissection  | 69           | 3.8        |
| 172             | Other Aneurysm  | 5            | 0.3        |
| 173             | Other Peripheral Vascular Diseases  | 61           | 3.4        |
| 174             | Arterial Embolism and Thrombosis  | 6            | 0.3        |
| 177             | Other Disorders of Arteries and Arterioles  | 11           | 0.6        |
| 180-189         | Diseases of Veins, Lymphatic Vessels and Lymph Nodes, Not Elsewhere Classified                                  | 35           | 1.9        |
| 180             | Phlebitis and Thrombophlebitis  | 26           | 1.4        |
| 182             | Other Venous Embolism and Thrombosis  | 3            | 0.2        |
| 185             | Esophageal Varices  | 4            | 0.2        |
| 187             | Other Disorders of Veins Other Noninfactive Disorders of Lymphatic Vessels and Lymph Nedes                      | 1            | 0.1        |
| 189             | Other Noninfective Disorders of Lymphatic Vessels and Lymph Nodes   | 1            | 0.1        |
| 195-199         | Other and Unspecified Disorders of the Circulatory System Other and Unspecified Disorders of Circulatory System | 3            | 0.2        |
| 199             | Other and Unspecified Disorders of Circulatory System   |              | 0.2        |
| J00-J99         | Diseases of the Respiratory System  Acute Upper Respiratory Infections  | 2,705<br>4   | 149.8      |
| J00-J06<br>J02  | Acute Opper Respiratory Infections  Acute Pharyngitis   | 1            | 0.2<br>0.1 |
| J06             | Acute Pharyights Acute Upper Respiratory Infections of Multiple and Unspecified Sites                           | 3            | 0.1        |
| J09-J18         | Influenza and Pneumonia   | 539          | 29.8       |
| 300 310         | Influenza due to Identified Influenza Virus   | 65           | 3.6        |

| ICDA-10        |   | Number  |            |
|----------------|---|---------|------------|
| Code           | Cause of Death  | of      | Rate       |
| Number         |   | Deaths  |            |
| J11            | Influenza, Virus Not Identified                                   | 53      | 2.9        |
| J12            | Viral Pneumonia, Not Elsewhere Classified                         | 3       | 0.2        |
| J13            | Pneumonia due to Streptococcus Pneumoniae                         | 3       | 0.2        |
| J15            | Bacterial Pneumonia, Not Elsewhere Classified                     | 28      | 1.6        |
| J18            | Pneumonia, Organism Unspecified                                   | 387     | 21.4       |
| J20-J22        | Other Acute Lower Respiratory Infections                          | 4       | 0.2        |
| J20            | Acute Bronchitis  | 2       | 0.1        |
| J21            | Acute Bronchiolitis   | 2       | 0.1        |
| J30-J39        | Other Diseases of Upper Respiratory Tract                         | 2       | 0.1        |
| J38            | Diseases of Vocal Cords and Larynx, Not Elsewhere Classified      | 1       | 0.1        |
| J39            | Other Diseases of Upper Respiratory Tract                         | 1       | 0.1        |
| J40-J47        | Chronic Lower Respiratory Diseases                                | 1,723   | 95.4       |
| J40            | Bronchitis, Not Specified as Acute or Chronic                     | 3       | 0.2        |
| J42            | Unspecified Chronic Bronchitis                                    | 2       | 0.1        |
| J43            | Emphysema   | 68      | 3.8        |
| J44            | Other Chronic Obstructive Pulmonary Disease                       | 1,623   | 89.9       |
| J45            | Asthma  | 19      | 1.1        |
| J47            | Bronchiectasis  | 8       | 0.4        |
| J60-J70        | Lung Diseases due to External Agents                              | 161     | 8.9        |
| J60            | Coalworker's Pneumoconiosis                                       | 23      | 1.3        |
| J61            | Pneumoconiosis due to Asbestos and Other Mineral Fibers           | 7       | 0.4        |
| J62            | Pneumoconiosis due to Dust Containing Silica                      | 1       | 0.1        |
| J64            | Unspecified Pneumoconiosis  | 6       | 0.3        |
| J69            | Pneumonitis due to Solids and Liquids                             | 124     | 6.9        |
| J80-J84        | Other Respiratory Diseases Principally Affecting the Interstitium | 158     | 8.7        |
| J80            | Adult Respiratory Distress Syndrome                               | 12      | 0.7        |
| J81            | Pulmonary Edema   | 8       | 0.4        |
| J84            | Other Interstitial Pulmonary Diseases                             | 138     | 7.6        |
| J85-J86<br>J85 | Suppurative and Necrotic Conditions of Lower Respiratory Tract    | 5<br>2  | 0.3<br>0.1 |
|                | Abscess of Lung and Mediastinum Pyothorax                         |         |            |
| J86<br>J90-J94 | Other Diseases of Pleura  | 3<br>10 | 0.2<br>0.6 |
| J90-J94<br>J90 | Pleural Effusion, Not Elsewhere Classified                        | 7       | 0.6        |
| J93            | Pneumothorax  | 2       | 0.4        |
| J94            | Other Pleural Conditions  | 1       | 0.1        |
| J95-J99        | Other Diseases of the Respiratory System                          | 99      | 5.5        |
| J96            | Respiratory Failure, Not Elsewhere Classified                     | 65      | 3.6        |
| J98            | Other Respiratory Disorders                                       | 34      | 1.9        |
| K00-K93        | Diseases of the Digestive System                                  | 979     | 54.2       |
| K00-K14        | Diseases of Oral Cavity, Salivary Glands and Jaws                 | 3       | 0.2        |
| K05            | Gingivitis and Periodontal Diseases                               | 1       | 0.1        |
| K11            | Diseases of Salivary Glands                                       | 2       | 0.1        |
| K20-K31        | Diseases of Esophagus, Stomach and Duodenum                       | 47      | 2.6        |
| K20            | Esophagitis   | 2       | 0.1        |
| K21            | Gastro-esophageal Reflux Disease                                  | 6       | 0.3        |
| K22            | Other Diseases of Esophagus                                       | 11      | 0.6        |
| K25            | Gastric Ulcer   | 7       | 0.4        |
| K26            | Duodenal Ulcer  | 9       | 0.5        |
| K27            | Peptic Ulcer, Site Unspecified                                    | 3       | 0.2        |
| K31            | Other Diseases of Stomach and Duodenum                            | 9       | 0.5        |
| K35-K38        | Diseases of Appendix  | 3       | 0.2        |
| K35            | Acute Appendicitis  | 3       | 0.2        |
| K40-K46        | Hernia  | 14      | 0.8        |
| K42            | Umbilical Hernia  | 1       | 0.1        |
| K43            | Ventral Hernia  | 5       | 0.3        |
| K44            | Diaphragmatic Hernia  | 5       | 0.3        |
| K46            | Unspecified Abdominal Hernia                                      | 3       | 0.2        |
| K50-K52        | Noninfective Enteritis and Colitis                                | 10      | 0.6        |
| K50            | Crohn's Disease [Regional Enteritis]                              | 6       | 0.3        |
| K51            | Ulcerative Colitis  | 3       | 0.2        |

| ICDA-10             | Course of Double  | Number   | D-t-       |
|---------------------|---|----------|------------|
| Code                | Cause of Death  | of       | Rate       |
| Number              |   | Deaths   |            |
| K52                 | Other Noninfective Gastroenteritis and Colitis  | 1        | 0.1        |
| K55-K63             | Other Diseases of Intestines  | 185      | 10.2       |
| K55                 | Vascular Disorders of Intestine Paralytic Ileus and Intestinal Obstruction without Hernia | 62<br>56 | 3.4        |
| K56                 | Diverticular Disease of Intestine   | 22       | 3.1<br>1.2 |
| K57<br>K59          | Other Functional Intestinal Disorders   | 3        | 0.2        |
| K62                 | Other Pulicular intestinal Disorders  Other Diseases of Anus and Rectum                   | 5        | 0.2        |
| K63                 | Other Diseases of Artistant Rectain   | 37       | 2.0        |
| K65-K67             | Diseases of Peritoneum  | 12       | 0.7        |
| K65-K07             | Peritonitis   | 6        | 0.7        |
| K66                 | Other Disorders of Peritoneum   | 6        | 0.3        |
| K70-K77             | Diseases of Liver   | 510      | 28.2       |
| K70                 | Alcoholic Liver Disease   | 140      | 7.8        |
| K72                 | Hepatic Failure, Not Elsewhere Classified   | 50       | 2.8        |
| K72                 | Chronic Hepatitis, Not Elsewhere Classified   | 2        | 0.1        |
| K74                 | Fibrosis and Cirrhosis of Liver   | 210      | 11.6       |
| K75                 | Other Inflammatory Liver Diseases   | 4        | 0.2        |
| K76                 | Other Diseases of Liver   | 104      | 5.8        |
| K80-K87             | Disorders of Gallbladder, Biliary Tract and Pancreas                                      | 96       | 5.3        |
| K80                 | Cholelithiasis  | 10       | 0.6        |
| K81                 | Cholecystitis   | 26       | 1.4        |
| K82                 | Other Diseases of Gallbladder   | 5        | 0.3        |
| K83                 | Other Diseases of Biliary Tract   | 12       | 0.7        |
| K85                 | Acute Pancreatitis  | 33       | 1.8        |
| K86                 | Other Diseases of Pancreas  | 10       | 0.6        |
| K90-K93             | Other Diseases of the Digestive System  | 99       | 5.5        |
| K90                 | Intestinal Malabsorption  | 3        | 0.2        |
| K92                 | Other Diseases of Digestive System  | 96       | 5.3        |
| L00-L99             | Diseases of the Skin and Subcutaneous Tissue  | 51       | 2.8        |
| L00-L08             | Infections of the Skin and Subcutaneous Tissue  | 24       | 1.3        |
| L02                 | Cutaneous Abscess, Furuncle and Carbuncle   | 5        | 0.3        |
| L03                 | Cellulitis  | 13       | 0.7        |
| L08                 | Other Local Infections of Skin and Subcutaneous Tissue                                    | 6        | 0.3        |
| L10-L14             | Bullous Disorders   | 2        | 0.1        |
| L10                 | Pemphigus   | 1        | 0.1        |
| L12                 | Pemphigoid  | 1        | 0.1        |
| L20-L30             | Dermatitis and Eczema   | 1        | 0.1        |
| L21                 | Seborrhoeic Dermatitis  | 1        | 0.1        |
| L40-L45             | Papulosquamous Disorders  | 1        | 0.1        |
| L40                 | Psoriasis   | 1        | 0.1        |
| L50-L54             | Urticaria and Erythema  | 1        | 0.1        |
| L53                 | Other Erythematous Conditions   | 1        | 0.1        |
| L80-L99             | Other Disorders of the Skin and Subcutaneous Tissue                                       | 22       | 1.2        |
| L88                 | Pyoderma Gangrenosum  | 1        | 0.1        |
| L89                 | Decubitus Ulcer   | 14       | 0.8        |
| L93                 | Lupus Erythematosus   | 2        | 0.1        |
| L98                 | Other Disorders of Skin and Subcutaneous Tissue, Not Elsewhere Classified                 | 5        | 0.3        |
| M00-M99             | Diseases of the Musculoskeletal System and Connective Tissue                              | 110      | 6.1        |
| M00-M25             | Arthropathies   | 29       | 1.6        |
| M00-M03             | Infectious Arthropathies  | 3        | 0.2        |
| M00                 | Pyogenic Arthritis  |          | 0.2        |
| M05-M14             | Inflammatory Polyarthropathies  | 22       | 1.2        |
| M05                 | Seropositive Rheumatoid Arthritis Other Rheumatoid Arthritis                              | 1<br>20  | 0.1        |
| M06                 |   |          | 1.1        |
| M10                 | Gout  | 1 4      | 0.1        |
| M15-M19             | Arthrosis   | 1        | 0.2        |
| M15<br>M19          | Polyarthrosis<br>Other Arthrosis  | 3        | 0.1<br>0.2 |
| M30-M36             | Systemic Connective Tissue Disorders  | 22       | 1.2        |
| M31                 | Other Necrotizing Vasculopathies  | 6        | 0.3        |
| West Virginia Rurea |   |          | 0.3        |

West Virginia Bureau for Public Health

| ICDA-10    |   | Number    |             |
|------------|---|-----------|-------------|
| Code       | Cause of Death  | of        | Rate        |
| Number     |   | Deaths    |             |
| M32        | Systemic Lupus Erythematosus  | 7         | 0.4         |
| M33        | Dermatopolymyositis   | 2         | 0.1         |
| M34        | Systemic Sclerosis  | 4         | 0.2         |
| M35        | Other Systemic Involvement of Connective Tissue                         | 3         | 0.2         |
| M40-M54    | Dorsopathies  | 12        | 0.7         |
| M40-M43    | Deforming Dorsopathies  | 2         | 0.1         |
| M40        | Kyphosis and Lordosis   | 2         | 0.1         |
| M45-M49    | Spondylopathies   | 8         | 0.4         |
| M45        | Ankylosing Spondylitis  | 1         | 0.1         |
| M46        | Other Inflammatory Spondylopathies                                      | 3         | 0.2         |
| M47        | Spondylosis   | 1         | 0.1         |
| M48        | Other Spondylopathies   | 3         | 0.2         |
| M50-M54    | Other Dorsopathies  | 2         | 0.1         |
| M54        | Dorsalgia   | 2         | 0.1         |
| M60-M79    | Soft Tissue Disorders   | 16        | 0.9         |
| M60-M63    | Disorders of Muscles  | 7         | 0.4         |
| M60<br>M62 | Myositis<br>Other Disorders of Muscle                                   | 1<br>6    | 0.1<br>0.3  |
| M65-M68    | Disorders of Synovium and Tendon  | 1         | 0.3         |
| M65        | Synovitis and Tenosynovitis   | 1         | 0.1         |
| M70-M79    | Other Soft Tissue Disorders   | 8         | 0.1         |
| M72        | Fibroblastic Disorders  | 8         | 0.4         |
| M80-M94    | Osteopathies and Chondropathies   | 31        | 1.7         |
| M80-M85    | Disorders of Bone Density and Structure                                 | 8         | 0.4         |
| M80        | Osteoporosis with Pathological Fracture                                 | 6         | 0.3         |
| M81        | Osteoporosis without Pathological Fracture                              | 2         | 0.1         |
| M86-M90    | Other Osteopathies  | 23        | 1.3         |
| M86        | Osteomyelitis   | 21        | 1.2         |
| M88        | Paget's Disease of Bone [Osteitis Deformans]                            | 1         | 0.1         |
| M89        | Other Disorders of Bone   | 1         | 0.1         |
| N00-N99    | Diseases of the Genitourinary System                                    | 709       | 39.3        |
| N00-N08    | Glomerular Diseases   | 7         | 0.4         |
| N00        | Acute Nephritic Syndrome  | 5         | 0.3         |
| N04        | Nephrotic Syndrome  | 1         | 0.1         |
| N05        | Unspecified Nephritic Syndrome  | 1         | 0.1         |
| N10-N16    | Renal Tubulo-Interstitial Diseases                                      | 9         | 0.5         |
| N11        | Chronic Tubulo-Interstitial Nephritis                                   | 1         | 0.1         |
| N12        | Tubulo-Interstitial Nephritis, Not Specified as Acute or Chronic        | 3         | 0.2         |
| N13        | Obstructive and Reflux Uropathy   | 5         | 0.3         |
| N17-N19    | Renal Failure   | 483       | 26.7        |
| N17<br>N18 | Acute Renal Failure<br>Chronic Renal Failure                            | 80<br>308 | 4.4<br>17.1 |
| N19        | Unspecified Renal Failure   | 95        | 5.3         |
| N20-N23    | Urolithiasis  | 3         | 0.2         |
| N20-N23    | Calculus of Kidney and Ureter   | 3         | 0.2         |
| N25-N29    | Other Disorders of Kidney and Ureter                                    | 59        | 3.3         |
| N25        | Disorders Resulting from Impaired Renal Tubular Function                | 1         | 0.1         |
| N28        | Other Disorders of Kidney and Ureter, Not Elsewhere Classified          | 58        | 3.2         |
| N30-N39    | Other Diseases of the Urinary System                                    | 134       | 7.4         |
| N30        | Cystitis  | 2         | 0.1         |
| N31        | Neuromuscular Dysfunction of Bladder, Not Elsewhere Classified          | 2         | 0.1         |
| N32        | Other Disorders of Bladder  | 2         | 0.1         |
| N39        | Other Disorders of Urinary System                                       | 128       | 7.1         |
| N40-N51    | Diseases of Male Genital Organs   | 3         | 0.2         |
| N40        | Hyperplasia of Prostate   | 1         | 0.1         |
| N48        | Other Disorders of Penis  | 1         | 0.1         |
| N49        | Inflammatory Disorders of Male Genital Organs, Not Elsewhere Classified | 1         | 0.1         |
| N60-N64    | Disorders of Breast   | 1         | 0.1         |
| N61        | Inflammatory Disorders of Breast  | 1         | 0.1         |

| ICDA-10        |  | Number |            |
|----------------|--|--------|------------|
| Code           | Cause of Death   | of     | Rate       |
| Number         |  | Deaths |            |
| N80-N98        | Noninflammatory Disorders of Female Genital Tract  | 10     | 0.6        |
| N82            | Fistula Involving Female Genital Tract   | 2      | 0.1        |
| N83            | Noninflammatory Disorders of Ovary, Fallopian Tube and Broad Ligament  | 3      | 0.2        |
| N85            | Other Noninflammatory Disorders of Uterus, Except Cervix   | 2      | 0.1        |
| N93            | Other Abnormal Uterine and Vaginal Bleeding  | 3      | 0.2        |
| 000-099**      | Pregnancy, Childbirth and the Puerperium   | 9      | 49.3       |
| 010-016        | Edema, Proteinuria and Hypertensive Disorders in Pregnancy, Childbirth and the Puerperium                        | 1      | 5.5        |
| 010            | Pre-existing Hypertension Complicating Pregnancy, Childbirth and the Puerperium                                  | 1      | 5.5        |
| 020-029        | Other Maternal Disorders Predominately Related to Pregnancy  | 1      | 5.5        |
| 026            | Maternal Care for Other Conditions Predominantly Related to Pregnancy  | 1      | 5.5        |
| 030-048        | Maternal Care Related to the Fetus and Amniotic Cavity and Possible Delivery Problems                            | 1      | 5.5        |
| O36            | Maternal Care for Known or Suspected Fetal Problems  | 1      | 5.5        |
| 095-099        | Other Obstetric Conditions, Not Elsewhere Classified   | 6      | 32.9       |
| O96            | Death from Any Obstetric Cause Occurring More Than 42 Days But Less Than One Year After Delivery                 | 4      | 21.9       |
| O99            | Other Maternal Diseases Classifiable Elsewhere but Complicating Pregnancy, Childbirth and the Puerperium         | 2      | 11.0       |
| P00-P96        | Certain Conditions Originating in the Perinatal Period   | 48     | 2.7        |
| P00-P04        | Fetus and Newborn Affected by Maternal Factors and by Complications of Pregnancy, Labor and Delivery             | 15     | 0.8        |
| P00            | Fetus and Newborn Affected by Maternal Conditions That May Be Unrelated to Present Pregnancy                     | 2      | 0.1        |
| P01            | Fetus and Newborn Affected by Maternal Complications of Pregnancy  | 5      | 0.3        |
| P02            | Fetus and Newborn Affected by Complications of Placenta, Cord and Membranes                                      | 3      | 0.2        |
| P03            | Fetus and Newborn Affected by Other Complications of Labor and Delivery  | 3      | 0.2        |
| P04            | Fetus and Newborn Affected by Noxious Influences Transmitted Via Placenta or Breast Milk                         | 2      | 0.1        |
| P05-P08        | Disorders Related to Length of Gestation and Fetal Growth  | 13     | 0.7        |
| P07            | Disorders Related to Short Gestation and Low Birthweight, Not Elsewhere Classified                               | 13     | 0.7        |
| P20-P29        | Respiratory and Cardiovascular Disorders Specific to the Perinatal Period  | 7      | 0.4        |
| P21            | Birth Asphyxia   | 1      | 0.1        |
| P22            | Respiratory Distress of Newborn  | 4      | 0.2        |
| P23            | Congenital Pneumonia   | 1      | 0.1        |
| P29            | Cardiovascular Disorders Originating in the Perinatal Period   | 1      | 0.1        |
| P35-P39        | Infections Specific to the Perinatal Period  | 5      | 0.3        |
| P35            | Congenital Viral Diseases  | 2      | 0.1        |
| P36            | Bacterial Sepsis of Newborn  | 3      | 0.2        |
| P50-P61        | Hemorrhagic and Hematological Disorders of Fetus and Newborn   | 5      | 0.3        |
| P52            | Intracranial Nontraumatic Hemorrhage of Fetus and Newborn  | 3      | 0.2        |
| P60            | Disseminated Intravascular Coagulation of Fetus and Newborn  | 1      | 0.1        |
| P61            | Other Perinatal Hematological Disorders  | 1      | 0.1        |
| P75-P78        | Digestive System Disorders of Fetus and Newborn  | 2      | 0.1        |
| P77            | Necrotizing Enterocolitis of Fetus and Newborn   | 2      | 0.1        |
| P80-P83        | Conditions Involving the Integument and Temperature Regulation of Fetus and Newborn                              | 1      | 0.1        |
| P83            | Other Conditions of Integument Specific to Fetus and Newborn   | 1      | 0.1        |
| Q00-Q99        | Congenital Malformations, Deformations and Chromosomal Abnormalities   | 67     | 3.7        |
| Q00-Q07        | Congenital Malformations of the Nervous System   | 8<br>2 | 0.4        |
| Q00            | Anencephaly and Similar Malformations  | 1      | 0.1<br>0.1 |
| Q01<br>Q03     | Encephalocele  Congonital Hydrocophalus  | 3      | 0.1        |
| Q04            | Congenital Hydrocephalus Other Congenital Malformations of Brain   | 1      | 0.2        |
| Q04<br>Q05     | Spina Bifida   | 1      | 0.1        |
| Q20-Q28        | Congenital Malformations of the Circulatory System   | 16     | 0.1        |
| Q20-Q28<br>Q20 | Congenital Malformations of the Circulatory System  Congenital Malformations of Cardiac Chambers and Connections | 2      | 0.3        |
| Q21            | Congenital Malformations of Cardiac Chambers and Connections  Congenital Malformations of Cardiac Septa          | 2      | 0.1        |
| Q21<br>Q22     | Congenital Malformations of Cardiac Septa  Congenital Malformations of Pulmonary and Tricuspid Valves            | 2      | 0.1        |
| Q22<br>Q23     | Congenital Malformations of Aortic and Mitral Valves  Congenital Malformations of Aortic and Mitral Valves       | 3      | 0.1        |
| Q24            | Other Congenital Malformations of the Heart  | 5      | 0.3        |
| Q24<br>Q26     | Congenital Malformations of Great Veins  | 1      | 0.3        |
| Q26<br>Q27     | Other Congenital Malformations of Peripheral Vascular System   | 1      | 0.1        |
| Q30-Q34        | Congenital Malformations of the Respiratory System   | 2      | 0.1        |
| Q33            | Congenital Malformations of the Respiratory System  Congenital Malformations of Lung                             | 2      | 0.1        |
| Q38-Q45        | Other Congenital Malformations of the Digestive System   | 2      | 0.1        |
| Q39            | Congenital Malformations of the Digestive System   | 1      | 0.1        |
| Q43            | Other Congenital Malformations of Intestine  | 1      | 0.1        |
|                | th rates are calculated per 100.000 live births.   |        |            |

<sup>\*\*</sup>Maternal death rates are calculated per 100,000 live births.

West Virginia Bureau for Public Health
Health Statistics Center, Vital Statistics System, 2022

| ICDA-10        |   | Number  |            |
|----------------|---|---------|------------|
| Code           | Cause of Death  | of      | Rate       |
| Number         |   | Deaths  |            |
| Q60-Q64        | Congenital Malformations of the Urinary System  | 5       | 0.3        |
| Q60            | Renal Agenesis and Other Reduction Defects of Kidney  | 1       | 0.1        |
| Q61            | Cystic Kidney Disease   | 4       | 0.2        |
| Q65-Q79        | Congenital Malformations and Deformations of the Musculoskeletal System   | 5       | 0.3        |
| Q77            | Osteochondrodysplasia with Defects of Growth of Tubular Bones and Spine   | 3       | 0.2        |
| Q79            | Congenital Malformations of Musculoskeletal System, Not Elsewhere Classified  | 2<br>10 | 0.1<br>0.6 |
| Q80-Q89<br>Q87 | Other Congenital Malformations Other Specified Congenital Malformation Syndromes Affecting Multiple Systems                                 | 5       | 0.8        |
| Q89            | Other Congenital Malformations, Not Elsewhere Classified  | 5       | 0.3        |
| Q90-Q99        | Chromosomal Abnormalities, Not Elsewhere Classified   | 19      | 1.1        |
| Q90            | Down's Syndrome   | 13      | 0.7        |
| Q91            | Edwards' Syndrome and Patau's Syndrome  | 4       | 0.2        |
| Q92            | Other Trisomies and Partial Trisomies of the Autosomes, Not Elsewhere Classified  | 1       | 0.1        |
| Q93            | Monosomies and Deletions from the Autosomes, Not Elsewhere Classified   | 1       | 0.1        |
| R00-R99        | Symptoms, Signs and Abnormal Clinical and Laboratory Findings, Not Elsewhere Classified   | 455     | 25.2       |
| R00-R09        | Symptoms and Signs Involving the Circulatory and Respiratory Systems  | 8       | 0.4        |
| R00            | Abnormalities of Heart Beat   | 1       | 0.1        |
| R04            | Hemorrhage from Respiratory Passages  | 1       | 0.1        |
| R06            | Abnormalities of Breathing  | 2       | 0.1        |
| R09<br>R10-R19 | Other Symptoms and Signs Involving the Circulatory and Respiratory Systems Symptoms and Signs Involving the Digestive System and Abdomen    | 4<br>3  | 0.2<br>0.2 |
| R13            | Dysphagia   | 1       | 0.2        |
| R19            | Other Symptoms and Signs Involving the Digestive System and Abdomen   | 2       | 0.1        |
| R50-R69        | General Symptoms and Signs  | 123     | 6.8        |
| R53            | Malaise and Fatigue   | 2       | 0.1        |
| R54            | Senility  | 48      | 2.7        |
| R56            | Convulsions, Not Elsewhere Classified   | 2       | 0.1        |
| R57            | Shock, Not Elsewhere Classified   | 13      | 0.7        |
| R58            | Hemorrhage, Not Elsewhere Classified  | 8       | 0.4        |
| R62            | Lack of Expected Normal Physiological Development   | 43      | 2.4        |
| R64            | Cachexia  | 1       | 0.1        |
| R68<br>R90-R94 | Other General Symptoms and Signs Abnormal Findings on Diagnostic Imaging and in Function Studies, without Diagnosis                         | 6<br>4  | 0.3<br>0.2 |
| R91            | Abnormal Findings on Diagnostic Imaging of Lung  Abnormal Findings on Diagnostic Imaging of Lung  | 4       | 0.2        |
| R95-R99        | III-Defined and Unknown Causes of Mortality   | 317     | 17.6       |
| R95            | Sudden Infant Death Syndrome  | 6       | 0.3        |
| R96            | Other Sudden Death, Ćause Unknown   | 2       | 0.1        |
| R99            | Other III-Defined and Unspecified Causes of Mortality   | 309     | 17.1       |
| V01-Y98        | External Causes of Morbidity and Mortality  | 2,312   | 128.0      |
| V01-V99        | Transport Accidents   | 344     | 19.0       |
| V01-V09        | Pedestrian Injured in Transport Accident  | 33      | 1.8        |
| V03            | Pedestrian Injured in Collision with Car, Pickup Truck or Van   | 7       | 0.4        |
| V04<br>V05     | Pedestrian Injured in Collision with Heavy Transport Vehicle or Bus   | 1<br>3  | 0.1<br>0.2 |
| V09            | Pedestrian Injured in Collision with Railway Train or Railway Vehicle<br>Pedestrian Injured in Other and Unspecified Transport Accidents    | 22      | 1.2        |
| V10-V19        | Pedal Cyclist Injured in Transport Accident   | 7       | 0.4        |
| V13            | Pedal Cyclist Injured in Collision with Car, Pickup Truck or Van  | 4       | 0.2        |
| V19            | Pedal Cyclist Injured in Other and Unspecified Transport Accidents  | 3       | 0.2        |
| V20-V29        | Motorcycle Rider Injured in Transport Accident  | 35      | 1.9        |
| V23            | Motorcycle Rider Injured in Collision with Car, Pickup Truck or Van   | 11      | 0.6        |
| V24            | Motorcycle Rider Injured in Collision with Heavy Transport Vehicle or Bus   | 1       | 0.1        |
| V27            | Motorcycle Rider Injured in Collision with Fixed or Stationary Object   | 8       | 0.4        |
| V28            | Motorcycle Rider Injured in Noncollision Transport Accident   | 1       | 0.1        |
| V29<br>V30-V39 | Motorcycle Rider Injured in Other and Unspecified Transport Accidents Occupant of Three-Wheeled Motor Vehicle Injured in Transport Accident | 14<br>1 | 0.8<br>0.1 |
| V30-V39<br>V38 | Occupant of Three-Wheeled Motor Vehicle Injured in Noncollision Transport Accident  | 1       | 0.1        |
| V40-V49        | Car Occupant Injured in Transport Accident  | 25      | 1.4        |
| V43            | Car Occupant Injured in Collision with Car, Pickup Truck or Van   | 8       | 0.4        |
| V44            | Car Occupant Injured in Collision with Heavy Transport Vehicle or Bus   | 3       | 0.2        |
| V47            | Car Occupant Injured in Collision with Fixed or Stationary Object   | 7       | 0.4        |

| ICDA-10        |  | Number  |            |
|----------------|--|---------|------------|
| Code           | Cause of Death   | of      | Rate       |
|                | Cause of Death   |         | Nate       |
| Number         | Con Comment to Supply String Transport Assistant   | Deaths  | 0.1        |
| V48<br>V49     | Car Occupant Injured in Noncollision Transport Accident<br>Car Occupant Injured in Other and Unspecified Transport Accidents | 2<br>5  | 0.1<br>0.3 |
| V50-V59        | Occupant of Pickup or Van Injured in Transport Accident  | 18      | 1.0        |
| V50-V59<br>V53 | Occupant of Pickup or Van Injured in Collision with Car, Pickup Truck or Van   | 3       | 0.2        |
| V54            | Occupant of Pickup or Van Injured in Collision with Heavy Transport Vehicle or Bus   | 3       | 0.2        |
| V57            | Occupant of Pickup or Van Injured in Collision with Fixed or Stationary Object   | 7       | 0.2        |
| V58            | Occupant of Pickup or Van Injured in Noncollision Transport Accident   | 5       | 0.3        |
| V60-V69        | Occupant of Heavy Transport Vehicle Injured in Transport Accident  | 6       | 0.3        |
| V67            | Occupant of Heavy Transport Vehicle Injured in Collision with Fixed or Stationary Object                                     | 2       | 0.1        |
| V68            | Occupant of Heavy Transport Vehicle Injured in Noncollision Transport Accident   | 3       | 0.2        |
| V69            | Occupant of Heavy Transport Vehicle Injured in Other and Unspecified Transport Accidents                                     | 1       | 0.1        |
| V80-V89        | Other Land Transport Accidents   | 213     | 11.8       |
| V80            | Animal Rider or Occupant of Animal-Drawn Vehicle Injured in Transport Accident   | 1       | 0.1        |
| V84            | Occupant of Special Vehicle Mainly Used in Agriculture Injured in Transport Accident   | 1       | 0.1        |
| V86            | Occupant of Motor Vehicle Designed Primarily for Off-Road Use, Injured in Transport Accident                                 | 30      | 1.7        |
| V87            | Traffic Accident of Specified Type but Victim's Mode of Transport Unknown  | 65      | 3.6        |
| V89            | Motor- or Nonmotor-Vehicle Accident, Type of Vehicle Unspecified   | 116     | 6.4        |
| V90-V94        | Water Transport Accidents  | 3       | 0.2        |
| V92            | Water-Transport-Related Drowning and Submersion without Accident to Watercraft   | 3       | 0.2        |
| V95-V97        | Air and Space Transport Accidents  | 3       | 0.2        |
| V95            | Accident to Powered Aircraft Causing Injury to Occupant  | 3       | 0.2        |
| W00-X59        | Other External Causes of Accidental Injury   | 1,349   | 74.7       |
| W00-W19        | Falls  | 353     | 19.5       |
| W00            | Fall on Same Level Involving Ice and Snow  | 2       | 0.1        |
| W01            | Fall on Same Level from Slipping, Tripping and Stumbling   | 18      | 1.0        |
| W05            | Fall Involving Wheelchair  | 12      | 0.7        |
| W06<br>W07     | Fall Involving Bed Fall Involving Chair  | 14<br>8 | 0.8<br>0.4 |
| W10            | Fall on and from Stairs and Steps  | 37      | 2.0        |
| W10<br>W11     | Fall on and from Ladder  | 6       | 0.3        |
| W13            | Fall from, out of or through Building or Structure   | 12      | 0.3        |
| W14            | Fall from Tree   | 1       | 0.7        |
| W17            | Other Fall from One Level to Another   | 4       | 0.2        |
| W18            | Other Fall on Same Level   | 217     | 12.0       |
| W19            | Unspecified Fall   | 22      | 1.2        |
| W20-W49        | Exposure to Inanimate Mechanical Forces  | 40      | 2.2        |
| W20            | . Struck by Thrown, Projected or Falling Object  | 14      | 0.8        |
| W22            | Striking against or Struck by Other Objects  | 1       | 0.1        |
| W23            | Caught, Crushed, Jammed or Pinched in or between Objects   | 1       | 0.1        |
| W24            | Contact with Lifting and Transmission Devices, Not Elsewhere Classified  | 1       | 0.1        |
| W25            | Contact with Sharp Glass   | 1       | 0.1        |
| W28            | Contact with Powered Lawnmower   | 6       | 0.3        |
| W30            | Contact with Agricultural Machinery  | 3       | 0.2        |
| W31            | Contact with Other and Unspecified Machinery   | 2       | 0.1        |
| W32            | Handgun Discharge  | 2       | 0.1        |
| W34            | Discharge from Other and Unspecified Firearms  | 5       | 0.3        |
| W40            | Explosion of Other Materials   | 3       | 0.2        |
| W49            | Exposure to Other and Unspecified Inanimate Mechanical forces  | 1       | 0.1        |
| W50-W64        | Exposure to Animate Mechanical forces  | 1       | 0.1        |
| W64<br>W65-W74 | Exposure to Other and Unspecified Animate Mechanical forces  | 1<br>21 | 0.1<br>1.2 |
| W65-W74<br>W65 | Accidental Drowning and Submersion  Drowning and Submersion while in Bathtub   | 1       | 0.1        |
| W67            | Drowning and Submersion while in Bathtub  Drowning and Submersion while in Swimming Pool                                     | 2       | 0.1        |
| W69            | Drowning and Submersion while in Swimming Pool  Drowning and Submersion while in Natural Water                               | 13      | 0.1        |
| W70            | Drowning and Submersion Following Fall in Natural Water  | 5       | 0.7        |
| W75-W84        | Other Accidental Threats to Breathing  | 46      | 2.5        |
| W75 W64        | Accidental Suffocation and Strangulation in Bed  | 2       | 0.1        |
| W76            | Other Accidental Hanging and Strangulation   | 1       | 0.1        |
| W78            | Inhalation of Gastric Contents   | 1       | 0.1        |
| W79            | Inhalation and Ingestion of Food Causing Obstruction of Respiratory Tract  | 11      | 0.6        |

| ICDA-10        |  | Number   |            |
|----------------|--|----------|------------|
| Code           | Cause of Death   | of       | Rate       |
| Number         |  | Deaths   |            |
| W80            | Inhalation and Ingestion of Other Objects Causing Obstruction of Respiratory Tract   | 28       | 1.6        |
| W84            | Unspecified Threat to Breathing  | 3        | 0.2        |
| W85-W99        | Exposure to Electric Current, Radiation and Extreme Ambient Air Temperature and Pressure   | 4        | 0.2        |
| W85            | Exposure to Electric Transmission Lines  | 2        | 0.1        |
| W86            | Exposure to Other Specified Electric Current   | 1        | 0.1        |
| W87            | Exposure to Unspecified Electric Current   | 1        | 0.1        |
| X00-X09        | Exposure to Smoke, Fire and Flames   | 25       | 1.4        |
| X00<br>X03     | Exposure to Uncontrolled Fire in Building or Structure Exposure to Controlled Fire, Not in Building or Structure                         | 21<br>1  | 1.2<br>0.1 |
| X06            | Exposure to Ignition or Melting of Other Clothing and Apparel  | 2        | 0.1        |
| X08            | Exposure to Other Specified Smoke, Fire and Flames   | 1        | 0.1        |
| X10-X19        | Contact with Heat and Hot Substances   | 1        | 0.1        |
| X16            | Contact with Hot Heating Appliances, Radiators and Pipes   | 1        | 0.1        |
| X20-X29        | Contact with Venomous Animals and Plants   | 1        | 0.1        |
| X23            | Contact with Hornets, Wasps and Bees   | 1        | 0.1        |
| X30-X39        | Exposure to Forces of Nature   | 5        | 0.3        |
| X31            | Exposure to Excessive Natural Cold   | 5        | 0.3        |
| X40-X49        | Accidental Poisoning by and Exposure to Noxious Substances   | 834      | 46.2       |
| X40            | Accidental Poisoning by Nonopioid Analgesics, Antipyretics and Antirheumatics  | 1        | 0.1        |
| X41            | Accidental Poisoning by Antiepileptic, Sedative-hypnotic, Antiparkinsonism and Psychotropic Drugs  | 89       | 4.9        |
| X42            | Accidental Poisoning by Narcotics and Psychodysleptics [Hallucinogens], Not Elsewhere Classified   | 296      | 16.4       |
| X44            | Accidental Poisoning by Other and Unspecified Drugs, Medicaments and Biological Substances   | 428      | 23.7       |
| X45            | Accidental Poisoning by Alcohol Assidental Poisoning by Organic Salvents and Halogenated Hydrogarhons and Their Vanors                   | 9        | 0.5        |
| X46<br>X47     | Accidental Poisoning by Organic Solvents and Halogenated Hydrocarbons and Their Vapors<br>Accidental Poisoning by Other Gases and Vapors | 10       | 0.1<br>0.6 |
| X58-X59        | Accidental Exposure to Other and Unspecified Factors   | 18       | 1.0        |
| X59            | Exposure to Unspecified Factors  | 18       | 1.0        |
| X60-X84        | Intentional Self-Harm  | 404      | 22.4       |
| X60            | Intentional Self-Poisoning by Nonopioid Analgesics, Antipyretics and Antirheumatics  | 2        | 0.1        |
| X61            | Intentional Self-Poisoning by Antiepileptic, Sedative-Hypnotic, Antiparkinsonism and Psychotropic Drugs                                  | 3        | 0.2        |
| X62            | Intentional Self-Poisoning by Narcotics and Psychodysleptics [Hallucinogens], Not Elsewhere Classified                                   | 2        | 0.1        |
| X64            | Intentional Self-Poisoning by Other and Unspecified Drugs, Medicaments and Biological Substances   | 28       | 1.6        |
| X67            | Intentional Self-Poisoning by Other Gases and Vapors   | 3        | 0.2        |
| X70            | Intentional Self-Harm by Hanging, Strangulation and Suffocation  | 85       | 4.7        |
| X71            | Intentional Self-Harm by Drowning and Submersion   | 3        | 0.2        |
| X72            | Intentional Self-Harm by Handgun Discharge   | 66       | 3.7        |
| X73            | Intentional Self-Harm by Rifle, Shotgun and Larger Firearm Discharge   | 33       | 1.8        |
| X74            | Intentional Self-Harm by Other and Unspecified Firearm Discharge   | 161      | 8.9        |
| X78<br>X80     | Intentional Self-Harm by Sharp Object<br>Intentional Self-Harm by Jumping from a High Place  | 5<br>8   | 0.3<br>0.4 |
| X81            | Intentional Self-Harm by Jumping or Lying Before a Moving Object   | 4        | 0.4        |
| X82            | Intentional Self-Harm by Jumping of Lying Berole a Moving Object  Intentional Self-Harm by Crashing a Motor Vehicle                      | 1        | 0.2        |
| X85-Y09        | Assault  | 103      | 5.7        |
| X85            | Assault by Drugs, Medicaments and Biological Substances  | 3        | 0.2        |
| X93            | Assault by Handgun Discharge   | 10       | 0.6        |
| X94            | Assault by Rifle, Shotgun and Larger Firearm Discharge   | 4        | 0.2        |
| X95            | Assault by Other and Unspecified Firearm Discharge   | 54       | 3.0        |
| X99            | Assault by Sharp Object  | 10       | 0.6        |
| Y00            | Assault by Blunt Object  | 1        | 0.1        |
| Y04            | Assault by Bodily Force  | 4        | 0.2        |
| Y06            | Neglect and Abandonment  | 1        | 0.1        |
| Y07            | Other Maltreatment Syndromes   | 3        | 0.2        |
| Y08            | Assault by Other Specified Means Assault by Unspecified Means  | 3        | 0.2        |
| Y09<br>Y10-Y34 | Assault by Unspecified Means  Event of Undetermined Intent   | 10<br>48 | 0.6<br>2.7 |
| Y10-Y34<br>Y11 | Poisoning by Antiepileptic, Sedative-Hypnotic, Antiparkinsonism and Psychotropic Drugs, Undetermined Intent                              | 3        | 0.2        |
| Y12            | Poisoning by Narcotics and Psychodysleptics [Hallucinogens], Undetermined Intent   | 5        | 0.2        |
| Y14            | Poisoning by Other and Unspecified Drugs, Medicaments and Biological Substances, Undetermined Intent                                     | 11       | 0.5        |
| Y17            | Poisoning by Other Gases and Vapors, Undetermined Intent   | 1        | 0.1        |
| Y20            | Hanging, Strangulation and Suffocation, Undetermined Intent  | 1        | 0.1        |

| ICDA-10 |  | Number |      |
|---------|--|--------|------|
| Code    | Cause of Death   | of     | Rate |
| Number  |  | Deaths |      |
| Y21     | Drowning and Submersion, Undetermined Intent   | 3      | 0.2  |
| Y22     | Handgun Discharge, Undetermined Intent   | 1      | 0.1  |
| Y23     | Rifle, Shotgun and Larger Firearm Discharge, Undetermined Intent                                     | 2      | 0.1  |
| Y24     | Other and Unspecified Firearm Discharge, Undetermined Intent   | 5      | 0.3  |
| Y26     | Exposure to Smoke, Fire and Flames, Undetermined Intent  | 8      | 0.4  |
| Y28     | Contact with Sharp Object, Undetermined Intent   | 1      | 0.1  |
| Y30     | Falling, Jumping or Pushed from a High Place, Undetermined Intent                                    | 1      | 0.1  |
| Y33     | Other Specified Events, Undetermined Intent  | 1      | 0.1  |
| Y34     | Unspecified Event, Undetermined Intent   | 5      | 0.3  |
| Y35-Y36 | Legal Intervention and Operations of War   | 4      | 0.2  |
| Y35     | Legal Intervention   | 4      | 0.2  |
| Y40-Y84 | Complications of Medical and Surgical Care   | 39     | 2.2  |
| Y40-Y59 | Drugs, Medicaments and Biological Substances Causing Adverse Effects in Therapeutic Use              | 5      | 0.3  |
| Y44     | Agents Primarily Affecting Blood Constituents  | 3      | 0.2  |
| Y57     | Other and Unspecified Drugs and Medicaments  | 2      | 0.1  |
| Y83-Y84 | Medical Procedures as the Cause of Abnormal Reaction, Not Noticed at the Time of the Procedure       | 34     | 1.9  |
| Y83     | Surgical Procedures as the Cause of Abnormal Reaction, Not Noticed at the Time of the Procedure      | 30     | 1.7  |
| Y84     | Other Medical Procedures as the Cause of Abnormal Reaction, Not Noticed at the Time of the Procedure | 4      | 0.2  |
| Y85-Y89 | Sequelae of External Causes of Morbidity and Mortality   | 21     | 1.2  |
| Y85     | Sequelae of Transport Accidents  | 5      | 0.3  |
| Y86     | Sequelae of Other Accidents  | 15     | 0.8  |
| Y88     | Sequelae of Surgical and Medical Care as External Cause  | 1      | 0.1  |

### Selected Causes of Resident Deaths: Number by Race West Virginia, 2018 Table 26

|   | Number by Race of Decedent |                                 |  |  |                            |                       |                |
|---|----------------------------|---------------------------------|--|--|----------------------------|-----------------------|----------------|
| Selected Causes of Death  | White or<br>Caucasian*     | Black or<br>African<br>American | Native<br>American<br>or<br>Aleutian<br>Islander | Asian,<br>Hawaiian<br>or Pacific<br>Islander | Two<br>or<br>More<br>Races | All<br>Other<br>Races | Total          |
| Fetal Deaths  | 90                         | 8                               | 0  | 1  | 3                          | 1                     | 103            |
| Total Deaths, All Causes  | 22,645                     | 708                             | 9  | 50   | 45                         | 5                     | 23,462         |
| Deaths Under One Year   | 106                        | 7                               | 0  | 0  | 15                         | 0                     | 128            |
| Deaths Under 28 Days  | 65                         | 5                               | 0  | 0  | 8                          | 0                     | 78             |
| Tuberculosis  | 0                          | 0                               | 0  | 0  | 0                          | 0                     | 0              |
| Septicemia  | 365                        | 15                              | 0  | 0  | 0                          | 0                     | 380            |
| Human Immunodeficiency Virus Infection  | 8                          | 3                               | 0  | 0  | 0                          | 0                     | 11             |
| Malignant Neoplasms   | 4,526                      | 112                             | 4  | 14   | 28                         | 1                     | 4,685          |
| of Digestive Organs   | 1,109                      | 18                              | 0  | 3  | 25                         | 0                     | 1,155          |
| Colon   | 357                        | 9                               | 0  | 0  | 0                          | 0                     | 366            |
| Pancreas  | 286<br>1,369               | 9<br>40                         | 0<br>2   | 1<br>3                                       | 1                          | 0                     | 297            |
| of Respiratory and Intrathoracic Organs   | 1,316                      | 38                              | 2  | 3  | 1                          | 0                     | 1,415<br>1,360 |
| Trachea, Bronchus and Lung<br>of Breast   | 288                        | 12                              | 0  | 1  | 0                          | 1                     | 302            |
| of Genitourinary Organs   | 618                        | 14                              | 1  | 2  | 1                          | 0                     | 636            |
| Cervix Uteri  | 28                         | 0                               | 0  | 0  | 0                          | Ö                     | 28             |
| Ovary   | 90                         | 2                               | Ö  | 1  | 1                          | ő                     | 94             |
| Prostate  | 169                        | 9                               | Ö  | 1  | ō                          | ő                     | 179            |
| Bladder   | 135                        | 0                               | 0  | 0  | 0                          | 0                     | 135            |
| All Other (Malignant Neoplasms)   | 1,142                      | 28                              | 1  | 5  | 1                          | 0                     | 1,177          |
| Benign Neoplasms, Carcinoma in Situ and Unspecified Neoplasms                   | 114                        | 3                               | 0  | 0  | 1                          | 0                     | 118            |
| Diabetes Mellitus   | 888                        | 42                              | 1  | 1  | 0                          | 0                     | 932            |
| Dementia  | 889                        | 27                              | 0  | 2  | 2                          | 0                     | 920            |
| Alzheimer's Disease   | 776                        | 10                              | 0  | 3  | 1                          | 0                     | 790            |
| Major Cardiovascular Disease  | 6,259                      | 192                             | 0  | 13   | 6                          | 3                     | 6,473          |
| Diseases of the Heart   | 4,861                      | 135                             | 0  | 10   | 6                          | 3                     | 5,015          |
| Ischemic Heart Disease<br>Essential Hypertension and Hypertensive Renal Disease | 3,195<br>239               | 86<br>16                        | 0<br>0   | 7<br>1                                       | 3<br>0                     | 1<br>0                | 3,292<br>256   |
| Cerebrovascular Diseases (Stroke)   | 955                        | 32                              | 0  | 2  | 0                          | 0                     | 989            |
| Arteriosclerosis  | 58                         | 3                               | 0  | 0  | Ö                          | 0                     | 61             |
| Other Diseases of Arteries, Arterioles and Capillaries                          | 146                        | 6                               | 0  | ő  | Ö                          | Ö                     | 152            |
| Influenza and Pneumonia   | 529                        | 8                               | Ö  | ĭ  | ő                          | 1                     | 539            |
| Influenza   | 116                        | 1                               | Ö  | Ō  | Ö                          | 1                     | 118            |
| Pneumonia   | 413                        | 7                               | 0  | 1  | 0                          | 0                     | 421            |
| Chronic Lower Respiratory Diseases  | 1,690                      | 31                              | 1  | 0  | 1                          | 0                     | 1,723          |
| Bronchitis, Emphysema and Asthma  | 89                         | 3                               | 0  | 0  | 0                          | 0                     | 92             |
| Lung Diseases due to External Agents  | 159                        | 1                               | 0  | 0  | 1                          | 0                     | 161            |
| Coal Worker's Pneumoconiosis  | 23                         | 0                               | 0  | 0  | 0                          | 0                     | 23             |
| Chronic Liver Disease and Cirrhosis   | 345                        | 5                               | 2  | 0  | 0                          | 0                     | 352            |
| Nephritis, Nephrotic Syndrome and Nephrosis                                     | 464                        | 25                              | 0  | 2  | 0                          | 0                     | 491            |
| Congenital Malformations Ill-Defined and Unknown Causes of Death                | 61<br>301                  | 2<br>11                         | 0<br>0   | 0<br>1                                       | 4                          | 0                     | 67<br>317      |
| Accidents, All Forms  | 1,629                      | 76                              | 0  | 3  | 5                          | 0                     | 1,713          |
| Motor Vehicle   | 319                        | 12                              | 0  | 1  | 1                          | 0                     | 333            |
| Falls   | 347                        | 5                               | 0  | 1  | 0                          | 0                     | 353            |
| Drownings   | 20                         | 1                               | ő  | Ō  | ő                          | ő                     | 21             |
| Smoke, Fire and Flames  | 24                         | Ō                               | Ö  | 1  | ő                          | ő                     | 25             |
| Poisonings  | 779                        | 51                              | Ö  | ō  | 4                          | Ö                     | 834            |
| Other Accidents   | 140                        | 7                               | 0  | 0  | 0                          | 0                     | 147            |
| Intentional Self-Harm (Suicide)   | 390                        | 11                              | 0  | 2  | 1                          | 0                     | 404            |
| Assault (Homicide)  | 87                         | 16                              | 0  | 0  | 0                          | 0                     | 103            |
| Injury Undetermined Whether Accidental or Purposely Inflicted                   | 42                         | 4                               | 0  | 0  | 2                          | 0                     | 48             |
| All Other Causes (Residual)   | 3,123                      | 99                              | 1  | 8  | 13                         | 0                     | 3,244          |

West Virginia Bureau for Public Health Health Statistics Center, Vital Statistics System, 2022

\*Includes unknown race.

### Selected Causes of Male Resident Deaths: Number by Race West Virginia, 2018 Table 27

|  |                        | Number l                        | by Race of M                                     | ale Deceden                                  | t                          |                       |                |
|--|------------------------|---------------------------------|--|--|----------------------------|-----------------------|----------------|
| Selected Causes of Death   | White or<br>Caucasian* | Black or<br>African<br>American | Native<br>American<br>or<br>Aleutian<br>Islander | Asian,<br>Hawaiian<br>or Pacific<br>Islander | Two<br>or<br>More<br>Races | All<br>Other<br>Races | Total          |
| Fetal Deaths   | 47                     | 3                               | 0  | 1  | 1                          | 1                     | 53             |
| Total Deaths, All Causes   | 11,671                 | 401                             | 4  | 26   | 20                         | 3                     | 12,125         |
| Deaths Under One Year  | 64                     | 5                               | 0  | 0  | 4                          | 0                     | 73             |
| Deaths Under 28 Days   | 38                     | 4                               | 0  | 0  | 2                          | 0                     | 44             |
| Tuberculosis   | 0                      | 0                               | 0  | 0  | 0                          | 0                     | 0              |
| Septicemia   | 177                    | 5                               | 0  | 0  | 0                          | 0                     | 182            |
| Human Immunodeficiency Virus Infection   | 4                      | 2                               | 0  | 0  | 0                          | 0                     | 6              |
| Malignant Neoplasms  | 2,442                  | 63                              | 2  | 5  | 26                         | 0                     | 2,538          |
| of Digestive Organs  | 651                    | 8                               | 0  | 2  | 25                         | 0                     | 686            |
| Colon  | 198                    | 4                               | 0  | 0<br>1                                       | 0                          | 0                     | 202            |
| Pancreasof Respiratory and Intrathoracic Organs                                  | 155<br>769             | 27                              | 1  | 1  | 1                          | 0                     | 161<br>799     |
| Trachea, Bronchus and Lung   | 769<br>727             | 25                              | 1  | 1  | 1                          | 0                     | 755            |
| of Breast  | 3                      | 0                               | 0  | 0  | 0                          | 0                     | 3              |
| of Genitourinary Organs  | 332                    | 11                              | ĭ  | 1  | ő                          | ő                     | 345            |
| Cervix Uteri   | 0                      | 0                               | 0  | Ō  | Ö                          | Ö                     | 0              |
| Ovary  | 0                      | 0                               | 0  | 0  | 0                          | 0                     | 0              |
| Prostate   | 169                    | 9                               | 0  | 1  | 0                          | 0                     | 179            |
| Bladder  | 99                     | 0                               | 0  | 0  | 0                          | 0                     | 99             |
| All Other (Malignant Neoplasms)  | 687                    | 17                              | 0  | 1  | 0                          | 0                     | 705            |
| Benign Neoplasms, Carcinoma in Situ and Unspecified Neoplasms                    | 64                     | 2                               | 0  | 0  | 0                          | 0                     | 66             |
| Diabetes Mellitus  | 480                    | 23                              | 1  | 1  | 0                          | 0                     | 505            |
| Dementia   | 277                    | 15                              | 0  | 0  | 1                          | 0                     | 293            |
| Alzheimer's Disease  | 230                    | 2                               | 0  | 1  | 0                          | 0                     | 233            |
| Major Cardiovascular Disease   | 3,217<br>2,605         | 101<br>76                       | 0  | 6  | 2 2                        | 3                     | 3,329<br>2,689 |
| Diseases of the Heart<br>Ischemic Heart Disease                                  | 2,605<br>1,837         | 45                              | 0  | 3<br>2                                       | 1                          | 1                     | 1,886          |
| Essential Hypertension and Hypertensive Renal Disease                            | 114                    | 9                               | 0  | 1  | 0                          | 0                     | 124            |
| Cerebrovascular Diseases (Stroke)  | 404                    | 10                              | 0  | 2  | Ö                          | Ö                     | 416            |
| Arteriosclerosis   | 25                     | 2                               | ő  | Ō  | ő                          | ő                     | 27             |
| Other Diseases of Arteries, Arterioles and Capillaries                           | 69                     | 4                               | 0  | Ö  | Ö                          | Ö                     | 73             |
| Influenza and Pneumonia  | 257                    | 2                               | 0  | 1  | 0                          | 0                     | 260            |
| Influenza  | 59                     | 0                               | 0  | 0  | 0                          | 0                     | 59             |
| Pneumonia  | 198                    | 2                               | 0  | 1  | 0                          | 0                     | 201            |
| Chronic Lower Respiratory Diseases   | 794                    | 23                              | 0  | 0  | 0                          | 0                     | 817            |
| Bronchitis, Emphysema and Asthma   | 38                     | 1                               | 0  | 0  | 0                          | 0                     | 39             |
| Lung Diseases due to External Agents   | 105                    | 0                               | 0  | 0  | 1                          | 0                     | 106            |
| Coal Worker's Pneumoconiosis   | 23<br>212              | 0<br>5                          | 0<br>1   | 0  | 0                          | 0                     | 23             |
| Chronic Liver Disease and Cirrhosis  Nephritis, Nephrotic Syndrome and Nephrosis | 212                    | 13                              | 0  | 2  | 0                          | 0                     | 218<br>259     |
| Congenital Malformations   | 31                     | 13                              | 0  | 0  | 1                          | 0                     | 33             |
| Ill-Defined and Unknown Causes of Death  | 147                    | 8                               | 0  | 0  | 2                          | 0                     | 157            |
| Accidents, All Forms   | 1,033                  | 54                              | ő  | 3  | 3                          | Ö                     | 1,093          |
| Motor Vehicle  | 221                    | 8                               | ő  | 1  | 0                          | ő                     | 230            |
| Falls  | 146                    | 3                               | Ö  | 1  | Ö                          | Ö                     | 150            |
| Drownings  | 16                     | 1                               | 0  | 0  | 0                          | 0                     | 17             |
| Smoke, Fire and Flames   | 18                     | 0                               | 0  | 1  | 0                          | 0                     | 19             |
| Poisonings   | 525                    | 38                              | 0  | 0  | 3                          | 0                     | 566            |
| Other Accidents  | 107                    | 4                               | 0  | 0  | 0                          | 0                     | 111            |
| Intentional Self-Harm (Suicide)  | 312                    | 7                               | 0  | 1  | 1                          | 0                     | 321            |
| Assault (Homicide)   | 60<br>37               | 14                              | 0  | 0  | 0                          | 0                     | 74             |
| Injury Undetermined Whether Accidental or Purposely Inflicted                    | 27<br>1,558            | 3                               | 0  | 0<br>6                                       | 1                          | 0                     | 31<br>1 610    |
| All Other Causes (Residual)  | 1,556                  | 48                              | U  | O  | 6                          | U                     | 1,618          |

West Virginia Bureau for Public Health Health Statistics Center, Vital Statistics System, 2022

\*Includes unknown race.

### Selected Causes of Female Resident Deaths: Number by Race West Virginia, 2018 Table 28

|  |                        | Number b                        | y Race of Fer                                    | nale Decede                                  | nt                         |                       |           |
|--|------------------------|---------------------------------|--|--|----------------------------|-----------------------|-----------|
| Selected Causes of Death   | White or<br>Caucasian* | Black or<br>African<br>American | Native<br>American<br>or<br>Aleutian<br>Islander | Asian,<br>Hawaiian<br>or Pacific<br>Islander | Two<br>or<br>More<br>Races | All<br>Other<br>Races | Total     |
| Fetal Deaths   | 43                     | 5                               | 0  | 0  | 2                          | 0                     | 50        |
| Total Deaths, All Causes   | 10,974                 | 307                             | 5  | 24   | 25                         | 2                     | 11,337    |
| Deaths Under One Year  | 42                     | 2                               | 0  | 0  | 11                         | 0                     | 55        |
| Deaths Under 28 Days   | 27                     | 1                               | 0  | 0  | 6                          | 0                     | 34        |
| Tuberculosis   | 0                      | 0                               | 0  | 0  | 0                          | 0                     | 0         |
| Septicemia   | 188                    | 10                              | 0  | 0  | 0                          | 0                     | 198       |
| Human Immunodeficiency Virus Infection                                   | 4                      | 1                               | 0  | 0  | 0                          | 0                     | 5         |
| Malignant Neoplasms  | 2,084                  | 49                              | 2  | 9  | 27                         | 1                     | 2,172     |
| of Digestive Organs  | 458                    | 10                              | 0  | 1  | 25                         | 0                     | 494       |
| Colon  | 159                    | 5                               | 0  | 0  | 0                          | 0                     | 164       |
| Pancreas   | 131                    | 5                               | 0  | 0  | 0                          | 0                     | 136       |
| of Respiratory and Intrathoracic Organs                                  | 600                    | 13                              | 1  | 2  | 0                          | 0                     | 616       |
| Trachea, Bronchus and Lung   | 589                    | 13                              | 1  | 2  | 0                          | 0                     | 605       |
| of Breast  | 285                    | 12                              | 0  | 1  | 0                          | 1<br>0                | 299       |
| of Genitourinary Organs<br>Cervix Uteri                                  | 286<br>28              | 3 0                             | 0  | 1<br>0                                       | 0                          | 0                     | 291<br>28 |
| Ovary  | 90                     | 2                               | 0  | 1  | 1                          | 0                     | 28<br>94  |
| Prostate   | 0                      | 0                               | 0  | 0  | 0                          | 0                     | 0         |
| Bladder  | 36                     | 0                               | 0  | Ö  | 0                          | 0                     | 36        |
| All Other (Malignant Neoplasms)  | 455                    | 11                              | 1  | 4  | 1                          | 0                     | 472       |
| Benign Neoplasms, Carcinoma in Situ and Unspecified Neoplasms            | 50                     | 1                               | 0  | o o  | 1                          | Ö                     | 52        |
| Diabetes Mellitus  | 408                    | 19                              | ő  | ő  | Ō                          | ő                     | 427       |
| Dementia   | 612                    | 12                              | 0  | 2  | 1                          | Ö                     | 627       |
| Alzheimer's Disease  | 546                    | 8                               | 0  | 2  | 1                          | 0                     | 557       |
| Major Cardiovascular Disease   | 3,042                  | 91                              | 0  | 7  | 4                          | 0                     | 3,144     |
| Diseases of the Heart  | 2,256                  | 59                              | 0  | 7  | 4                          | 0                     | 2,326     |
| Ischemic Heart Disease   | 1,358                  | 41                              | 0  | 5  | 2                          | 0                     | 1,406     |
| Essential Hypertension and Hypertensive Renal Disease                    | 125                    | 7                               | 0  | 0  | 0                          | 0                     | 132       |
| Cerebrovascular Diseases (Stroke)  | 551                    | 22                              | 0  | 0  | 0                          | 0                     | 573       |
| Arteriosclerosis   | 33                     | 1                               | 0  | 0  | 0                          | 0                     | 34        |
| Other Diseases of Arteries, Arterioles and Capillaries                   | 77                     | 2                               | 0  | 0  | 0                          | 0                     | 79        |
| Influenza and Pneumonia  | 272                    | 6                               | 0  | 0  | 0                          | 1                     | 279       |
| Influenza  | 57                     | 1                               | 0  | 0  | 0                          | 1                     | 59        |
| Pneumonia  | 215                    | 5                               | 0  | 0  | 0                          | 0                     | 220       |
| Chronic Lower Respiratory Diseases                                       | 896                    | 8<br>2                          | 1 0  | 0  | 1 0                        | 0                     | 906       |
| Bronchitis, Emphysema and Asthma<br>Lung Diseases due to External Agents | 51<br>54               | 1                               | 0  | 0  | 0                          | 0                     | 53<br>55  |
| Coal Worker's Pneumoconiosis   | 0                      | 0                               | 0  | 0  | 0                          | 0                     | 0         |
| Chronic Liver Disease and Cirrhosis                                      | 133                    | 0                               | 1  | 0  | 0                          | 0                     | 134       |
| Nephritis, Nephrotic Syndrome and Nephrosis                              | 220                    | 12                              | 0  | 0  | 0                          | 0                     | 232       |
| Congenital Malformations   | 30                     | 1                               | 0  | ő  | 3                          | 0                     | 34        |
| III-Defined and Unknown Causes of Death                                  | 154                    | 3                               | Ö  | 1  | 2                          | 0                     | 160       |
| Accidents, All Forms   | 596                    | 22                              | Ö  | Ō  | 2                          | Ö                     | 620       |
| Motor Vehicle  | 98                     | 4                               | 0  | 0  | 1                          | 0                     | 103       |
| Falls  | 201                    | 2                               | 0  | 0  | 0                          | 0                     | 203       |
| Drownings  | 4                      | 0                               | 0  | 0  | 0                          | 0                     | 4         |
| Smoke, Fire and Flames   | 6                      | 0                               | 0  | 0  | 0                          | 0                     | 6         |
| Poisonings   | 254                    | 13                              | 0  | 0  | 1                          | 0                     | 268       |
| Other Accidents  | 33                     | 3                               | 0  | 0  | 0                          | 0                     | 36        |
| Intentional Self-Harm (Suicide)  | 78                     | 4                               | 0  | 1  | 0                          | 0                     | 83        |
| Assault (Homicide)   | 27                     | 2                               | 0  | 0  | 0                          | 0                     | 29        |
| Injury Undetermined Whether Accidental or Purposely Inflicted            | 15                     | 1                               | 0  | 0  | 1                          | 0                     | 17        |
| All Other Causes (Residual)  | 1,565                  | 51                              | 1  | 2  | 7                          | 0                     | 1,626     |

West Virginia Bureau for Public Health

Health Statistics Center, Vital Statistics System, 2022

\*Includes unknown race.

### Selected Causes of Resident Deaths by Age Group West Virginia, 2018 Table 29

|   |        |                     |      |       |       | Age Ir | n Years |       |       |       |                   |                            |
|---|--------|---------------------|------|-------|-------|--------|---------|-------|-------|-------|-------------------|----------------------------|
| Selected Causes of Death                                      | Total  | Less<br>Than<br>One | 1-14 | 15-24 | 25-34 | 35-44  | 45-54   | 55-64 | 65-74 | 75-84 | 85<br>and<br>Over | Average<br>Age at<br>Death |
| Total Deaths, All Causes                                      | 23,462 | 128                 | 56   | 196   | 511   | 770    | 1,540   | 3,380 | 5,002 | 5,824 | 6,055             | 72.0                       |
| Deaths Under One Year   | 128    | 128                 | 0    | 0     | 0     | 0      | 0       | 0     | 0     | 0     | 0                 | 0.1                        |
| Deaths Under 28 Days  | 78     | 78                  | 0    | 0     | 0     | 0      | 0       | 0     | 0     | 0     | 0                 | 0.0                        |
| Tuberculosis  | 0      | 0                   | 0    | 0     | 0     | 0      | 0       | 0     | 0     | 0     | 0                 | 0.0                        |
| Septicemia  | 380    | 0                   | 1    | 0     | 2     | 9      | 21      | 48    | 110   | 107   | 82                | 73.4                       |
| Human Immunodeficiency Virus Infection                        | 11     | 0                   | 0    | 0     | 0     | 2      | 4       | 2     | 3     | 0     | 0                 | 53.8                       |
| Malignant Neoplasms   | 4,676  | 0                   | 5    | 6     | 16    | 88     | 314     | 974   | 1,380 | 1,218 | 675               | 70.8                       |
| of Digestive Organs   | 1,146  | 0                   | 0    | 0     | 7     | 26     | 74      | 249   | 335   | 284   | 171               | 70.6                       |
| Colon   | 366    | 0                   | 0    | 0     | 2     | 13     | 25      | 62    | 97    | 97    | 70                | 71.4                       |
| Pancreas  | 297    | 0                   | 0    | 0     | 2     | 5      | 18      | 68    | 78    | 83    | 43                | 71.1                       |
| of Respiratory and Intrathoracic Organs                       | 1,415  | 0                   | 0    | 0     | 1     | 13     | 91      | 322   | 475   | 363   | 150               | 70.4                       |
| Trachea, Bronchus and Lung                                    | 1,360  | 0                   | 0    | 0     | 1     | 13     | 82      | 308   | 458   | 353   | 145               | 70.5                       |
| of Breast   | 302    | 0                   | 0    | 0     | 1     | 13     | 34      | 60    | 71    | 67    | 56                | 70.0                       |
| of Genitourinary Organs                                       | 636    | 0                   | 0    | 1     | 1     | 9      | 47      | 98    | 174   | 188   | 118               | 72.6                       |
| Cervix Uteri  | 28     | 0                   | 0    | 0     | 0     | 4      | 9       | 4     | 4     | 6     | 1                 | 60.4                       |
| Ovary   | 94     | 0                   | 0    | 0     | 0     | 2      | 9       | 25    | 29    | 18    | 11                | 68.5                       |
| Prostate  | 179    | 0                   | 0    | 0     | 0     | 0      | 3       | 19    | 53    | 55    | 49                | 76.9                       |
| Bladder   | 135    | 0                   | 0    | 0     | 0     | 0      | 2       | 14    | 40    | 50    | 29                | 75.9                       |
| All Other (Malignant Neoplasms)                               | 1,177  | 0                   | 5    | 5     | 6     | 27     | 68      | 245   | 325   | 316   | 180               | 70.7                       |
| Benign Neoplasms, Carcinoma in Situ and Unspecified Neoplasms | 118    | 1                   | 1    | 0     | 1     | 1      | 6       | 16    | 34    | 33    | 25                | 72.8                       |
| Diabetes Mellitus   | 932    | 0                   | 0    | 0     | 12    | 17     | 80      | 171   | 243   | 218   | 191               | 71.5                       |
| Dementia  | 920    | 0                   | 0    | 0     | 0     | 0      | 2       | 8     | 68    | 280   | 562               | 85.9                       |
| Alzheimer's Disease   | 790    | 0                   | 0    | 0     | 0     | 0      | 2       | 11    | 55    | 234   | 488               | 85.8                       |
| Major Cardiovascular Disease                                  | 6,473  | 2                   | 3    | 4     | 32    | 102    | 331     | 826   | 1,263 | 1,726 | 2,184             | 76.4                       |
| Diseases of the Heart   | 5,015  | 2                   | 0    | 3     | 28    | 92     | 273     | 673   | 976   | 1,286 | 1,682             | 76.1                       |
| Ischemic Heart Disease  | 3,292  | 0                   | 0    | 1     | 3     | 50     | 188     | 477   | 686   | 869   | 1,018             | 75.7                       |
| Essential Hypertension and Hypertensive Renal Disease         | 256    | 0                   | 0    | 0     | 1     | 3      | 19      | 40    | 59    | 59    | 75                | 74.5                       |
| Cerebrovascular Diseases (Stroke)                             | 989    | 0                   | 3    | 1     | 3     | 7      | 32      | 88    | 179   | 325   | 351               | 78.3                       |
| Arteriosclerosis  | 61     | 0                   | 0    | 0     | 0     | 0      | 0       | 4     | 11    | 15    | 31                | 82.6                       |
| Other Diseases of Arteries, Arterioles and Capillaries        | 152    | 0                   | 0    | 0     | 0     | 0      | 7       | 21    | 38    | 41    | 45                | 76.1                       |
| Influenza and Pneumonia                                       | 539    | 1                   | 2    | 1     | 1     | 10     | 24      | 55    | 102   | 139   | 204               | 77.4                       |
| Influenza   | 118    | 0                   | 2    | 1     | 1     | 3      | 5       | 12    | 24    | 27    | 43                | 75.7                       |
| Pneumonia   | 421    | 1                   | 0    | 0     | 0     | 7      | 19      | 43    | 78    | 112   | 161               | 77.9                       |
| Chronic Lower Respiratory Diseases                            | 1,723  | 0                   | 0    | 1     | 1     | 4      | 43      | 249   | 514   | 555   | 356               | 71.3                       |
| Bronchitis, Emphysema and Asthma                              | 92     | 0                   | 0    | 0     | 1     | 1      | 6       | 12    | 32    | 24    | 16                | 72.3                       |
| Lung Diseases due to External Agents                          | 161    | 0                   | 0    | 0     | 0     | 0      | 1       | 16    | 33    | 48    | 63                | 80.0                       |
| Coal Workers Pneumoconiosis                                   | 23     | 0                   | 0    | 0     | 0     | 0      | 0       | 3     | 6     | 8     | 6                 | 77.6                       |
| Chronic Liver Disease and Cirrhosis                           | 352    | 0                   | 0    | 0     | 2     | 18     | 64      | 124   | 79    | 51    | 14                | 62.5                       |
| Nephritis, Nephrotic Syndrome and Nephrosis                   | 491    | 1                   | 0    | 0     | 3     | 11     | 23      | 58    | 117   | 146   | 132               | 74.7                       |
| Congenital Malformations                                      | 67     | 30                  | 2    | 0     | 3     | 8      | 8       | 12    | 2     | 2     | 0                 | 27.2                       |
| Ill-Defined and Unknown Causes of Death                       | 317    | 25                  | 2    | 0     | 9     | 9      | 21      | 39    | 57    | 61    | 94                | 67.5                       |
| Accidents, All Forms  | 1,713  | 6                   | 16   | 107   | 273   | 298    | 281     | 219   | 157   | 171   | 185               | 52.7                       |
| Motor Vehicle   | 333    | 3                   | 10   | 47    | 55    | 35     | 45      | 44    | 46    | 34    | 14                | 47.8                       |
| Falls   | 353    | 0                   | 0    | 2     | 1     | 6      | 8       | 28    | 58    | 100   | 150               | 79.4                       |
| Drownings   | 21     | 0                   | 2    | 2     | 2     | 2      | 6       | 3     | 1     | 3     | 0                 | 45.0                       |
| Smoke, Fire and Flames  | 25     | 0                   | 0    | 0     | 5     | 2      | 2       | 6     | 3     | 6     | 1                 | 58.1                       |
| Poisonings  | 834    | 0                   | 2    | 52    | 204   | 241    | 198     | 108   | 25    | 4     | 0                 | 41.9                       |
| Other Accidents   | 147    | 3                   | 2    | 4     | 6     | 12     | 22      | 30    | 24    | 24    | 20                | 61.4                       |
| Intentional Self-Harm (Suicide)                               | 404    | 0                   | 4    | 42    | 64    | 68     | 80      | 74    | 38    | 25    | 9                 | 47.5                       |
| Assault (Homicide)  | 103    | 2                   | 5    | 8     | 31    | 19     | 19      | 8     | 6     | 4     | 1                 | 39.4                       |
| Injury Undetermined Whether Accidental or Purposely Inflicted | 48     | 4                   | 2    | 6     | 6     | 5      | 13      | 3     | 5     | 4     | 0                 | 41.7                       |
| All Other Causes (Residual)                                   | 3,244  | 56                  | 13   | 21    | 55    | 101    | 203     | 467   | 736   | 802   | 790               | 71.3                       |

West Virginia Bureau for Public Health

### Selected Causes of Resident Deaths by Month of Occurrence West Virginia, 2018 Table 30

| Calcated Causes of Dooth                                      |       |       |       | 1     | Number | of Dea | ths per | Month |       |       |       |       | Takal  |
|---|-------|-------|-------|-------|--------|--------|---------|-------|-------|-------|-------|-------|--------|
| Selected Causes of Death                                      | Jan   | Feb   | Mar   | April | May    | June   | July    | Aug   | Sep   | Oct   | Nov   | Dec   | Total  |
| Fetal Deaths  | 10    | 5     | 10    | 10    | 3      | 5      | 10      | 13    | 10    | 9     | 8     | 10    | 103    |
| Total Deaths, All Causes                                      | 2,471 | 1,897 | 2,080 | 1,934 | 1,929  | 1,816  | 1,811   | 1,839 | 1,835 | 1,953 | 1,852 | 2,045 | 23,462 |
| Deaths Under One Year   | 9     | 8     | 11    | 5     | 19     | 10     | 9       | 15    | 11    | 13    | 6     | 12    | 128    |
| Deaths Under 28 Days  | 4     | 8     | 7     | 2     | 8      | 1      | 8       | 10    | 7     | 10    | 4     | 9     | 78     |
| Tuberculosis  | 0     | 0     | 0     | 0     | 0      | 0      | 0       | 0     | 0     | 0     | 0     | 0     | 0      |
| Septicemia  | 42    | 37    | 49    | 29    | 30     | 29     | 22      | 26    | 37    | 31    | 21    | 27    | 380    |
| Human Immunodeficiency Virus Infection                        | 2     | 1     | 2     | 2     | 1      | 0      | 0       | 0     | 0     | 2     | 1     | 0     | 11     |
| Malignant Neoplasms   | 439   | 405   | 369   | 376   | 387    | 363    | 407     | 390   | 370   | 405   | 364   | 401   | 4,676  |
| of Digestive Organs   | 106   | 97    | 78    | 101   | 90     | 105    | 79      | 89    | 83    | 98    | 99    | 121   | 1,146  |
| Colon   | 27    | 28    | 22    | 42    | 22     | 44     | 28      | 23    | 27    | 31    | 34    | 38    | 366    |
| Pancreas  | 27    | 26    | 24    | 20    | 22     | 29     | 26      | 19    | 22    | 23    | 26    | 33    | 297    |
| of Respiratory and Intrathoracic Organs                       | 126   | 136   | 124   | 116   | 131    | 102    | 127     | 116   | 115   | 108   | 112   | 102   | 1,415  |
| Trachea, Bronchus and Lung                                    | 121   | 133   | 117   | 113   | 119    | 100    | 125     | 111   | 112   | 106   | 104   | 99    | 1,360  |
| of Breast   | 29    | 26    | 20    | 21    | 27     | 22     | 31      | 29    | 18    | 27    | 18    | 34    | 302    |
| of Genitourinary Organs                                       | 72    | 47    | 58    | 33    | 52     | 50     | 62      | 49    | 61    | 66    | 45    | 41    | 636    |
| Cervix Uteri  | 6     | 3     | 4     | 3     | 2      | 3      | 2       | 1     | 1     | 1     | 0     | 2     | 28     |
| Ovary   | 3     | 8     | 8     | 6     | 9      | 9      | 7       | 8     | 9     | 16    | 5     | 6     | 94     |
| Prostate  | 22    | 12    | 19    | 6     | 15     | 14     | 19      | 15    | 16    | 18    | 15    | 8     | 179    |
| Bladder   | 18    | 8     | 7     | 4     | 11     | 17     | 13      | 11    | 14    | 11    | 9     | 12    | 135    |
| All Other (Malignant Neoplasms)                               | 106   | 99    | 89    | 105   | 87     | 84     | 108     | 107   | 93    | 106   | 90    | 103   | 1,177  |
| Benign Neoplasms, Carcinoma in Situ and Unspecified Neoplasms | 11    | 10    | 8     | 8     | 12     | 11     | 10      | 12    | 8     | 9     | 9     | 10    | 118    |
| Diabetes Mellitus   | 112   | 67    | 67    | 74    | 94     | 80     | 66      | 73    | 66    | 77    | 75    | 81    | 932    |
| Dementia  | 116   | 87    | 72    | 75    | 76     | 62     | 65      | 59    | 65    | 78    | 75    | 90    | 920    |
| Alzheimer's Disease   | 85    | 55    | 83    | 53    | 64     | 71     | 68      | 65    | 60    | 61    | 56    | 69    | 790    |
| Major Cardiovascular Disease                                  | 707   | 491   | 601   | 560   | 507    | 512    | 499     | 485   | 522   | 534   | 494   | 561   | 6,473  |
| Diseases of the Heart   | 536   | 383   | 458   | 437   | 396    | 396    | 410     | 374   | 409   | 416   | 379   | 421   | 5,015  |
| Ischemic Heart Disease  | 355   | 245   | 298   | 293   | 249    | 243    | 269     | 255   | 287   | 281   | 242   | 275   | 3,292  |
| Essential Hypertension and Hypertensive Renal Disease         | 28    | 23    | 24    | 20    | 23     | 15     | 14      | 25    | 25    | 20    | 20    | 19    | 256    |
| Cerebrovascular Diseases (Stroke)                             | 113   | 70    | 93    | 82    | 78     | 85     | 63      | 73    | 71    | 86    | 79    | 96    | 989    |
| Arteriosclerosis  | 16    | 6     | 10    | 4     | 3      | 1      | 4       | 4     | 1     | 2     | 4     | 6     | 61     |
| Other Diseases of Arteries, Arterioles and Capillaries        | 14    | 9     | 16    | 17    | 7      | 15     | 8       | 9     | 16    | 10    | 12    | 19    | 152    |
| Influenza and Pneumonia                                       | 123   | 60    | 64    | 50    | 34     | 24     | 24      | 27    | 36    | 26    | 39    | 32    | 539    |
| Influenza   | 76    | 22    | 12    | 6     | 0      | 0      | 0       | 0     | 0     | 0     | 1     | 1     | 118    |
| Pneumonia   | 47    | 38    | 52    | 44    | 34     | 24     | 24      | 27    | 36    | 26    | 38    | 31    | 421    |
| Chronic Lower Respiratory Diseases                            | 180   | 163   | 150   | 146   | 165    | 129    | 126     | 116   | 114   | 139   | 140   | 155   | 1,723  |
| Bronchitis, Emphysema and Asthma                              | 11    | 10    | 5     | 7     | 8      | 11     | 2       | 6     | 8     | 4     | 10    | 10    | 92     |
| Lung Diseases due to External Agents                          | 21    | 9     | 15    | 13    | 10     | 14     | 18      | 14    | 10    | 14    | 12    | 11    | 161    |
| Coal Worker's Pneumoconiosis                                  | 3     | 1     | 2     | 3     | 1      | 3      | 1       | 2     | 2     | 4     | 1     | 0     | 23     |
| Chronic Liver Disease and Cirrhosis                           | 23    | 13    | 23    | 30    | 33     | 44     | 28      | 36    | 35    | 31    | 25    | 31    | 352    |
| Nephritis, Nephrotic Syndrome and Nephrosis                   | 63    | 47    | 44    | 37    | 43     | 30     | 26      | 49    | 41    | 35    | 38    | 38    | 491    |
| Congenital Malformations                                      | 8     | 5     | 8     | 6     | 4      | 4      | 5       | 7     | 4     | 6     | 4     | 6     | 67     |
| III-Defined and Unknown Causes of Death                       | 25    | 21    | 22    | 27    | 22     | 23     | 25      | 30    | 25    | 23    | 31    | 43    | 317    |
| Accidents, All Forms  | 133   | 127   | 154   | 130   | 154    | 147    | 146     | 148   | 141   | 147   | 143   | 143   | 1,713  |
| Motor Vehicle   | 17    | 13    | 23    | 28    | 36     | 25     | 30      | 34    | 37    | 35    | 30    | 25    | 333    |
| Falls   | 37    | 25    | 39    | 21    | 26     | 33     | 22      | 18    | 26    | 28    | 41    | 37    | 353    |
| Drownings   | 0     | 0     | 2     | 2     | 2      | 3      | 7       | 1     | 2     | 0     | 2     | 0     | 21     |
| Smoke, Fire and Flames  | 6     | 3     | 1     | 1     | 2      | 3      | 2       | 1     | 4     | 0     | 0     | 2     | 25     |
| Poisonings  | 60    | 75    | 76    | 70    | 74     | 66     | 72      | 82    | 60    | 72    | 57    | 70    | 834    |
| Other Accidents   | 13    | 11    | 13    | 8     | 14     | 17     | 13      | 12    | 12    | 12    | 13    | 9     | 147    |
| Intentional Self-Harm (Suicide)                               | 31    | 24    | 38    | 34    | 36     | 31     | 37      | 33    | 43    | 33    | 29    | 35    | 404    |
| Assault (Homicide)  | 10    | 9     | 8     | 8     | 7      | 8      | 5       | 7     | 14    | 8     | 12    | 7     | 103    |
| Injury Undetermined Whether Accidental or Purposely Inflicted | 4     | 3     | 7     | 2     | 9      | 4      | 4       | 7     | 2     | 2     | 4     | 0     | 48     |
| All Other Causes (Residual)                                   | 336   | 263   | 296   | 274   | 241    | 230    | 230     | 255   | 242   | 292   | 280   | 305   | 3,244  |

West Virginia Bureau for Public Health



## West Virginia Vital Statistics Infant & Fetal Deaths

### **Infant and Fetal Death Summary**

Deaths of infants under one year of age decreased by five from 133 in 2017 to 128. West Virginia's infant mortality rate also decreased (1.4%) from 7.1 per 1,000 live births in 2017 to 7.0 in 2018. The U.S. infant mortality rate was 5.7 in 2018.

The following table shows the decline in the national and state infant mortality rates from 1950 through 2018.

1950 – 2018 Infant Mortality West Virginia and United States (Number and Rate per 1,000 Live Births)

| Year | West     | United |
|------|----------|--------|
|      | Virginia | States |
| 1950 | 31.4     | 29.2   |
| 1955 | 27.1     | 26.4   |
| 1960 | 25.3     | 26.0   |
| 1965 | 27.1     | 24.5   |
| 1970 | 23.3     | 20.0   |
| 1975 | 18.3     | 16.1   |
| 1980 | 11.8     | 12.6   |
| 1985 | 10.7     | 10.6   |
| 1990 | 9.8      | 9.1    |
| 1995 | 7.6      | 7.5    |
| 2000 | 7.6      | 6.9    |
| 2005 | 8.1      | 6.9    |
| 2006 | 7.4      | 6.7    |
| 2007 | 7.4      | 6.8    |
| 2008 | 7.7      | 6.6    |
| 2009 | 7.8      | 6.4    |
| 2010 | 7.3      | 6.1    |
| 2011 | 6.8      | 6.0    |
| 2012 | 7.3      | 6.0    |
| 2013 | 7.5      | 6.0    |
| 2014 | 7.1      | 5.8    |
| 2015 | 7.0      | 5.9    |
| 2016 | 7.3      | 5.8    |
| 2017 | 7.1      | 5.8    |
| 2018 | 7.0      | 5.7    |

The state's 2018 white infant mortality rate decreased from 6.9 in 2017 to 6.6 in 2018, and the rate for black infants increased to 12.4. West Virginia's 2018 race-specific infant mortality rates and comparable U.S. rates are shown in the table on the following page.

### 2018 West Virginia and United States Infant Mortality by Race of Infant (Number and Rate per 1,000 Live Births)

| Race of   |        | est<br>;inia | United<br>States* |      |  |  |
|-----------|--------|--------------|-------------------|------|--|--|
| Infant    | Number | Rate         | Number            | Rate |  |  |
| All Races | 128    | 7.0          | 21,467            | 5.7  |  |  |
| White     | 106    | 6.3          | 13,428            | 4.8  |  |  |
| Black     | 7      | 10.8         | 6,760             | 11.2 |  |  |
| Other     | 15     | 7.0          | 1,279             | 3.2  |  |  |

\*Source: <a href="http://wonder.cdc.gov/">http://wonder.cdc.gov/</a>
West Virginia Bureau for Public Health
Health Statistics Center, Vital Statistics System

Approximately one out of five (21.1%) infant deaths in 2018 was due to SUIDS (sudden unexplained infant death syndrome). Nearly one in four (23.4%) was the result of congenital malformations, while 35.9% were due to certain conditions originating in the perinatal period, including disorders relating to short gestation and unspecified low birthweight (9.4%).

### Neonatal/Postneonatal Deaths

The number of neonatal deaths remained the same at 78 for 2017 and 2018. However, the neonatal death rate increased from 4.2 deaths per 1,000 live births among infants aged less than 28 days in 2017 to 4.3 in 2018. Neonatal deaths comprised 60.9% of all West Virginia resident infant deaths in 2018, compared with 58.8% in 2017. The rate of postneonatal deaths declined from 3.0 deaths per 1,000 neonatal survivors in 2017 to 2.8 in 2018. The 2018 U.S. neonatal death rate was 3.8, while the postneonatal rate was 1.9 deaths per 1,000 neonatal survivors.

### **Fetal Deaths**

Fetal deaths are registered when birthweight is at least 350 grams or, if the weight is unknown, those occurring after 20 or more weeks gestation.

The 103 resident fetal deaths reported with a birthweight of at least 350 grams or, if the weight is unknown, those occurring after 20 or more weeks of gestation. in 2018 were four less than in 2017 (107). The fetal death ratio dropped from 5.7 deaths per 1,000 live births in 2017 to 5.6 in 2018. The majority (90.3%) of fetal deaths were due to conditions originating in the

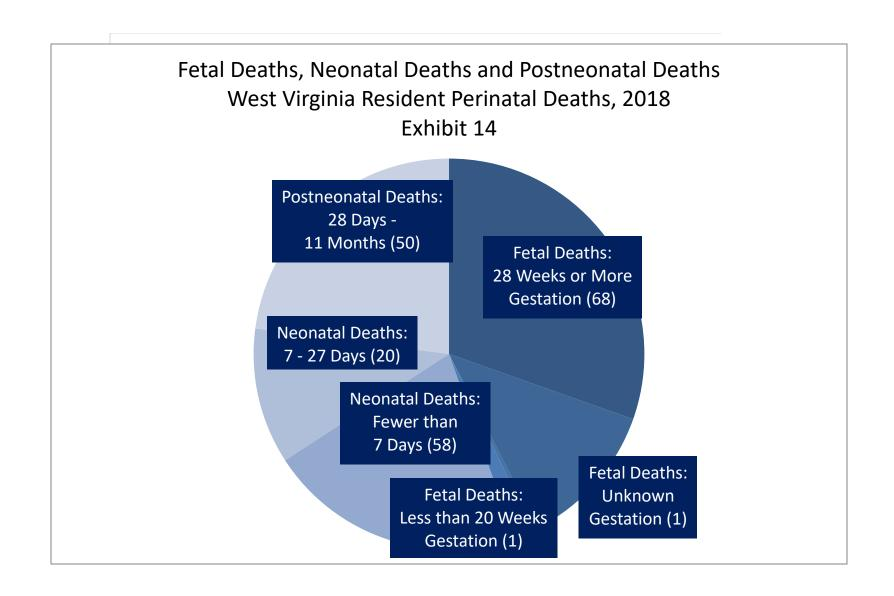
perinatal period, including maternal conditions (0.9%), maternal complications (50.5%), short gestation and low birthweight (3.9%) and other ill-defined perinatal conditions (24.3%). There were nine (9) fetal deaths due to congenital malformations in 2018, 8.7% of the total.

### Fetal Deaths, Neonatal Deaths and Postneonatal Deaths: Number and Rate/Ratio West Virginia Resident Deaths, 1925-2018 Table 31

|      | Fetal  | Deaths     | Neonat | tal Deaths |        | Postneonatal | Deaths         |
|------|--------|------------|--------|------------|--------|--------------|----------------|
| Vasa |        | Ratio per  |        | Rate per   |        | Rate per     | Rate per       |
| Year | Number | 1,000 Live | Number | 1,000 Live | Number | 1,000 Live   | 1,000 Neonatal |
|      |        | Births     |        | Births     |        | Births       | Survivors*     |
| 1925 | 1,740  | 38.5       | N/A    | N/A        | N/A    | N/A          | N/A            |
| 1930 | 1,547  | 37.2       | N/A    | N/A        | N/A    | N/A          | N/A            |
| 1935 | 1,647  | 39.4       | 1,467  | 35.1       | 1,071  | 25.6         | 26.6           |
| 1940 | 1,483  | 35.4       | 1,321  | 31.5       | 937    | 22.4         | 23.1           |
| 1945 | 1,594  | 41.5       | 1,085  | 28.2       | 928    | 24.1         | 24.8           |
| 1950 | 1,126  | 22.1       | 1,184  | 23.3       | 665    | 13.1         | 13.4           |
| 1955 | 813    | 18.4       | 847    | 19.2       | 351    | 7.9          | 8.1            |
| 1960 | 583    | 14.7       | 713    | 18.0       | 292    | 7.4          | 7.5            |
| 1965 | 575    | 18.0       | 649    | 20.3       | 218    | 6.8          | 7.0            |
| 1970 | 513    | 17.0       | 542    | 18.0       | 163    | 5.4          | 5.5            |
| 1975 | 323    | 11.6       | 385    | 13.8       | 128    | 4.6          | 4.6            |
| 1980 | 275    | 9.3        | 235    | 8.0        | 112    | 3.8          | 3.8            |
| 1985 | 208    | 8.6        | 175    | 7.3        | 82     | 3.4          | 3.4            |
| 1990 | 168    | 7.4        | 142    | 6.3        | 80     | 3.5          | 3.6            |
| 1995 | 143    | 6.8        | 103    | 4.9        | 57     | 2.7          | 2.7            |
| 2000 | 142    | 6.8        | 103    | 4.9        | 56     | 2.7          | 2.7            |
| 2005 | 115    | 5.5        | 106    | 5.1        | 62     | 3.0          | 3.0            |
| 2010 | 83     | 4.1        | 82     | 4.0        | 68     | 3.3          | 3.3            |
| 2011 | 82     | 4.0        | 86     | 4.2        | 55     | 2.7          | 2.7            |
| 2012 | 81     | 3.9        | 96     | 4.6        | 56     | 2.7          | 2.7            |
| 2013 | 84     | 4.0        | 93     | 4.5        | 64     | 3.1          | 3.1            |
| 2014 | 87     | 4.3        | 92     | 4.5        | 52     | 2.6          | 2.6            |
| 2015 | 86     | 4.3        | 85     | 4.3        | 54     | 2.7          | 2.7            |
| 2016 | 96     | 5.0        | 84     | 4.4        | 55     | 2.9          | 2.9            |
| 2017 | 107    | 5.7        | 78     | 4.2        | 55     | 2.9          | 3.0            |
| 2018 | 103    | 5.6        | 78     | 4.2        | 50     | 2.7          | 2.8            |

<sup>\*</sup>Neonatal Survivors are live births minus neonatal deaths

West Virginia Bureau for Public Health



### Causes of Resident Infant Deaths by Age West Virginia, 2018 Table 32

| ICDA 10            |   | 1       | 1 +0      | 7 +0       | 20 Days          |          |
|--------------------|---|---------|-----------|------------|------------------|----------|
| ICDA 10            | Cause of Death  | Under   | 1 to<br>6 | 7 to<br>27 | 28 Days<br>to 11 | Total    |
| Code               | Cause of Death  | 1 Day   |           |            |                  | TOtal    |
| Number             | Tatal Darable, All Courses  | 20      | Days      | Days       | Months           | 420      |
| A00-Z99<br>A00-B99 | Total Deaths, All Causes Certain Infectious and Parasitic Diseases                                      | 38<br>0 | 20<br>0   | 20<br>1    | 50<br>3          | 128<br>4 |
| A00-B99<br>A00-A09 | Intestinal Infectious Diseases  | 0       | 0         | 1          | 3<br>1           | 2        |
| A00-A03            | Diarrhoea and Gastroenteritis of Presumed Infectious Origin   | 0       | 0         | 1          | 1                | 2        |
| B00-B09            | Viral Infections Characterized by Skin and Mucous Membrane Lesions                                      | 0       | 0         | 0          | 1                | 1        |
| B00                | Herpesviral [Herpes Simplex] Infection  | 0       | 0         | 0          | 1                | 1        |
| B25-B34            | Other Viral Diseases  | 0       | 0         | 0          | 1                | 1        |
| B34                | Viral Infection of Unspecified Site   | 0       | 0         | 0          | 1                | 1        |
| C00-D48            | Neoplasms   | 1       | 0         | 0          | 0                | 1        |
| D37-D48            | Neoplasms of Uncertain or Unknown Behavior  | 1       | 0         | 0          | 0                | 1        |
| D48                | Neoplasm of Uncertain or Unknown Behavior of Other and Unspecified Sites                                | 1       | 0         | 0          | 0                | 1        |
| E00-E90            | Endocrine, Nutritional and Metabolic Diseases   | 0       | 0         | 1          | 1                | 2        |
| E00-E07            | Disorders of Thyroid Gland  | 0       | 0         | 0          | 1                | 1        |
| E05                | Thyrotoxicosis [Hyperthyroidism]  | 0       | 0         | 0          | 1                | 1        |
| E70-E90            | Metabolic Disorders   | 0       | 0         | 1          | 0                | 1        |
| E87                | Other Disorders of Fluid, Electrolyte and Acid-Base Balance   | 0       | 0         | 1          | 0                | 1        |
| G00-G99            | Diseases of the Nervous System  | 0       | 0         | 0          | 2                | 2        |
| G35-G37            | Demyelinating Diseases of the Central Nervous System  | 0       | 0         | 0          | 1                | 1        |
| G37                | Other Demyelinating   | 0       | 0         | 0          | 1                | 1        |
| G40-G47            | Episodic and Paroxysmal Disorders   | 0       | 0         | 0          | 1                | 1        |
| G40                | Epilepsy  | 0       | 0         | 0          | 1                | 1        |
| 100-199            | Diseases of the Circulatory System  | 0       | 0         | 0          | 2                | 2        |
| 100-109,           |   | _       | _         | _          | _                | _        |
| 113, 120-          | Diseases of the Heart   | 0       | 0         | 0          | 2                | 2        |
| 126-128            | Pulmonary Heart Disease and Diseases of Pulmonary Circulation   | 0       | 0         | 0          | 1                | 1        |
| 127                | Other Pulmonary Heart Diseases  | 0       | 0         | 0          | 1                | 1        |
| 130-152            | Other forms of Heart Diseases   | 0       | 0         | 0          | 1                | 1        |
| 131                | Other Diseases of Pericardium   | 0       | 0         | 0          | 1                | 1        |
| J00-J99            | Diseases of the Respiratory System  | 0       | 0         | 0          | 3                | 3        |
| J00-J06<br>J06     | Acute Upper Respiratory Infections Acute Upper Respiratory Infections of Multiple and Unspecified Sites | 0       | 0         | 0          | 1<br>1           | 1<br>1   |
| J09-J18            | Influenza and Pneumonia   | 0       | 0         | 0          | 1                | 1        |
| J18                | Pneumonia, Organism Unspecified   | 0       | 0         | 0          | 1                | 1        |
| J20-J22            | Other Acute Lower Respiratory Infections  | 0       | 0         | 0          | 1                | 1        |
| J21                | Acute Bronchiolitis   | 0       | 0         | 0          | 1                | 1        |
| N00-N99            | Diseases of the Genitourinary System  | 0       | 0         | 0          | 1                | 1        |
| N17-N19            | Renal Failure   | 0       | 0         | 0          | 1                | 1        |
| N19                | Unspecified Renal Failure   | 0       | 0         | 0          | 1                | 1        |
| P00-P96            | Certain Conditions Originating in the Perinatal Period  | 23      | 16        | 7          | 0                | 46       |
| P00-P04            | Newborn Affected by Maternal Factors and by Complications of Pregnancy, Labor and Delivery              | 10      | 4         | 1          | 0                | 15       |
| P00                | Newborn Affected by Maternal Conditions That May Be Unrelated to Present Pregnancy                      | 1       | 1         | 0          | 0                | 2        |
| P00.0              | Maternal Hypertensive Disorders   | 1       | 0         | 0          | 0                | 1        |
| P00.5              | Maternal Injury   | 0       | 1         | 0          | 0                | 1        |
| P01                | Newborn Affected by Maternal Complications of Pregnancy   | 5       | 0         | 0          | 0                | 5        |
| P01.0              | Incompetent Cervix  | 1       | 0         | 0          | 0                | 1        |
| P01.1              | Premature Rupture of Membranes  | 3       | 0         | 0          | 0                | 3        |
| P01.3              | Polyhydramnios  | 1       | 0         | 0          | 0                | 1        |
| P02                | Newborn Affected by Complications of Placenta, Cord and Membranes                                       | 1       | 1         | 1          | 0                | 3        |
| P02.3              | Placental Transfusion Syndromes   | 0       | 1         | 0          | 0                | 1        |
| P02.5              | Other Compression of Umbilical Cord   | 0       | 0         | 1          | 0                | 1        |
| P02.6              | Other and Unspecified Conditions of Umbilical Cord  | 1       | 0         | 0          | 0                | 1        |
| P03                | Newborn Affected by Other Complications of Labor and Delivery   | 1       | 2         | 0          | 0                | 3        |
| P04                | Newborn Affected by Noxious Influences Transmitted Via Placenta or Breast Milk                          | 2       | 0         | 0          | 0                | 2        |
| P05-P08            | Disorders Related to Length of Gestation and Fetal Growth   | 10      | 2         | 0          | 0                | 12       |
| P07                | Disorders Related to Short Gestation and Low Birthweight, Not Elsewhere Classified                      | 10      | 2         | 0          | 0                | 12       |
| P07.0              | Extremely Low Birthweight   | 1       | 0         | 0          | 0                | 1        |
| P07.2              | Extreme Immaturity  | 6       | 0         | 0          | 0                | 6        |
| P07.3              | Other Preterm Infants   | 3       | 2         | 0          | 0                | 5        |
| P20-P29            | Respiratory and Cardiovascular Disorders Specific to the Perinatal Period                               | 2       | 4         | 1          | 0                | 7        |
| P21                | Birth Asphyxia  | 0       | 1         | 0          | 0                | 1        |
| P22                | Respiratory Distress of Newborn   | 1       | 3         | 0          | 0                | 4        |

### Causes of Resident Infant Deaths by Age West Virginia, 2018 Table 32 (Cont'd)

| ICDA 10        |  |         | 1 to   | 7 to   | 28 Days |          |
|----------------|--|---------|--------|--------|---------|----------|
| Code           | Cause of Death   | Under   | 6      | 27     | to 11   | Total    |
| Number         |  | 1 Day   | Days   | Days   | Months  |          |
| P22.0          | Respiratory Distress Syndrome  | 1       | 3      | 0      | 0       | 4        |
| P23            | Congenital Pneumonia   | 0       | 0      | 1      | 0       | 1        |
| P29            | Cardiovascular Disorders Originating in the Perinatal Period   | 1       | 0      | 0      | 0       | 1        |
| P29.1          | Neonatal Cardiac Dysrhythmia   | 1       | 0      | 0      | 0       | 1        |
| P35-P39        | Infections Specific to the Perinatal Period  | 0       | 1      | 3      | 0       | 4        |
| P35            | Congenital Viral Diseases  | 0       | 0      | 1      | 0       | 1        |
| P36            | Bacterial Sepsis of Newborn  | 0       | 1      | 2      | 0       | 3        |
| P50-P61        | Hemorrhagic and Hematological Disorders of Newborn   | 1       | 4      | 0      | 0       | 5        |
| P52            | Intracranial Nontraumatic Hemorrhage of Newborn  | 0       | 3      | 0      | 0       | 3        |
| P60            | Disseminated Intravascular Coagulation of Newborn  | 0       | 1      | 0      | 0       | 1        |
| P61            | Other Perinatal Hematological Disorders  | 1       | 0      | 0      | 0       | 1        |
| P75-P78        | Digestive System Disorders of Newborn  | 0       | 0      | 2      | 0       | 2        |
| P77            | Necrotizing Enterocolitis of Newborn   | 0       | 0      | 2      | 0       | 2        |
| P80-P83        | Conditions Involving the Integument and Temperature Regulation of Newborn  | 0       | 1      | 0      | 0       | 1        |
| P83            | Other Conditions of Integument Specific to Newborn   | 0<br>14 | 1<br>3 | 0<br>7 | 0<br>6  | 1<br>30  |
| Q00-Q99        | Congenital Malformations, Deformations and Chromosomal Abnormalities  Congenital Malformations of the Nervous System                   | 2       | 0      | 2      | 0       | 4        |
| Q00-Q07<br>Q00 | Anencephaly and Similar Malformations  | 1       | 0      | 1      | 0       | 2        |
| Q01            | Encephalocele  | 0       | 0      | 1      | 0       | 1        |
| Q01            | Other Congenital Malformations of Brain  | 1       | 0      | 0      | 0       | 1        |
| Q20-Q28        | Congenital Malformations of the Circulatory System   | 3       | 2      | 1      | 3       | 9        |
| Q21            | Congenital Malformations of Cardiac Septa  | 0       | 1      | 0      | 1       | 2        |
| Q22            | Congenital Malformations of Pulmonary and Tricuspid Valves   | 0       | 0      | 0      | 1       | 1        |
| Q23            | Congenital Malformations of Aortic and Mitral Valves   | 3       | 0      | 0      | 0       | 3        |
| Q24            | Other Congenital Malformations of the Heart  | 0       | 1      | 1      | 1       | 3        |
| Q30-Q34        | Congenital Malformations of the Respiratory System   | 2       | 0      | 0      | 0       | 2        |
| Q33            | Congenital Malformations of Lung   | 2       | 0      | 0      | 0       | 2        |
| Q60-Q64        | Congenital Malformations of the Urinary System   | 2       | 0      | 0      | 0       | 2        |
| Q60            | Renal Agenesis and Other Reduction Defects of Kidney   | 1       | 0      | 0      | 0       | 1        |
| Q61            | Cystic Kidney Disease  | 1       | 0      | 0      | 0       | 1        |
| Q65-Q79        | Congenital Malformations and Deformations of the Musculoskeletal System  | 3       | 1      | 0      | 0       | 4        |
| Q77            | Osteochondrodysplasia with Defects of Growth of Tubular Bones and Spine  | 2       | 0      | 0      | 0       | 2        |
| Q79            | Congenital Malformations of Musculoskeletal System, Not Elsewhere Classified   | 1       | 1      | 0      | 0       | 2        |
| Q80-Q89        | Other Congenital Malformations   | 1       | 0      | 1      | 2       | 4        |
| Q87            | Other Specified Congenital Malformation Syndromes Affecting Multiple Systems   | 1       | 0      | 0      | 1       | 2        |
| Q89            | Other Congenital Malformations, Not Elsewhere Classified   | 0       | 0      | 1      | 1       | 2        |
| Q90-Q99        | Chromosomal Abnormalities, Not Elsewhere Classified  | 1       | 0      | 3      | 1       | 5        |
| Q91            | Edwards' Syndrome and Patau's Syndrome   | 1       | 0      | 3      | 0       | 4        |
| Q92<br>R00-R99 | Other Trisomies and Partial Trisomies of the Autosomes, Not Elsewhere Classified   | 0       | 0      | 0<br>3 | 1<br>22 | 1<br>25  |
| R95-R99        | Symptoms, Signs and Abnormal Clinical and Laboratory Findings, Not Elsewhere Classified<br>III-Defined and Unknown Causes of Mortality | 0       | 0      | 3      | 22      | 25<br>25 |
| R95            | Sudden Infant Death Syndrome   | 0       | 0      | 0      | 6       | 6        |
| R99            | Other III-Defined and Unspecified Causes of Mortality  | 0       | 0      | 3      | 16      | 19       |
| V01-Y98        | External Causes of Morbidity and Mortality   | 0       | 1      | 1      | 10      | 12       |
| V01-V99        | Transport Accidents  | 0       | 1      | 0      | 2       | 3        |
| V80-V89        | Other Land Transport Accidents   | 0       | 1      | 0      | 2       | 3        |
| V87            | Traffic Accident of Specified Type but Victim's Mode of Transport Unknown  | 0       | 1      | 0      | 0       | 1        |
| V89            | Motor- or Nonmotor-Vehicle Accident, Type of Vehicle Unspecified   | 0       | 0      | 0      | 2       | 2        |
| W00-X59        | Other External Causes of Accidental Injury   | 0       | 0      | 1      | 2       | 3        |
| W75-           | Other Accidental Threats to Breathing  | 0       | 0      | 1      | 2       | 3        |
| W75            | Accidental Suffocation and Strangulation in Bed  | 0       | 0      | 1      | 1       | 2        |
| W84            | Unspecified Threat to Breathing  | 0       | 0      | 0      | 1       | 1        |
| X85-Y09        | Assault  | 0       | 0      | 0      | 2       | 2        |
| Y07            | Other Maltreatment Syndromes   | 0       | 0      | 0      | 1       | 1        |
| Y08            | Assault by Other Specified Means   | 0       | 0      | 0      | 1       | 1        |
| Y10-Y34        | Event of Undetermined Intent   | 0       | 0      | 0      | 4       | 4        |
| Y11            | Poisoning by Antiepileptic, Sedative-Hypnotic, Antiparkinsonism and Psychotropic Drugs,  | 0       | 0      | 0      | 1       | 1        |
| Y14            | Poisoning by Other and Unspecified Drugs, Medicaments and Biological Substances,   | 0       | 0      | 0      | 1       | 1        |
| Y20            | Hanging, Strangulation and Suffocation, Undetermined Intent  | 0       | 0      | 0      | 1       | 1        |
| Y34            | Unspecified Event, Undetermined Intent   | 0       | 0      | 0      | 1       | 1        |

### Causes of Resident Infant Deaths by Birthweight West Virginia, 2018 Table 33

| 1004.10            |   |       | Birth   | weight   |       |       |
|--------------------|---|-------|---------|----------|-------|-------|
| ICDA 10            | 0 (0 1)   | Less  | 1,500 - | 2,500    |       |       |
| Code               | Cause of Death  | than  | 2,499   | Grams or | Un-   | Total |
| Number             |   | 1,500 | Grams   | More     | known |       |
| A00-Z99            | Total Deaths, All Causes  | 54    | 22      | 50       | 2     | 128   |
| A00-B99            | Certain Infectious and Parasitic Diseases   | 4     | 0       | 0        | 0     | 4     |
| A00-A09            | Intestinal Infectious Diseases  | 2     | 0       | 0        | 0     | 2     |
| A09                | Diarrhoea and Gastroenteritis of Presumed Infectious Origin   | 2     | 0       | 0        | 0     | 2     |
| B00-B09            | Viral Infections Characterized by Skin and Mucous Membrane Lesions  | 1     | 0       | 0        | 0     | 1     |
| B00                | Herpesviral [Herpes Simplex] Infection  | 1     | 0       | 0        | 0     | 1     |
| B25-B34            | Other Viral Diseases  | 1     | 0       | 0        | 0     | 1     |
| B34                | Viral Infection of Unspecified Site   | 1     | 0       | 0        | 0     | 1     |
| C00-D48            | Neoplasms   | 1     | 0       | 0        | 0     | 1     |
| D37-D48            | Neoplasms of Uncertain or Unknown Behavior  | 1     | 0       | 0        | 0     | 1     |
| D48                | Neoplasm of Uncertain or Unknown Behavior of Other and Unspecified Sites  | 1     | 0       | 0        | 0     | 1     |
| E00-E90            | Endocrine, Nutritional and Metabolic Diseases   | 1     | 0       | 1        | 0     | 2     |
| E00-E07            | Disorders of Thyroid Gland  | 0     | 0       | 1        | 0     | 1     |
| E05                | Thyrotoxicosis [Hyperthyroidism]  | 0     | 0       | 1        | 0     | 1     |
| E70-E90            | Metabolic Disorders   | 1     | 0       | 0        | 0     | 1     |
| E87                | Other Disorders of Fluid, Electrolyte and Acid-Base Balance   | 1     | 0       | 0        | 0     | 1     |
| G00-G99            | Diseases of the Nervous System  | 1     | 0       | 1        | 0     | 2     |
| G35-G37            | Demyelinating Diseases of the Central Nervous System  | 1     | Ö       | 0        | 0     | 1     |
| G37                | Other Demyelinating   | 1     | Ö       | Ö        | 0     | 1     |
| G40-G47            | Episodic and Paroxysmal Disorders   | 0     | o o     | 1        | 0     | 1     |
| G40                | Epilepsy  | Ö     | o o     | 1        | 0     | 1     |
| 100-199            | Diseases of the Circulatory System  | Ö     | 1       | 1        | 0     | 2     |
| 100-109, 111       | Discuses of the circulatory system  | Ü     | _       | _        | Ü     |       |
| 113, 120-151       | Diseases of the Heart   | 0     | 1       | 1        | 0     | 2     |
| 126-128            | Pulmonary Heart Disease and Diseases of Pulmonary Circulation   | 0     | 1       | 0        | 0     | 1     |
| 120-128            | Other Pulmonary Heart Diseases  | 0     | 1       | 0        | 0     | 1     |
| 130-152            | Other forms of Heart Diseases   | 0     | 0       | 1        | 0     | 1     |
| 130-132<br>131     | Other Diseases of Pericardium   | 0     | 0       | 1        | 0     | 1     |
| J00-J99            | Diseases of the Respiratory System  | 2     | 0       | 1        | 0     | 3     |
| J00-J06            | Acute Upper Respiratory Infections  | 0     | 0       | 1        | 0     | 1     |
| J06                | Acute Opper Respiratory Infections of Multiple and Unspecified Sites  | 0     | 0       | 1        | 0     | 1     |
| J09-J18            | Influenza and Pneumonia   | 1     | 0       | 0        | 0     | 1     |
| J18                | Pneumonia, Organism Unspecified   | 1     | 0       | 0        | 0     | 1     |
| J20-J22            | Other Acute Lower Respiratory Infections  | 1     | 0       | 0        | 0     | 1     |
| J21                | Acute Bronchiolitis   | 1     | 0       | 0        | 0     | 1     |
| N00-N99            | Diseases of the Genitourinary System  | 1     | 0       | 0        | 0     | 1     |
| N17-N19            | Renal Failure   | 1     | 0       | 0        | 0     | 1     |
| N17-N19<br>N19     | Unspecified Renal Failure   | 1     | 0       | 0        | 0     | 1     |
| P00-P96            | ·   | 36    | 1       | 7        | 2     | 46    |
| P00-P96<br>P00-P04 | Certain Conditions Originating in the Perinatal Period  Newborn Affected by Maternal Factors and by Complications of Pregnancy, Labor and | 10    | 1       | 3        | 1     | 15    |
| P00-P04<br>P00     | Newborn Affected by Maternal Conditions That May Be Unrelated to Present  | 10    | 0       | 0        | 1     | 2     |
| P00.0              |   |       | 0       | 0        | 0     | 1     |
|                    | Maternal Hypertensive Disorders   | 1     | _       | -        | -     | l l   |
| P00.5              | Maternal Injury   | 0     | 0       | 0        | 1     | 1     |
| P01                | Newborn Affected by Maternal Complications of Pregnancy   | 5     | 0       | 0        | 0     | 5     |
| P01.0              | Incompetent Cervix  | 1     | 0       | 0        | 0     | 1     |
| P01.1              | Premature Rupture of Membranes  | 3     | 0       | 0        | 0     | 3     |
| P01.3              | Polyhydramnios  | 1     | 0       | 0        | 0     | 1     |
| P02                | Newborn Affected by Complications of Placenta, Cord and Membranes   | 1     | 0       | 2        | 0     | 3     |
| P02.3              | Placental Transfusion Syndromes   | 1     | 0       | 0        | 0     | 1     |
| P02.5              | Other Compression of Umbilical Cord   | 0     | 0       | 1        | 0     | 1     |
| P02.6              | Other and Unspecified Conditions of Umbilical Cord  | 0     | 0       | 1        | 0     | 1     |
| P03                | Newborn Affected by Other Complications of Labor and Delivery   | 1     | 1       | 1        | 0     | 3     |
| P04                | Newborn Affected by Noxious Influences Transmitted Via Placenta or Breast   | 2     | 0       | 0        | 0     | 2     |
| P05-P08            | Disorders Related to Length of Gestation and Fetal Growth   | 11    | 0       | 0        | 1     | 12    |
| P07                | Disorders Related to Short Gestation and Low Birthweight, Not Elsewhere   | 11    | 0       | 0        | 1     | 12    |
| P07.0              | Extremely Low Birthweight   | 1     | 0       | 0        | 0     | 1     |
| P07.2              | Extreme Immaturity  | 6     | 0       | 0        | 0     | 6     |
| P07.3              | Other Preterm Infants   | 4     | 0       | 0        | 1     | 5     |
| P20-P29            | Respiratory and Cardiovascular Disorders Specific to the Perinatal Period   | 4     | 0       | 3        | 0     | 7     |
| P21                | Birth Asphyxia  | 1     | 0       | 0        | 0     | 1     |
| P22                | Respiratory Distress of Newborn   | 3     | 0       | 1        | 0     | 4     |

### Causes of Resident Infant Deaths by Birthweight West Virginia, 2018 Table 33 (Cont'd)

| Code   Cause of Death   Cause of Death   Cause of Death   Cade   Cause of Death   Cade   Cause of Death   Cade   Cause of Death   Cade   Cad   | ICDA 10 |   |      | Birth   | weight   |       |       |
|--|---------|---|------|---------|----------|-------|-------|
| Number   Respiratory Distress Syndrome   1,500   Grams of More   Respiratory Distress Syndrome   3   0   1   0   0   1   0   0   1   0   0   |         | Cause of Dooth  | Less | 1,500 - | 2,500    | Ha    | Takal |
| P22.0  |         | Cause of Death  | than | 2,499   | Grams or |       | Total |
| P.23   | Number  |   |      | ,       |          | known |       |
| P29  | P22.0   | Respiratory Distress Syndrome   | 3    | 0       | 1        | 0     | 4     |
| P29-1  | P23     | Congenital Pneumonia  | 0    | 0       | 1        | 0     | 1     |
| P35-P39  | P29     | Cardiovascular Disorders Originating in the Perinatal Period              | 0    | 0       | 1        | 0     | 1     |
| P35  | P29.1   | Neonatal Cardiac Dysrhythmia  | 0    | 0       | 1        | 0     | 1     |
| Bacterial Sepsis of Newborn  | P35-P39 | Infections Specific to the Perinatal Period                               | 3    | 0       | 1        | 0     | 4     |
| PSO-PE1  | P35     | Congenital Viral Diseases   | 0    | 0       | 1        | 0     | 1     |
| PS2  | P36     | Bacterial Sepsis of Newborn   | 3    | 0       | 0        | 0     | 3     |
| P66  | P50-P61 | Hemorrhagic and Hematological Disorders of Newborn                        | 5    | 0       | 0        | 0     | 5     |
| P61  | P52     | Intracranial Nontraumatic Hemorrhage of Newborn                           | 3    | 0       | 0        | 0     | 3     |
| P75-P78  | P60     | Disseminated Intravascular Coagulation of Newborn                         | 1    | 0       | 0        | 0     | 1     |
| P77  | P61     | Other Perinatal Hematological Disorders                                   | 1    | 0       | 0        | 0     | 1     |
| P80-P83  | P75-P78 | Digestive System Disorders of Newborn                                     | 2    | 0       | 0        | 0     | 2     |
| Description      | P77     | Necrotizing Enterocolitis of Newborn                                      | 2    | 0       | 0        | 0     | 2     |
| Q00-099 Congenital Malformations of the Nervous System         1         2         1         0         0           Q00-007 Anencephaly and Similar Malformations of the Nervous System         0         1         1         0         0         1         1         0         0         0         1         1         0         0         0         1         1         0 <td>P80-P83</td> <td>Conditions Involving the Integument and Temperature Regulation of Newborn</td> <td>1</td> <td>0</td> <td>0</td> <td>0</td> <td>1</td>  | P80-P83 | Conditions Involving the Integument and Temperature Regulation of Newborn | 1    | 0       | 0        | 0     | 1     |
| Congenital Malformations of the Nervous System   1   | P83     | Other Conditions of Integument Specific to Newborn                        | 1    | 0       | 0        | 0     | 1     |
| Anencephaly and Similar Malformations   0  | Q00-Q99 | Congenital Malformations, Deformations and Chromosomal Abnormalities      | 7    | 13      | 10       | 0     | 30    |
| DOI  | Q00-Q07 | Congenital Malformations of the Nervous System                            | 1    | 2       | 1        | 0     | 4     |
| Q04         Other Congenital Malformations of Brain         1         0         0         0           Q20-Q28         Congenital Malformations of the Circulatory System         1         3         5         0           Q21         Congenital Malformations of Cardiac Septa         1         1         1         0         0           Q22         Congenital Malformations of Arctic and Mitral Valves         0         1         2         0           Q24         Other Congenital Malformations of the Heart         0         0         3         0           Q30-Q34         Congenital Malformations of the Heart         0         0         3         0           Q33         Congenital Malformations of the Unary System         2         0         0         0           Q33         Congenital Malformations of the Unary System         0         0         1         1         0           Q60         Congenital Malformations of the Reduction Defects of Kidney         0         0         1         0         0           Q61         Cystic Kidney Disease         0         0         1         0         0         0         1         0         0         0         1         0         0         0         1 <t< td=""><td>Q00</td><td>Anencephaly and Similar Malformations</td><td>0</td><td>1</td><td>1</td><td>0</td><td>2</td></t<>  | Q00     | Anencephaly and Similar Malformations                                     | 0    | 1       | 1        | 0     | 2     |
| Congenital Malformations of the Circulatory System   | Q01     | Encephalocele   | 0    | 1       | 0        | 0     | 1     |
| Congenital Malformations of Cardiac Septa   1  |         | ·   | 1    | 0       | 0        | 0     | 1     |
| Congenital Malformations of Pulmonary and Tricuspid Valves   |         |   | 1    | 3       | 5        | 0     | 9     |
| Congenital Malformations of Pulmonary and Tricuspid Valves   | Q21     | •                                   | 1    | 1       | 0        | 0     | 2     |
| Congenital Malformations of Aortic and Mitral Valves   |         | ·   | 0    | 1       | 0        | 0     | 1     |
| Other Congenital Malformations of the Heart  |         | · · · · · · · · · · · · · · · · · · ·                                     | 0    | 1       | 2        | 0     | 3     |
| Congenital Malformations of the Respiratory System   |         |   | 0    |         |          | _     | 3     |
| Congenital Malformations of Lung   |         | 9   | 2    | -       |          | 0     | 2     |
| Congenital Malformations of the Urinary System   |         |   |      | _       | -        | _     | 2     |
| Q60         Renal Agenesis and Other Reduction Defects of Kidney         0         0         1         0           Q61         Cytic Kidney Disease         0         1         0         0           Q65-Q79         Congenital Malformations and Deformations of the Musculoskeletal System         0         1         1         0           Q77         Osteochondrodysplasia with Defects of Growth of Tubular Bones and Spine         0         1         1         0           Q79         Congenital Malformations of Musculoskeletal System, Not Elsewhere Classified         0         1         1         0           Q80-Q89         Other Congenital Malformations Syndromes Affecting Multiple         1         0         1         0           Q87         Other Congenital Malformations, Not Elsewhere Classified         0         2         0         0           Q89         Other Origonegnital Malformations, Not Elsewhere Classified         0         2         0         0           Q89         Other Origonegnital Malformations, Not Elsewhere Classified         0         2         0         0           Q92         Chromosomal Abnormal Clinical and Laboratory Findings, Not Elsewhere         0         1         0         0           Q92         Symptoms, Signs and Abnormal Clinical and Laboratory Findings,  |         |   |      | _       | _        | _     | 2     |
| Q61         Cystic Kidney Disease         0         1         0         0           Q65-Q79         Congenital Malformations and Deformations of the Musculoskeletal System         0         2         2         0           Q77         Osteochondrodysplasia with Defects of Growth of Tubular Bones and Spine         0         1         1         0           Q79         Congenital Malformations of Musculoskeletal System, Not Elsewhere Classified         0         1         1         0           Q80-Q89         Other Congenital Malformations, Not Elsewhere Classified         0         1         2         1         0           Q87         Other Congenital Malformations, Not Elsewhere Classified         0         2         0         0         0           Q89         Chromosomal Abnormalities, Not Elsewhere Classified         0         2         0   |         | · ·   | -    |         |          | _     | 1     |
| Congenital Malformations and Deformations of the Musculoskeletal System   0  |         |   | 0    | _       |          | _     | 1     |
| Q77         Osteochondrodysplasia with Defects of Growth of Tubular Bones and Spine  |         | · · · · ·   | -    |         | -        | _     | 4     |
| Q79Congenital Malformations of Musculoskeletal System, Not Elsewhere Classified0110Q80-Q89Other Congenital Malformations1210Q87Other Specified Congenital Malformation Syndromes Affecting Multiple1010Q89Other Congenital Malformations, Not Elsewhere Classified0200Q90-Q99Chromosomal Abnormalities, Not Elsewhere Classified2300Q91Edwards' Syndrome and Patau's Syndrome2200Q92Other Trisomies and Partial Trisomies of the Autosomes, Not Elsewhere0100R90-R99Symptoms, Signs and Abnormal Clinical and Laboratory Findings, Not Elsewhere Classified16180R95-R99Ill-Defined and Unknown Causes of Mortality16180R99Other Ill-Defined and Unspecified Causes of Mortality14140V01-Y98External Causes of Morbidity and Mortality14140V01-Y99Transport Accidents01110V80-V89Other Land Transport Accidents0120V87Traffic Accident of Specified Type but Victim's Mode of Transport Unknown0120W80-X59Other External Causes of Accidental Injury0030W75-W84Other Accidental Threats to Breathing0020W75Accidental Suffocation and Strangu   |         |   | -    |         |          | _     | 2     |
| Q80-Q89  |         | · ·   | 0    |         |          | _     | 2     |
| Q87         Other Specified Congenital Malformation Syndromes Affecting Multiple         1         0         1         0           Q89         Other Congenital Malformations, Not Elsewhere Classified         0         2         0         0           Q90-Q99         Chromosomal Abnormalities, Not Elsewhere Classified         2         3         0         0           Q91         Edwards' Syndrome and Patau's Syndrome         2         2         0         0           Q92         Other Trisomies and Partial Trisomies of the Autosomes, Not Elsewhere         0         1         0         0           R95-R99         Symptoms, Signs and Abnormal Clinical and Laboratory Findings, Not Elsewhere Classified         1         6         18         0           R95-R99         Ill-Defined and Unknown Causes of Mortality         1         6         18         0           R95         Sudden Infant Death Syndrome         0         2         4         0           R99         Other Ill-Defined and Unknown Causes of Mortality         1         4         14         0           V01-Y98         External Causes of Morbidity and Unspecified Causes of Mortality         1         4         14         0           V80-V89         Other Land Transport Accidents         0         1 <td< td=""><td></td><td></td><td>1</td><td></td><td></td><td>_</td><td>4</td></td<>  |         |   | 1    |         |          | _     | 4     |
| Q89Other Congenital Malformations, Not Elsewhere Classified0200Q90-Q99Chromosomal Abnormalities, Not Elsewhere Classified2300Q91Edwards' Syndrome and Patau's Syndrome2200Q92Other Trisomies and Partial Trisomies of the Autosomes, Not Elsewhere0100R00-R99Symptoms, Signs and Abnormal Clinical and Laboratory Findings, Not Elsewhere Classified16180R95-R99Ill-Defined and Unknown Causes of Mortality16180R95Sudden Infant Death Syndrome0240R99Other Ill-Defined and Unspecified Causes of Mortality14140V01-V98External Causes of Morbidity and Mortality01110V01-V99Transport Accidents0120V80-V89Other Land Transport Accidents0120V87Traffic Accident of Specified Type but Victim's Mode of Transport Unknown<br>MOO-X590120V89Motor- or Nonmotor-Vehicle Accident, Type of Vehicle Unspecified0020W00-X59Other External Causes of Accidental Injury0030W75-W84Other Accidental Threats to Breathing0030W75Accidental Suffocation and Strangulation in Bed0020W84Unspecified Threat to Breathing0010   |         |   |      |         |          | _     | 2     |
| Q90-Q99Chromosomal Abnormalities, Not Elsewhere Classified2300Q91Edwards' Syndrome and Patau's Syndrome2200Q92Other Trisomies and Partial Trisomies of the Autosomes, Not Elsewhere0100R90-R99Symptoms, Signs and Abnormal Clinical and Laboratory Findings, Not Elsewhere Classified16180R95-R99Ill-Defined and Unknown Causes of Mortality16180R95Sudden Infant Death Syndrome0240R99Other Ill-Defined and Unspecified Causes of Mortality14140V01-V98External Causes of Morbidity and Mortality01110V01-V99Transport Accidents0120V80-V89Other Land Transport Accidents0120V87Traffic Accident of Specified Type but Victim's Mode of Transport Unknown<br>Motor- or Nonmotor-Vehicle Accident, Type of Vehicle Unspecified0020W00-X59Other External Causes of Accidental Injury0030W75-W84Other Accidental Threats to Breathing0030W75Accidental Suffocation and Strangulation in Bed<br>W840020W85-Y09Assault0010Y07Other Maltreatment Syndromes<br>Assault0010Y08Assault by Other Specified Means<br>Y10-Y34Event of Undetermined  |         |   | 0    | 2       | 0        | 0     | 2     |
| Q91Edwards' Syndrome and Patau's Syndrome2200Q92Other Trisomies and Partial Trisomies of the Autosomes, Not Elsewhere0100R00-R99Symptoms, Signs and Abnormal Clinical and Laboratory Findings, Not Elsewhere Classified16180R95-R99Ill-Defined and Unknown Causes of Mortality16180R95Sudden Infant Death Syndrome0240R99Other Ill-Defined and Unspecified Causes of Mortality14140V01-Y98External Causes of Morbidity and Mortality01110V01-Y99Transport Accidents0120V80-V89Other Land Transport Accidents0120V87Traffic Accident of Specified Type but Victim's Mode of Transport Unknown<br>Motor- or Nonmotor-Vehicle Accident, Type of Vehicle Unspecified0010V89Other External Causes of Accidental Injury0030W75-W84Other Accidental Threats to Breathing0030W75Accidental Suffocation and Strangulation in Bed0020W85-Y09Assault0010X85-Y09Assault by Other Specified Means0010Y10-Y34Event of Undetermined Intent0040Y11Poisoning by Antiepileptic, Sedative-Hypnotic, Antiparkinsonism and<br>Poisoning by Other and Unspecified Drugs,   |         |   | 2    |         |          | 0     | 5     |
| Q92Other Trisomies and Partial Trisomies of the Autosomes, Not Elsewhere0100R00-R99Symptoms, Signs and Abnormal Clinical and Laboratory Findings, Not Elsewhere Classified16180R95-R99Ill-Defined and Unknown Causes of Mortality16180R95Sudden Infant Death Syndrome0240R99Other Ill-Defined and Unspecified Causes of Mortality14140V01-Y98External Causes of Morbidity and Mortality01110V01-V99Transport Accidents0120V80-V89Other Land Transport Accidents0120V87Traffic Accident of Specified Type but Victim's Mode of Transport Unknown0120V89Motor- or Nonmotor-Vehicle Accident, Type of Vehicle Unspecified0020W00-X59Other External Causes of Accidental Injury0030W75-W84Other Accidental Threats to Breathing0030W75Accidental Suffocation and Strangulation in Bed0020W85-Y09Assault0010X85-Y09Assault0010Y08Assault by Other Specified Means0010Y10-Y34Event of Undetermined Intent0010Y10Poisoning by Antiepileptic, Sedative-Hypnotic, Antiparkinsonism and<br>Pois  |         |   |      |         | 0        | 0     | 4     |
| R00-R99   Symptoms, Signs and Abnormal Clinical and Laboratory Findings, Not Elsewhere Classified   1  |         |   | 0    |         | 0        | 0     | 1     |
| R95-R99         Ill-Defined and Unknown Causes of Mortality         1         6         18         0           R95         Sudden Infant Death Syndrome         0         2         4         0           R99         Other Ill-Defined and Unspecified Causes of Mortality         1         4         14         0           V01-V98         External Causes of Morbidity and Mortality         0         1         11         0           V01-V99         Transport Accidents         0         1         2         0           V80-V89         Other Land Transport Accidents         0         1         2         0           V87         Traffic Accident of Specified Type but Victim's Mode of Transport Unknown Motor- or Nonmotor-Vehicle Accident, Type of Vehicle Unspecified         0         1         0         0           V89         Other External Causes of Accidental Injury         0         0         2         0           W05-W84         Other Accidental Threats to Breathing         0         0         3         0           W75         Accidental Suffocation and Strangulation in Bed         0         0         2         0           W84         Unspecified Threat to Breathing         0         0         1         0           Y07  |         |   | -    |         | _        | _     | 25    |
| R95 Sudden Infant Death Syndrome R99 Other III-Defined and Unspecified Causes of Mortality V01-Y98 External Causes of Morbidity and Mortality V01-V99 Transport Accidents Other Land Transport Accidents Other Accident of Specified Type but Victim's Mode of Transport Unknown Other Accident of Specified Type but Victim's Mode of Transport Unknown Other External Causes of Accidental Injury Other External Causes of Accidental Injury Other Accidental Threats to Breathing Other Accidental Threats to Breathing Other Accidental Suffocation and Strangulation in Bed Other Accidental S |         | , , , ,   |      |         |          | _     | 25    |
| R99 Other Ill-Defined and Unspecified Causes of Mortality V01-Y98 External Causes of Morbidity and Mortality V01-Y99 Transport Accidents Other Land Transport Accidents Other Cacident of Specified Type but Victim's Mode of Transport Unknown Other  |         |   |      |         |          | _     | 6     |
| V01-Y98External Causes of Morbidity and Mortality01110V01-V99Transport Accidents0120V80-V89Other Land Transport Accidents0120V87Traffic Accident of Specified Type but Victim's Mode of Transport Unknown0100V89Motor- or Nonmotor-Vehicle Accident, Type of Vehicle Unspecified0020W00-X59Other External Causes of Accidental Injury0030W75-W84Other Accidental Threats to Breathing0030W75Accidental Suffocation and Strangulation in Bed0020W84Unspecified Threat to Breathing0010X85-Y09Assault0020Y07Other Maltreatment Syndromes0010Y08Assault by Other Specified Means0010Y10-Y34Event of Undetermined Intent0040Y11Poisoning by Antiepileptic, Sedative-Hypnotic, Antiparkinsonism and<br>Poisoning by Other and Unspecified Drugs, Medicaments and Biological0010   |         | ,   | 1    |         |          | _     | 19    |
| V01-V99Transport Accidents0120V80-V89Other Land Transport Accidents0120V87Traffic Accident of Specified Type but Victim's Mode of Transport Unknown<br>Motor- or Nonmotor-Vehicle Accident, Type of Vehicle Unspecified0100V89Other External Causes of Accidental Injury0020W00-X59Other Accidental Threats to Breathing0030W75-W84Other Accidental Threats to Breathing0030W75Accidental Suffocation and Strangulation in Bed0020W84Unspecified Threat to Breathing0010X85-Y09Assault0010Y07Other Maltreatment Syndromes0010Y08Assault by Other Specified Means0010Y10-Y34Event of Undetermined Intent0040Y11Poisoning by Antiepileptic, Sedative-Hypnotic, Antiparkinsonism and<br>Poisoning by Other and Unspecified Drugs, Medicaments and Biological0010  |         | · · · · · · · · · · · · · · · · · · ·                                     |      |         |          | _     | 12    |
| V80-V89Other Land Transport Accidents0120V87Traffic Accident of Specified Type but Victim's Mode of Transport Unknown<br>Motor- or Nonmotor-Vehicle Accident, Type of Vehicle Unspecified0010V89Other External Causes of Accidental Injury0020W75-W84Other Accidental Threats to Breathing0030W75Accidental Suffocation and Strangulation in Bed0020W84Unspecified Threat to Breathing0010X85-Y09Assault0020Y07Other Maltreatment Syndromes0010Y08Assault by Other Specified Means0010Y10-Y34Event of Undetermined Intent0040Y11Poisoning by Antiepileptic, Sedative-Hypnotic, Antiparkinsonism and<br>Poisoning by Other and Unspecified Drugs, Medicaments and Biological0010  |         |   | -    |         |          | _     | 3     |
| V87 Traffic Accident of Specified Type but Victim's Mode of Transport Unknown V89 Motor- or Nonmotor-Vehicle Accident, Type of Vehicle Unspecified  W00-X59 Other External Causes of Accidental Injury  W75-W84 Other Accidental Threats to Breathing  W75 Accidental Suffocation and Strangulation in Bed  Unspecified Threat to Breathing  W84 Unspecified Threat to Breathing  Assault  Other Maltreatment Syndromes  W85-Y09 Assault by Other Specified Means  Y08 Assault by Other Specified Means  Y10-Y34 Event of Undetermined Intent  Poisoning by Antiepileptic, Sedative-Hypnotic, Antiparkinsonism and Y14 Poisoning by Other and Unspecified Drugs, Medicaments and Biological  O 0 1 0 0 0 0 0 0 0 0 0 0 0 0 0 0 0 0 0   |         | ·   | -    |         |          |       | 3     |
| V89Motor- or Nonmotor-Vehicle Accident, Type of Vehicle Unspecified0020W00-X59Other External Causes of Accidental Injury0030W75-W84Other Accidental Threats to Breathing0030W75Accidental Suffocation and Strangulation in Bed0020W84Unspecified Threat to Breathing0010X85-Y09Assault0020Y07Other Maltreatment Syndromes0010Y08Assault by Other Specified Means0010Y10-Y34Event of Undetermined Intent0040Y11Poisoning by Antiepileptic, Sedative-Hypnotic, Antiparkinsonism and<br>Poisoning by Other and Unspecified Drugs, Medicaments and Biological0010  |         |   |      |         | _        | 1     | 1     |
| W00-X59         Other External Causes of Accidental Injury         0         0         3         0           W75-W84         Other Accidental Threats to Breathing         0         0         3         0           W75         Accidental Suffocation and Strangulation in Bed         0         0         2         0           W84         Unspecified Threat to Breathing         0         0         1         0           X85-Y09         Assault         0         0         2         0           Y07         Other Maltreatment Syndromes         0         0         1         0           Y08         Assault by Other Specified Means         0         0         1         0           Y10-Y34         Event of Undetermined Intent         0         0         4         0           Y11         Poisoning by Antiepileptic, Sedative-Hypnotic, Antiparkinsonism and Poisoning by Other and Unspecified Drugs, Medicaments and Biological         0         0         1         0   |         |   |      | _       |          |       | 2     |
| W75-W84 Other Accidental Threats to Breathing 0 0 0 3 0 0 W75 Accidental Suffocation and Strangulation in Bed 0 0 0 2 0 0 0 0 0 0 0 0 0 0 0 0 0 0 0  |         |   | -    | _       |          |       | 3     |
| W75Accidental Suffocation and Strangulation in Bed0020W84Unspecified Threat to Breathing0010X85-Y09Assault0020Y07Other Maltreatment Syndromes0010Y08Assault by Other Specified Means0010Y10-Y34Event of Undetermined Intent0040Y11Poisoning by Antiepileptic, Sedative-Hypnotic, Antiparkinsonism and<br>Poisoning by Other and Unspecified Drugs, Medicaments and Biological0010  |         | , ,   | -    | _       |          |       | 3     |
| W84         Unspecified Threat to Breathing         0         0         1         0           X85-Y09         Assault         0         0         2         0           Y07         Other Maltreatment Syndromes         0         0         1         0           Y08         Assault by Other Specified Means         0         0         1         0           Y10-Y34         Event of Undetermined Intent         0         0         4         0           Y11         Poisoning by Antiepileptic, Sedative-Hypnotic, Antiparkinsonism and         0         0         1         0           Y14         Poisoning by Other and Unspecified Drugs, Medicaments and Biological         0         0         1         0  |         |   | -    | _       |          | _     | 2     |
| X85-Y09 Assault 0 0 0 2 0 Y07 Other Maltreatment Syndromes 0 0 0 1 0 0 1 0 0 1 0 0 0 0 0 0 0 0 0   |         |   | -    | _       |          | _     | 1     |
| Y07Other Maltreatment Syndromes0010Y08Assault by Other Specified Means0010Y10-Y34Event of Undetermined Intent0040Y11Poisoning by Antiepileptic, Sedative-Hypnotic, Antiparkinsonism and<br>Y140010Y14Poisoning by Other and Unspecified Drugs, Medicaments and Biological0010  |         | · · ·   | -    | _       |          | _     | 2     |
| Y08Assault by Other Specified Means0010Y10-Y34Event of Undetermined Intent0040Y11Poisoning by Antiepileptic, Sedative-Hypnotic, Antiparkinsonism and<br>Y140010Y14Poisoning by Other and Unspecified Drugs, Medicaments and Biological0010   |         |   | _    | _       |          |       | 1     |
| Y10-Y34 Event of Undetermined Intent 0 0 4 0<br>Y11 Poisoning by Antiepileptic, Sedative-Hypnotic, Antiparkinsonism and 0 0 1 0 0 1 0 0 1 0 0 1 0 0 1 0 0 0 0  |         | ,   | -    | _       |          | _     | 1     |
| Y11 Poisoning by Antiepileptic, Sedative-Hypnotic, Antiparkinsonism and 0 0 1 0 1 0 1 1 0 1 1 1 0 1 1 1 1 1 1  |         |   | -    | _       |          |       | 4     |
| Y14 Poisoning by Other and Unspecified Drugs, Medicaments and Biological 0 0 1 0   |         |   | -    | _       | -        | _     |       |
|  |         |   | -    | _       |          | _     | 1     |
|  |         |   | -    | _       |          |       | 1     |
| Y34 Unspecified Event, Undetermined Intent 0 0 1 0   |         |   | -    |         |          |       | 1 1   |

West Virginia Bureaus for Public Health

### Births and Infant Deaths by Selected Risk Factors and Demographics West Virginia Residents, 2018 Table 34

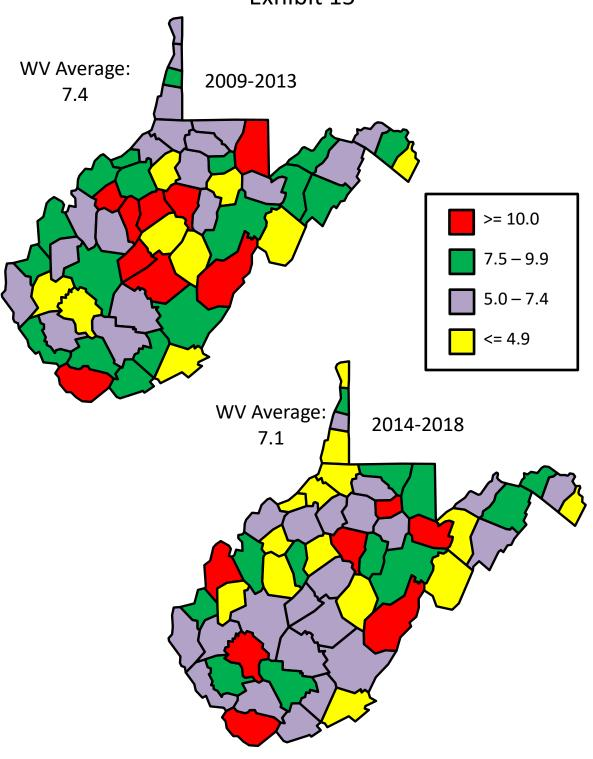
| Factor                            | Bir    | ths      | Infant Deaths |          |  |
|-----------------------------------|--------|----------|---------------|----------|--|
| Factor                            | Number | Percent* | Number        | Percent* |  |
| Total                             | 18,243 |          | 128           |          |  |
| Birthweight < 2,500 Grams         | 1,716  | 9.4%     | 76            | 60.3%    |  |
| Birthweight < 1,500 Grams         | 289    | 1.6%     | 54            | 42.9%    |  |
| Gestational Age < 37 Weeks        | 2,164  | 11.9%    | 77            | 61.1%    |  |
| Gestational Age 37-38 Weeks       | 5,415  | 29.7%    | 20            | 15.9%    |  |
| Gestational Age 39+ Weeks         | 10,656 | 58.4%    | 29            | 23.0%    |  |
| Age of Mother < 20 Years          | 1,321  | 7.2%     | 13            | 10.3%    |  |
| Age of Mother < 15 Years          | 10     | 0.1%     | 0             | 0.0%     |  |
| Unmarried Mothers                 | 8,276  | 83.0%    | 85            | 67.5%    |  |
| Mothers Using Tobacco             | 0      | 0.0%     | 55            | 43.7%    |  |
| White or Caucasian Mothers        | 16,908 | 92.8%    | 112           | 93.3%    |  |
| Black or African American Mothers | 647    | 3.6%     | 8             | 6.7%     |  |
| Mothers of Other Races            | 664    | 3.6%     | 2             | 1.7%     |  |
| Mothers of Unknown Race           | 24     |          | 6             |          |  |

NOTE: Two Infant deaths in 2018 did NOT have a matching birth certificate.

West Virginia Bureau for Public Health

<sup>\*</sup>Percentages are calculated excluding unknown numbers.

### Resident Infant Death Rates by County West Virginia, 2009-2013 and 2014-2018 Exhibit 15



### **Causes of Resident Fetal Deaths** West Virginia, 2014-2018 Table 35

| ICDA 10  | Cause of Death   | 2014* | 2015 | 2016 | 2017 | 2018 |
|----------|--|-------|------|------|------|------|
| Code     | Cause of Death   | 2014  | 2013 | 2010 | 2017 | 2018 |
| A00-Z99* | Total Deaths, All Causes   | 87    | 86   | 96   | 107  | 103  |
| C00-D48  | Neoplasms  | 1     | 0    | 0    | 0    | 1    |
| D10-D36  | Benign Neoplasms   | 1     | 0    | 0    | 0    | 1    |
| D18      | Hemangioma and Lymphangioma, Any Site  | 1     | 0    | 0    | 0    | 1    |
| 100-199  | Diseases of the Circulatory System   | 1     | 0    | 0    | 0    | 0    |
| 160-169  | Cerebrovascular Diseases   | 1     | 0    | 0    | 0    | 0    |
| 162      | Other Nontraumatic Intracranial Hemorrhage   | 1     | 0    | 0    | 0    | 0    |
| P00-P96  | Certain Conditions Originating in the Perinatal Period                                   | 76    | 70   | 26   | 103  | 93   |
| P00-P04  | Fetus Affected by Maternal Factors and by Complications of Pregnancy, Labor and Delivery | 37    | 33   | 11   | 2    | 52   |
| P00      | Fetus Affected by Maternal Conditions That May Be Unrelated to Present Pregnancy         | 4     | 5    | 0    | 1    | 9    |
| P00.0    | Maternal Hypertensive Disorders  | 4     | 5    | 0    | 0    | 2    |
| P00.2    | Maternal Infectious and Parasitic Diseases   | 0     | 0    | 0    | 0    | 1    |
| P00.8    | Other Maternal Conditions  | 0     | 0    | 0    | 1    | 6    |
| P01      | Fetus Affected by Maternal Complications of Pregnancy                                    | 5     | 6    | 2    | 1    | 7    |
| P01.0    | Incompetent Cervix   | 1     | 0    | 0    | 0    | 0    |
| P01.1    | Premature Rupture of Membranes   | 3     | 6    | 1    | 1    | 5    |
| P01.2    | Oligohydramnios  | 0     | 0    | 0    | 0    | 1    |
| P01.3    | Polyhydramnios   | 0     | 0    | 1    | 0    | 0    |
| P01.5    | Multiple Pregnancy   | 0     | 0    | 0    | 0    | 1    |
| P01.8    | Other Maternal Complications of Pregnancy  | 1     | 0    | 0    | 0    | 0    |
| P02      | Fetus Affected by Complications of Placenta, Cord and Membranes                          | 27    | 22   | 7    | 0    | 34   |
| P02.1    | Other Forms of Placenta Separation and Hemorrhage  | 6     | 8    | 2    | 0    | 16   |
| P02.2    | Other and Unspecified Morphological and Functional Abnormalities of Placenta             | 1     | 0    | 0    | 0    | 6    |
| P02.3    | Placental Transfusion Syndromes  | 1     | 0    | 0    | 0    | 0    |
| P02.4    | Prolapsed Cord   | 2     | 0    | 0    | 0    | 2    |
| P02.5    | Other Compression of Umbilical Cord  | 6     | 5    | 2    | 0    | 4    |
| P02.6    | Other and Unspecified Conditions of Umbilical Cord                                       | 10    | 7    | 0    | 0    | 3    |
| P02.7    | Chorioamnionitis   | 1     | 2    | 2    | 0    | 3    |
| P03      | Fetus Affected by Other Complications of Labor and Delivery                              | 0     | 0    | 1    | 0    | 1    |
| P04      | Fetus Affected by Noxious Influences Transmitted Via Placenta or Breast Milk             | 1     | 0    | 1    | 0    | 1    |
| P05-P08  | Disorders Related to Length of Gestation and Fetal Growth                                | 5     | 6    | 1    | 50   | 5    |
| P05      | Slow Fetal Growth and Fetal Malnutrition   | 0     | 1    | 0    | 0    | 0    |
| P07      | Disorders Related to Short Gestation and Low Birthweight, Not Elsewhere Classified       | 5     | 5    | 1    | 50   | 4    |
| P07.0    | Extremely Low Birthweight  | 0     | 0    | 0    | 0    | 1    |
| P07.1    | Other Low Birthweight  | 0     | 0    | 0    | 0    | 1    |
| P07.2    | Extreme Immaturity   | 2     | 1    | 1    | 50   | 1    |
| P07.3    | Other Preterm Infants  | 3     | 4    | 0    | 0    | 1    |
| P08      | Disorders Related to Long Gestation and High Birthweight                                 | 0     | 0    | 0    | 0    | 1    |
| P20-P29  | Respiratory and Cardiovascular Disorders Specific to the Perinatal Period                | 2     | 2    | 1    | 0    | 1    |
| P20      | Intrauterine Hypoxia   | 2     | 0    | 0    | 0    | 0    |

<sup>\*</sup>Lower numbers than previously reported. See summary pages 77 and 78 for details. West Virginia Bureau for Public Health Health Statistics Center, Vital Statistics System, 2022

### Causes of Resident Fetal Deaths West Virginia, 2014-2018 Table 35 (Cont'd)

| ICDA 10 | Cause of Death  | 2014* | 2015 | 2016 | 2017 | 2018 |
|---------|---|-------|------|------|------|------|
| Code    | Cause of Death  | 2014  | 2013 | 2010 | 2017 | 2018 |
| P29     | Cardiovascular Disorders Originating in the Perinatal Period                            | 0     | 2    | 1    | 0    | 1    |
| P29.0   | Neonatal Cardiac Failure  | 0     | 1    | 0    | 0    | 0    |
| P29.1   | Neonatal Cardiac Dysrhythmia  | 0     | 0    | 1    | 0    | 0    |
| P29.2   | Neonatal Hypertension   | 0     | 1    | 0    | 0    | 0    |
| P29.8   | Other Cardiovascular Disorders Originating in the Perinatal Period                      | 0     | 0    | 0    | 0    | 1    |
| P70-P74 | Transitory Endocrine and Metabolic Disorders Specific to Fetus                          | 1     | 0    | 1    | 0    | 6    |
| P70     | Transitory Disorders of Carbohydrate Metabolism Specific to Fetus                       | 1     | 0    | 1    | 0    | 6    |
| P70.0   | Syndrome of Infant of Mother with Gestational Diabetes                                  | 0     | 0    | 0    | 0    | 3    |
| P70.1   | Syndrome of Infant of a Diabetic Mother   | 1     | 0    | 1    | 0    | 3    |
| P80-P83 | Conditions Involving the Integument and Temperature Regulation of Fetus                 | 4     | 1    | 0    | 0    | 4    |
| P83     | Other Conditions of Integument Specific to Fetus  | 4     | 1    | 0    | 0    | 4    |
| P90-P96 | Other Disorders Originating in the Perinatal Period                                     | 27    | 28   | 12   | 51   | 25   |
| P91     | Other Disturbances of Cerebral Status of Newborn  | 1     | 0    | 0    | 0    | 0    |
| P95     | Fetal Death of Unspecified Cause  | 0     | 1    | 0    | 51   | 25   |
| P96     | Other Conditions Originating in the Perinatal Period                                    | 26    | 27   | 12   | 0    | 0    |
| Q00-Q99 | Congenital Malformations, Deformations and Chromosomal Abnormalities                    | 9     | 8    | 2    | 0    | 9    |
| Q00-Q07 | Congenital Malformations of the Nervous System  | 2     | 0    | 0    | 0    | 2    |
| Q00     | Anencephaly and Similar Malformations   | 0     | 0    | 0    | 0    | 1    |
| Q01     | Encephalocele   | 0     | 0    | 0    | 0    | 1    |
| Q03     | Congenital Hydrocephalus  | 1     | 0    | 0    | 0    | 0    |
| Q04     | Other Congenital Malformations of Brain   | 1     | 0    | 0    | 0    | 0    |
| Q20-Q28 | Congenital Malformations of the Circulatory System                                      | 1     | 0    | 1    | 0    | 0    |
| Q21     | Congenital Malformations of Cardiac Septa   | 0     | 0    | 1    | 0    | 0    |
| Q23     | Congenital Malformations of Aortic and Mitral Valves                                    | 1     | 0    | 0    | 0    | 0    |
| Q30-Q34 | Congenital Malformations of the Respiratory System                                      | 0     | 1    | 0    | 0    | 0    |
| Q32     | Congenital Malformations of Trachea and Bronchus  | 0     | 1    | 0    | 0    | 0    |
| Q60-Q64 | Congenital Malformations of the Urinary System  | 0     | 0    | 1    | 0    | 0    |
| Q60     | Renal Agenesis and Other Reduction Defects of Kidney                                    | 0     | 0    | 1    | 0    | 0    |
| Q65-Q79 | Congenital Malformations and Deformations of the Musculoskeletal System                 | 1     | 1    | 0    | 0    | 1    |
| Q79     | Congenital Malformations of Musculoskeletal System, Not Elsewhere Classified            | 1     | 1    | 0    | 0    | 1    |
| Q80-Q89 | Other Congenital Malformations  | 2     | 3    | 0    | 0    | 0    |
| Q89     | Other Congenital Malformations, Not Elsewhere Classified                                | 2     | 3    | 0    | 0    | 0    |
| Q90-Q99 | Chromosomal Abnormalities. Not Elsewhere Classified                                     | 3     | 3    | 0    | 0    | 6    |
| Q91     | Edwards' Syndrome and Patau's Syndrome  | Ö     | 3    | 0    | Ö    | 5    |
| Q96     | Turner's Syndrome   | 2     | 0    | 0    | 0    | 1    |
| Q99     | Other Chromosome Abnormalities, Not Elsewhere Classified                                | 1     | 0    | 0    | 0    | 0    |
| R00-R99 | Symptoms, Signs and Abnormal Clinical and Laboratory Findings, Not Elsewhere Classified | ō     | 8    | 68   | 4    | 0    |
| R95-R99 | III-Defined and Unknown Causes of Mortality   | ő     | 8    | 68   | 4    | Ö    |
| R99     | Other III-Defined and Unspecified Causes of Mortality                                   | Ö     | 8    | 68   | 4    | Ö    |

<sup>\*</sup>Lower numbers than previously reported. See summary pages 77 and 78 for details. West Virginia Bureau for Public Health Health Statistics Center, Vital Statistics System, 2022



# West Virginia Vital Statistics Induced Terminations of Pregnancy (ITOP)

### <u>Induced Terminations of Pregnancy (ITOP) Summary</u>

The annual reporting of induced terminations of pregnancy (ITOP) was mandated in the W.Va. Code, beginning June 30, 2016. An ITOP is a purposeful interruption of an intrauterine pregnancy with the intention other than to produce a live-born infant and which does not result in a live birth. The management of prolonged retention of products of conception following fetal death is excluded. The major distinguishing feature of this event is the fact that it is "purposeful" rather than spontaneous. A spontaneous interruption of a pregnancy is also known as a fetal death, or a spontaneous abortion or, more commonly, as a miscarriage or a stillbirth.

One of the primary differences between the reporting of ITOP statistics and birth and death statistics in this publication is that ITOP statistics reflect events that occurred in West Virginia only. Due to exchange agreements with other states, births and deaths to West Virginia residents that occur elsewhere are reported back to the state, making it possible to ascertain the number of births and deaths among state residents in a given time frame regardless as to where the event occurred. Information on the number of West Virginia residents who obtain an ITOP in another state is infrequently reported back to West Virginia by the state where the procedure took place, normally due to restrictions within the other state's legal code.

The only free-standing clinic that performs ITOP on demand in West Virginia is in Charleston, which makes the likelihood of out-of-state ITOP greater in some regions of the state. It is unlikely that the majority of women living in the northern or eastern panhandles of the state seeks an ITOP in West Virginia. Due to known incomplete reporting, the procedures performed on West Virginia residents in other states have been excluded from the compiled statistics.

W.Va. Code §16-21-2 requires clinics to provide counseling and informational guidance to females seeking an abortion. All but one of the 2018 ITOP records indicate the female did receive counseling, compared to all but four in 2017. There are some isolated incidents where the ITOP needs to be performed due to a medical emergency. In 2018, there were three ITOPs performed due to a medical emergency, compared to seven in 2017.

In 2018, there were 1,508 ITOP performed in West Virginia, 59 or 4.1% more than in 2017 (1,449). Over six out of every seven (86.2%) ITOP involved a West Virginia resident, while 6.2% were Ohio residents and 6.0% were residents of Kentucky, compared with 2017 percentages of 90.0%, 4.8%, and 5.2%, respectively. The median age of women having an ITOP in 2018 was 25, the same as 2017. There were 42 procedures in 2018 involving females under the age of 18, of which all 42 were performed on unemancipated\* minors, compared with 38 in 2017. More than four out of every five (84.1%) of the 2018 ITOP performed in West Virginia involved women who were not married at the time. Almost thirty percent (29.9%) of the 2018 ITOP involved women who had never had a previous live birth, while 85.3% were to women who had two or fewer children. There were four ITOPs involving women who had six or more children. Fifty-eight percent (58.2%) involved women for whom it was their first ITOP, while nearly all (94.8%) involved women who had two or fewer previous ITOP. Two ITOPs involved women who

previously had six or more ITOPs.

<sup>\*</sup>For the purpose of ITOP reporting, unemancipated minor means any person under the age of 18 years who has not graduated from high school and is neither married nor who has been otherwise emancipated.

### Induced Terminations of Pregnancy By Age of Female and Weeks of Gestation West Virginia Occurrences, 2018 Table 36

| Ago of           | Weeks of Gestation |      |       |       |       |               |         |       |
|------------------|--------------------|------|-------|-------|-------|---------------|---------|-------|
| Age of<br>Female | Less<br>than 9     | 9-10 | 11-12 | 13-15 | 16-19 | 20 or<br>More | Unknown | Total |
| 10-14            | 2                  | 0    | 0     | 3     | 0     | 0             | 0       | 5     |
| 15-17            | 19                 | 6    | 4     | 7     | 1     | 0             | 0       | 37    |
| 18-19            | 65                 | 18   | 6     | 12    | 3     | 0             | 0       | 104   |
| 20-24            | 267                | 91   | 37    | 52    | 11    | 1             | 0       | 459   |
| 25-29            | 253                | 80   | 37    | 50    | 10    | 0             | 0       | 430   |
| 30-34            | 146                | 49   | 24    | 36    | 10    | 1             | 0       | 266   |
| 35-39            | 89                 | 25   | 20    | 18    | 3     | 0             | 0       | 155   |
| 40-44            | 31                 | 10   | 4     | 6     | 0     | 0             | 0       | 51    |
| 45+              | 1                  | 0    | 0     | 0     | 0     | 0             | 0       | 1     |
| Unknown          | 0                  | 0    | 0     | 0     | 0     | 0             | 0       | 0     |
| Total            | 873                | 279  | 132   | 184   | 38    | 2             | 0       | 1,508 |

Note: Gestational age is the physician's estimate of gestation (clinical/obstetric estimate).

If the physician's estimate of gestation is not available, it is calculated from the date of onset of last normal menses.

### Induced Terminations of Pregnancy By Age of Female and Marital Status West Virginia Occurrences, 2018 Table 37

| Age of<br>Female | Marital Status |                  |          |           |         |         |       |  |
|------------------|----------------|------------------|----------|-----------|---------|---------|-------|--|
|                  | Married        | Never<br>Married | Divorced | Separated | Widowed | Unknown | Total |  |
| 10-14            | 0              | 5                | 0        | 0         | 0       | 0       | 5     |  |
| 15-17            | 0              | 37               | 0        | 0         | 0       | 0       | 37    |  |
| 18-19            | 1              | 103              | 0        | 0         | 0       | 0       | 104   |  |
| 20-24            | 38             | 394              | 17       | 10        | 0       | 0       | 459   |  |
| 25-29            | 78             | 314              | 26       | 9         | 2       | 1       | 430   |  |
| 30-34            | 60             | 156              | 31       | 18        | 1       | 0       | 266   |  |
| 35-39            | 37             | 87               | 26       | 4         | 1       | 0       | 155   |  |
| 40-44            | 24             | 15               | 9        | 3         | 0       | 0       | 51    |  |
| 45+              | 1              | 0                | 0        | 0         | 0       | 0       | 1     |  |
| Unknown          | 0              | 0                | 0        | 0         | 0       | 0       | 0     |  |
| Total            | 239            | 1,111            | 109      | 44        | 4       | 1       | 1,508 |  |

West Virginia Bureau for Public Health

### Induced Terminations of Pregnancy By Age of Female and Previous Live Births West Virginia Occurrences, 2018 Table 38

| Ago of           | Previous Live Births |     |     |       |                 |         |       |
|------------------|----------------------|-----|-----|-------|-----------------|---------|-------|
| Age of<br>Female | None                 | One | Two | Three | Four or<br>More | Unknown | Total |
| 10-14            | 5                    | 0   | 0   | 0     | 0               | 0       | 5     |
| 15-17            | 36                   | 1   | 0   | 0     | 0               | 0       | 37    |
| 18-19            | 75                   | 22  | 5   | 2     | 0               | 0       | 104   |
| 20-24            | 193                  | 156 | 90  | 12    | 8               | 0       | 459   |
| 25-29            | 94                   | 125 | 125 | 60    | 26              | 0       | 430   |
| 30-34            | 19                   | 96  | 91  | 40    | 20              | 0       | 266   |
| 35-39            | 22                   | 49  | 47  | 21    | 16              | 0       | 155   |
| 40-44            | 6                    | 13  | 16  | 9     | 7               | 0       | 51    |
| 45+              | 1                    | 0   | 0   | 0     | 0               | 0       | 1     |
| Unknown          | 0                    | 0   | 0   | 0     | 0               | 0       | 0     |
| Total            | 451                  | 462 | 374 | 144   | 77              | 0       | 1,508 |

### Previous Induced Terminations of Pregnancy By Age of Female West Virginia Occurrences, 2018 Table 39

| Ago of           | Previous Induced Terminations |     |     |       |                 |         |       |  |
|------------------|-------------------------------|-----|-----|-------|-----------------|---------|-------|--|
| Age of<br>Female | None                          | One | Two | Three | Four or<br>More | Unknown | Total |  |
| 10-14            | 5                             | 0   | 0   | 0     | 0               | 0       | 5     |  |
| 15-17            | 36                            | 1   | 0   | 0     | 0               | 0       | 37    |  |
| 18-19            | 88                            | 15  | 1   | 0     | 0               | 0       | 104   |  |
| 20-24            | 319                           | 107 | 21  | 8     | 3               | 1       | 459   |  |
| 25-29            | 226                           | 124 | 56  | 19    | 5               | 0       | 430   |  |
| 30-34            | 119                           | 81  | 44  | 13    | 9               | 0       | 266   |  |
| 35-39            | 59                            | 59  | 19  | 11    | 7               | 0       | 155   |  |
| 40-44            | 25                            | 18  | 5   | 3     | 0               | 0       | 51    |  |
| 45+              | 0                             | 0   | 1   | 0     | 0               | 0       | 1     |  |
| Unknown          | 0                             | 0   | 0   | 0     | 0               | 0       | 0     |  |
| Total            | 877                           | 405 | 147 | 54    | 24              | 1       | 1,508 |  |

West Virginia Bureau for Public Health



# West Virginia Vital Statistics Marriages & Divorces

### <u>Marriages</u>

As of October 9, 2014, same-sex marriage is legally recognized in West Virginia pursuant to the decision in *Bostic v. Schaefer*, 760 F.3d 252 (4th Cir. 2014). However, the overall number of marriages in West Virginia continued to decrease for the seventh year in a row, from 11,464 in 2017 to 10,950 in 2018. Of those 2018 marriages, 10,735 were male-female marriages while 215 were of the same sex. The marriage rate in 2018 was 6.1 per 1,000 population, lower than 6.3 rate in 2017. The 2018 U.S marriage rate was 6.5.

For male-female marriages in 2018, the median age was 28 for brides and 31 for grooms. The mode age (most frequently reported age) for male-female marriages was 24 for brides and 25 for grooms. There were 53 brides and six grooms less than 18 years of age. There were 211 brides and 354 grooms over the age of 65. Also in 2018, there were 167 marriages in which the groom was 20 years or more older than the bride, while there were 22 marriages in which the bride was at least 20 years older.

For first marriages to those who were a male-female union, the median age for brides was 24 and 25 for grooms. The mode age for first male-female marriages in West Virginia was 22 for brides and 25 for grooms. All 53 West Virginia brides and all six grooms less than 18 years of age were in their first marriage. There were five brides and seven grooms over the age of 65 for which it was a first marriage.

There were 215 same-sex marriages in 2018 compared to 184 in 2017. Of the 215 same-sex marriages in 2018, 50 were to two males and the remaining 165 were to two females. The median age for these same-sex marriages was 30; 31 for males, 29 for females. The mode (most frequently reported age) for same-sex marriages was 26; 26 for males, 29 for females. There were eight (8) same-sex marriages involving someone over the age of 65; three for males and five for females.

### **Divorces and Annulments**

The number of reported divorces and annulments decreased by 623 or 9.6%, from 6,502 in 2017 to 5,879 in 2018. The 2018 rate of 3.3 per 1,000 population was lower than the 2017 rate of 3.6.

Of all 5,879 reported divorces in West Virginia in 2018, the median duration of marriage was six years. Almost one out of every five (19.7%) West Virginia divorces, with a known duration, in 2018 involved marriages lasting two years or less while 8.7% involved marriages of 25 years or longer. There were no divorces involving either a petitioner or respondent aged less than 18. During 2018, 204 divorces involved a petitioner or respondent aged 65 or older.

More than one-half (56.1%) of the reported divorces involved no children under 18 years of age in the family, while one child was involved in 20.5% of divorces and two children were

involved in 16.3%. Six divorces involved six or more children.

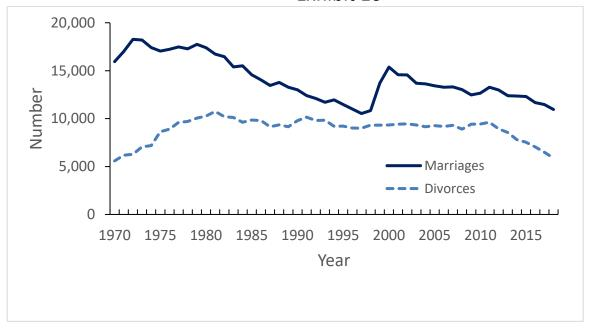
Data structure changed during 2017 which allowed records of those divorces involving same-sex couples. Of the 5,879 reported divorces and annulments, 141 involved same-sex couples. Of the 5,738 male-female divorces in West Virginia in 2018, the median duration of marriage was six years. Almost one out of every five (19.2%) West Virginia male-female divorces with a known duration in 2018 involved marriages lasting two years or less; 8.8% involved marriages of 25 years or longer. There were no divorces involving either a wife or a husband aged less than 18. During 2018, 145 divorces involved a wife aged 65 or older and 250 involved a husband in that age group.

More than one-half (55.6%) of the male-female divorces involved no children under 18 years of age in the family, while one child was involved in 20.7% of male-female divorces and two children were involved in 16.5%. Six male-female divorces involved six or more children.

### Note Regarding Marriage and Divorce/Annulment Statistics

Statistics regarding marriage and divorce/annulments are by occurrence only. They include only those that occur within West Virginia regardless of where the couple resides. Marriage and divorce/annulment data are underreported.

#### Marriages and Divorces West Virginia, 1970-2018 Exhibit 16



| Year | Marriages | Divorces and Annulments |
|------|-----------|-------------------------|
| 1970 | 15,948    | 5,584                   |
| 1975 | 17,041    | 8,632                   |
| 1980 | 17,391    | 10,273                  |
| 1985 | 14,580    | 9,851                   |
| 1990 | 13,012    | 9,783                   |
| 1995 | 11,472    | 9,219                   |
| 2000 | 15,375    | 9,336                   |
| 2005 | 13,423    | 9,269                   |
| 2006 | 13,276    | 9,191                   |
| 2007 | 13,308    | 9,305                   |
| 2008 | 13,025    | 8,903                   |
| 2009 | 12,463    | 9,420                   |
| 2010 | 12,662    | 9,431                   |
| 2011 | 13,271    | 9,620                   |
| 2012 | 12,996    | 8,932                   |
| 2013 | 12,382    | 8,542                   |
| 2014 | 12,356    | 7,785                   |
| 2015 | 12,296    | 7,523                   |
| 2016 | 11,664    | 7,038                   |
| 2017 | 11,464    | 6,502                   |
| 2018 | 10,950    | 5,879                   |

#### All Marriages by Age of Bride and Groom West Virginia, 2018 Table 40

|                 |       |       |       |       | Ag    | ge of Gro | om/Part | ner 2 |       |       |             |         |        |
|-----------------|-------|-------|-------|-------|-------|-----------|---------|-------|-------|-------|-------------|---------|--------|
| Age of          | 10-14 | 15-19 | 20-24 | 25-29 | 30-34 | 35-39     | 40-44   | 45-49 | 50-54 | 55-59 | 60<br>Voors |         | Total  |
| Bride/Partner 1 |       |       |       |       |       |           |         |       |       |       | Years       | Unknown | TOtal  |
| ·               | Years | Years | Years | Years | Years | Years     | Years   | Years | Years | Years | &           |         |        |
|                 |       |       |       |       |       |           |         |       |       |       | Over        |         |        |
| 10-14 Years     | 0     | 0     | 0     | 0     | 0     | 0         | 0       | 0     | 0     | 0     | 0           | 0       | 0      |
| 15-19 Years     | 0     | 146   | 351   | 58    | 13    | 2         | 3       | 2     | 0     | 0     | 0           | 0       | 575    |
| 20-24 Years     | 0     | 80    | 1,445 | 854   | 183   | 65        | 22      | 18    | 3     | 2     | 0           | 0       | 2,672  |
| 25-29 Years     | 0     | 10    | 229   | 1,179 | 596   | 232       | 89      | 31    | 22    | 3     | 6           | 0       | 2,397  |
| 30-34 Years     | 0     | 5     | 38    | 236   | 507   | 359       | 150     | 67    | 27    | 6     | 9           | 0       | 1,404  |
| 35-39 Years     | 0     | 2     | 13    | 65    | 183   | 343       | 271     | 152   | 48    | 18    | 13          | 0       | 1,108  |
| 40-44 Years     | 0     | 0     | 4     | 15    | 41    | 122       | 266     | 219   | 96    | 41    | 27          | 0       | 831    |
| 45-49 Years     | 0     | 0     | 5     | 1     | 17    | 47        | 114     | 237   | 201   | 62    | 51          | 0       | 735    |
| 50-54 Years     | 0     | 0     | 1     | 1     | 3     | 7         | 31      | 70    | 166   | 117   | 94          | 0       | 490    |
| 55-59 Years     | 0     | 0     | 0     | 0     | 3     | 1         | 4       | 23    | 39    | 116   | 105         | 0       | 291    |
| 60 Years & Over | 0     | 0     | 0     | 1     | 1     | 1         | 2       | 6     | 18    | 38    | 379         | 0       | 446    |
| Unknown         | 0     | 0     | 0     | 0     | 0     | 1         | 0       | 0     | 0     | 0     | 0           | 0       | 1      |
| Total           | 0     | 243   | 2,086 | 2,410 | 1,547 | 1,180     | 952     | 825   | 620   | 403   | 684         | 0       | 10,950 |

Note: Age at the time the marriage license was issued. Marriage license is valid for 60 days from the date issued. West Virginia Bureau for Public Health

#### Male-Female Marriages by Age of Bride and Groom West Virginia, 2018 Table 41

|                 |       |       |       |       |       | Age o | f Groom | 1     |       |       |       |          |        |
|-----------------|-------|-------|-------|-------|-------|-------|---------|-------|-------|-------|-------|----------|--------|
|                 |       |       |       |       |       |       |         |       |       |       | 60    |          |        |
| Age of Bride    | 10-14 | 15-19 | 20-24 | 25-29 | 30-34 | 35-39 | 40-44   | 45-49 | 50-54 | 55-59 | Years | Linknown | Total  |
|                 | Years   | Years | Years | Years | &     | Unknown  |        |
|                 |       |       |       |       |       |       |         |       |       |       | Over  |          |        |
| 10-14 Years     | 0     | 0     | 0     | 0     | 0     | 0     | 0       | 0     | 0     | 0     | 0     | 0        | 0      |
| 15-19 Years     | 0     | 144   | 343   | 56    | 12    | 2     | 3       | 2     | 0     | 0     | 0     | 0        | 562    |
| 20-24 Years     | 0     | 79    | 1,420 | 840   | 181   | 65    | 20      | 16    | 3     | 2     | 0     | 0        | 2,626  |
| 25-29 Years     | 0     | 9     | 223   | 1,162 | 588   | 224   | 87      | 30    | 22    | 3     | 5     | 0        | 2,353  |
| 30-34 Years     | 0     | 5     | 34    | 226   | 495   | 352   | 147     | 67    | 27    | 6     | 9     | 0        | 1,368  |
| 35-39 Years     | 0     | 2     | 13    | 61    | 181   | 339   | 269     | 147   | 48    | 18    | 13    | 0        | 1,091  |
| 40-44 Years     | 0     | 0     | 4     | 14    | 40    | 114   | 262     | 218   | 95    | 41    | 27    | 0        | 815    |
| 45-49 Years     | 0     | 0     | 5     | 1     | 17    | 43    | 112     | 236   | 199   | 62    | 51    | 0        | 726    |
| 50-54 Years     | 0     | 0     | 1     | 1     | 2     | 6     | 30      | 67    | 164   | 112   | 91    | 0        | 474    |
| 55-59 Years     | 0     | 0     | 0     | 0     | 3     | 1     | 4       | 21    | 38    | 114   | 102   | 0        | 283    |
| 60 Years & Over | 0     | 0     | 0     | 1     | 1     | 0     | 2       | 6     | 17    | 37    | 372   | 0        | 436    |
| Unknown         | 0     | 0     | 0     | 0     | 0     | 1     | 0       | 0     | 0     | 0     | 0     | 0        | 1      |
| Total           | 0     | 239   | 2,043 | 2,362 | 1,520 | 1,147 | 936     | 810   | 613   | 395   | 670   | 0        | 10,735 |

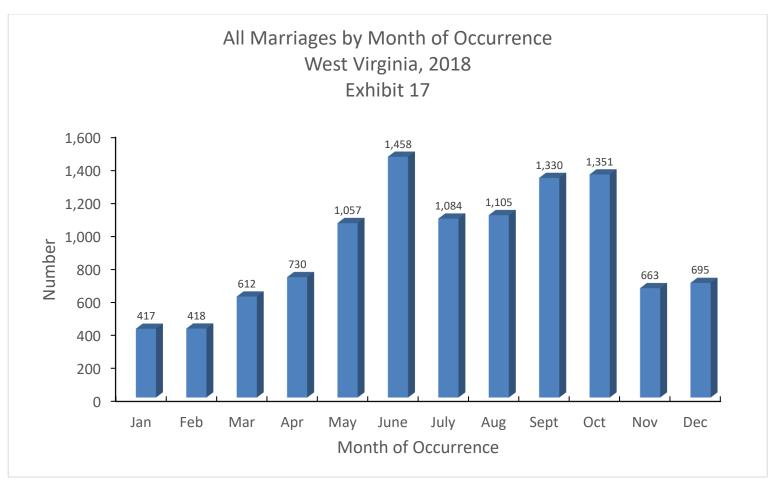
Note: Age at the time the marriage license was issued. Marriage license is valid for 60 days from the date issued. West Virginia Bureau for Public Health

#### Same-Sex Marriages by Age West Virginia, 2018 Table 42

|                  |       | Age of Partner 2 |       |       |       |       |       |       |       |       |       |            |       |  |
|------------------|-------|------------------|-------|-------|-------|-------|-------|-------|-------|-------|-------|------------|-------|--|
|                  |       |                  |       |       |       |       |       |       |       |       | 60    |            |       |  |
| Age of Partner 1 | 10-14 | 15-19            | 20-24 | 25-29 | 30-34 | 35-39 | 40-44 | 45-49 | 50-54 | 55-59 | Years | Unknown    | Total |  |
|                  | Years | Years            | Years | Years | Years | Years | Years | Years | Years | Years | &     | Olikilowii |       |  |
|                  |       |                  |       |       |       |       |       |       |       |       | Over  |            |       |  |
| 10-14 Years      | 0     | 0                | 0     | 0     | 0     | 0     | 0     | 0     | 0     | 0     | 0     | 0          | 0     |  |
| 15-19 Years      | 0     | 2                | 8     | 2     | 1     | 0     | 0     | 0     | 0     | 0     | 0     | 0          | 13    |  |
| 20-24 Years      | 0     | 1                | 25    | 14    | 2     | 0     | 2     | 2     | 0     | 0     | 0     | 0          | 46    |  |
| 25-29 Years      | 0     | 1                | 6     | 17    | 8     | 8     | 2     | 1     | 0     | 0     | 1     | 0          | 44    |  |
| 30-34 Years      | 0     | 0                | 4     | 10    | 12    | 7     | 3     | 0     | 0     | 0     | 0     | 0          | 36    |  |
| 35-39 Years      | 0     | 0                | 0     | 4     | 2     | 4     | 2     | 5     | 0     | 0     | 0     | 0          | 17    |  |
| 40-44 Years      | 0     | 0                | 0     | 1     | 1     | 8     | 4     | 1     | 1     | 0     | 0     | 0          | 16    |  |
| 45-49 Years      | 0     | 0                | 0     | 0     | 0     | 4     | 2     | 1     | 2     | 0     | 0     | 0          | 9     |  |
| 50-54 Years      | 0     | 0                | 0     | 0     | 1     | 1     | 1     | 3     | 2     | 5     | 3     | 0          | 16    |  |
| 55-59 Years      | 0     | 0                | 0     | 0     | 0     | 0     | 0     | 2     | 1     | 2     | 3     | 0          | 8     |  |
| 60 Years & Over  | 0     | 0                | 0     | 0     | 0     | 1     | 0     | 0     | 1     | 1     | 7     | 0          | 10    |  |
| Unknown          | 0     | 0                | 0     | 0     | 0     | 0     | 0     | 0     | 0     | 0     | 0     | 0          | 0     |  |
| Total            | 0     | 4                | 43    | 48    | 27    | 33    | 16    | 15    | 7     | 8     | 14    | 0          | 215   |  |

Note: Age at the time the marriage license was issued. Marriage license is valid for 60 days from the date issued.

West Virginia Bureau for Public Health



#### All Marriages by Previous Marital Status West Virginia, 2018 Table 43

|                 |                  | G       | room/Partner 2 | 2        |            |        |
|-----------------|------------------|---------|----------------|----------|------------|--------|
| Bride/Partner 1 | Never<br>Married | Widowed | Divorced       | Annulled | Not Stated | Total  |
| Never Married   | 5,314            | 45      | 1,117          | 9        | 3          | 6,488  |
| Widowed         | 44               | 133     | 209            | 2        | 0          | 388    |
| Divorced        | 1,096            | 212     | 2,735          | 7        | 2          | 4,052  |
| Annulled        | 2                | 0       | 6              | 3        | 0          | 11     |
| Not Stated      | 8                | 1       | 1              | 0        | 1          | 11     |
| Total           | 6,464            | 391     | 4,068          | 21       | 6          | 10,950 |

## All Marriages by Number of Previous Marriages West Virginia, 2018 Table 44

|                                 |                                |                             | Groom/                       | Partner 2                      |  |            |        |
|---------------------------------|--------------------------------|-----------------------------|------------------------------|--------------------------------|--|------------|--------|
| Bride/Partner 1                 | Never<br>Previously<br>Married | One<br>Previous<br>Marriage | Two<br>Previous<br>Marriages | Three<br>Previous<br>Marriages | Four or<br>More<br>Previous<br>Marriages | Not Stated | Total  |
| Never Previously Married        | 5,314                          | 929                         | 199                          | 34                             | 11                                       | 1          | 6,488  |
| One Previous Marriage           | 892                            | 1,392                       | 491                          | 110                            | 26                                       | 0          | 2,911  |
| Two Previous Marriages          | 201                            | 483                         | 308                          | 87                             | 31                                       | 0          | 1,110  |
| Three Previous Marriages        | 40                             | 142                         | 75                           | 41                             | 15                                       | 2          | 315    |
| Four or More Previous Marriages | 15                             | 42                          | 37                           | 19                             | 7  | 0          | 120    |
| Not Stated                      | 2                              | 3                           | 0                            | 0                              | 0  | 1          | 6      |
| Total                           | 6,464                          | 2,991                       | 1,110                        | 291                            | 90                                       | 4          | 10,950 |

West Virginia Bureau for Public Health

## Male-Female Marriages by Previous Marital Status West Virginia, 2018 Table 45

|               |                  |         | Groom    |          |            |        |
|---------------|------------------|---------|----------|----------|------------|--------|
| Bride         | Never<br>Married | Widowed | Divorced | Annulled | Not Stated | Total  |
| Never Married | 5,180            | 43      | 1,090    | 8        | 3          | 6,324  |
| Widowed       | 42               | 133     | 209      | 2        | 0          | 386    |
| Divorced      | 1,064            | 212     | 2,719    | 7        | 2          | 4,004  |
| Annulled      | 1                | 0       | 6        | 3        | 0          | 10     |
| Not Stated    | 8                | 1       | 1        | 0        | 1          | 11     |
| Total         | 6,295            | 389     | 4,025    | 20       | 6          | 10,735 |

## Male-Female Marriages by Number of Previous Marriages West Virginia, 2018 Table 46

|                                 |                                |                             | Gr                           | oom                            |  |            |        |
|---------------------------------|--------------------------------|-----------------------------|------------------------------|--------------------------------|--|------------|--------|
| Bride                           | Never<br>Previously<br>Married | One<br>Previous<br>Marriage | Two<br>Previous<br>Marriages | Three<br>Previous<br>Marriages | Four or<br>More<br>Previous<br>Marriages | Not Stated | Total  |
| Never Previously Married        | 5,180                          | 906                         | 193                          | 33                             | 11                                       | 1          | 6,324  |
| One Previous Marriage           | 869                            | 1,379                       | 491                          | 109                            | 26                                       | 0          | 2,874  |
| Two Previous Marriages          | 189                            | 482                         | 308                          | 87                             | 31                                       | 0          | 1,097  |
| Three Previous Marriages        | 40                             | 141                         | 75                           | 41                             | 15                                       | 2          | 314    |
| Four or More Previous Marriages | 15                             | 42                          | 37                           | 19                             | 7  | 0          | 120    |
| Not Stated                      | 2                              | 3                           | 0                            | 0                              | 0  | 1          | 6      |
| Total                           | 6,295                          | 2,953                       | 1,104                        | 289                            | 90                                       | 4          | 10,735 |

West Virginia Bureau for Public Health

#### Same-Sex Marriages by Previous Marital Status West Virginia, 2018 Table 47

|               |                  |         | Partner 2 |          |            |       |
|---------------|------------------|---------|-----------|----------|------------|-------|
| Partner 1     | Never<br>Married | Widowed | Divorced  | Annulled | Not Stated | Total |
| Never Married | 134              | 2       | 27        | 1        | 0          | 164   |
| Widowed       | 2                | 0       | 0         | 0        | 0          | 2     |
| Divorced      | 32               | 0       | 16        | 0        | 0          | 48    |
| Annulled      | 1                | 0       | 0         | 0        | 0          | 1     |
| Not Stated    | 0                | 0       | 0         | 0        | 0          | 0     |
| Total         | 169              | 2       | 43        | 1        | 0          | 215   |

## Same-Sex Marriages by Number of Previous Marriages West Virginia, 2018 Table 48

|                                 |                                |                             | Par                          | tner 2                         |  |            |       |
|---------------------------------|--------------------------------|-----------------------------|------------------------------|--------------------------------|--|------------|-------|
| Partner 1                       | Never<br>Previously<br>Married | One<br>Previous<br>Marriage | Two<br>Previous<br>Marriages | Three<br>Previous<br>Marriages | Four or<br>More<br>Previous<br>Marriages | Not Stated | Total |
| Never Previously Married        | 134                            | 23                          | 6                            | 1                              | 0  | 0          | 164   |
| One Previous Marriage           | 23                             | 13                          | 0                            | 1                              | 0  | 0          | 37    |
| Two Previous Marriages          | 12                             | 1                           | 0                            | 0                              | 0  | 0          | 13    |
| Three Previous Marriages        | 0                              | 1                           | 0                            | 0                              | 0  | 0          | 1     |
| Four or More Previous Marriages | 0                              | 0                           | 0                            | 0                              | 0  | 0          | 0     |
| Not Stated                      | 0                              | 0                           | 0                            | 0                              | 0  | 0          | 0     |
| Total                           | 169                            | 38                          | 6                            | 2                              | 0  | 0          | 215   |

West Virginia Bureau for Public Health

#### All Divorces and Annulments by Age of Petitioner and Respondent West Virginia, 2018 Table 49

|                   |                | Age of Respondent |                |                |                |                |                |                |                |                |                          |              |       |  |
|-------------------|----------------|-------------------|----------------|----------------|----------------|----------------|----------------|----------------|----------------|----------------|--------------------------|--------------|-------|--|
| Age of Petitioner | 10-14<br>Years | 15-19<br>Years    | 20-24<br>Years | 25-29<br>Years | 30-34<br>Years | 35-39<br>Years | 40-44<br>Years | 45-49<br>Years | 50-54<br>Years | 55-59<br>Years | 60<br>Years<br>&<br>Over | Un-<br>known | Total |  |
| 10-14 Years       | 0              | 0                 | 0              | 0              | 0              | 0              | 0              | 0              | 0              | 0              | 0                        | 0            | 0     |  |
| 15-19 Years       | 0              | 4                 | 14             | 3              | 0              | 0              | 0              | 0              | 0              | 0              | 0                        | 0            | 21    |  |
| 20-24 Years       | 0              | 6                 | 177            | 133            | 29             | 15             | 7              | 2              | 3              | 2              | 0                        | 3            | 377   |  |
| 25-29 Years       | 0              | 3                 | 103            | 399            | 222            | 75             | 24             | 17             | 6              | 2              | 1                        | 4            | 856   |  |
| 30-34 Years       | 0              | 1                 | 20             | 116            | 361            | 234            | 101            | 34             | 12             | 5              | 8                        | 4            | 896   |  |
| 35-39 Years       | 0              | 1                 | 8              | 47             | 158            | 400            | 207            | 76             | 33             | 6              | 5                        | 6            | 947   |  |
| 40-44 Years       | 0              | 1                 | 6              | 17             | 78             | 142            | 321            | 172            | 62             | 26             | 13                       | 10           | 848   |  |
| 45-49 Years       | 0              | 0                 | 1              | 5              | 15             | 61             | 145            | 244            | 135            | 59             | 21                       | 5            | 691   |  |
| 50-54 Years       | 0              | 0                 | 3              | 4              | 7              | 21             | 42             | 91             | 159            | 88             | 50                       | 6            | 471   |  |
| 55-59 Years       | 0              | 0                 | 0              | 3              | 2              | 8              | 16             | 34             | 76             | 93             | 72                       | 4            | 308   |  |
| 60 Years & Over   | 0              | 0                 | 1              | 3              | 1              | 11             | 8              | 17             | 29             | 76             | 242                      | 9            | 397   |  |
| Unknown           | 0              | 0                 | 0              | 0              | 0              | 3              | 4              | 3              | 1              | 2              | 1                        | 53           | 67    |  |
| Total             | 0              | 16                | 333            | 730            | 873            | 970            | 875            | 690            | 516            | 359            | 413                      | 104          | 5,879 |  |

West Virginia Bureau for Public Health

## Male-Female Divorces and Annulments by Age of Husband and Wife West Virginia, 2018 Table 50

|                 |                | Age of Husband |                |                |                |                |                |                |                |                |                          |              |       |
|-----------------|----------------|----------------|----------------|----------------|----------------|----------------|----------------|----------------|----------------|----------------|--------------------------|--------------|-------|
| Age of Wife     | 10-14<br>Years | 15-19<br>Years | 20-24<br>Years | 25-29<br>Years | 30-34<br>Years | 35-39<br>Years | 40-44<br>Years | 45-49<br>Years | 50-54<br>Years | 55-59<br>Years | 60<br>Years<br>&<br>Over | Un-<br>known | Total |
| 10-14 Years     | 0              | 0              | 0              | 0              | 0              | 0              | 0              | 0              | 0              | 0              | 0                        | 0            | 0     |
| 15-19 Years     | 0              | 4              | 17             | 5              | 1              | 1              | 1              | 0              | 0              | 0              | 0                        | 0            | 29    |
| 20-24 Years     | 0              | 2              | 166            | 188            | 41             | 17             | 7              | 3              | 3              | 2              | 1                        | 3            | 433   |
| 25-29 Years     | 0              | 1              | 42             | 387            | 257            | 97             | 31             | 16             | 6              | 4              | 2                        | 2            | 845   |
| 30-34 Years     | 0              | 0              | 7              | 70             | 353            | 285            | 137            | 42             | 12             | 5              | 8                        | 1            | 920   |
| 35-39 Years     | 0              | 0              | 3              | 24             | 99             | 391            | 240            | 105            | 43             | 10             | 13                       | 4            | 932   |
| 40-44 Years     | 0              | 0              | 4              | 9              | 40             | 102            | 315            | 226            | 73             | 30             | 14                       | 6            | 819   |
| 45-49 Years     | 0              | 0              | 0              | 5              | 7              | 29             | 86             | 243            | 155            | 71             | 29                       | 4            | 629   |
| 50-54 Years     | 0              | 0              | 3              | 3              | 4              | 9              | 25             | 68             | 156            | 120            | 61                       | 3            | 452   |
| 55-59 Years     | 0              | 0              | 0              | 1              | 0              | 4              | 10             | 21             | 44             | 91             | 101                      | 2            | 274   |
| 60 Years & Over | 0              | 0              | 0              | 2              | 1              | 2              | 6              | 6              | 17             | 42             | 239                      | 2            | 317   |
| Unknown         | 0              | 0              | 0              | 2              | 3              | 5              | 7              | 4              | 4              | 4              | 8                        | 51           | 88    |
| Total           | 0              | 7              | 242            | 696            | 806            | 942            | 865            | 734            | 513            | 379            | 476                      | 78           | 5,738 |

West Virginia Bureau for Public Health

All Divorces and Annulments by Duration of Marriage and Number of Children West Virginia, 2018

Table 51

|                                  |       | Numbe | er of Childi | ren Report | ted Unde | r 18 Year | s of Age       |              |       |
|----------------------------------|-------|-------|--------------|------------|----------|-----------|----------------|--------------|-------|
| Duration of<br>Marriage in Years | None  | One   | Two          | Three      | Four     | Five      | Six or<br>More | Un-<br>Known | Total |
| Under 1 Year                     | 244   | 22    | 11           | 4          | 3        | 1         | 0              | 0            | 285   |
| 1 to 4 Years                     | 1,110 | 374   | 148          | 42         | 5        | 1         | 1              | 0            | 1,681 |
| 5 to 9 Years                     | 722   | 334   | 327          | 99         | 22       | 7         | 1              | 0            | 1,512 |
| 10 to 14 Years                   | 355   | 184   | 242          | 74         | 24       | 8         | 1              | 0            | 888   |
| 15 to 19 Years                   | 227   | 118   | 153          | 74         | 16       | 5         | 2              | 0            | 595   |
| 20 to 24 Years                   | 206   | 108   | 56           | 21         | 3        | 1         | 0              | 0            | 395   |
| 25 to 29 Years                   | 173   | 40    | 11           | 4          | 0        | 0         | 1              | 0            | 229   |
| 30 to 34 Years                   | 122   | 11    | 4            | 0          | 0        | 0         | 0              | 0            | 137   |
| 35 to 39 Years                   | 62    | 6     | 1            | 0          | 0        | 0         | 0              | 0            | 69    |
| 40 to 44 Years                   | 55    | 1     | 1            | 0          | 0        | 0         | 0              | 0            | 57    |
| 45 to 49 Years                   | 10    | 0     | 0            | 0          | 0        | 0         | 0              | 0            | 10    |
| 50 to 54 Years                   | 3     | 0     | 0            | 0          | 0        | 0         | 0              | 0            | 3     |
| 55 to 59 Years                   | 2     | 0     | 0            | 0          | 0        | 0         | 0              | 0            | 2     |
| 60 Years & Over                  | 2     | 0     | 0            | 0          | 0        | 0         | 0              | 0            | 2     |
| Unknown                          | 8     | 4     | 2            | 0          | 0        | 0         | 0              | 0            | 14    |
| Total                            | 3,301 | 1,202 | 956          | 318        | 73       | 23        | 6              | 0            | 5,879 |

West Virginia Bureau for Public Health

Male-Female Divorces and Annulments by Duration of Marriage and Number of Children
West Virginia, 2018
Table 52

|                                  |       | Number of Children Reported Under 18 Years of Age |     |       |      |      |                |              |       |  |  |
|----------------------------------|-------|---|-----|-------|------|------|----------------|--------------|-------|--|--|
| Duration of<br>Marriage in Years | None  | One   | Two | Three | Four | Five | Six or<br>More | Un-<br>known | Total |  |  |
| Under 1 Year                     | 235   | 22  | 11  | 4     | 3    | 1    | 0              | 0            | 276   |  |  |
| 1 to 4 Years                     | 1,049 | 372   | 142 | 42    | 5    | 1    | 1              | 0            | 1,612 |  |  |
| 5 to 9 Years                     | 702   | 329   | 325 | 98    | 22   | 7    | 1              | 0            | 1,484 |  |  |
| 10 to 14 Years                   | 344   | 182   | 240 | 73    | 24   | 8    | 1              | 0            | 872   |  |  |
| 15 to 19 Years                   | 224   | 117   | 152 | 72    | 16   | 5    | 2              | 0            | 588   |  |  |
| 20 to 24 Years                   | 204   | 107   | 56  | 21    | 3    | 1    | 0              | 0            | 392   |  |  |
| 25 to 29 Years                   | 171   | 38  | 11  | 4     | 0    | 0    | 1              | 0            | 225   |  |  |
| 30 to 34 Years                   | 120   | 11  | 4   | 0     | 0    | 0    | 0              | 0            | 135   |  |  |
| 35 to 39 Years                   | 61    | 6   | 1   | 0     | 0    | 0    | 0              | 0            | 68    |  |  |
| 40 to 44 Years                   | 54    | 1   | 1   | 0     | 0    | 0    | 0              | 0            | 56    |  |  |
| 45 to 49 Years                   | 10    | 0   | 0   | 0     | 0    | 0    | 0              | 0            | 10    |  |  |
| 50 to 54 Years                   | 3     | 0   | 0   | 0     | 0    | 0    | 0              | 0            | 3     |  |  |
| 55 to 59 Years                   | 2     | 0   | 0   | 0     | 0    | 0    | 0              | 0            | 2     |  |  |
| 60 Years & Over                  | 2     | 0   | 0   | 0     | 0    | 0    | 0              | 0            | 2     |  |  |
| Unknown                          | 7     | 4   | 2   | 0     | 0    | 0    | 0              | 0            | 13    |  |  |
| Total                            | 3,188 | 1,189   | 945 | 314   | 73   | 23   | 6              | 0            | 5,738 |  |  |

West Virginia Bureau for Public Health



# **County-Level Data**

#### **County and City Summary**

Beginning with the *West Virginia Vital Statistics 2008* report, the Health Statistics Center began separating county statistics from the state totals. Although the tables have been rearranged from previous publications, the same information is presented. The birth section is followed by information on deaths (including infant and fetal) and then marriages and divorces. The majority of ITOP data is collected from one clinic and is reported as occurrence data. ITOP statistics displayed at the county or city level would be meaningless and misleading.

West Virginia Vital Statistics 2007 expanded the number of cities for which data were presented. Previously, data were included for the 15 cities in the state that had populations of 10,000 or more. Because some cities have dropped below that mark in the past decade or more, it was then decided to include data for the state's 25 most populated cities, regardless of the size of the population. It increased to the 30 most populated cities beginning with the 2010 edition. Beginning with this edition, it has further increased to the 50 most populated cities. Please note there will more than likely be different cities ranked in the top 50 from year to year.

#### Number of Births by County of Residence and Occurrence Birth Rates by County of Residence West Virginia, 2018 Table 53

|            | Res    | idence                           |            |            | Res    | idence                           |            |
|------------|--------|----------------------------------|------------|------------|--------|----------------------------------|------------|
| County     | Number | Rate per<br>1,000<br>Population* | Occurrence | County     | Number | Rate per<br>1,000<br>Population* | Occurrence |
| Barbour    | 157    | 9.5                              | 2          | Monongalia | 1,012  | 9.5                              | 2,605      |
| Berkeley   | 1,484  | 12.7                             | 1,103      | Monroe     | 126    | 9.5                              | 5          |
| Boone      | 199    | 9.1                              | 3          | Morgan     | 127    | 7.1                              | 3          |
| Braxton    | 119    | 8.4                              | 1          | Nicholas   | 231    | 9.3                              | 6          |
| Brooke     | 188    | 8.5                              | 452        | Ohio       | 407    | 9.7                              | 1,560      |
| Cabell     | 1,009  | 10.8                             | 3,030      | Pendleton  | 56     | 8.0                              | 1          |
| Calhoun    | 53     | 7.3                              | 0          | Pleasants  | 75     | 10.0                             | 1          |
| Clay       | 94     | 10.9                             | 0          | Pocahontas | 75     | 8.9                              | 1          |
| Doddridge  | 64     | 7.6                              | 1          | Preston    | 333    | 9.8                              | 4          |
| Fayette    | 419    | 9.7                              | 5          | Putnam     | 515    | 9.1                              | 16         |
| Gilmer     | 65     | 8.1                              | 1          | Raleigh    | 799    | 10.8                             | 990        |
| Grant      | 115    | 9.9                              | 259        | Randolph   | 261    | 9.1                              | 259        |
| Greenbrier | 308    | 8.9                              | 442        | Ritchie    | 95     | 9.8                              | 3          |
| Hampshire  | 230    | 9.9                              | 4          | Roane      | 133    | 9.5                              | 1          |
| Hancock    | 248    | 8.5                              | 1          | Summers    | 101    | 7.9                              | 2          |
| Hardy      | 169    | 12.3                             | 1          | Taylor     | 146    | 8.7                              | 1          |
| Harrison   | 713    | 10.6                             | 1,059      | Tucker     | 56     | 8.1                              | 2          |
| Jackson    | 311    | 10.8                             | 3          | Tyler      | 85     | 9.7                              | 0          |
| Jefferson  | 533    | 9.4                              | 191        | Upshur     | 249    | 10.2                             | 314        |
| Kanawha    | 1,861  | 10.3                             | 3,748      | Wayne      | 375    | 9.4                              | 1          |
| Lewis      | 176    | 11.0                             | 165        | Webster    | 95     | 11.5                             | 0          |
| Lincoln    | 225    | 10.9                             | 2          | Wetzel     | 173    | 11.3                             | 1          |
| Logan      | 336    | 10.3                             | 195        | Wirt       | 55     | 9.4                              | 0          |
| McDowell   | 180    | 9.9                              | 2          | Wood       | 909    | 10.8                             | 1,295      |
| Marion     | 574    | 10.2                             | 95         | Wyoming    | 185    | 8.9                              | 2          |
| Marshall   | 280    | 9.1                              | 2          |            |        |                                  |            |
| Mason      | 269    | 10.1                             | 119        |            |        |                                  |            |
| Mercer     | 661    | 11.2                             | 1,078      | Total      | 18,243 | 10.1                             | 19,041     |
| Mineral    | 251    | 9.3                              | 3          |            |        |                                  |            |
| Mingo      | 278    | 11.7                             | 1          |            |        |                                  |            |

<sup>\*</sup>Rates are calculated per 1,000 population. 2018 population estimates are from the U.S. Bureau of the Census.

West Virginia Bureau for Public Health

Number of Births by County of Residence West Virginia, 2014-2018 Table 54

| County  | 2014                            | 2015                            | 2016                            | 2017                            | 2018                            | County  | 2014   | 2015   | 2016   | 2017   | 2018   |
|---|---------------------------------|---------------------------------|---------------------------------|---------------------------------|---------------------------------|---|--------|--------|--------|--------|--------|
| Barbour   | 172                             | 163                             | 171                             | 165                             | 157                             | Monongalia                                    | 1,201  | 1,094  | 1,122  | 1,106  | 1,012  |
| Berkeley  | 1,361                           | 1,380                           | 1,395                           | 1,361                           | 1,484                           | Monroe  | 126    | 130    | 131    | 118    | 126    |
| Boone   | 239                             | 233                             | 241                             | 245                             | 199                             | Morgan  | 154    | 126    | 145    | 153    | 127    |
| Braxton   | 156                             | 176                             | 115                             | 136                             | 119                             | Nicholas                                      | 260    | 274    | 268    | 262    | 231    |
| Brooke  | 198                             | 204                             | 188                             | 207                             | 188                             | Ohio  | 448    | 470    | 419    | 408    | 407    |
| Cabell  | 1,120                           | 1,087                           | 1,039                           | 1,035                           | 1,009                           | Pendleton Pleasants Pocahontas Preston Putnam | 63     | 62     | 75     | 63     | 56     |
| Calhoun   | 70                              | 61                              | 82                              | 53                              | 53                              |   | 62     | 86     | 60     | 71     | 75     |
| Clay  | 94                              | 113                             | 81                              | 92                              | 94                              |   | 74     | 83     | 91     | 75     | 75     |
| Doddridge                                       | 66                              | 86                              | 68                              | 67                              | 64                              |   | 355    | 322    | 337    | 321    | 333    |
| Fayette   | 509                             | 496                             | 453                             | 428                             | 419                             |   | 640    | 601    | 555    | 521    | 515    |
| Gilmer  | 65                              | 59                              | 68                              | 53                              | 65                              | Raleigh                                       | 884    | 824    | 832    | 758    | 799    |
| Grant   | 116                             | 134                             | 113                             | 133                             | 115                             | Randolph                                      | 334    | 285    | 285    | 317    | 261    |
| Greenbrier                                      | 333                             | 376                             | 343                             | 367                             | 308                             | Ritchie                                       | 103    | 101    | 100    | 85     | 95     |
| Hampshire                                       | 236                             | 245                             | 190                             | 215                             | 230                             | Roane   | 160    | 132    | 130    | 126    | 133    |
| Hancock   | 290                             | 268                             | 218                             | 254                             | 248                             | Summers                                       | 98     | 121    | 107    | 102    | 101    |
| Hardy   | 148                             | 149                             | 170                             | 158                             | 169                             | Taylor  | 160    | 192    | 172    | 140    | 146    |
| Harrison  | 796                             | 800                             | 737                             | 712                             | 713                             | Tucker  | 68     | 63     | 74     | 64     | 56     |
| Jackson   | 321                             | 338                             | 308                             | 289                             | 311                             | Tyler   | 94     | 84     | 95     | 77     | 85     |
| Jefferson                                       | 595                             | 563                             | 537                             | 610                             | 533                             | Upshur  | 276    | 248    | 293    | 233    | 249    |
| Kanawha   | 2,165                           | 2,058                           | 1,959                           | 1,921                           | 1,861                           | Wayne   | 444    | 421    | 428    | 377    | 375    |
| Lewis   | 200                             | 208                             | 187                             | 153                             | 176                             | Webster Wetzel Wirt Wood Wyoming              | 94     | 78     | 88     | 72     | 95     |
| Lincoln   | 269                             | 239                             | 242                             | 222                             | 225                             |   | 178    | 179    | 169    | 151    | 173    |
| Logan   | 379                             | 353                             | 358                             | 367                             | 336                             |   | 58     | 58     | 55     | 53     | 55     |
| McDowell  | 224                             | 212                             | 221                             | 187                             | 180                             |   | 1,018  | 986    | 944    | 919    | 909    |
| Marion  | 630                             | 622                             | 659                             | 620                             | 574                             |   | 234    | 212    | 197    | 193    | 185    |
| Marshall<br>Mason<br>Mercer<br>Mineral<br>Mingo | 338<br>280<br>706<br>294<br>347 | 317<br>282<br>734<br>272<br>318 | 307<br>241<br>662<br>276<br>269 | 297<br>278<br>706<br>262<br>321 | 280<br>269<br>661<br>251<br>278 | Total   | 20,303 | 19,778 | 19,070 | 18,679 | 18,243 |

West Virginia Bureau for Public Health

#### Number and Percent of Low Birthweight (LBW) Births By County of Residence West Virginia, 2018 Table 55

| County              | Number<br>of Births | Low Birth-<br>weight* | Percent<br>LBW | County               | Number<br>of Births | Low Birth-<br>weight* | Percent<br>LBW |
|---------------------|---------------------|-----------------------|----------------|----------------------|---------------------|-----------------------|----------------|
| Barbour<br>Berkeley | 157<br>1,484        | 13<br>119             | 8.3%<br>8.0%   | Monongalia<br>Monroe | 1,012<br>126        | 73<br>4               | 7.2%<br>3.2%   |
| Boone               | 199                 | 15                    | 7.5%           | Morgan               | 127                 | 11                    | 8.7%           |
| Braxton             | 119                 | 15                    | 12.6%          | Nicholas             | 231                 | 24                    | 10.4%          |
| Brooke              | 188                 | 19                    | 10.1%          | Ohio                 | 407                 | 35                    | 8.6%           |
| Cabell              | 1,009               | 104                   | 10.3%          | Pendleton            | 56                  | 5                     | 8.9%           |
| Calhoun             | 53                  | 7                     | 13.2%          | Pleasants            | 75                  | 2                     | 2.7%           |
| Clay                | 94                  | 4                     | 4.3%           | Pocahontas           | 75                  | 4                     | 5.3%           |
| Doddridge           | 64                  | 6                     | 9.4%           | Preston              | 333                 | 35                    | 10.5%          |
| Fayette             | 419                 | 49                    | 11.7%          | Putnam               | 515                 | 34                    | 6.6%           |
| Gilmer              | 65                  | 4                     | 6.2%           | Raleigh              | 799                 | 83                    | 10.4%          |
| Grant               | 115                 | 10                    | 8.7%           | Randolph             | 261                 | 27                    | 10.3%          |
| Greenbrier          | 308                 | 27                    | 8.8%           | Ritchie              | 95                  | 9                     | 9.5%           |
| Hampshire           | 230                 | 19                    | 8.3%           | Roane                | 133                 | 13                    | 9.8%           |
| Hancock             | 248                 | 21                    | 8.5%           | Summers              | 101                 | 12                    | 11.9%          |
| Hardy               | 169                 | 22                    | 13.0%          | Taylor               | 146                 | 24                    | 16.4%          |
| Harrison            | 713                 | 74                    | 10.4%          | Tucker               | 56                  | 6                     | 10.7%          |
| Jackson             | 311                 | 26                    | 8.4%           | Tyler                | 85                  | 8                     | 9.4%           |
| Jefferson           | 533                 | 35                    | 6.6%           | Upshur               | 249                 | 20                    | 8.0%           |
| Kanawha             | 1,861               | 189                   | 10.2%          | Wayne                | 375                 | 44                    | 11.7%          |
| Lewis               | 176                 | 11                    | 6.3%           | Webster              | 95                  | 10                    | 10.5%          |
| Lincoln             | 225                 | 22                    | 9.8%           | Wetzel               | 173                 | 12                    | 6.9%           |
| Logan               | 336                 | 30                    | 8.9%           | Wirt                 | 55                  | 2                     | 3.6%           |
| McDowell            | 180                 | 20                    | 11.1%          | Wood                 | 909                 | 96                    | 10.6%          |
| Marion              | 574                 | 64                    | 11.1%          | Wyoming              | 185                 | 30                    | 16.2%          |
| Marshall            | 280                 | 22                    | 7.9%           |                      |                     |                       |                |
| Mason               | 269                 | 23                    | 8.6%           |                      |                     |                       |                |
| Mercer              | 661                 | 73                    | 11.0%          | Total                | 18,243              | 1,716                 | 9.4%           |
| Mineral             | 251                 | 16                    | 6.4%           |                      |                     |                       |                |
| Mingo               | 278                 | 34                    | 12.2%          | _                    |                     |                       |                |

<sup>\* &</sup>lt; 2,500 grams

Note: Percentages are calculated excluding unknown.

West Virginia Bureau for Public Health

#### Age of Mother by County West Virginia Resident Births, 2018 Table 56

|                         |                |                |                |                | Age of         | Mother         |                |                |                       |              |            |
|-------------------------|----------------|----------------|----------------|----------------|----------------|----------------|----------------|----------------|-----------------------|--------------|------------|
| County                  | 10-14<br>Years | 15-17<br>Years | 18-19<br>Years | 20-24<br>Years | 25-29<br>Years | 30-34<br>Years | 35-39<br>Years | 40-44<br>Years | 45<br>Years &<br>Over | Un-<br>known | Total      |
| Barbour                 | 0              | 1              | 11             | 52             | 53             | 20             | 15             | 5              | 0                     | 0            | 157        |
| Berkeley                | 0              | 17             | 65             | 393            | 491            | 327            | 158            | 30             | 3                     | 0            | 1,484      |
| Boone                   | 0              | 10             | 9              | 73             | 66             | 28             | 7              | 5              | 1                     | 0            | 199        |
| Braxton                 | 0              | 1              | 4              | 43             | 40             | 17             | 10             | 2              | 2                     | 0            | 119        |
| Brooke                  | 0              | 2              | 15             | 50             | 67             | 34             | 19             | 1              | 0                     | 0            | 188        |
| Cabell                  | 1              | 11             | 47             | 270            | 317            | 241            | 93             | 24             | 5                     | 0            | 1,009      |
| Calhoun                 | 0              | 1              | 4              | 20             | 16             | 6              | 4              | 2              | 0                     | 0            | 53         |
| Clay                    | 0              | 1              | 11             | 22             | 39             | 12             | 7              | 0              | 2                     | 0            | 94         |
| Doddridge               | 0              | 2              | 7              | 14             | 18             | 13             | 9              | 1              | 0                     | 0            | 64         |
| Fayette                 | 0              | 10             | 35             | 133            | 133            | 66             | 30             | 10             | 2                     | 0            | 419        |
| Gilmer                  | 0              | 0              | 5              | 14             | 22             | 14             | 10             | 0              | 0                     | 0            | 65         |
| Grant                   | 0              | 0              | 10             | 37             | 44             | 19             | 3              | 1              | 1                     | 0            | 115        |
| Greenbrier              | 0              | 4              | 18             | 82             | 91             | 71             | 30             | 9              | 3                     | 0            | 308        |
| Hampshire               | 0              | 2              | 10             | 73<br>65       | 86             | 38             | 19             | 1<br>7         | 1                     | 0            | 230        |
| Hancock                 | 0              | 2              | 10             | 65             | 73             | 59             | 29             |                | 3                     | 0            | 248        |
| Hardy                   | 0              | 3              | 10             | 33             | 50             | 47             | 14             | 7              | 5                     | 0            | 169        |
| Harrison                | 0              | 10             | 34             | 206            | 233            | 158            | 59             | 13             | 0                     | 0            | 713        |
| Jackson                 | 0              | 2              | 11             | 94             | 96             | 70             | 32             | 2              | 4                     | 0            | 311        |
| Jefferson               | 0              | 6              | 22             | 93             | 162            | 159            | 76             | 14             | 1                     | 0            | 533        |
| Kanawha                 | 2              | 18             | 106            | 528            | 537            | 432            | 191            | 32             | 15                    | 0            | 1,861      |
| Lewis                   | 0              | 2              | 10             | 57             | 51             | 40             | 11             | 3              | 2                     | 0            | 176        |
| Lincoln                 | 0              | 3              | 15             | 78             | 78             | 31             | 15             | 3              | 2                     | 0            | 225        |
| Logan                   | 0              | 9              | 31             | 122            | 99             | 50             | 19             | 1              | 5                     | 0            | 336        |
| McDowell                | 0              | 2              | 14             | 69             | 47             | 34             | 11             | 2              | 1                     | 0            | 180        |
| Marion                  | 0              | 8              | 24             | 148            | 207            | 123            | 50             | 14             | 0                     | 0            | 574        |
| Marshall                | 0              | 5              | 13             | 66             | 102            | 56             | 32             | 5              | 1                     | 0            | 280        |
| Mason                   | 0              | 2              | 23             | 87             | 86             | 42             | 23             | 6              | 0                     | 0            | 269        |
| Mercer                  | 0              | 14             | 63             | 228            | 188            | 114            | 43             | 9              | 2                     | 0            | 661        |
| Mineral                 | 1<br>0         | 3              | 14<br>20       | 80<br>92       | 91             | 48             | 14<br>17       | 0              | 0                     | 0<br>0       | 251        |
| Mingo                   | _              | 9              | _              |                | 86             | 50             |                | 3              | 1                     | _            | 278        |
| Monongalia              | 1              | 7              | 20             | 190            | 288            | 332            | 144            | 27             | 3                     | 0            | 1,012      |
| Monroe                  | 0              | 2              | 8              | 41             | 41             | 24             | 8              | 1              | 1                     | 0            | 126        |
| Morgan                  | 0<br>0         | 1<br>2         | 7<br>16        | 43<br>64       | 39<br>70       | 25<br>53       | 9<br>20        | 3<br>4         | 0<br>2                | 0            | 127<br>231 |
| Nicholas<br>Ohio        | 1              | 10             | 16             | 92             | 133            | 103            | 43             | 7              | 2                     | 0            | 407        |
| Pendleton               | 0              | 10             | 7              | 13             | 133            | 20             | 3              | 0              | 0                     | 0            | 56         |
|                         |                |                |                |                |                |                |                |                |                       |              |            |
| Pleasants<br>Pocahontas | 0<br>0         | 0              | 7<br>7         | 17<br>19       | 28<br>26       | 16<br>15       | 7              | 0<br>0         | 0<br>1                | 0<br>0       | 75<br>75   |
| Preston                 | 0              | 5              | 9              | 19<br>97       | 26<br>117      | 68             | 34             | 3              | 0                     | 0            | 333        |
| Putnam                  | 0              | 6              | 15             | 97             | 179            | 144            | 70             | 4              | 0                     | 0            | 515        |
| Raleigh                 | 0              | 11             | 63             | 239            | 241            | 151            | 77             | 12             | 5                     | 0            | 799        |
| Randolph                | 0              | 8              | 18             | 83             | 80             | 51             | 19             | 2              | 0                     | 0            | 261        |
| Ritchie                 | 0              | 1              | 7              | 27             | 30             | 18             | 9              | 3              | 0                     | 0            | 95         |
| Roane                   | 0              | 5              | 15             | 32             | 42             | 27             | 9              | 3              | 0                     | 0            | 133        |
| Summers                 | 1              | 2              | 4              | 37             | 40             | 10             | 7              | 0              | 0                     | 0            | 101        |
| Taylor                  | 0              | 4              | 8              | 37             | 46             | 33             | 17             | 0              | 1                     | 0            | 146        |
| Tucker                  | 0              | 1              | 1              | 20             | 22             | 6              | 6              | 0              | 0                     | 0            | 56         |
| Tyler                   | 0              | 8              | 3              | 25             | 29             | 13             | 7              | 0              | 0                     | 0            | 85         |
| Upshur                  | 0              | 2              | 19             | 74             | 72             | 56             | 23             | 3              | 0                     | 0            | 249        |
| Wayne                   | 1              | 3              | 30             | 126            | 112            | 69             | 28             | 4              | 2                     | 0            | 375        |
| Webster                 | 0              | 2              | 8              | 34             | 26             | 12             | 9              | 1              | 3                     | 0            | 95         |
| Wetzel                  | 1              | 3              | 9              | 57             | 58             | 34             | 9              | 2              | 0                     | 0            | 173        |
| Wirt                    | 0              | 0              | 7              | 19             | 15             | 6              | 6              | 2              | 0                     | 0            | 55         |
| Wood                    | 1              | 13             | 61             | 254            | 304            | 187            | 69             | 15             | 5                     | ő            | 909        |
| Wyoming                 | 0              | 1              | 17             | 69             | 51             | 30             | 10             | 5              | 2                     | 0            | 185        |
| Total                   | 10             | 258            | 1,053          | 5,128          | 5,770          | 3,922          | 1,700          | 313            | 89                    | 0            | 18,243     |

West Virginia Bureau for Public Health

#### Mother's Marital Status and Method of Paternity Establishment for Unmarried Mothers by County West Virginia Occurrence Births, 2018 Table 57

|                            |              | Mother's M | arital Status |                                    | rried with Paternity<br>ablished          | Mother Unmarried       |
|----------------------------|--------------|------------|---------------|------------------------------------|---|------------------------|
| County                     | Total Births | Married*   | Unmarried     | Paternity<br>Affidavit<br>Accepted | Father<br>Established by<br>Other Methods | with Father<br>Unknown |
| Barbour                    | 2            | 0          | 2             | 1                                  | 0   | 1                      |
| Berkeley                   | 1,103        | 481        | 622           | 458                                | 21  | 143                    |
| Boone<br>Braxton           | 3 1          | 1<br>1     | 2 0           | 1 0                                | 0   | 1 0                    |
| Brooke                     | 452          | 221        | 231           | 173                                | 10  | 48                     |
| Cabell                     | 3,030        | 1,691      | 1,339         | 982                                | 44  | 313                    |
| Calhoun                    | 0            | 0          | 0             | 0                                  | 0   | 0                      |
| Clay                       | Ö            | Ö          | Ö             | Ö                                  | Ö   | 0                      |
| Doddridge                  | 1            | 1          | 0             | 0                                  | 0   | 0                      |
| Fayette                    | 5            | 3          | 2             | 1                                  | 0   | 1                      |
| Gilmer                     | 1            | 1          | 0             | 0                                  | 0   | 0                      |
| Grant                      | 259          | 122        | 137           | 112                                | 2   | 23                     |
| Greenbrier                 | 442          | 239        | 203           | 148                                | 7   | 48                     |
| Hampshire                  | 4            | 3          | 1             | 0                                  | 0   | 1                      |
| Hancock                    | 1            | 1          | 0             | 0                                  | 0   | 0                      |
| Hardy                      | 1            | 1          | 0             | 0                                  | 0   | 0                      |
| Harrison                   | 1,059        | 555        | 504           | 399                                | 8 0                                       | 97<br>1                |
| Jackson<br>Jefferson       | 3<br>191     | 1<br>95    | 2<br>96       | 1<br>78                            | 0   | 18                     |
| Kanawha                    | 3,748        | 2,014      | 1,734         | 1,246                              | 32  | 456                    |
| Lewis                      | 165          | 70         | 95            | 62                                 | 5   | 28                     |
| Lincoln                    | 2            | 2          | 0             | 0                                  | 0   | 0                      |
| Logan                      | 195          | 90         | 105           | 50                                 | 4   | 51                     |
| McDowell                   | 2            | 0          | 2             | 1                                  | 0   | 1                      |
| Marion                     | 95           | 34         | 61            | 38                                 | 5   | 18                     |
| Marshall                   | 2            | 1          | 1             | 1                                  | 0   | 0                      |
| Mason                      | 119          | 57         | 62            | 46                                 | 4   | 12                     |
| Mercer                     | 1,078        | 544        | 534           | 334                                | 11  | 189                    |
| Mineral                    | 3            | 2          | 1             | 1                                  | 0   | 0                      |
| Mingo                      | 1            | 0          | 1             | 0                                  | 0   | 1                      |
| Monongalia<br>Monroe       | 2,605<br>5   | 1,728<br>5 | 877<br>0      | 636<br>0                           | 15<br>0                                   | 226<br>0               |
| Morgan                     | 3            | 2          | 1             | 0                                  | 0   | 1                      |
| Nicholas                   | 6            | 3          | 3             | 0                                  | 0   | 3                      |
| Ohio                       | 1,560        | 844        | 716           | 558                                | 12  | 146                    |
| Pendleton                  | 1            | 0          | 1             | 1                                  | 0   | 0                      |
| Pleasants                  | 1            | 1          | 0             | 0                                  | 0   | 0                      |
| Pocahontas                 | 1            | 1          | 0             | 0                                  | 0   | 0                      |
| Preston                    | 4            | 1          | 3             | 3                                  | 0   | 0                      |
| Putnam                     | 16           | 11         | 5             | 4                                  | 0   | 1                      |
| Raleigh                    | 990          | 442        | 548           | 331                                | 12  | 205                    |
| Randolph                   | 259          | 135        | 124           | 90                                 | 3 0                                       | 31                     |
| Ritchie                    | 3 1          | 2<br>1     | 1 0           | 1 0                                | 0   | 0                      |
| Roane<br>Summers           | 2            | 1          | 1             | 0                                  | 0   | 1                      |
| Taylor                     | 1            | 1          | 0             | 0                                  | 0   | 0                      |
| Tucker                     | 2            | 1          | 1             | 0                                  | 0   | 1                      |
| Tyler                      | 0            | 0          | Ō             | 0                                  | 0   | 0                      |
| Upshur                     | 314          | 175        | 139           | 99                                 | 4   | 36                     |
| Wayne                      | 1            | 0          | 1             | 0                                  | 1   | 0                      |
| Webster                    | 0            | 0          | 0             | 0                                  | 0   | 0                      |
| Wetzel                     | 1            | 1          | 0             | 0                                  | 0   | 0                      |
| Wirt                       | 0            | 0          | 0             | 0                                  | 0   | 0                      |
| Wood                       | 1,295        | 683        | 612           | 369                                | 15  | 228                    |
| Wyoming                    | 2            | 0          | 2             | 0                                  | 0   | 2                      |
| Total West Virginia Bureau | 19,041       | 10,269     | 8,772         | 6,225                              | 215                                       | 2,332                  |

West Virginia Bureau for Public Health

Health Statistics Center, Vital Statistics System, 2022

\*Includes 26 births with unknown marital status

Births by Month by County West Virginia Residents, 2018 Table 58

| County     | Jan   | Feb   | Mar   | April | May   | June  | July  | Aug   | Sept  | Oct   | Nov   | Dec   | Total  |
|------------|-------|-------|-------|-------|-------|-------|-------|-------|-------|-------|-------|-------|--------|
| Barbour    | 13    | 15    | 18    | 8     | 15    | 6     | 9     | 20    | 15    | 13    | 10    | 15    | 157    |
| Berkeley   | 122   | 109   | 117   | 130   | 124   | 134   | 115   | 150   | 148   | 118   | 115   | 102   | 1,484  |
| Boone      | 21    | 17    | 18    | 10    | 21    | 18    | 23    | 10    | 8     | 21    | 19    | 13    | 199    |
| Braxton    | 6     | 11    | 5     | 6     | 16    | 14    | 12    | 12    | 8     | 10    | 10    | 9     | 119    |
| Brooke     | 11    | 16    | 11    | 15    | 10    | 22    | 14    | 17    | 22    | 20    | 15    | 15    | 188    |
| Cabell     | 75    | 81    | 92    | 71    | 89    | 86    | 83    | 116   | 59    | 92    | 78    | 87    | 1,009  |
| Calhoun    | 6     | 4     | 1     | 7     | 3     | 4     | 3     | 2     | 7     | 4     | 3     | 9     | 53     |
| Clav       | 10    | 3     | 7     | 5     | 9     | 11    | 9     | 11    | 7     | 9     | 7     | 6     | 94     |
| Doddridge  | 3     | 6     | 8     | 6     | 4     | 4     | 4     | 4     | 2     | 8     | 8     | 7     | 64     |
| Fayette    | 33    | 33    | 34    | 37    | 40    | 34    | 33    | 35    | 30    | 31    | 28    | 51    | 419    |
| Gilmer     | 4     | 1     | 8     | 10    | 5     | 4     | 5     | 5     | 5     | 8     | 3     | 7     | 65     |
| Grant      | 12    | 7     | 14    | 10    | 13    | 6     | 13    | 8     | 9     | 6     | 8     | 9     | 115    |
| Greenbrier | 28    | 19    | 22    | 25    | 23    | 32    | 24    | 24    | 22    | 29    | 27    | 33    | 308    |
| Hampshire  | 15    | 22    | 19    | 18    | 18    | 16    | 18    | 24    | 26    | 20    | 16    | 18    | 230    |
| Hancock    | 25    | 21    | 18    | 15    | 21    | 26    | 20    | 22    | 21    | 19    | 12    | 28    | 248    |
| Hardy      | 13    | 10    | 19    | 20    | 9     | 12    | 9     | 17    | 14    | 19    | 14    | 13    | 169    |
| Harrison   | 60    | 56    | 58    | 58    | 48    | 61    | 73    | 73    | 51    | 52    | 63    | 60    | 713    |
| Jackson    | 36    | 22    | 27    | 17    | 26    | 22    | 26    | 34    | 24    | 34    | 22    | 21    | 311    |
| Jefferson  | 55    | 42    | 49    | 46    | 58    | 39    | 35    | 38    | 44    | 47    | 38    | 42    | 533    |
| Kanawha    | 154   | 138   | 148   | 117   | 179   | 146   | 180   | 192   | 151   | 178   | 128   | 150   | 1,861  |
| Lewis      | 12    | 15    | 12    | 16    | 15    | 17    | 18    | 19    | 7     | 15    | 17    | 13    | 176    |
| Lincoln    | 28    | 11    | 16    | 15    | 22    | 14    | 18    | 29    | 17    | 14    | 24    | 17    | 225    |
| Logan      | 34    | 30    | 37    | 24    | 26    | 19    | 26    | 30    | 18    | 31    | 33    | 28    | 336    |
| McDowell   | 17    | 17    | 22    | 16    | 13    | 14    | 12    | 14    | 10    | 16    | 12    | 17    | 180    |
| Marion     | 43    | 49    | 41    | 59    | 44    | 51    | 56    | 50    | 46    | 44    | 45    | 46    | 574    |
| Marshall   | 19    | 23    | 23    | 23    | 21    | 19    | 34    | 25    | 23    | 35    | 15    | 20    | 280    |
| Mason      | 16    | 26    | 18    | 28    | 26    | 20    | 33    | 16    | 25    | 19    | 23    | 19    | 269    |
| Mercer     | 61    | 54    | 46    | 46    | 57    | 56    | 61    | 68    | 51    | 55    | 53    | 53    | 661    |
| Mineral    | 20    | 13    | 18    | 17    | 22    | 31    | 25    | 23    | 20    | 23    | 24    | 15    | 251    |
| Mingo      | 19    | 21    | 28    | 22    | 21    | 26    | 18    | 23    | 35    | 20    | 20    | 25    | 278    |
| Monongalia | 92    | 83    | 89    | 66    | 85    | 88    | 93    | 84    | 82    | 87    | 65    | 98    | 1,012  |
| Monroe     | 9     | 8     | 11    | 10    | 13    | 10    | 17    | 13    | 16    | 4     | 7     | 8     | 126    |
| Morgan     | 9     | 7     | 11    | 10    | 13    | 12    | 6     | 12    | 14    | 17    | 9     | 7     | 127    |
| Nicholas   | 18    | 14    | 24    | 23    | 29    | 15    | 13    | 14    | 19    | 28    | 20    | 14    | 231    |
| Ohio       | 29    | 33    | 48    | 40    | 38    | 32    | 34    | 33    | 32    | 28    | 33    | 27    | 407    |
| Pendleton  | 8     | 1     | 2     | 9     | 3     | 3     | 4     | 6     | 6     | 4     | 2     | 8     | 56     |
| Pleasants  | 8     | 7     | 11    | 4     | 9     | 5     | 7     | 2     | 7     | 7     | 6     | 2     | 75     |
| Pocahontas | 9     | 6     | 6     | 6     | 3     | 9     | 6     | 4     | 6     | 3     | 6     | 11    | 75     |
| Preston    | 27    | 28    | 31    | 26    | 24    | 31    | 31    | 25    | 27    | 29    | 24    | 30    | 333    |
| Putnam     | 52    | 44    | 49    | 40    | 54    | 40    | 41    | 41    | 35    | 39    | 44    | 36    | 515    |
| Raleigh    | 80    | 63    | 56    | 58    | 78    | 70    | 64    | 62    | 75    | 63    | 65    | 65    | 799    |
| Randolph   | 30    | 21    | 16    | 20    | 22    | 20    | 34    | 19    | 21    | 26    | 18    | 14    | 261    |
| Ritchie    | 3     | 11    | 6     | 5     | 7     | 11    | 12    | 8     | 5     | 8     | 7     | 12    | 95     |
| Roane      | 12    | 10    | 11    | 3     | 18    | 14    | 8     | 20    | 5     | 10    | 14    | 8     | 133    |
| Summers    | 8     | 7     | 13    | 10    | 4     | 7     | 7     | 13    | 9     | 7     | 8     | 8     | 101    |
| Taylor     | 13    | 9     | 5     | 4     | 13    | 14    | 17    | 15    | 11    | 16    | 17    | 12    | 146    |
| Tucker     | 2     | 4     | 3     | 6     | 7     | 9     | 6     | 4     | 2     | 7     | 3     | 3     | 56     |
| Tyler      | 16    | 7     | 3     | 4     | 7     | 4     | 12    | 8     | 3     | 9     | 7     | 5     | 85     |
| Upshur     | 15    | 20    | 18    | 22    | 23    | 20    | 21    | 25    | 22    | 20    | 22    | 21    | 249    |
| Wayne      | 30    | 31    | 36    | 22    | 36    | 30    | 34    | 36    | 30    | 26    | 34    | 30    | 375    |
| Webster    | 8     | 10    | 10    | 13    | 6     | 3     | 6     | 10    | 7     | 6     | 10    | 6     | 95     |
| Wetzel     | 15    | 12    | 17    | 15    | 19    | 13    | 14    | 13    | 8     | 14    | 19    | 14    | 173    |
| Wirt       | 0     | 8     | 3     | 8     | 6     | 6     | 5     | 4     | 5     | 5     | 2     | 3     | 55     |
| Wood       | 79    | 71    | 80    | 60    | 78    | 76    | 85    | 88    | 61    | 96    | 54    | 81    | 909    |
| Wyoming    | 19    | 21    | 23    | 8     | 16    | 18    | 7     | 13    | 15    | 16    | 14    | 15    | 185    |
| Total      | 1,562 | 1,428 | 1,536 | 1,389 | 1,609 | 1,524 | 1,593 | 1,683 | 1,448 | 1,585 | 1,400 | 1,486 | 18,243 |

| 1,562 | 1,428 | 1,535 | West Virginia Bureau for Public Health | Health Statistics Center, Vital Statistics System, 2022

#### Place of Delivery, Gender of Child by Race and Marital Status of Mother by County West Virginia Resident Births, 2018 Table 59

| County            |            | of Delivery  | Caud       | ite or<br>casian | Am     | or African<br>erican |        | ier Races | Number of<br>Births to<br>Unmarried | Total      |
|-------------------|------------|--------------|------------|------------------|--------|----------------------|--------|-----------|-------------------------------------|------------|
|                   | Hospital*  | Non-Hospital | Male       | Female           | Male   | Female               | Male   | Female    | Mothers                             |            |
| Barbour           | 157        | 0            | 83         | 72               | 0      | 1                    | 1      | 0         | 68                                  | 157        |
| Berkeley          | 1,461      | 23           | 669        | 632              | 39     | 50                   | 49     | 44        | 657                                 | 1,484      |
| Boone             | 199        | 0            | 107        | 86               | 0      | 1                    | 2      | 3         | 93                                  | 199        |
| Braxton           | 119        | 0            | 61         | 55               | 0      | 0                    | 0      | 2         | 52                                  | 119        |
| Brooke            | 188        | 0            | 89         | 89               | 2      | 2                    | 1      | 5         | 103                                 | 188        |
| Cabell            | 1,008      | 1            | 458        | 460              | 30     | 23                   | 21     | 11        | 438                                 | 1,009      |
| Calhoun           | 53         | 0            | 28         | 25               | 0      | 0                    | 0      | 0         | 26                                  | 53         |
| Clay              | 94         | 0            | 46         | 48               | 0      | 0                    | 0      | 0         | 44                                  | 94         |
| Doddridge         | 64         | 0            | 38         | 24               | 1      | 0                    | 1      | 0         | 26                                  | 64         |
| Fayette           | 416        | 3            | 185        | 207              | 9      | 6                    | 6      | 5         | 217                                 | 419        |
| Gilmer            | 64         | 1            | 33         | 30               | 0      | 0                    | 1      | 1         | 26                                  | 65         |
| Grant             | 115        | 0            | 57         | 55               | 0      | 0                    | 1      | 0         | 53                                  | 115        |
| Greenbrier        | 305        | 3            | 151        | 140              | 4      | 4                    | 3      | 6         | 124                                 | 308        |
| Hampshire         | 227        | 3            | 107        | 118              | 1      | 1                    | 2      | 0         | 102                                 | 230        |
| Hancock           | 247        | 1            | 120        | 109              | 6      | 4                    | 2      | 6         | 121                                 | 248        |
| Hardy             | 168        | 1            | 78         | 73               | 5      | 6                    | 3      | 3         | 77                                  | 169        |
| Harrison          | 712        | 1            | 363        | 321              | 7      | 5                    | 9      | 8         | 322                                 | 713        |
| Jackson           | 311        | 0            | 172        | 136              | 0      | 1                    | 1      | 1         | 125                                 | 311        |
| Jefferson         | 522        | 11           | 234        | 237              | 7      | 15                   | 17     | 23        | 207                                 | 533        |
| Kanawha           | 1,855      | 6            | 836        | 772              | 75     | 69                   | 50     | 54        | 977                                 | 1,861      |
| Lewis             | 175        | 1            | 91         | 80               | 1<br>0 | 0<br>0               | 1<br>0 | 1         | 90<br>93                            | 176        |
| Lincoln           | 224<br>336 | 1<br>0       | 112<br>154 | 110<br>173       | 4      | 2                    | 2      | 1<br>0    | 93<br>160                           | 225<br>336 |
| Logan<br>McDowell | 179        | 1            | 83         | 79               | 5      | 10                   | 2      | 1         | 96                                  | 180        |
| Marion            | 572        | 2            | 271        | 249              | 14     | 6                    | 17     | 17        | 254                                 | 574        |
| Marshall          | 279        | 1            | 140        | 137              | 0      | 0                    | 2      | 1         | 140                                 | 280        |
| Mason             | 264        | 5            | 150        | 115              | 1      | 0                    | 2      | 1         | 119                                 | 269        |
| Mercer            | 660        | 1            | 301        | 298              | 18     | 26                   | 7      | 9         | 339                                 | 661        |
| Mineral           | 249        | 2            | 112        | 126              | 2      | 3                    | 3      | 5         | 107                                 | 251        |
| Mingo             | 278        | 0            | 149        | 123              | 2      | 2                    | 0      | 1         | 130                                 | 278        |
| Monongalia        | 1,010      | 2            | 444        | 406              | 34     | 26                   | 50     | 51        | 310                                 | 1,012      |
| Monroe            | 121        | 5            | 65         | 57               | 0      | 1                    | 2      | 1         | 50                                  | 126        |
| Morgan            | 124        | 3            | 63         | 59               | Ö      | 3                    | 0      | 2         | 64                                  | 127        |
| Nicholas          | 231        | 0            | 122        | 107              | Ö      | 1                    | 1      | 0         | 104                                 | 231        |
| Ohio              | 406        | 1            | 193        | 176              | 6      | 9                    | 11     | 12        | 192                                 | 407        |
| Pendleton         | 55         | 1            | 30         | 21               | 1      | 0                    | 3      | 1         | 18                                  | 56         |
| Pleasants         | 74         | 1            | 39         | 35               | 0      | 0                    | 1      | 0         | 31                                  | 75         |
| Pocahontas        | 75         | 0            | 33         | 39               | 2      | 0                    | 0      | 1         | 27                                  | 75         |
| Preston           | 332        | 1            | 170        | 161              | 1      | 0                    | 1      | 0         | 151                                 | 333        |
| Putnam            | 512        | 3            | 266        | 233              | 3      | 3                    | 4      | 6         | 182                                 | 515        |
| Raleigh           | 798        | 1            | 361        | 336              | 43     | 26                   | 18     | 12        | 406                                 | 799        |
| Randolph          | 258        | 3            | 140        | 109              | 3      | 1                    | 3      | 5         | 123                                 | 261        |
| Ritchie           | 92         | 3            | 51         | 43               | 0      | 0                    | 0      | 1         | 46                                  | 95         |
| Roane             | 132        | 1            | 65         | 65               | 1      | 1                    | 0      | 1         | 53                                  | 133        |
| Summers           | 100        | 1            | 49         | 51               | 0      | 0                    | 1      | 0         | 54                                  | 101        |
| Taylor            | 145        | 1            | 78         | 65               | 0      | 0                    | 0      | 2         | 62                                  | 146        |
| Tucker            | 54         | 2            | 28         | 27               | 0      | 0                    | 1      | 0         | 24                                  | 56         |
| Tyler             | 85         | 0            | 41         | 41               | 0      | 0                    | 1      | 2         | 47                                  | 85         |
| Upshur            | 249        | 0            | 127        | 113              | 1      | 2                    | 4      | 1         | 120                                 | 249        |
| Wayne             | 374        | 1            | 202        | 167              | 2      | 1                    | 1      | 1         | 173                                 | 375        |
| Webster           | 95<br>173  | 0            | 39         | 53               | 0      | 0                    | 1      | 0         | 41                                  | 95         |
| Wetzel            | 172        | 1            | 89         | 80               | 0      | 0                    | 3      | 1         | 83                                  | 173        |
| Wirt              | 55         | 0            | 30         | 24               | 0      | 0                    | 1      | 0         | 26                                  | 55         |
| Wood              | 904        | 5            | 459<br>70  | 418              | 5      | 1                    | 17     | 7         | 421                                 | 909        |
| Wyoming           | 185        | 0            | 78         | 103              | 0      | 0                    | 3      | 1         | 82                                  | 185        |
| Total             | 18,139     | 104          | 8,740      | 8,168            | 335    | 312                  | 333    | 317       | 8,276                               | 18,243     |

West Virginia Bureau for Public Health Health Statistics Center, Vital Statistics System, 2022 \*Includes hospitals, en-route to hospital and birthing centers. NOTE: Does NOT include 26 births with mother's unknown race.

#### Trimester Prenatal Care Began by County West Virginia Resident Births, 2018 Table 60

| Boone  | County            | First  | Trimester | Second | d Trimester | Third  | Trimester | No     | o Care           | Unknown            | Total   |
|--|-------------------|--------|-----------|--------|-------------|--------|-----------|--------|------------------|--------------------|---------|
| Berkeley         1,167         79,8%         223         15,3%         61         4,2%         11         0,8%         22         1,484           Bronton         92         78,0%         16         13,6%         4         3,5%         13         6,6%         1         199           Brooke         140         75,7%         35         18,9%         7         3,8%         3         1,6%         3         188           Cabell         901         90,2%         76         7,6%         14         1,4%         8         0,8%         10         1,009           Calhoun         38         73,1%         9         17,3%         3         5,8%         2         3.8%         1         153           Clay         68         72,3%         16         17,0%         9         9,6%         1         1,1%         0         94           Fayette         303         72,5%         73         17,5%         27         6,5%         15         3,6%         1         419           Gilmer         47         72,3%         12         10,4%         3         2,6%         0         0,0%         0         115         3,6%  |                   | Births | Percent*  | Births | Percent*    | Births | Percent*  | Births | Percent*         |                    |         |
| Boone  | Barbour           | 121    | 77.1%     | 27     | 17.2%       | 5      | 3.2%      | 4      | 2.5%             | 0                  | 157     |
| Braxton 92 78.0% 16 13.6% 4 3.4% 6 5.1% 1 1199 Brooke 140 75.7% 35 18.9% 7 3.8% 3 1.6% 3 188 Cabell 901 90.2% 76 7.6% 14 1.4% 8 0.8% 10 1.090 Calhoun 38 73.1% 9 17.3% 3 5.8% 2 3.8% 1 53 Clay 68 72.3% 16 17.0% 9 9.6% 1 1.1.1% 0 94 Fayette 303 72.5% 73 17.5% 27 6.5% 15 3.6% 1 419 Ciller 37 72.3% 12 18.5% 3 4.6% 3 4.6% 0 64 Fayette 303 72.5% 73 17.5% 27 6.5% 15 3.6% 1 419 Grant 100 87.0% 12 10.4% 3 2.6% 0 0.0% 0 115 Greenbrier 254 82.7% 32 10.4% 14 4.6% 7 2.3% 1 308 Hampshire 163 75.8% 38 17.7% 11 5.1% 3 1.4% 15 230 Hampshire 163 75.8% 38 17.7% 11 5.1% 3 1.4% 15 230 Hampshire 163 75.8% 38 17.7% 11 5.1% 3 1.4% 15 230 Hardy 130 78.8% 27 16.4% 7 4.2% 1 0.6% 4 169 Harrison 559 78.5% 107 15.0% 40 5.6% 6 0.8% 1 713 Jackson 257 82.6% 32 10.3% 14 4.5% 8 2.6% 0 311 Jackson 257 82.6% 32 10.3% 14 4.5% 8 2.6% 0 311 Jackson 257 82.6% 32 10.3% 14 4.5% 8 2.6% 0 311 Jackson 1,142 77.4% 267 14.4% 93 5.0% 59 3.2% 10 1.861 Lincoln 199 88.8% 16 7.1% 93 5.0% 59 3.2% 10 1.861 Lincoln 199 88.8% 16 7.1% 4 1.8% 5 2.2% 1 225 Marshall 221 73.8% 37 13.4% 13 3.99% 9 2.7% 3 336 McDowell 117 66.1% 37 20.99% 17 9.6% 6 3.4% 3 180 Marshall 221 73.8% 37 13.4% 13 4.7% 6 2.2% 3 280 Marshall 221 73.8% 37 13.4% 13 4.7% 6 2.2% 3 2.80 Marshall 221 73.8% 37 13.4% 13 4.7% 6 2.2% 3 2.80 Marshall 221 73.8% 37 13.4% 13 4.7% 6 2.2% 3 2.80 Marshall 221 73.8% 37 13.4% 13 4.7% 6 2.2% 3 2.80 Marshall 221 73.8% 37 13.4% 13 4.7% 6 2.2% 3 2.80 Marshall 221 73.8% 37 13.4% 13 4.7% 6 2.2% 3 2.80 Marshall 221 73.8% 37 13.4% 13 4.7% 6 2.2% 3 2.80 Marshall 221 73.8% 37 13.4% 13 4.7% 6 2.2% 3 2.80 Marshall 221 73.8% 37 13.4% 13 4.7% 6 2.2% 3 2.80 Marshall 221 73.8% 37 13.4% 13 4.7% 6 2.2% 3 2.80 Marshall 221 73.8% 37 13.4% 13 4.7% 6 2.2% 3 2.80 Marshall 221 73.8% 37 13.4% 13 4.7% 6 2.2% 3 2.80 Marshall 221 73.8% 37 13.4% 13 4.7% 6 2.2% 3 2.80 Marshall 221 73.8% 37 13.4% 13 4.7% 6 2.2% 3 2.80 Marshall 221 73.8% 37 13.4% 13 4.7% 6 2.2% 3 2.8% 4 2.9% Marshall 221 73.8% 37 14.4% 82 2.0% 3 3.0% 2 2.2% 3 3.6% Moround 32 72.2% 37 14.9% 13 10.0% 3 3.3% 4 0.0% 0 5.8% Marshall 220.4  | Berkeley          | 1,167  | 79.8%     | 223    | 15.3%       | 61     | 4.2%      | 11     | 0.8%             | 22                 | 1,484   |
| Brooke   | Boone             | 141    | 71.2%     | 37     | 18.7%       | 7      | 3.5%      | 13     | 6.6%             | 1                  | 199     |
| Cabell         901         90.2%         76         7.6%         14         1.4%         8         0.8%         10         1.00           Cally         68         72.3%         16         17.0%         9         9.6%         1         1.1½         0         9           Doddridge         52         81.3%         6         9.4%         5         7.8%         1         1.6%         0         64           Fayette         303         72.5%         73         117.5%         27         6.5%         15         3.6%         1         419           Gilmer         47         72.3%         12         118.5%         3         4.6%         0         0.0%         0         65           Grant         100         87.0%         12         10.4%         14         4.6%         7         2.3%         1         38         1.1         33         1.4         4.6%         0         0.0%         0         115         30         1.4         4.6%         0         0.0%         4         1.5         2.3%         1         30         1.7         33         1.4         4.6%         0         31         1.4         1.5  | Braxton           | 92     | 78.0%     | 16     | 13.6%       | 4      | 3.4%      | 6      | 5.1%             | 1                  | 119     |
| Calhoun         38         73.1%         9         17.3%         3         5.8%         2         3.8%         1         53           Clay         68         72.3%         16         17.0%         9         9.6%         1         1.1%         0         94           Fayette         303         72.5%         73         17.5%         27         6.5%         15         3.6%         1         414           Gilmer         47         72.3%         12         118.5%         3         4.6%         3         4.6%         0         0.0%         0         615           Grent         100         87.0%         12         10.4%         3         2.6%         0         0.0%         0         115           Grenthire         254         82.7%         32         10.4%         14         4.6%         7         2.3%         1         308           Harrison         159         78.5%         32         10.4%         7         7.0%         2         0.8%         5         248           Harrison         259         78.5%         107         15.0%         40         5.6%         6         0.8%         1   | Brooke            | 140    | 75.7%     | 35     | 18.9%       | 7      | 3.8%      | 3      | 1.6%             | 3                  | 188     |
| Clay         68         72.3%         16         17.0%         9         9.6%         1         1.1%         0         94           Doddridge         52         81.3%         6         9.4%         5         7.8%         1         1.6%         0         64           Gilmer         47         72.3%         12         18.5%         3         4.6%         3         4.6%         0         0.65           Grant         100         87.0%         12         10.4%         3         2.6%         0         0.0%         0         115           Greenbrier         254         82.7%         32         10.4%         4         4.6%         7         2.3%         1         3.0           Hamcok         168         69.1%         56         23.0%         17         7.0%         2         0.8%         5         248           Hardy         130         78.8%         27         16.4%         7         4.2%         1         0.6%         4         169           Harrison         257         82.6%         32         10.3%         14         4.5%         8         2.6%         0         311         153         33 </td <td>Cabell</td> <td>901</td> <td>90.2%</td> <td>76</td> <td>7.6%</td> <td>14</td> <td>1.4%</td> <td>8</td> <td>0.8%</td> <td>10</td> <td>1,009</td>   | Cabell            | 901    | 90.2%     | 76     | 7.6%        | 14     | 1.4%      | 8      | 0.8%             | 10                 | 1,009   |
| Clay 68 72.3% 16 17.0% 9 9,6% 1 1.1.1% 0 94 Doddridge 52 81.3% 6 9.4% 5 7.8% 1 1.1.6% 0 64 Fayette 303 72.5% 73 17.5% 27 6.5% 15 3.6% 1 419 Gilmer 47 72.3% 12 18.5% 3 4.6% 3 4.6% 0 65 Grant 100 87.0% 12 10.4% 13 2.6% 0 0.0% 0 115 Greenbrier 254 82.7% 32 10.4% 14 4.6% 7 2.3% 1 30.8 Hampshire 163 75.8% 38 17.7% 11 5.1% 3 1.4% 15 230 Hampshire 163 75.8% 38 17.7% 11 5.1% 3 1.4% 15 230 Hampshire 163 75.8% 38 17.7% 11 5.1% 3 1.4% 15 230 Harrison 559 78.5% 107 15.0% 40 5.6% 6 0.8% 1 71.3 Jackson 257 82.6% 32 10.3% 14 4.5% 8 2.6% 0 0.3% 1 1.9 Jefferson 414 79.6% 79 15.2% 19 3.7% 8 1.5% 13 533 Kanawha 1,432 77.4% 267 14.4% 93 5.0% 59 3.2% 10 18.61 Lincoln 199 88.8% 16 7.1% 4 1.8% 59 3.2% 10 1.861 Lincoln 199 88.8% 16 7.1% 4 1.8% 59 2.2% 1 1.861 Lincoln 199 88.8% 16 7.1% 4 1.8% 59 2.2% 1 1.25 Jackson 254 1.4% 93 5.0% 59 3.2% 1 1.861 Lincoln 199 88.8% 16 7.1% 4 1.8% 5 2.2% 1 2.25 January 1.7 66.1% 37 20.9% 17 9.6% 6 3.4% 3 180 McDowell 117 66.1% 37 20.9% 17 9.6% 6 3.4% 3 180 Marshall 221 79.8% 37 13.4% 13 4.7% 6 2.2% 3 2.260 Mason 450 80.5% 132 2.03% 14 4.6% 26 4.6% 11 1.9% 4 5.74 Marshall 221 79.8% 37 13.4% 13 4.7% 6 2.2% 3 2.20 Mason 256 80.5% 132 2.03% 15 1.00% 1 2.03% 1 1.04% 1 2.05% 1 2.05% 1 1.06% Marshall 221 79.8% 37 13.4% 13 4.7% 6 2.2% 3 2.260 Mason 450 80.5% 132 2.03% 1 1.00% 1 2.05% 1 1.04% 1 2.05% 1 1.06% Marshall 221 79.8% 37 13.4% 13 4.7% 6 2.2% 3 2.260 Mason 450 80.4% 110 10.9% 38 3.8% 9 0.9% 5 1.002 Mason 450 72.5% 18 14.6% 26 4.6% 1 1.04% 2 2.7% 3 336 McDowell 17, 66.1% 37 13.4% 13 4.7% 6 2.2% 3 2.260 Mason 450 80.4% 11 10.6% 18 4.5% 7 1.7% 1 2.55 Monorgalia 80.0 84.4% 110 10.9% 38 3.8% 9 0.9% 5 1.002 Mason 450 80.4% 13 12.2% 2.2% 1 1.04% 1 2.25 Monorgalia 80.0 84.4% 110 10.9% 38 3.8% 9 0.9% 5 1.002 Mason 450 80.4% 11 1.06% 18 4.5% 7 1.7% 1 1.4% 1 1.4% Monore 91 74.6% 17 13.9% 13 10.7% 6 2.2% 3 2.2% 1 1.000  1.35 Webster 45 80.9% 8 1.11 1.2% 2 2.2% 2 2.7% 1 1.4% 1 1.5% 4 2.0% 1 1.4% 1 1.5% 4 2.0% 1 1.5% 4 2.0% 1 1.000  1.300  1.300  1.300  1.300  1.300  1.300  1.300  1.300  1.300  1.300  1.300  1.300  1. | Calhoun           | 38     | 73.1%     | 9      | 17.3%       | 3      | 5.8%      | 2      | 3.8%             | 1                  | 53      |
| Doddridge         52         81.3%         6         9.4%         5         7.8%         1         1.6%         0         64           Fayette         303         72.5%         73         17.5%         27         6.5%         15         3.6%         1         419           Gilmer         47         72.3%         12         18.5%         3         4.6%         3         4.6%         0         0.0%         0         65           Grant         100         87.0%         12         10.4%         14         4.6%         7         2.3%         1         308           Hampshire         163         75.8%         32         10.4%         14         4.6%         7         2.3%         1         308           Harroy         163         75.8%         32         10.4%         14         4.6%         7         2.3%         1         308           Harrison         559         78.5%         107         15.0%         40         5.6%         6         0.8%         1         713         1,33         133         132         141         143         1,44         4,5%         8         2.6%         0         331         <  |                   |        | 72.3%     | 16     | 17.0%       | 9      | 9.6%      | 1      | 1.1%             | 0                  | 94      |
| Fayette 303 72.5% 73 17.5% 27 6.5% 15 3.6% 1 449 66limer 47 72.3% 12 18.5% 3 46.6% 0 0.65 6rant 100 87.0% 12 10.4% 13 2.6% 0 0.00% 0 115 6reenbrier 254 82.7% 32 10.4% 14 46.6% 7 2.3% 1 30.8  |                   |        |           | 6      | 9.4%        | 5      | 7.8%      | 1      |                  | 0                  | 64      |
| Gilmer Grant 100 87.0% 12 10.4% 3 4.6% 3 4.6% 0 65 67 67 12 10.4% 3 2.6% 0 0.0% 0 115 67 69 67 67 67 67 67 67 67 67 67 67 67 67 67   |                   | 303    |           | 73     | 17.5%       | 27     | 6.5%      | 15     |                  | 1                  | 419     |
| Greenbrier 254 82.7% 32 10.4% 14 4.6% 7 0.2% 1 1305 Greenbrier 254 82.7% 32 10.4% 14 4.6% 7 0.2% 1 1305 Greenbrier 254 82.7% 32 10.4% 14 4.6% 7 0.2% 1 1305 Mampshire 163 75.8% 38 17.7% 11 5.1% 3 1.4% 15 230 Mampshire 163 75.8% 38 17.7% 11 5.1% 3 1.4% 15 230 Mampshire 163 75.8% 38 17.7% 11 5.1% 3 1.4% 15 230 Mampshire 1630 78.8% 27 16.4% 7 4.2% 1 1 0.6% 4 1 169 Marison 559 78.5% 107 15.0% 40 5.6% 6 0.8% 1 713 Jackson 257 82.6% 32 10.3% 14 4.5% 8 1.5% 13 331 Jackson 257 82.6% 32 10.3% 14 4.5% 8 1.5% 13 533 Mampshire 144 79.6% 79 15.2% 19 3.7% 8 1.5% 13 533 Mampshire 133 75.6% 30 17.0% 9 5.1% 4 2.3% 0 176 Unicoln 199 88.8% 16 7.1% 4 1.8% 5 2.2% 1 225 Logan 234 70.3% 57 17.1% 33 9.9% 9 2.7% 3 336 McDowell 117 66.1% 37 20.9% 17 9.6% 6 3.4% 3 180 Marion 450 78.9% 83 14.6% 26 4.6% 11 1.9% 4 574 Marshall 221 79.8% 37 13.4% 13 4.7% 6 2.2% 3 280 Mason 216 80.9% 40 15.0% 9 3.4% 11 1.9% 4 574 Marshall 221 79.8% 37 13.4% 13 4.7% 6 2.2% 3 280 Mason 216 80.9% 40 15.0% 9 3.4% 12 0.7% 25 2.2% 11 66.1 Mineral 204 81.9% 39 15.7% 5 2.0% 1 0.4% 2 2.51 Monongalia 850 84.4% 110 10.9% 38 3.8% 9 0.9% 5 1.01 Morroe 19 1 74.6% 17 13.9% 13 10.7% 1 0.8% 4 11.6% 1 2.2% 3 280 Mason 216 80.9% 40 15.0% 9 3.4% 2 0.7% 2 269 Marcer 458 70.5% 13 2 20.3% 48 7.4% 12 0.4% 2 2.51 Monongalia 850 84.4% 110 10.9% 38 3.8% 9 0.9% 5 1.012 Monroe 19 1 74.6% 17 13.9% 13 10.7% 1 0.8% 4 12.66 Mineral 204 81.9% 39 15.7% 5 2.0% 1 0.4% 2 2.51 Monongalia 850 84.4% 110 10.9% 38 3.8% 9 0.9% 5 1.012 Monroe 19 1 74.6% 17 13.9% 13 10.7% 1 0.8% 4 12.66 Mineral 204 81.9% 39 15.7% 5 2.0% 1 0.4% 2 2.3% 13 2.7% 6 8.0% 9 12.0% 2 2.7% 1 0.4% 2 2.51 Monongalia 850 84.4% 110 10.9% 38 3.8% 9 0.9% 5 1.012 Monroe 19 1 74.6% 17 13.9% 13 10.7% 1 0.8% 4 12.66 Mineral 204 81.9% 39 15.7% 5 2.0% 1 1 0.4% 2 2.3% 1 2.5% 5 2.0% 1 1 0.4% 2 2.3% 1 2.5% 5 2.0% 1 1 0.4% 2 2.51 Monongalia 850 84.4% 110 10.9% 38 3.8% 9 0.9% 5 1.012 Monroe 19 1 74.6% 17 13.9% 13 10.7% 1 1.8% 4 0.8% 5 2.3% 1 1.2% 4 0.0 0.0% 1 1.00 1.2% 1 1.00 1.00 1.00 1.00 1.00 1.00 1.00 1   |                   |        |           | -      |             |        |           |        |                  |                    | -       |
| Greenbrier 254 82.7% 32 10.4% 14 4.6% 7 2.3% 1 308 Hampshire 163 75.8% 38 17.7% 11 5.1% 3 1.4% 15 230 Hancock 168 69.1% 56 23.0% 17 7.0% 2 0.8% 5 248 Hardy 130 78.8% 27 16.4% 7 4.2% 1 0.6% 4 169 Harrison 559 78.5% 107 15.0% 40 5.6% 6 0.8% 1 73.3 Jackson 257 82.6% 32 10.3% 14 4.5% 8 2.6% 0 311 Jackson 257 82.6% 32 10.3% 14 4.5% 8 2.6% 0 311 Jefferson 414 79.6% 79 15.2% 19 3.7% 8 1.5% 13 533 Kanawha 1.432 77.4% 267 14.4% 93 5.0% 59 3.2% 10 1.861 Lewis 133 75.6% 30 17.0% 9 5.1.% 4 2.3% 0 176 Lincoln 199 88.8% 16 7.1% 4 1.8% 5 2.2% 1 225 Logan 234 70.3% 57 17.1% 33 9.9% 9 2.7% 3 336 McDowell 117 66.1% 37 20.9% 17 9.6% 6 3.4% 3 180 McDowell 117 66.1% 37 20.9% 17 9.6% 6 3.4% 3 180 Marion 450 78.9% 83 14.6% 26 4.6% 11 1.9% 4 57.4 Marshall 221 79.8% 37 13.4% 13 4.7% 6 2.2% 3 280 Mascon 216 80.9% 40 15.0% 9 3.4% 2 0.7% 2 2.69 Mercer 458 70.5% 132 20.3% 48 7.4% 12 1.8% 11 6611 Mineral 20.4 81.9% 39 15.7% 5 2.0% 1 0.4% 2 2.51 Monongalia 850 84.4% 110 10.9% 38 3.8% 9 0.9% 5 1.01 Monongalia 850 84.4% 110 10.9% 38 3.8% 9 0.9% 5 1.01 Monongalia 850 84.4% 110 10.9% 38 3.8% 9 0.9% 5 1.01 Monongalia 62 83 84.4% 110 10.9% 38 3.8% 9 0.9% 5 1.01 Monongalia 62 83 850 84.4% 110 10.9% 38 3.8% 9 0.9% 5 1.01 Monongalia 62 83 850 84.4% 110 10.9% 38 3.8% 9 0.9% 5 1.01 Monongalia 62 83 83% 9 12.2% 47 11.6% 18 4.5% 7 1.7% 3 40 0.0% 1 5 6.4% 17 13.9% 13 10.7% 1 0.8% 4 12 1.8% 11 661 Monongalia 62 83 83% 9 12.2% 2 2.2% 1 1.6% 18 1.8% 1 1.6% 1 1.4% 1 1.4% 1 7.5 Peaton 26 83 83% 9 12.2% 2 2.2% 1 1.4% 1 6.6% 7 1.1% 3 1.0% 1 1.0% 1 1.2% 4 2.2% 5 1.01 Monongalia 850 84.4% 110 10.9% 38 3.8% 9 0.9% 5 1.012 Monongalia 850 84.4% 110 10.9% 38 3.8% 9 0.9% 5 1.012 Monongalia 850 84.4% 110 10.9% 38 3.8% 9 0.9% 5 1.012 Monongalia 850 84.4% 110 10.9% 38 3.8% 9 0.9% 5 1.012 Monongalia 850 84.4% 110 10.9% 38 3.8% 9 0.9% 5 1.012 Monongalia 850 84.4% 110 10.9% 38 3.8% 9 0.9% 5 1.012 Monongalia 850 84.4% 110 10.9% 38 3.8% 9 0.9% 5 1.012 Monongalia 850 84.4% 110 11.8% 8 1.48% 8 6.6% 3 2.5% 5 1.2% 4 1.2% 4 1.2% 4 1.2% 4 1.2% 4 1.2% 4 1.2% 4 1.2% 4 1.2% 4 1.2% 4 1. |                   |        |           |        |             |        |           |        |                  | -                  |         |
| Hampshire 163 75.8% 38 17.7% 11 5.1% 3 1.4% 15 230 Hampshire 163 75.8% 38 17.7% 17 7.7% 2 0.8% 5 24.8 Hardy 130 78.8% 27 16.4% 7 4.2% 1 0.6% 4 169 Harrison 559 78.5% 107 15.0% 40 5.6% 6 0.8% 1 713 Jackson 257 82.6% 32 10.3% 14 4.5% 8 2.6% 0 311 Jefferson 414 79.6% 79 15.2% 19 3.7% 8 1.5% 13 533 Kanawha 1,432 77.4% 267 14.4% 93 5.0% 59 3.2% 10 1.861 Lewis 133 75.6% 30 17.0% 9 5.1% 4 2.3% 0 176 Lincoln 199 88.8% 16 7.1% 4 1.8% 5 2.2% 1 225 Logan 234 70.3% 57 17.1% 33 9.9% 9 2.7% 3 336 McDowell 117 66.1% 37 20.9% 17 9.6% 6 3.4% 3 130 Marion 450 78.9% 83 14.6% 26 4.6% 11 1.9% 4 574 Marshall 221 79.8% 37 13.4% 13 4.7% 6 2.2% 3 280 Mercer 458 70.5% 132 20.3% 48 7.4% 12 1.8% 11 661 Marshall 204 81.9% 39 15.7% 5 2.0% 1 2.2% 269 Mercer 458 70.5% 48 18.1% 19 7.2% 6 2.3% 13 278 Monongalia 850 84.4% 110 10.9% 38 3.8% 9 2.0% 1 10.4% 2 251 Mingo 192 72.5% 48 18.1% 19 7.2% 6 2.3% 13 278 Monongalia 850 84.4% 110 10.9% 38 3.8% 9 10.9% 5 1.01 Monroe 91 74.6% 17 13.9% 13 10.7% 1 0.8% 4 12.6 Morgan 192 72.5% 48 18.14.8% 19 7.2% 6 2.3% 13 278 Monongalia 850 84.4% 110 10.9% 38 3.8% 9 10.9% 5 1.01 Monroe 91 74.6% 17 13.9% 13 10.7% 1 0.8% 4 12.6 Morgan 93 76.2% 18 14.8% 8 6.6% 3 2.5% 5 12.7% 1 1.7% 3 3.30 Morgan 94 72.5% 6 2.3% 13 278 Monongalia 850 84.4% 110 10.9% 38 3.8% 9 10.9% 5 1.012 Monroe 91 74.6% 17 13.9% 14 6.2% 7 1.7% 3 1.4% 15 7.5 Preston 260 79.3% 50 15.2% 18 14.8% 8 6.6% 3 2.5% 5 12.7% 10.0% 1 5.6 Morgan 94 70.7% 27 20.3% 8 6.6% 3 3.2% 2 2.1% 0 95 Freston 260 79.3% 50 15.2% 13 3.4% 1 1.8% 2 2.3% 4 79.9 Preston 260 79.3% 50 15.2% 13 3.0.4% 2 2.2% 1 1.4% 1 7.5 Freston 260 79.3% 50 15.2% 13 3.0.4% 2 2.2% 1 1.4% 1 1.9% 2 2.3% 4 1.2% 1 1.8% 1 1.2% 2 2.3% 1 1.2% 2 2.3% 1 1.2% 2 2.3% 1 1.2% 2 2.3% 1 1.2% 2 2.3% 1 1.2% 2 2.2% 1 1.2% 2 2.2% 1 1.2% 2 2.2% 2 2.2% 1 1.2% 2 2.2% 2 2.2% 2 2.2% 3 2.2% 4 7 2.3% 8 6.6% 3 3.2% 2 2.2% 4 7 2.3% 8 6.6% 3 3.2% 2 2.2% 4 7 2.3% 8 6.6% 4 3.0% 0 0.0% 1 5 5 6 6.5 % 2 2.3% 4 2.2% 4 7 2.3% 8 6.6% 4 3.0% 0 0.0% 1 3 3 2.2% 2 2.2% 1 2.2% 0 0.0% 1 3 3 3.2% 2 2.2% 1 1.2% 1 2.2% 3 3.3% 4 2.2% 4 2.3% 4 2.3% |                   |        |           |        |             |        |           |        |                  | -                  |         |
| Hancock 168 69.1% 56 23.0% 17 7.0% 2 0.8% 5 248 Hardy 130 78.8% 27 16.4% 7 4.2% 1 0.6% 4 169 Harrison 559 78.5% 107 15.0% 40 5.6% 6 0.8% 1 713 Jackson 257 82.6% 32 10.3% 14 4.5% 8 2.6% 0 311 Jefferson 414 79.6% 79 15.2% 19 3.7% 8 1.5% 13 533 Kanawha 1.432 77.4% 267 14.4% 93 5.0% 59 3.2% 10 1.861 Lewis 133 75.6% 30 17.0% 9 5.1% 4 2.3% 0 176 Lincoln 199 88.8% 16 7.1% 4 1.8% 5 2.2% 1 225 Logan 234 70.3% 57 17.1% 33 9.9% 9 2.7% 3 336 McDowell 117 66.1% 37 20.9% 17 9.6% 6 3.4% 3 180 Marion 450 78.9% 83 14.6% 26 4.6% 11 1.9% 4 574 Marshall 221 79.8% 37 13.4% 13 4.7% 6 2.2% 3 280 Mason 216 80.9% 40 15.0% 9 3.4% 2 0.7% 2 0.2% Mercer 458 70.5% 132 20.3% 48 7.4% 12 1.8% 11 661 Mineral 204 81.9% 439 15.7% 5 2.0% 11 0.4% 2 2 251 Mingo 192 72.5% 48 18.1% 19 7.2% 6 2.3% 13 278 Monongalia 850 84.4% 110 10.9% 38 3.8% 9 0.9% 5 1.012 Monongalia 850 84.4% 110 10.9% 38 3.8% 9 0.9% 5 1.012 Morgan 93 76.2% 18 14.8% 8 6.6% 3 2.5% 5 127 Monongalia 16 74.5% 17 13.9% 13 10.7% 1 0.8% 4 126 Morgan 93 76.2% 18 14.8% 8 6.6% 3 2.5% 5 127 Monongalia 850 84.4% 110 10.9% 38 3.8% 9 0.9% 5 1.012 Morgan 93 76.2% 18 14.8% 8 6.6% 3 2.5% 5 127 Monongalia 850 84.4% 110 10.9% 38 3.8% 9 0.9% 5 1.012 Morgan 93 76.2% 18 14.8% 8 6.6% 3 2.5% 5 127 Monongalia 850 84.4% 110 10.9% 38 3.8% 9 0.9% 5 1.012 Morgan 93 76.2% 18 14.8% 8 6.6% 3 2.5% 5 127 Monongalia 850 84.4% 110 10.9% 38 3.38% 9 0.9% 5 1.012 Morgan 93 76.2% 18 14.8% 8 6.6% 3 2.5% 5 127 Monongalia 850 84.4% 110 10.9% 38 3.38% 9 0.9% 5 1.012 Morgan 93 76.2% 18 14.8% 8 6.6% 3 2.5% 5 127 Monongalia 850 84.4% 110 10.9% 38 3.38% 9 0.9% 5 1.012 Morgan 93 76.2% 18 14.8% 8 6.6% 3 2.5% 5 127 Monongalia 850 84.4% 110 10.9% 38 3.38% 9 0.9% 5 1.012 Morgan 93 76.2% 18 14.8% 8 6.6% 3 2.5% 5 127 Monongalia 850 84.4% 110 10.9% 38 3.38% 9 0.9% 5 1.012 Morgan 93 76.2% 48 18.1.4% 14 6.2% 7 3.1% 5 231 Monongalia 80.0% 14 14.4% 14 6.2% 7 1.1.4% 1 7.5% 14.4% 14 6.2% 7 1.1.4% 1 1.5% 14.5% |                   |        |           |        |             |        |           |        |                  |                    |         |
| Harrigon   130   |                   |        |           |        |             |        |           |        |                  |                    |         |
| Harrison   559   78.5%   107   15.0%   40   5.6%   6   0.8%   1   713     Jackson   257   82.6%   32   10.3%   14   4.5%   8   2.6%   0   311     Jefferson   414   79.6%   79   15.2%   19   3.7%   8   1.5%   13   533     Kanawha   1,432   77.4%   267   14.4%   93   5.0%   59   3.2%   10   1.861     Lewis   133   75.6%   30   17.0%   9   5.1%   4   2.3%   0   176     Lincoln   199   88.8%   16   7.1%   4   1.8%   5   2.2%   1   225     Logan   234   70.3%   57   71.1%   33   99.9%   9   2.7%   3   336     McDowell   117   66.1%   37   20.9%   17   9.6%   6   3.4%   3   180     Marion   450   78.9%   83   14.6%   26   4.6%   11   1.9%   4   574     Marshall   221   79.8%   37   13.4%   13   4.7%   6   2.2%   3   280     Mason   216   80.9%   40   15.0%   9   3.4%   2   0.7%   2   269     Mercer   458   70.5%   132   20.3%   48   7.4%   12   1.8%   11   661     Mingo   192   72.5%   48   18.1%   19   7.2%   6   2.3%   13   278     Monroe   91   74.6%   17   13.9%   13   10.7%   1   0.8%   4   126     Morgan   93   76.2%   18   14.8%   8   6.6%   3   2.55%   5   127     Nicholas   168   74.3%   37   16.4%   14   6.2%   7   3.1%   5   231     Ohio   332   82.2%   47   11.6%   18   4.5%   7   1.7%   3   407     Pendleton   41   74.5%   10   18.2%   4   7.3%   0   0.0%   1   56     Pleasants   62   83.8%   9   12.2%   2   2.7%   1   1.4%   1   75     Pocahontas   58   77.3%   6   8.0%   9   12.0%   2   2.7%   0   75     Preston   260   78.0%   36   14.0%   15.2%   2   2.0%   3   3.0%   2   101     Taylor   119   81.5%   22   15.1%   5   3.4%   0   0.0%   0   146     Richiel   78   82.1%   12   12.6%   3   3.2%   2   2.1%   0   95     Webzlel   127   74.7%   32   18.8%   6   3.5%   5   2.9%   14   1.5%   4   909     Wyoming   132   77.1%   27   14.8%   19   10.4%   55   2.7%   2   185     Total   14.291   79.1%   2.79   14.4%   19   10.4%   55   2.7%   2   185     Total   79.1%   79.1%   2.79   14.4%   19   10.4%   55   2.7%   2   185     Total   14.291   79.1%   2.593   14.4%   42.4%   332   18.8%   184.2%   184.2%    |                   |        |           |        |             |        |           |        |                  |                    |         |
| Jackson   257   82,6%   32   10.3%   14   4.5%   8   2.6%   0   311  |                   |        |           |        |             |        |           |        |                  |                    |         |
| Inference  |                   |        |           |        |             | -      |           |        |                  |                    |         |
| Ranawha  |                   |        |           |        |             |        |           | -      |                  | -                  | -       |
| Lewis         133         75.6%         30         17.0%         9         5.1%         4         2.3%         0         176           Lincoln         199         88.8%         16         7.1%         4         1.8%         5         2.2%         1         225           Logan         234         70.3%         57         17.1%         3         1.80         9         2.7%         3         336           McDowell         117         66.1%         37         20.9%         17         9.6%         6         3.4%         3         180           Marion         450         78.9%         83         14.6%         26         4.6%         11         1.9%         4         5.7%           Marshall         221         79.8%         37         13.4%         13         4.7%         6         2.2%         3         280           Mason         216         80.9%         40         15.0%         9         3.4%         2         0.7%         2         269           Mercer         458         70.5%         132         20.3%         48         7.4%         12         1.8%         11         66         2.2%  |                   |        |           |        |             |        |           |        |                  |                    |         |
| Lincoln   199  |                   |        |           | -      |             |        |           |        |                  |                    |         |
| Logan         234         70.3%         57         17.1%         33         9.9%         9         2.7%         3         336           McDowell         117         66.1%         37         20.9%         17         9.6%         6         3.4%         3         180           Marson         450         78.9%         83         14.6%         26         4.6%         11         1.9%         4         574           Marson         216         80.9%         40         15.0%         9         3.4%         2         0.7%         2         269           Mercer         458         70.5%         132         20.3%         48         7.4%         12         1.8%         11         661           Mingo         192         72.5%         48         18.1%         19         7.2%         6         2.3%         13         278           Monogalia         850         84.4%         110         10.9%         38         3.8%         9         0.9%         5         1,012           Morran         93         76.2%         18         14.8%         8         6.6%         3         2.5%         5         127  |                   |        |           |        |             |        |           |        |                  | -                  |         |
| McDowell         117         66.1%         37         20.9%         17         9.6%         6         3.4%         3         180           Marion         450         78.9%         83         11.6%         26         4.6%         11         1.9%         4         574           Marshall         221         79.8%         37         13.4%         13         4.7%         6         2.2%         3         280           Mason         216         80.9%         40         15.0%         9         3.4%         2         0.7%         2         269           Mercer         458         70.5%         132         20.3%         48         7.4%         12         1.8%         11         661           Mingo         192         77.5%         48         18.1%         19         7.2%         6         2.3%         13         278           Monongalia         850         84.4%         110         10.9%         38         3.8%         9         0.9%         5         1,012           Morgan         93         76.2%         18         14.8%         8         6.6%         3         2.5%         5         127   |                   |        |           |        |             |        |           |        |                  |                    |         |
| Marion         450         78.9%         83         14.6%         26         4.6%         11         1.9%         4         574           Marshall         221         79.8%         37         13.4%         13         4.7%         6         2.2%         3         280           Mason         216         80.9%         40         15.0%         9         3.4%         2         0.7%         2         269           Mercer         458         70.5%         132         20.3%         48         7.4%         12         1.8%         11         661           Mingo         192         72.5%         48         18.1%         19         7.2%         6         2.3%         13         278           Monongalia         850         84.4%         110         10.9%         38         3.8%         9         0.9%         5         1,012           Morgan         93         76.2%         18         14.8%         8         6.6%         3         2.5%         5         127           Nicholas         168         74.3%         37         16.4%         14         6.2%         7         1.7%         3         407   |                   |        |           |        |             |        |           | -      |                  |                    |         |
| Marshall         221         79.8%         37         13.4%         13         4.7%         6         2.2%         3         280           Mason         216         80.9%         40         15.0%         9         3.4%         2         0.7%         2         269           Mercer         458         70.5%         132         20.3%         48         7.4%         12         1.8%         11         661           Mingo         192         72.5%         48         18.1%         19         7.2%         6         2.3%         13         278           Monrogalia         850         84.4%         110         10.9%         38         3.8%         9         0.9%         5         1,012           Morrogan         91         74.6%         17         13.9%         13         10.7%         1         0.8%         4         126           Morgan         93         76.2%         18         14.8%         8         6.6%         3         2.5%         5         127           Nicholas         168         74.3%         37         16.4%         14         6.2%         7         3.1%         5         231  |                   |        |           |        |             |        |           |        |                  |                    |         |
| Mason         216         80.9%         40         15.0%         9         3.4%         2         0.7%         2         269           Mercer         458         70.5%         132         20.3%         48         7.4%         12         1.8%         11         661           Mingo         192         72.5%         48         18.1%         19         7.2%         6         2.3%         13         278           Monongalia         850         84.4%         110         10.9%         38         3.8%         9         0.9%         5         1,012           Morgan         93         76.2%         18         14.8%         8         6.6%         3         2.5%         5         127           Nicholas         168         74.3%         37         16.4%         14         6.2%         7         3.1%         5         221           Nicholas         168         74.3%         37         16.4%         14         6.2%         7         3.1%         5         221         27         11.7%         3         407         9         12.2%         12.2%         12.2%         12.2%         12.2%         12.2%         11.4% <t< td=""><td></td><td></td><td></td><td></td><td></td><td></td><td></td><td></td><td></td><td></td><td></td></t<>   |                   |        |           |        |             |        |           |        |                  |                    |         |
| Mercer         458         70.5%         132         20.3%         48         7.4%         12         1.8%         11         661           Mineral         204         81.9%         39         15.7%         5         2.0%         1         0.4%         2         251           Mingo         192         72.5%         48         18.1%         19         7.2%         6         2.3%         13         278           Monongalia         850         84.4%         110         10.9%         38         3.8%         9         0.9%         5         1,012           Monrgan         93         76.2%         18         14.8%         8         6.6%         3         2.5%         5         127           Nicholas         168         74.3%         37         16.4%         14         6.2%         7         3.1%         5         231           Ohio         332         82.2%         47         11.6%         18         4.5%         7         1.7%         3         407           Pendleton         41         74.5%         10         18.2%         4         7.3%         0         0.0%         1         75         Postonas<   |                   |        |           |        |             |        | ,         |        |                  |                    |         |
| Mineral Mingo         204         81.9%         39         15.7%         5         2.0%         1         0.4%         2         251           Mingo         192         72.5%         48         18.1%         19         7.2%         6         2.3%         13         278           Monroe         91         74.6%         17         13.9%         13         10.7%         1         0.8%         4         126           Morgan         93         76.2%         18         14.8%         8         6.6%         3         2.5%         5         127           Nicholas         168         74.3%         37         16.4%         14         6.2%         7         3.1%         5         231           Ohio         332         82.2%         47         11.6%         18         4.5%         7         1.7%         3         407           Pendleton         41         74.5%         10         18.2%         4         7.3%         0         0.0%         1         56           Pleasants         62         83.8%         9         12.2%         2         2.7%         1         1.4%         1         75   |                   |        |           |        |             |        |           |        |                  |                    |         |
| Mingo         192         72.5%         48         18.1%         19         7.2%         6         2.3%         13         278           Monongalia         850         84.4%         110         10.9%         38         3.8%         9         0.9%         5         1,012           Monroe         91         74.6%         17         13.9%         13         10.7%         1         0.8%         4         126           Morgan         93         76.2%         18         14.8%         8         6.6%         3         2.5%         5         127           Nicholas         168         74.3%         37         16.4%         14         6.2%         7         3.1%         5         231           Ohio         332         82.2%         47         11.6%         18         4.5%         7         1.7%         3         407           Pendleton         41         74.5%         10         18.2%         4         7.3%         0         0.0%         1         56           Pleasants         62         83.8%         9         12.2%         2         2.7%         1         1.4%         1         75  |                   |        |           |        |             |        |           |        |                  |                    |         |
| Monongalia         850         84.4%         110         10.9%         38         3.8%         9         0.9%         5         1,012           Monroe         91         74.6%         17         13.9%         13         10.7%         1         0.8%         4         126           Morgan         93         76.2%         18         14.8%         8         6.6%         3         2.5%         5         127           Nicholas         168         74.3%         37         16.4%         14         6.2%         7         3.1%         5         231           Ohio         332         82.2%         47         11.6%         18         4.5%         7         1.7%         3         407           Pendleton         41         74.5%         10         18.2%         4         7.3%         0         0.00%         1         56           Pendleton         41         74.5%         10         18.2%         4         7.3%         0         0.00%         1         15         56         231         407         1         1.4%         1         75         75         Preston         20         78.7%         50         15.2%  |                   |        |           |        |             |        |           |        |                  |                    |         |
| Monroe         91         74.6%         17         13.9%         13         10.7%         1         0.8%         4         126           Morgan         93         76.2%         18         14.8%         8         6.6%         3         2.5%         5         127           Nicholas         168         74.3%         37         16.4%         14         6.2%         7         3.1%         5         231           Ohio         332         82.2%         47         11.6%         18         4.5%         7         1.7%         3         407           Pendleton         41         74.5%         10         18.2%         4         7.3%         0         0.0%         1         56           Pleasants         62         83.8%         9         12.2%         2         2.7%         1         1.4%         1         75           Pocahontas         58         77.3%         6         8.0%         9         12.0%         2         2.7%         0         75           Preston         260         79.3%         50         15.2%         13         4.0%         5         1.5%         5         333         33   |                   |        |           | _      |             | -      |           |        |                  |                    |         |
| Morgan         93         76.2%         18         14.8%         8         6.6%         3         2.5%         5         127           Nicholas         168         74.3%         37         16.4%         14         6.2%         7         3.1%         5         231           Ohio         332         82.2%         47         11.6%         18         4.5%         7         1.7%         3         407           Pendleton         41         74.5%         10         18.2%         4         7.3%         0         0.0%         1         56           Pleasants         62         83.8%         9         12.2%         2         2.7%         1         1.4%         1         75           Pocahortas         58         77.3%         6         8.0%         9         12.0%         2         2.7%         0         75           Preston         260         79.3%         50         15.2%         13         4.0%         5         1.5%         5         333           Putham         438         85.5%         53         10.4%         17         3.3%         4         0.8%         3         515           R  |                   |        |           | _      |             |        |           |        |                  |                    |         |
| Nicholas         168         74.3%         37         16.4%         14         6.2%         7         3.1%         5         231           Ohio         332         82.2%         47         11.6%         18         4.5%         7         1.7%         3         407           Pendleton         41         74.5%         10         18.2%         4         7.3%         0         0.0%         1         56           Pleasants         62         83.8%         9         12.2%         2         2.7%         1         1.4%         1         75           Pocahontas         58         77.3%         6         8.0%         9         12.0%         2         2.7%         0         75           Preston         260         79.3%         50         15.2%         13         4.0%         5         1.5%         5         333         333         4         0.8%         3         515         Raleigh         620         78.0%         115         14.5%         42         5.3%         18         2.3%         4         799         Randolph         202         78.6%         36         14.0%         16         6.2%         3         1.2%  |                   |        |           |        |             |        |           |        |                  |                    |         |
| Ohio         332         82.2%         47         11.6%         18         4.5%         7         1.7%         3         407           Pendleton         41         74.5%         10         18.2%         4         7.3%         0         0.0%         1         56           Pleasants         62         83.8%         9         12.2%         2         2.7%         1         1.4%         1         75           Pocahontas         58         77.3%         6         8.0%         9         12.0%         2         2.7%         0         0         75           Preston         260         79.3%         50         15.2%         13         4.0%         5         1.5%         5         333           Putnam         438         85.5%         53         10.4%         17         3.3%         4         0.8%         3         515           Raleigh         620         78.0%         115         14.5%         42         5.3%         18         2.3%         4         799           Randolph         202         78.6%         36         14.0%         16         6.2%         3         1.2%         4         261 <td></td>   |                   |        |           |        |             |        |           |        |                  |                    |         |
| Pendleton         41         74.5%         10         18.2%         4         7.3%         0         0.0%         1         56           Pleasants         62         83.8%         9         12.2%         2         2.7%         1         1.4%         1         75           Pocahontas         58         77.3%         6         8.0%         9         12.0%         2         2.7%         0         75           Preston         260         79.3%         50         15.2%         13         4.0%         5         1.5%         5         333           Putnam         438         85.5%         53         10.4%         17         3.3%         4         0.8%         3         515           Raleigh         620         78.0%         115         14.5%         42         5.3%         18         2.3%         4         799           Randolph         202         78.6%         36         14.0%         16         6.2%         3         1.2%         4         261           Ritchie         78         82.1%         12         12.6%         3         3.2%         2         2.1%         0         95   |                   |        |           |        |             |        |           |        |                  |                    |         |
| Pleasants         62         83.8%         9         12.2%         2         2.7%         1         1.4%         1         75           Pocahontas         58         77.3%         6         8.0%         9         12.0%         2         2.7%         0         75           Preston         260         79.3%         50         15.2%         13         4.0%         5         1.5%         5         333           Putnam         438         85.5%         53         10.4%         17         3.3%         4         0.8%         3         515           Raleigh         620         78.0%         115         14.5%         42         5.3%         18         2.3%         4         799           Randolph         202         78.6%         36         14.0%         16         6.2%         3         1.2%         4         261           Ritchie         78         82.1%         12         12.6%         3         3.2%         2         2.1%         0         95           Roane         94         70.7%         27         20.3%         8         6.0%         4         3.0%         0         133 <td< td=""><td></td><td></td><td></td><td></td><td></td><td>-</td><td></td><td></td><td></td><td></td><td>-</td></td<>   |                   |        |           |        |             | -      |           |        |                  |                    | -       |
| Pocahontas         58         77.3%         6         8.0%         9         12.0%         2         2.7%         0         75           Preston         260         79.3%         50         15.2%         13         4.0%         5         1.5%         5         333           Putnam         438         85.5%         53         10.4%         17         3.3%         4         0.8%         3         515           Raleigh         620         78.0%         115         14.5%         42         5.3%         18         2.3%         4         799           Randolph         202         78.6%         36         14.0%         16         6.2%         3         1.2%         4         261           Ritchie         78         82.1%         12         12.6%         3         3.2%         2         2.1%         0         95           Roane         94         70.7%         27         20.3%         8         6.0%         4         3.0%         0         133           Summers         72         72.7%         22         22.2%         2         2.0%         3         3.0%         2         101 <td< td=""><td></td><td></td><td></td><td></td><td></td><td></td><td></td><td></td><td></td><td>_</td><td></td></td<>  |                   |        |           |        |             |        |           |        |                  | _                  |         |
| Preston         260         79.3%         50         15.2%         13         4.0%         5         1.5%         5         333           Putnam         438         85.5%         53         10.4%         17         3.3%         4         0.8%         3         515           Raleigh         620         78.0%         115         14.5%         42         5.3%         18         2.3%         4         799           Randolph         202         78.6%         36         14.0%         16         6.2%         3         1.2%         4         261           Ritchie         78         82.1%         12         12.6%         3         3.2%         2         2.1%         0         95           Roane         94         70.7%         27         20.3%         8         6.0%         4         3.0%         0         133           Summers         72         72.7%         22         22.22%         2         2.0%         3         3.0%         2         101           Taylor         119         81.5%         22         15.1%         5         3.4%         0         0.0%         0         146 <td< td=""><td></td><td></td><td></td><td></td><td></td><td></td><td></td><td></td><td></td><td></td><td></td></td<>   |                   |        |           |        |             |        |           |        |                  |                    |         |
| Putnam         438         85.5%         53         10.4%         17         3.3%         4         0.8%         3         515           Raleigh         620         78.0%         115         14.5%         42         5.3%         18         2.3%         4         799           Randolph         202         78.6%         36         14.0%         16         6.2%         3         1.2%         4         261           Ritchie         78         82.1%         12         12.6%         3         3.2%         2         2.1%         0         95           Roane         94         70.7%         27         20.3%         8         6.0%         4         3.0%         0         93           Summers         72         72.7%         22         22.22%         2         2.0%         3         3.0%         2         101           Taylor         119         81.5%         22         15.1%         5         3.4%         0         0.0%         0         146           Tucker         45         80.4%         8         14.3%         1         1.8%         2         3.6%         0         56           Tyler  |                   |        |           |        |             |        |           |        |                  |                    |         |
| Raleigh         620         78.0%         115         14.5%         42         5.3%         18         2.3%         4         799           Randolph         202         78.6%         36         14.0%         16         6.2%         3         1.2%         4         261           Ritchie         78         82.1%         12         12.6%         3         3.2%         2         2.1%         0         95           Roane         94         70.7%         27         20.3%         8         6.0%         4         3.0%         0         133           Summers         72         72.7%         22         22.22%         2         2.0%         3         3.0%         0         133           Summers         72         72.7%         22         22.22%         2         2.0%         3         3.0%         2         101           Taylor         119         81.5%         22         15.1%         5         3.4%         0         0.0%         0         146           Tucker         45         80.4%         8         14.3%         1         1.8%         2         3.6%         0         56           Tyle  |                   |        |           |        |             |        |           |        |                  |                    |         |
| Randolph         202         78.6%         36         14.0%         16         6.2%         3         1.2%         4         261           Ritchie         78         82.1%         12         12.6%         3         3.2%         2         2.1%         0         95           Roane         94         70.7%         27         20.3%         8         6.0%         4         3.0%         0         133           Summers         72         72.7%         22         22.2%         2         2.0%         3         3.0%         2         101           Taylor         119         81.5%         22         15.1%         5         3.4%         0         0.0%         0         146           Tucker         45         80.4%         8         14.3%         1         1.8%         2         3.6%         0         56           Tyler         56         65.9%         20         23.5%         7         8.2%         2         2.4%         0         85           Upshur         194         78.2%         37         14.9%         11         4.4%         6         2.4%         1         249           Wayne   |                   |        |           |        |             |        |           | -      |                  |                    |         |
| Ritchie         78         82.1%         12         12.6%         3         3.2%         2         2.1%         0         95           Roane         94         70.7%         27         20.3%         8         6.0%         4         3.0%         0         133           Summers         72         72.7%         22         22.2%         2         2.0%         3         3.0%         2         101           Taylor         119         81.5%         22         15.1%         5         3.4%         0         0.0%         0         146           Tucker         45         80.4%         8         14.3%         1         1.8%         2         3.6%         0         56           Tyler         56         65.9%         20         23.5%         7         8.2%         2         2.4%         0         85           Upshur         194         78.2%         37         14.9%         11         4.4%         6         2.4%         1         249           Wayne         322         86.3%         45         12.1%         3         0.8%         3         0.8%         2         375           Webster   |                   |        |           | _      |             |        |           |        |                  |                    |         |
| Roane         94         70.7%         27         20.3%         8         6.0%         4         3.0%         0         133           Summers         72         72.7%         22         22.2%         2         2.0%         3         3.0%         2         101           Taylor         119         81.5%         22         15.1%         5         3.4%         0         0.0%         0         146           Tucker         45         80.4%         8         14.3%         1         1.8%         2         3.6%         0         56           Tyler         56         65.9%         20         23.5%         7         8.2%         2         2.4%         0         85           Upshur         194         78.2%         37         14.9%         11         4.4%         6         2.4%         1         249           Wayne         322         86.3%         45         12.1%         3         0.8%         3         0.8%         2         375           Webster         68         72.3%         15         16.0%         9         9.6%         2         2.1%         1         95           Wetzel  |                   | _      |           |        |             |        |           |        |                  |                    |         |
| Summers         72         72.7%         22         22.2%         2         2.0%         3         3.0%         2         101           Taylor         119         81.5%         22         15.1%         5         3.4%         0         0.0%         0         146           Tucker         45         80.4%         8         14.3%         1         1.8%         2         3.6%         0         56           Tyler         56         65.9%         20         23.5%         7         8.2%         2         2.4%         0         85           Upshur         194         78.2%         37         14.9%         11         4.4%         6         2.4%         1         249           Wayne         322         86.3%         45         12.1%         3         0.8%         3         0.8%         2         375           Webster         68         72.3%         15         16.0%         9         9.6%         2         2.1%         1         95           Wetzel         127         74.7%         32         18.8%         6         3.5%         5         2.9%         3         173           Wirt  |                   |        |           |        |             |        |           |        |                  | -                  |         |
| Taylor         119         81.5%         22         15.1%         5         3.4%         0         0.0%         0         146           Tucker         45         80.4%         8         14.3%         1         1.8%         2         3.6%         0         56           Tyler         56         65.9%         20         23.5%         7         8.2%         2         2.4%         0         85           Upshur         194         78.2%         37         14.9%         11         4.4%         6         2.4%         1         249           Wayne         322         86.3%         45         12.1%         3         0.8%         3         0.8%         2         2375           Webster         68         72.3%         15         16.0%         9         9.6%         2         2.1%         1         95           Wetzel         127         74.7%         32         18.8%         6         3.5%         5         2.9%         3         173           Wirt         44         80.0%         8         14.5%         2         3.6%         1         1.8%         0         55           Wood  |                   |        |           |        |             |        |           |        |                  |                    |         |
| Tucker         45         80.4%         8         14.3%         1         1.8%         2         3.6%         0         56           Tyler         56         65.9%         20         23.5%         7         8.2%         2         2.4%         0         85           Upshur         194         78.2%         37         14.9%         11         4.4%         6         2.4%         1         249           Wayne         322         86.3%         45         12.1%         3         0.8%         3         0.8%         2         375           Webster         68         72.3%         15         16.0%         9         9.6%         2         2.1%         1         95           Wetzel         127         74.7%         32         18.8%         6         3.5%         5         2.9%         3         173           Wirt         44         80.0%         8         14.5%         2         3.6%         1         1.8%         0         55           Wood         754         83.3%         111         12.3%         26         2.9%         14         1.5%         4         909           Wyoming   |                   |        |           |        |             |        |           |        |                  |                    |         |
| Tyler         56         65.9%         20         23.5%         7         8.2%         2         2.4%         0         85           Upshur         194         78.2%         37         14.9%         11         4.4%         6         2.4%         1         249           Wayne         322         86.3%         45         12.1%         3         0.8%         3         0.8%         2         375           Webster         68         72.3%         15         16.0%         9         9.6%         2         2.1%         1         95           Wetzel         127         74.7%         32         18.8%         6         3.5%         5         2.9%         3         173           Wirt         44         80.0%         8         14.5%         2         3.6%         1         1.8%         0         55           Wood         754         83.3%         111         12.3%         26         2.9%         14         1.5%         4         909           Wyoming         132         72.1%         27         14.8%         19         10.4%         5         2.7%         2         185           Total   |                   | _      |           |        |             |        |           |        |                  | -                  |         |
| Upshur         194         78.2%         37         14.9%         11         4.4%         6         2.4%         1         249           Wayne         322         86.3%         45         12.1%         3         0.8%         3         0.8%         2         375           Webster         68         72.3%         15         16.0%         9         9.6%         2         2.1%         1         95           Wetzel         127         74.7%         32         18.8%         6         3.5%         5         2.9%         3         173           Wirt         44         80.0%         8         14.5%         2         3.6%         1         1.8%         0         55           Wood         754         83.3%         111         12.3%         26         2.9%         14         1.5%         4         909           Wyoming         132         72.1%         27         14.8%         19         10.4%         5         2.7%         2         185           Total         14.291         79.1%         2.593         14.4%         842         4.7%         332         1.8%         185         18,243  |                   | _      |           |        |             |        |           |        |                  |                    |         |
| Wayne         322         86.3%         45         12.1%         3         0.8%         3         0.8%         2         375           Webster         68         72.3%         15         16.0%         9         9.6%         2         2.1%         1         95           Wetzel         127         74.7%         32         18.8%         6         3.5%         5         2.9%         3         173           Wirt         44         80.0%         8         14.5%         2         3.6%         1         1.8%         0         55           Wood         754         83.3%         111         12.3%         26         2.9%         14         1.5%         4         909           Wyoming         132         72.1%         27         14.8%         19         10.4%         5         2.7%         2         185           Total         14.291         79.1%         2.593         14.4%         842         4.7%         332         1.8%         185         18,243   | •                 |        |           |        |             |        |           |        |                  | -                  |         |
| Webster         68         72.3%         15         16.0%         9         9.6%         2         2.1%         1         95           Wetzel         127         74.7%         32         18.8%         6         3.5%         5         2.9%         3         173           Wirt         44         80.0%         8         14.5%         2         3.6%         1         1.8%         0         55           Wood         754         83.3%         111         12.3%         26         2.9%         14         1.5%         4         909           Wyoming         132         72.1%         27         14.8%         19         10.4%         5         2.7%         2         185           Total         14.291         79.1%         2.593         14.4%         842         4.7%         332         1.8%         185         18,243  | Upshur            |        |           | -      |             |        |           |        |                  |                    | _       |
| Wetzel         127         74.7%         32         18.8%         6         3.5%         5         2.9%         3         173           Wirt         44         80.0%         8         14.5%         2         3.6%         1         1.8%         0         55           Wood         754         83.3%         111         12.3%         26         2.9%         14         1.5%         4         909           Wyoming         132         72.1%         27         14.8%         19         10.4%         5         2.7%         2         185           Total         14,291         79.1%         2,593         14.4%         842         4.7%         332         1.8%         185         18,243   | Wayne             | 322    | 86.3%     | 45     | 12.1%       | 3      | 0.8%      |        | 0.8%             | 2                  | 375     |
| Wirt         44         80.0%         8         14.5%         2         3.6%         1         1.8%         0         55           Wood         754         83.3%         111         12.3%         26         2.9%         14         1.5%         4         909           Wyoming         132         72.1%         27         14.8%         19         10.4%         5         2.7%         2         185           Total         14,291         79.1%         2,593         14.4%         842         4.7%         332         1.8%         185         18,243   | Webster           | 68     |           |        | 16.0%       |        | 9.6%      |        |                  |                    |         |
| Wood         754         83.3%         111         12.3%         26         2.9%         14         1.5%         4         909           Wyoming         132         72.1%         27         14.8%         19         10.4%         5         2.7%         2         185           Total         14,291         79.1%         2,593         14.4%         842         4.7%         332         1.8%         185         18,243  | Wetzel            | 127    | 74.7%     | 32     | 18.8%       | 6      | 3.5%      | 5      | 2.9%             | 3                  | 173     |
| Wood         754         83.3%         111         12.3%         26         2.9%         14         1.5%         4         909           Wyoming         132         72.1%         27         14.8%         19         10.4%         5         2.7%         2         185           Total         14,291         79.1%         2,593         14.4%         842         4.7%         332         1.8%         185         18,243  | Wirt              | 44     | 80.0%     | 8      | 14.5%       | 2      | 3.6%      | 1      | 1.8%             | 0                  | 55      |
| Total 14,291 79.1% 2,593 14.4% 842 4.7% 332 1.8% 185 18,243  | Wood              | 754    |           | 111    |             | 26     | 2.9%      | 14     |                  | 4                  | 909     |
| Total 14,291 79.1% 2,593 14.4% 842 4.7% 332 1.8% 185 18,243  | Wyoming           | 132    | 72.1%     | 27     | 14.8%       | 19     | 10.4%     | 5      | 2.7%             | 2                  | 185     |
|  |                   |        |           |        |             |        |           | 332    |                  | 185                | 18,243  |
|  | West Virginia Bur |        |           |        |             |        |           | *F     | Percentages calc | ulated excluding u | nknown. |

#### Number of Prenatal Visits by County West Virginia Resident Births, 2018 Table 61

|            |        |          |        | Νι       | umber of | Prenatal Vis | its    |           |          |             | Un-   |          |
|------------|--------|----------|--------|----------|----------|--------------|--------|-----------|----------|-------------|-------|----------|
| County     | No     | Visits   | 1-5    | Visits   | 6-1      | 0 Visits     | 11-1   | .5 Visits | 16 or N  | Nore Visits | _     | Total    |
|            | Births | Percent* | Births | Percent* | Births   | Percent*     | Births | Percent*  | Births   | Percent*    | known |          |
| Barbour    | 4      | 2.5%     | 6      | 3.8%     | 41       | 26.1%        | 94     | 59.9%     | 12       | 7.6%        | 0     | 157      |
| Berkeley   | 11     | 0.8%     | 108    | 7.4%     | 398      | 27.2%        | 859    | 58.7%     | 88       | 6.0%        | 20    | 1,484    |
| Boone      | 13     | 6.5%     | 14     | 7.0%     | 60       | 30.2%        | 89     | 44.7%     | 23       | 11.6%       | 0     | 199      |
| Braxton    | 6      | 5.1%     | 7      | 5.9%     | 31       | 26.3%        | 60     | 50.8%     | 14       | 11.9%       | 1     | 119      |
| Brooke     | 3      | 1.6%     | 11     | 6.0%     | 58       | 31.5%        | 108    | 58.7%     | 4        | 2.2%        | 4     | 188      |
| Cabell     | 8      | 0.8%     | 29     | 2.9%     | 180      | 17.9%        | 610    | 60.6%     | 179      | 17.8%       | 3     | 1,009    |
| Calhoun    | 2      | 3.8%     | 4      | 7.7%     | 18       | 34.6%        | 20     | 38.5%     | 8        | 15.4%       | 1     | 53       |
| Clay       | 1      | 1.1%     | 15     | 16.0%    | 24       | 25.5%        | 50     | 53.2%     | 4        | 4.3%        | 0     | 94       |
| Doddridge  | 2      | 3.1%     | 1      | 1.6%     | 20       | 31.3%        | 33     | 51.6%     | 8        | 12.5%       | Ö     | 64       |
| Favette    | 15     | 3.6%     | 41     | 9.8%     | 125      | 30.0%        | 161    | 38.6%     | 75       | 18.0%       | 2     | 419      |
| Gilmer     | 3      | 4.6%     | 4      | 6.2%     | 16       | 24.6%        | 38     | 58.5%     | 4        | 6.2%        | 0     | 65       |
| Grant      | 0      | 0.0%     | 6      | 5.2%     | 11       | 9.6%         | 61     | 53.0%     | 37       | 32.2%       | 0     | 115      |
| Greenbrier | 8      | 2.9%     | 11     | 4.0%     | 56       | 20.2%        | 153    | 55.2%     | 49       | 17.7%       | 31    | 308      |
| Hampshire  | 3      | 1.4%     | 15     | 6.8%     | 57       | 25.9%        | 138    | 62.7%     | 7        | 3.2%        | 10    | 230      |
| Hancock    | 2      | 0.8%     | 28     | 11.6%    | 88       | 36.4%        | 109    | 45.0%     | 15       | 6.2%        | 6     | 248      |
|            |        |          |        |          |          |              |        |           | _        |             |       |          |
| Hardy      | 1      | 0.6%     | 9      | 5.4%     | 31       | 18.5%        | 83     | 49.4%     | 44       | 26.2%       | 1     | 169      |
| Harrison   | 7      | 1.0%     | 48     | 6.7%     | 205      | 28.8%        | 383    | 53.7%     | 70       | 9.8%        | 0     | 713      |
| Jackson    | 8      | 2.6%     | 20     | 6.5%     | 80       | 25.8%        | 156    | 50.3%     | 46       | 14.8%       | 1     | 311      |
| Jefferson  | 8      | 1.5%     | 25     | 4.7%     | 160      | 30.3%        | 295    | 55.9%     | 40       | 7.6%        | 5     | 533      |
| Kanawha    | 59     | 3.2%     | 194    | 10.5%    | 601      | 32.5%        | 788    | 42.6%     | 209      | 11.3%       | 10    | 1,861    |
| Lewis      | 4      | 2.3%     | 8      | 4.5%     | 40       | 22.7%        | 99     | 56.3%     | 25       | 14.2%       | 0     | 176      |
| Lincoln    | 5      | 2.2%     | 10     | 4.4%     | 55       | 24.4%        | 112    | 49.8%     | 43       | 19.1%       | 0     | 225      |
| Logan      | 10     | 3.0%     | 41     | 12.3%    | 127      | 38.0%        | 133    | 39.8%     | 23       | 6.9%        | 2     | 336      |
| McDowell   | 6      | 3.3%     | 18     | 10.0%    | 61       | 33.9%        | 73     | 40.6%     | 22       | 12.2%       | 0     | 180      |
| Marion     | 11     | 1.9%     | 39     | 6.8%     | 147      | 25.8%        | 298    | 52.3%     | 75       | 13.2%       | 4     | 574      |
| Marshall   | 6      | 2.2%     | 20     | 7.2%     | 67       | 24.2%        | 175    | 63.2%     | 9        | 3.2%        | 3     | 280      |
| Mason      | 2      | 0.7%     | 17     | 6.3%     | 48       | 17.8%        | 156    | 58.0%     | 46       | 17.1%       | 0     | 269      |
| Mercer     | 12     | 1.8%     | 36     | 5.5%     | 215      | 32.6%        | 323    | 49.0%     | 73       | 11.1%       | 2     | 661      |
| Mineral    | 1      | 0.4%     | 22     | 8.8%     | 86       | 34.5%        | 126    | 50.6%     | 14       | 5.6%        | 2     | 251      |
| Mingo      | 6      | 2.2%     | 26     | 9.7%     | 91       | 34.1%        | 125    | 46.8%     | 19       | 7.1%        | 11    | 278      |
| Monongalia | 9      | 0.9%     | 48     | 4.8%     | 231      | 23.0%        | 583    | 58.0%     | 135      | 13.4%       | 6     | 1,012    |
| Monroe     | 1      | 0.8%     | 10     | 8.3%     | 49       | 40.5%        | 54     | 44.6%     | 7        | 5.8%        | 5     | 126      |
| Morgan     | 3      | 2.4%     | 8      | 6.5%     | 43       | 34.7%        | 63     | 50.8%     | 7        | 5.6%        | 3     | 127      |
| Nicholas   | 7      | 3.1%     | 21     | 9.3%     | 76       | 33.5%        | 97     | 42.7%     | 26       | 11.5%       | 4     | 231      |
| Ohio       | 7      | 1.7%     | 20     | 4.9%     | 92       | 22.7%        | 275    | 67.9%     | 11       | 2.7%        | 2     | 407      |
| Pendleton  | 0      | 0.0%     | 8      | 14.3%    | 9        | 16.1%        | 32     | 57.1%     | 7        | 12.5%       | 0     | 56       |
| Pleasants  | 1      | 1.4%     | 4      | 5.4%     | 14       | 18.9%        | 44     | 59.5%     | 11       | 14.9%       | 1     | 75       |
| Pocahontas | 2      | 2.8%     | 6      | 8.3%     | 18       | 25.0%        | 41     | 56.9%     | 5        | 6.9%        | 3     | 75<br>75 |
| Preston    | 5      | 1.5%     | 23     | 7.0%     | 69       | 20.9%        | 176    | 53.3%     | 57       | 17.3%       | 3     | 333      |
| Putnam     | 4      | 0.8%     | 27     | 5.3%     | 122      | 23.8%        | 268    | 52.2%     | 92       | 17.9%       | 2     | 515      |
| Raleigh    | 18     | 2.3%     | 49     | 6.2%     | 191      | 24.0%        | 343    | 43.1%     | 195      | 24.5%       | 3     | 799      |
| Randolph   | 4      | 1.6%     | 11     | 4.3%     | 64       | 24.8%        | 159    | 61.6%     | 20       | 7.8%        | 3     | 261      |
| Ritchie    | 2      | 2.1%     | 5      | 5.3%     | 17       | 17.9%        | 58     | 61.1%     | 13       | 13.7%       | 0     | 95       |
| Roane      | 4      | 3.0%     | 18     | 13.5%    | 48       | 36.1%        | 57     | 42.9%     | 6        | 4.5%        | 0     | 133      |
| Summers    | 3      | 3.1%     |        | 8.2%     | 34       | 34.7%        | 35     | 35.7%     | 18       | 18.4%       | 3     | 101      |
|            | 0      | 0.0%     | 8      |          | 34<br>35 |              | 86     |           | 18<br>14 |             | 0     | 101      |
| Taylor     |        |          | 11     | 7.5%     |          | 24.0%        |        | 58.9%     |          | 9.6%        |       |          |
| Tucker     | 2 2    | 3.6%     | 3      | 5.4%     | 16       | 28.6%        | 28     | 50.0%     | 7        | 12.5%       | 0     | 56       |
| Tyler      |        | 2.4%     | 9      | 10.6%    | 19       | 22.4%        | 51     | 60.0%     | 4        | 4.7%        | 0     | 85       |
| Upshur     | 6      | 2.4%     | 12     | 4.9%     | 66       | 26.9%        | 128    | 52.2%     | 33       | 13.5%       | 4     | 249      |
| Wayne      | 3      | 0.8%     | 11     | 2.9%     | 70       | 18.7%        | 226    | 60.3%     | 65       | 17.3%       | 0     | 375      |
| Webster    | 2      | 2.1%     | 14     | 14.9%    | 35       | 37.2%        | 36     | 38.3%     | 7        | 7.4%        | 1     | 95       |
| Wetzel     | 5      | 2.9%     | 7      | 4.1%     | 43       | 25.3%        | 111    | 65.3%     | 4        | 2.4%        | 3     | 173      |
| Wirt       | 1      | 1.9%     | 2      | 3.7%     | 11       | 20.4%        | 34     | 63.0%     | 6        | 11.1%       | 1     | 55       |
| Wood       | 14     | 1.5%     | 42     | 4.6%     | 185      | 20.4%        | 520    | 57.3%     | 146      | 16.1%       | 2     | 909      |
| Wyoming    | 6      | 3.3%     | 23     | 12.5%    | 58       | 31.5%        | 70     | 38.0%     | 27       | 14.7%       | 1     | 185      |
| Total      | 338    | 1.9%     | 1,233  | 6.8%     | 4,812    | 26.6%        | 9,483  | 52.5%     | 2,208    | 12.2%       | 169   | 18,243   |

West Virginia Bureau for Public Health

 $\label{thm:continuous} \textit{Health Statistics Center, Vital Statistics System, 2022}$ 

\*Percentages calculated excluding unknown.

## Pregnancy Risk Factors, Cesarean Sections, Delivery Complications, Congenital Anomalies and/or Abnormal Conditions of the Newborn Percent\* of Total Births by County of Residence West Virginia Resident Births, 2018 Table 62

|                    | Pregr        | nancy Risk Fac | tors       | Cesarear     | n Section    | 1 or More     |            |               |
|--------------------|--------------|----------------|------------|--------------|--------------|---------------|------------|---------------|
|                    |              | 1 or More      |            |              |              | Complications | 1 or More  | 1 or More     |
| County             | Tobacco      | Medical        | Maternal   |              |              | of Labor      | Congenital | Abnormal      |
| County             |              |                |            | Primary      | Repeat       |               | _          | Conditions of |
|                    | Use          | Risk           | Drug Use   | _            | ·            | and/or        | Anomalies  | the Newborn   |
|                    |              | Factors        |            |              |              | Delivery      |            |               |
| Barbour            | 31.2         | 45.2           | 8.9        | 18.5         | 15.9         | 29.9          | 2.6        | 18.5          |
| Berkeley           | 15.6         | 34.8           | 7.1        | 18.6         | 11.7         | 25.0          | 0.4        | 16.1          |
| Boone              | 34.7         | 59.8           | 21.1       | 17.1         | 17.1         | 33.2          | 2.5        | 16.6          |
| Braxton            | 31.9         | 46.2           | 8.4        | 22.7         | 22.7         | 42.0          | 3.4        | 18.5          |
| Brooke             | 22.9         | 33.5           | 2.1        | 31.4         | 12.8         | 51.1          | 1.1        | 13.3          |
| Cabell             | 21.6         | 43.0           | 6.9        | 19.7         | 14.6         | 40.8          | 0.8        | 16.7          |
| Calhoun            | 34.0         | 47.2           | 11.3       | 20.8         | 18.9         | 28.3          | 1.9        | 13.2          |
| Clay               | 34.4         | 44.7           | 14.9       | 11.7         | 12.8         | 36.2          | 3.2        | 12.8          |
| Doddridge          | 26.6         | 50.0           | 10.9       | 23.4         | 15.6         | 29.7          | 4.7        | 23.4          |
| Fayette            | 27.4         | 59.7           | 13.4       | 19.1         | 12.2         | 46.1          | 7.2        | 14.8          |
| Gilmer             | 18.5         | 46.2           | 6.2        | 21.5         | 23.1         | 32.3          | 1.6        | 9.2           |
| Grant              | 21.7         | 32.2           | 1.7        | 20.0         | 18.3         | 29.6          | 0.9        | 8.7           |
| Greenbrier         | 28.2         | 30.8           | 7.5        | 16.6         | 8.8          | 16.9          | 3.9        | 10.7          |
| Hampshire          | 24.8         | 33.9           | 0.9        | 14.8         | 12.6         | 20.0          | 0.4        | 10.4          |
| Hancock            | 27.0         | 35.9           | 5.2        | 21.0         | 16.1         | 53.6          | 2.8        | 15.7          |
| Hardy              | 25.4         | 41.4           | 1.2        | 26.6         | 17.2         | 23.7          | 1.8        | 8.9           |
| Harrison           | 25.0         | 47.0           | 9.0        | 16.0         | 15.1         | 25.2          | 1.1        | 20.5          |
| Jackson            | 26.7         | 53.1           | 11.9       | 23.5         | 20.3         | 31.8          | 1.9        | 15.8          |
| Jefferson          | 15.8         | 40.2           | 6.8        | 17.4         | 14.6         | 29.5          | 0.4        | 13.9          |
| Kanawha            | 24.7         | 59.3           | 21.4       | 20.7         | 19.3         | 36.3          | 2.5        | 14.7          |
| Lewis              | 30.7         | 46.6           | 11.9       | 21.6         | 9.7          | 36.4          | 1.7        | 15.9          |
| Lincoln            | 25.4         | 48.0           | 6.7        | 22.7         | 21.8         | 35.1          | 1.8        | 19.1          |
| Logan              | 35.8         | 43.0           | 8.1        | 28.6         | 11.9         | 37.2          | 1.8        | 9.2           |
| McDowell           | 37.8         | 32.2           | 3.3        | 20.6         | 9.4          | 39.4          | 1.1        | 11.7          |
| Marion             | 25.2         | 45.6           | 10.5       | 15.5         | 11.3         | 30.7          | 1.2        | 17.9          |
| Marshall           | 25.4         | 20.4           | 4.6        | 29.6         | 9.6          | 42.9          | 0.4        | 20.4          |
| Mason              | 28.3         | 48.7           | 6.7        | 16.0         | 13.0         | 45.4          | 1.5        | 14.9          |
| Mercer             | 23.3         | 34.9           | 5.6        | 19.7         | 13.5         | 43.0          | 2.1        | 15.1          |
| Mineral            | 20.3         | 29.1<br>41.0   | 0.4<br>4.7 | 19.1         | 10.4         | 27.5          | 0.4<br>2.2 | 8.0           |
| Mingo              | 32.1<br>12.8 | 36.7           | 4.7        | 23.7<br>17.4 | 18.7<br>10.8 | 30.9<br>41.6  | 0.7        | 12.2<br>14.1  |
| Monongalia         | 22.2         | 23.8           | 3.2        |              | 4.0          | 22.2          | 1.6        | 5.6           |
| Monroe             | 17.3         | 32.3           | 6.3        | 13.5<br>17.3 | 4.0<br>9.4   | 26.8          | 0.0        | 16.5          |
| Morgan<br>Nicholas | 33.5         | 57.6           | 11.7       | 14.3         | 20.3         | 37.7          | 6.5        | 14.7          |
| Ohio               | 22.1         | 25.8           | 5.7        | 29.0         | 8.4          | 40.8          | 1.0        | 16.2          |
| Pendleton          | 10.7         | 46.4           | 7.1        | 16.1         | 19.6         | 26.8          | 1.8        | 14.3          |
| Pleasants          | 17.3         | 32.0           | 5.3        | 28.0         | 14.7         | 28.0          | 0.0        | 8.0           |
| Pocahontas         | 20.0         | 30.7           | 5.3<br>4.0 | 18.7         | 14.7         | 29.3          | 1.4        | 2.7           |
| Preston            | 25.5         | 46.8           | 8.4        | 15.3         | 15.0         | 39.0          | 1.2        | 19.2          |
| Putnam             | 15.7         | 51.7           | 6.6        | 17.9         | 16.1         | 33.2          | 1.7        | 10.7          |
| Raleigh            | 27.6         | 59.7           | 13.3       | 17.9         | 13.6         | 48.3          | 6.9        | 16.5          |
| Randolph           | 31.2         | 47.9           | 12.3       | 18.4         | 14.2         | 46.0          | 2.0        | 14.9          |
| Ritchie            | 23.2         | 46.3           | 7.4        | 21.1         | 17.9         | 21.1          | 1.1        | 13.7          |
| Roane              | 32.3         | 47.4           | 15.0       | 18.8         | 18.0         | 33.8          | 1.5        | 10.5          |
| Summers            | 24.8         | 34.7           | 7.9        | 11.9         | 9.9          | 42.6          | 3.0        | 17.8          |
| Taylor             | 24.7         | 45.2           | 4.8        | 19.2         | 10.3         | 36.3          | 0.7        | 22.6          |
| Tucker             | 16.1         | 44.6           | 7.1        | 17.9         | 12.5         | 42.9          | 0.0        | 12.5          |
| Tyler              | 24.7         | 31.8           | 11.8       | 23.5         | 12.9         | 34.1          | 2.4        | 18.8          |
| Upshur             | 25.8         | 42.6           | 10.0       | 14.1         | 16.1         | 42.6          | 2.1        | 20.5          |
| Wayne              | 24.5         | 44.8           | 4.8        | 15.5         | 17.1         | 34.7          | 0.5        | 18.1          |
| Webster            | 32.6         | 48.4           | 8.4        | 17.9         | 23.2         | 36.8          | 4.2        | 17.9          |
| Wetzel             | 28.9         | 34.7           | 9.2        | 16.8         | 8.7          | 33.5          | 0.0        | 19.7          |
| Wirt               | 38.2         | 41.8           | 20.0       | 14.5         | 21.8         | 27.3          | 0.0        | 27.3          |
| Wood               | 23.3         | 45.3           | 12.5       | 20.0         | 21.0         | 29.5          | 0.8        | 19.5          |
| Wyoming            | 33.2         | 57.8           | 7.6        | 27.0         | 16.2         | 50.3          | 3.8        | 16.8          |
| Total              | 23.8         | 44.1           | 9.3        | 19.4         | 14.7         | 35.4          | 1.9        | 15.5          |

West Virginia Bureau for Public Health

Health Statistics Center, Vital Statistics System, 2022

\*Percentages calculated excluding unknown.

#### Number of Deaths by Race and County of Residence West Virginia, 2018 Table 63

| County   Caucasian   Caucasian   African   African   American   American   American   Caucasian   American   American   Caucasian   Cauc  |          |           |          |          |            |        |       | 1     |
|---|----------|-----------|----------|----------|------------|--------|-------|-------|
| County   C  |          |           |          | Native   | Δsian      |        |       |       |
| County   Caucasian   African   American   American   American   Aleutian   Islander   Races   |          |           | Black or | American |            | Two or | All   |       |
| Barbour   199   | County   | White or  | African  |          | Hawaiian   | More   | Other | Total |
| Sarbour   199   | County   | Caucasian |          |          | or Pacific |        |       | Total |
| Barbour 199 0 0 0 0 0 199 Berkelev 1,013 74 0 5 10 0 0 1,102 Brakton 195 2 0 0 0 1 0 0 326 Brakton 195 2 0 0 0 1 0 0 326 Brakton 195 2 0 0 0 1 0 0 326 Brakton 195 2 0 0 0 1 0 0 326 Cabell 1,273 52 1 6 5 1 1,338 Cabell 1,273 52 1 6 5 1 1,338 Clay 136 0 0 0 0 0 0 0 0 109 Clay 136 0 0 0 0 0 0 0 0 109 Clay 136 0 0 0 0 0 0 0 0 136 Clay 136 0 0 0 0 0 0 0 0 136 Clay 136 0 0 0 0 0 0 0 0 0 0 0 0 0 0 0 0 0 0 0   |          |           | American | Aleutian | Islandor   | Races  | Races |       |
| Barbour   |          |           |          | Islander | isianuei   |        |       |       |
| Berkeley         1,013         74         0         5         10         0         1,102           Braxton         195         2         0         0         1         0         198           Brooke         301         4         0         0         2         0         307           Cableul         1,273         52         1         6         5         1         1,338           Calmoun         1109         0         0         0         0         0         0         109           Clay         136         0         0         0         0         0         0         109         136         0         0         0         0         0         0         136         0         136         0         0         0         0         0         144         0         1         0         0         0         144         1         0  | Barbour  | 199       | 0        |          | 0          | 0      | 0     | 199   |
| Braxton 195 2 0 0 0 1 0 198 Brooke 301 4 0 0 0 2 0 0 307 Cabell 1,273 52 1 6 5 5 1 1,338 Cabell 1,273 52 1 6 6 5 1 1,338 Cabell 1,273 52 1 6 6 5 1 1,338 Cabell 1,273 52 1 6 6 5 1 1,338 Cabell 1,273 52 1 6 6 5 1 1,338 Cabell 1,273 52 1 1 6 5 5 1 1,338 Cabell 1,273 52 1 1 6 5 5 1 1,338 Cabell 1,273 52 1 1 6 5 5 1 1,338 Cabell 1,273 52 1 1 6 6 5 1 1 1,338 Cabell 1,273 52 1 1 6 6 5 1 1 1,338 Cabell 1,273 52 1 1 6 6 5 1 1 1,338 Cabell 1,273 52 1 1 6 6 5 1 1 1,338 Cabell 1,273 52 1 1 6 6 5 1 1 1,338 Cabell 1,273 52 1 1 6 6 5 1 1 1 0 0 1 1 0 1 0 626 Cabell 1,273 6 0 0 0 0 0 0 0 0 0 0 0 0 0 0 0 0 0 0   |          | 1,013     |          |          |            | 10     |       | 1,102 |
| Brooke  | Boone    | 323       | 3        | 0        | 0          | 0      | 0     | 326   |
| Cabell         1,273         52         1         6         5         1         1,338           Calhoun         109         0         0         0         0         0         0         109           Clay         136         0         0         0         0         0         0         0         136           Doddridge         77         0         0         0         0         0         0         77           Fayette         585         38         1         1         1         0         626           Gilmer         92         0         0         0         0         0         92           Grant         144         2         0         0         0         0         146         5           Greenbrier         487         15         0         1         0         0         146         6         0         0         146         143         0         1         0         0         144         143         1         0         0         0         0         144         347         6         0         0         0         0         0         343         3  | Braxton  | 195       | 2        | 0        | 0          | 1      | 0     | 198   |
| Calhoun   | Brooke   | 301       |          |          |            |        |       |       |
| Clay         136         0         0         0         0         0         136           Doddridge         77         0         0         0         0         0         0         77           Favette         585         38         1         1         1         0         626           Gilmer         92         0         0         0         0         0         92           Grant         144         2         0         0         0         0         146           Greenbrier         487         15         0         1         0         0         246           Hampshire         244         1         0         1         0         0         246           Harrison         851         15         1         0         1         0         443           Harrison         851         15         1         0         0         0         0         384           Jackson         383         0         1         0         0         0         0         0         384           Jefferson         445         49         0         3         3         3   |          |           |          |          |            |        |       |       |
| Doddridge         77         0         0         0         0         77           Favette         585         38         1         1         1         0         626           Gilmer         92         0         0         0         0         0         92           Grant         144         2         0         0         0         0         146           Greenbrier         487         15         0         1         0         0         246           Hancock         487         6         0         0         0         0         246           Hardock         487         6         0         0         0         0         443           Hardy         164         5         0         0         1         0         770           Harrison         851         15         1         0         1         0         770           Harrison         383         0         1         0         0         0         384           Jefferson         485         49         0         3         3         0         500           Kanawha         2,506 <td< td=""><td></td><td></td><td></td><td></td><td></td><td></td><td></td><td></td></td<>   |          |           |          |          |            |        |       |       |
| Favette   | 1 -      |           |          |          |            | -      |       |       |
| Gilmer  |          |           |          |          |            | -      |       |       |
| Grant Greenbrier  |          |           |          |          |            |        |       |       |
| Greenbrier  |          |           |          |          |            |        |       |       |
| Hampshire Hampshire Hancock Hancock Hardy |          |           |          |          |            |        |       |       |
| Hancock Hardy 164 5 0 0 0 1 1 0 170 Harrison 851 15 1 0 0 1 1 0 868 Jackson 383 0 1 1 0 0 0 0 0 0 384 Jackson 383 0 0 1 0 0 0 0 0 0 0 0 384 Jackson 383 0 0 1 0 0 0 0 0 0 0 0 0 0 0 0 0 0 0 0   |          |           |          |          |            | -      |       |       |
| Hardy   |          |           |          |          |            |        |       |       |
| Harrison  |          |           |          |          |            | -      |       |       |
| Jackson         383         0         1         0         0         384           Jefferson         445         49         0         3         3         0         500           Kanawha         2,506         160         1         5         5         1         2,678           Lewis         251         0         0         0         0         0         0         251           Lincoln         311         0         0         0         0         0         311         0         0         0         0         355         5         1         2,678         1         1         0         0         0         0         251         1         0         0         0         0         251         1         0         0         0         0         255         5         1         0         0         0         555         5         5         1         0         1         0         374         4         0         1         0         1         0         374         4         0         2         0         0         0         1         0         349         4         0         1  |          |           |          |          |            |        |       |       |
| Jefferson   |          |           |          |          |            |        |       |       |
| Kanawha   2,506   160   1   5   5   1   2,678   Lewis   251   0   0   0   0   0   0   0   251   Lincoln   311   0   0   0   0   0   0   0   311   Logan   546   7   0   0   0   2   0   555   MCDowell   333   38   0   0   1   1   0   0   372   Marion   711   30   1   1   1   0   0   743   Marshall   395   1   0   1   1   0   398   Mason   369   3   0   1   1   0   1   892   Mineral   328   10   1   0   1   0   340   Mingo   340   5   0   1   0   0   346   Monongalia   699   20   1   6   4   2   732   Morrore   192   2   0   0   0   0   314   Morrore   192   2   0   0   0   0   314   Morrore   192   2   0   0   0   0   317   Morrore   192   2   0   0   0   0   317   Morrore   192   2   0   0   0   0   0   317   Morrore   193   314   1   0   0   2   0   0   0   317   Morrore   194   Morrore   195   2   0   0   0   0   0   317   Morrore   195   2   0   0   0   0   0   317   Morrore   195   2   0   0   0   0   0   317   Morrore   195   2   0   0   0   0   0   0   317   Morrore   195   2   0   0   0   0   0   0   0   317   Morrore   195   2   0   0   0   0   0   0   0   0   317   Morrore   195   2   0   0   0   0   0   0   0   0   0   |          |           |          |          |            |        |       |       |
| Lewis         251         0         0         0         0         0         251           Lincoln         311         0         0         0         0         0         331           Logan         546         7         0         0         2         0         555           McDowell         333         38         0         0         1         0         372           Marion         711         30         1         1         0         0         743           Marshall         395         1         0         1         1         0         398           Mason         369         3         0         1         1         0         374           Mercer         848         42         0         1         0         1         892           Mineral         328         10         1         0         1         0         340           Mingo         340         5         0         1         0         0         346           Monroan         192         2         0         0         0         0         194           Morgan         205  |          |           |          |          |            |        |       |       |
| Lincoln   311   |          |           |          |          |            |        |       |       |
| Logan         546         7         0         0         2         0         555           McDowell         333         38         0         0         1         0         372           Marion         711         30         1         1         0         743           Marshall         395         1         0         1         1         0         374           Mason         369         3         0         1         1         0         374           Mercer         848         42         0         1         0         1         892           Mineral         328         10         1         0         1         0         340           Minego         340         5         0         1         0         0         346           Monongalia         699         20         1         6         4         2         732           Monroe         192         2         0         0         0         0         194           Morgan         225         4         0         2         0         0         317           Ohio         192         2   |          |           |          |          |            |        |       |       |
| McDowell         333         38         0         0         1         0         372           Marion         711         30         1         1         0         0         743           Marshall         395         1         0         1         1         0         398           Mason         369         3         0         1         1         0         374           Mercer         848         42         0         1         0         1         892           Mineral         328         10         1         0         1         0         340           Mingo         340         5         0         1         0         0         346           Mingo         340         5         0         1         0         0         346           Monga         340         5         0         1         0         0         346           Monogalia         699         20         1         6         4         2         732           Monran         225         4         0         2         0         0         231           Morgan         225  |          |           |          |          |            |        |       |       |
| Marshall         395         1         0         1         1         0         398           Mason         369         3         0         1         1         0         374           Mercer         848         42         0         1         0         1         892           Mineral         328         10         1         0         1         0         340           Mingo         340         5         0         1         0         0         340           Mingo         340         5         0         0         0         0         0         231           Michola         25  |          | 333       | 38       | 0        | 0          | 1      | 0     | 372   |
| Mason         369         3         0         1         1         0         374           Mercer         848         42         0         1         0         1         892           Mineral         328         10         1         0         1         0         340           Mingo         340         5         0         1         0         0         346           Monoral         699         20         1         6         4         2         732           Monroe         192         2         0         0         0         0         194           Morgan         225         4         0         2         0         0         194           Morgan         225         4         0         2         0         0         317           Morgan         225         4         0         2         0         0         317           Morgan         225         4         0         2         0         0         3317           Ohio         552         17         0         0         0         0         3317           Ohio         98         <  | Marion   | 711       | 30       | 1        | 1          | 0      | 0     | 743   |
| Mercer         848         42         0         1         0         1         892           Mineral         328         10         1         0         1         0         340           Mingo         340         5         0         1         0         0         346           Monongalia         699         20         1         6         4         2         732           Monroe         192         2         0         0         0         0         194           Morgan         225         4         0         2         0         0         231           Nicholas         314         1         0         2         0         0         317           Ohio         552         17         0         0         2         0         571           Pendleton         98         0         0         0         0         0         98           Pleasants         97         0         0         0         0         0         97           Pocahontas         107         0         0         0         0         0         97           Putamam         599 </td <td>Marshall</td> <td></td> <td></td> <td></td> <td></td> <td>1</td> <td></td> <td></td>   | Marshall |           |          |          |            | 1      |       |       |
| Mineral         328         10         1         0         1         0         340           Mingo         340         5         0         1         0         0         346           Monnogalia         699         20         1         6         4         2         732           Monroe         192         2         0         0         0         0         194           Morgan         225         4         0         2         0         0         231           Nicholas         314         1         0         2         0         0         317           Ohio         552         17         0         0         2         0         571           Pendleton         98         0         0         0         0         0         98           Pleasants         97         0         0         0         0         0         97           Pendleton         98         0         0         0         0         0         97           Pecabants         97         0         0         0         0         0         98           Pleasants         97 <td></td> <td></td> <td></td> <td></td> <td></td> <td></td> <td></td> <td></td>  |          |           |          |          |            |        |       |       |
| Mingo         340         5         0         1         0         0         346           Mononaglia         699         20         1         6         4         2         732           Monroe         192         2         0         0         0         0         194           Morgan         225         4         0         2         0         0         194           Morgan         225         4         0         2         0         0         231           Nicholas         314         1         0         2         0         0         317           Ohio         552         17         0         0         2         0         571           Pendleton         98         0         0         0         0         0         98           Pleasants         97         0         0         0         0         0         97           Pocahortas         107         0         0         0         0         0         97           Pocahortas         107         0         0         0         0         0         107           Preston         383<   |          |           |          | -        |            | -      |       |       |
| Monongalia         699         20         1         6         4         2         732           Monroe         192         2         0         0         0         0         194           Morgan         225         4         0         2         0         0         231           Nicholas         314         1         0         2         0         0         317           Ohio         552         17         0         0         2         0         571           Pendleton         98         0         0         0         0         0         97           Pleasants         97         0         0         0         0         0         97           Pocahontas         107         0         0         0         0         0         97           Pocahontas         107         0         0         0         0         0         107           Preston         383         4         0         0         0         0         387           Putnam         599         2         0         2         0         0         0         387           Putnam </td <td></td> <td></td> <td></td> <td></td> <td></td> <td></td> <td></td> <td></td>  |          |           |          |          |            |        |       |       |
| Monroe         192         2         0         0         0         0         194           Morgan         225         4         0         2         0         0         231           Nicholas         314         1         0         2         0         0         317           Ohio         552         17         0         0         2         0         571           Pendleton         98         0         0         0         0         0         98           Pleasants         97         0         0         0         0         0         98           Putnam         599         2         0         0         0         0         0         383           Putnam  |          |           |          |          |            |        |       |       |
| Morgan         225         4         0         2         0         0         231           Nicholas         314         1         0         2         0         0         317           Ohio         552         17         0         0         2         0         571           Pendleton         98         0         0         0         0         0         98           Pleasants         97         0         0         0         0         0         97           Pocahontas         107         0         0         0         0         0         97           Pocahontas         107         0         0         0         0         0         107           Preston         383         4         0         0         0         0         387           Putnam         599         2         0         2         0         0         0         387           Putnam         599         2         0         2         0         0         0         0         0         0         0         0         0         0         0         0         0         0         0 <td></td> <td></td> <td></td> <td></td> <td></td> <td></td> <td></td> <td></td>  |          |           |          |          |            |        |       |       |
| Nicholas         314         1         0         2         0         0         317           Ohio         552         17         0         0         2         0         571           Pendleton         98         0         0         0         0         0         98           Pleasants         97         0         0         0         0         0         98           Pleasants         97         0         0         0         0         0         98           Pleasants         97         0         0         0         0         0         99           Pocahontas         107         0         0         0         0         0         99           Pocahontas         107         0         0         0         0         0         99           Preston         383         4         0         0         0         0         0         387           Putham         599         2         0         2         0         0         0         0         0           Randolph         350         2         0         1         0         0         353     <  |          |           |          |          |            | -      |       |       |
| Ohio         552         17         0         0         2         0         571           Pendleton         98         0         0         0         0         0         98           Pleasants         97         0         0         0         0         0         97           Pocahontas         107         0         0         0         0         0         97           Pocahontas         107         0         0         0         0         0         0         107           Preston         383         4         0         0         0         0         0         387           Putnam         599         2         0         2         0         0         0         603           Raleigh         1,017         73         0         7         2         0         1,099           Randolph         350         2         0         1         0         0         353           Ritchie         133         0         0         0         0         133         0         0         0         133           Roane         235         0         0         0   | 1        |           |          |          |            |        |       |       |
| Pendleton         98         0         0         0         0         0         98           Pleasants         97         0         0         0         0         0         97           Pocahontas         107         0         0         0         0         0         97           Preston         383         4         0         0         0         0         387           Putnam         599         2         0         2         0         0         603           Raleigh         1,017         73         0         7         2         0         1,099           Randolph         350         2         0         1         0         0         353           Ritchie         133         0         0         0         0         0         133           Roane         235         0         0         0         0         1         0         236           Summers         178         5         0         0         0         0         183           Taylor         206         2         0         0         0         0         208           Tucker <td></td> <td></td> <td></td> <td></td> <td></td> <td>-</td> <td></td> <td></td>   |          |           |          |          |            | -      |       |       |
| Pleasants         97         0         0         0         0         0         97           Pocahontas         107         0         0         0         0         0         107           Preston         383         4         0         0         0         0         387           Putnam         599         2         0         2         0         0         0         387           Raleigh         1,017         73         0         7         2         0         1,099           Randolph         350         2         0         1         0         0         353           Ritchie         133         0         0         0         0         0         353           Ritchie         133         0         0         0         0         0         133           Roane         235         0         0         0         0         0         133           Roane         235         0         0         0         0         183           Taylor         206         2         0         0         0         0         208           Tyler         115 <td></td> <td></td> <td></td> <td></td> <td></td> <td></td> <td></td> <td></td>  |          |           |          |          |            |        |       |       |
| Pocahontas         107         0         0         0         0         0         0         107           Preston         383         4         0         0         0         0         387           Putnam         599         2         0         2         0         0         0         603           Raleigh         1,017         73         0         7         2         0         1,099           Randolph         350         2         0         1         0         0         353           Ritchie         133         0         0         0         0         0         0         133           Roane         235         0         0         0         0         1         0         236           Summers         178         5         0         0         0         0         183           Taylor         206         2         0         0         0         0         208           Tucker         98         0         0         0         0         0         208           Tyler         115         1         1         0         0         0  |          |           |          |          | -          | -      |       |       |
| Preston         383         4         0         0         0         0         387           Putnam         599         2         0         2         0         0         603           Raleigh         1,017         73         0         7         2         0         1,099           Randolph         350         2         0         1         0         0         353           Ritchie         133         0         0         0         0         0         0         133           Roane         235         0         0         0         0         1         0         236           Summers         178         5         0         0         0         0         183           Taylor         206         2         0         0         0         0         208           Tucker         98         0         0         0         0         0         98           Tucker         98         0         0         0         0         0         117           Upshur         254         0         0         0         0         0         254 <t< td=""><td></td><td></td><td></td><td></td><td></td><td>-</td><td></td><td></td></t<>  |          |           |          |          |            | -      |       |       |
| Putnam         599         2         0         2         0         0         603           Raleigh         1,017         73         0         7         2         0         1,099           Randolph         350         2         0         1         0         0         353           Ritchie         133         0         0         0         0         0         133           Roane         235         0         0         0         0         1         0         236           Summers         178         5         0         0         0         0         183           Taylor         206         2         0         0         0         0         208           Tucker         98         0         0         0         0         0         98           Tyler         115         1         1         0         0         0         117           Upshur         254         0         0         0         0         0         254           Wayne         532         2         0         0         0         0         254           Webster   |          |           |          |          |            |        |       |       |
| Raleigh         1,017         73         0         7         2         0         1,099           Randolph         350         2         0         1         0         0         353           Ritchie         133         0         0         0         0         0         133           Roane         235         0         0         0         1         0         236           Summers         178         5         0         0         0         0         0         236           Summers         178         5         0         0         0         0         0         236           Summers         178         5         0         0         0         0         0         236           Summers         206         2         0         0         0         0         208         0         0         0         0         208         0         0         0         0         208         0         0         0         0         98         0         0         0         0         0         117         0         0         0         0         117         0         0  |          |           |          |          |            |        |       |       |
| Ritchie         133         0         0         0         0         0         133           Roane         235         0         0         0         1         0         236           Summers         178         5         0         0         0         0         183           Taylor         206         2         0         0         0         0         208           Tucker         98         0         0         0         0         0         208           Tyler         115         1         1         0         0         0         98           Tyler         115         1         1         0         0         0         117           Upshur         254         0         0         0         0         0         117           Upshur         254         0         0         0         0         0         254           Wayne         532         2         0         0         0         0         534           Webster         126         0         0         0         0         0         235           Wirt         63         0 <td></td> <td></td> <td></td> <td></td> <td></td> <td></td> <td></td> <td></td>   |          |           |          |          |            |        |       |       |
| Roane         235         0         0         0         1         0         236           Summers         178         5         0         0         0         0         183           Taylor         206         2         0         0         0         0         208           Tucker         98         0         0         0         0         0         98           Tyler         115         1         1         0         0         0         117           Upshur         254         0         0         0         0         0         254           Wayne         532         2         0         0         0         0         534           Webster         126         0         0         0         0         0         126           Wetzel         235         0         0         0         0         0         235           Wood         1,126         9         0         2         1         0         1,138           Wyoming         315         2         0         0         0         0         0  |          |           |          |          |            |        |       |       |
| Summers         178         5         0         0         0         0         183           Taylor         206         2         0         0         0         0         208           Tucker         98         0         0         0         0         0         98           Tyler         115         1         1         0         0         0         117           Upshur         254         0         0         0         0         0         254           Wayne         532         2         0         0         0         0         534           Webster         126         0         0         0         0         0         126           Wetzel         235         0         0         0         0         0         235           Wirt         63         0         0         1         0         0         64           Wood         1,126         9         0         2         1         0         1,138           Wyoming         315         2         0         0         0         0         0   |          |           |          |          |            |        |       |       |
| Taylor         206         2         0         0         0         0         208           Tucker         98         0         0         0         0         0         98           Tyler         115         1         1         0         0         0         117           Upshur         254         0         0         0         0         0         254           Wayne         532         2         0         0         0         0         534           Webster         126         0         0         0         0         0         126           Wetzel         235         0         0         0         0         0         235           Wirt         63         0         0         1         0         0         64           Wood         1,126         9         0         2         1         0         1,138           Wyoming         315         2         0         0         0         0         317   |          |           |          |          |            |        |       |       |
| Tucker         98         0         0         0         0         0         98           Tyler         115         1         1         0         0         0         117           Upshur         254         0         0         0         0         0         254           Wayne         532         2         0         0         0         0         534           Webster         126         0         0         0         0         0         126           Wetzel         235         0         0         0         0         0         235           Wirt         63         0         0         1         0         0         64           Wood         1,126         9         0         2         1         0         1,138           Wyoming         315         2         0         0         0         0         317  |          | -         |          |          | -          | -      |       |       |
| Tyler         115         1         1         0         0         0         117           Upshur         254         0         0         0         0         0         254           Wayne         532         2         0         0         0         0         534           Webster         126         0         0         0         0         0         126           Wetzel         235         0         0         0         0         0         235           Wirt         63         0         0         1         0         0         64           Wood         1,126         9         0         2         1         0         1,138           Wyoming         315         2         0         0         0         0         317   |          |           |          | _        | -          | -      | -     |       |
| Upshur         254         0         0         0         0         0         254           Wayne         532         2         0         0         0         0         534           Webster         126         0         0         0         0         0         126           Wetzel         235         0         0         0         0         0         235           Wirt         63         0         0         1         0         0         64           Wood         1,126         9         0         2         1         0         1,138           Wyoming         315         2         0         0         0         0         317   |          |           |          |          |            |        |       |       |
| Wayne         532         2         0         0         0         0         534           Webster         126         0         0         0         0         0         126           Wetzel         235         0         0         0         0         0         235           Wirt         63         0         0         1         0         0         64           Wood         1,126         9         0         2         1         0         1,138           Wyoming         315         2         0         0         0         0         317  |          |           |          |          |            |        |       |       |
| Webster         126         0         0         0         0         0         126           Wetzel         235         0         0         0         0         0         235           Wirt         63         0         0         1         0         0         64           Wood         1,126         9         0         2         1         0         1,138           Wyoming         315         2         0         0         0         0         317  |          |           |          |          | -          | -      |       |       |
| Wetzel     235     0     0     0     0     0     235       Wirt     63     0     0     1     0     0     64       Wood     1,126     9     0     2     1     0     1,138       Wyoming     315     2     0     0     0     0     317  |          |           |          |          |            |        |       |       |
| Wirt     63     0     0     1     0     0     64       Wood     1,126     9     0     2     1     0     1,138       Wyoming     315     2     0     0     0     0     317   |          |           |          |          |            |        |       |       |
| Wood         1,126         9         0         2         1         0         1,138           Wyoming         315         2         0         0         0         0         317  |          |           |          |          |            |        |       |       |
| Wyoming 315 2 0 0 0 0 317   |          |           |          |          |            |        |       |       |
|   |          |           |          |          |            |        |       |       |
|   |          |           |          |          |            |        |       |       |

#### Number of Male Deaths by Race and County of Residence West Virginia, 2018 Table 64

|                   |            |          | N1 11    |            |        |        | 1          |
|-------------------|------------|----------|----------|------------|--------|--------|------------|
|                   |            |          | Native   | Asian,     |        |        |            |
|                   | White or   | Black or | American | Hawaiian   | Two or | All    |            |
| County            |            | African  | or       |            | More   | Other  | Total      |
|                   | Caucasian  |          |          | or Pacific |        |        | . Otal     |
|                   |            | American | Aleutian | Islander   | Races  | Races  |            |
|                   |            |          | Islander | isiariaci  |        |        |            |
| Barbour           | 111        | 0        | 0        | 0          | 0      | 0      | 111        |
| Berkeley          | 522        | 48       | 0        | 2          | 4      | 0      | 576        |
| Boone             | 173        | 2        | 0        | 0          | 0      | 0      | 175        |
| Braxton           | 114        | 2        | 0        | 0          | 1      | 0      | 117        |
| Brooke            | 142        | 1        | 0        | 0          | 1      | 0      | 144        |
| Cabell<br>Calhoun | 672<br>54  | 29<br>0  | 1<br>0   | 5<br>0     | 2<br>0 | 0<br>0 | 709<br>54  |
| Clay              | 70         | 0        | 0        | 0          | 0      | 0      | 70         |
| Doddridge         | 35         | 0        | 0        | 0          | 0      | 0      | 35         |
| Fayette           | 302        | 19       | 1        | 1          | 0      | 0      | 323        |
| Gilmer            | 48         | 0        | 0        | 0          | 0      | 0      | 48         |
| Grant             | 71         | 1        | Ö        | ő          | ő      | ő      | 72         |
| Greenbrier        | 250        | 9        | 0        | Ö          | 0      | 0      | 259        |
| Hampshire         | 139        | 1        | Ö        | ő          | Ö      | Ö      | 140        |
| Hancock           | 227        | 2        | Ö        | Ö          | Ö      | Ö      | 229        |
| Hardy             | 79         | 3        | 0        | 0          | 1      | 0      | 83         |
| Harrison          | 423        | 13       | 1        | 0          | 1      | 0      | 438        |
| Jackson           | 196        | 0        | 0        | 0          | 0      | 0      | 196        |
| Jefferson         | 231        | 31       | 0        | 1          | 0      | 0      | 263        |
| Kanawha           | 1,221      | 94       | 0        | 2          | 2      | 1      | 1,320      |
| Lewis             | 122        | 0        | 0        | 0          | 0      | 0      | 122        |
| Lincoln           | 176        | 0        | 0        | 0          | 0      | 0      | 176        |
| Logan             | 286        | 5        | 0        | 0          | 1      | 0      | 292        |
| McDowell          | 189        | 19       | 0        | 0          | 1      | 0      | 209        |
| Marion            | 343        | 12       | 0        | 0          | 0      | 0      | 355        |
| Marshall          | 215        | 1        | 0        | 0          | 1      | 0      | 217        |
| Mason<br>Mercer   | 204<br>441 | 3<br>21  | 0<br>0   | 1<br>0     | 1<br>0 | 0<br>1 | 209        |
| Mineral           | 180        | 4        | 0        | 0          | 1      | 0      | 463<br>185 |
| Mingo             | 192        | 2        | 0        | 1          | 0      | 0      | 195        |
| Monongalia        | 339        | 12       | 0        | 2          | 1      | 1      | 355        |
| Monroe            | 92         | 1        | 0        | 0          | 0      | 0      | 93         |
| Morgan            | 113        | 2        | Ö        | 2          | Ö      | Ö      | 117        |
| Nicholas          | 168        | 1        | Ö        | 1          | Ö      | Ö      | 170        |
| Ohio              | 275        | 9        | 0        | 0          | 0      | 0      | 284        |
| Pendleton         | 54         | 0        | 0        | 0          | 0      | 0      | 54         |
| Pleasants         | 47         | 0        | 0        | 0          | 0      | 0      | 47         |
| Pocahontas        | 53         | 0        | 0        | 0          | 0      | 0      | 53         |
| Preston           | 197        | 3        | 0        | 0          | 0      | 0      | 200        |
| Putnam            | 304        | 2        | 0        | 1          | 0      | 0      | 307        |
| Raleigh           | 530        | 37       | 0        | 6          | 0      | 0      | 573        |
| Randolph          | 170        | 1        | 0        | 0          | 0      | 0      | 171        |
| Ritchie           | 76<br>122  | 0        | 0        | 0          | 0      | 0      | 76         |
| Roane<br>Summers  | 122<br>95  | 0<br>4   | 0<br>0   | 0          | 1<br>0 | 0<br>0 | 123<br>99  |
| Taylor            | 95<br>101  | 0        | 0        | 0          | 0      | 0      | 101        |
| Tucker            | 50         | 0        | 0        | 0          | 0      | 0      | 50         |
| Tyler             | 70         | 0        | 1        | 0          | 0      | 0      | 71         |
| Upshur            | 138        | 0        | 0        | Ö          | 0      | 0      | 138        |
| Wayne             | 311        | 1        | Ö        | ő          | Ö      | ő      | 312        |
| Webster           | 68         | Ō        | Ö        | ő          | Ö      | Ö      | 68         |
| Wetzel            | 112        | 0        | 0        | 0          | 0      | 0      | 112        |
| Wirt              | 33         | 0        | 0        | 0          | 0      | 0      | 33         |
| Wood              | 573        | 6        | 0        | 1          | 1      | 0      | 581        |
| Wyoming           | 152        | 0        | 0        | 0          | 0      | 0      | 152        |
| Total             | 11,671     | 401      | 4        | 26         | 20     | 3      | 12,125     |

#### Number of Female Deaths by Race and County of Residence West Virginia, 2018 Table 65

| County   |          |           |          |          |            |        |       | 1     |
|--|----------|-----------|----------|----------|------------|--------|-------|-------|
| County   C |          |           |          | Native   | Asian      |        |       |       |
| County   Caucasian   African   American   Aleutian   Islander   Islander   Races   R |          | 14/l-14   | Black or | American |            | Two or | All   |       |
| Barbour   88   0   0   0   0   0   88  | County   | wnite or  | Δfrican  | or       | Hawaiian   | More   | Other | Total |
| Sarbour  | County   | Caucasian |          |          | or Pacific |        |       | Total |
| Barbour 88 0 0 0 0 0 88 8 Berkeley 491 26 0 3 3 6 0 526 Boone 150 1 1 0 0 0 0 0 0 151 Braxton 81 0 0 0 0 0 1 1 0 163 Cabell 601 23 0 1 3 1 0 0 0 0 55 Clay 66 0 0 0 0 0 0 0 55 Clay 66 0 0 0 0 0 0 0 0 55 Clay 66 0 0 0 0 0 0 0 0 0 55 Clay 66 0 0 0 0 0 0 0 0 0 0 0 0 0 0 0 0 0 0   |          |           | American | Aleutian | Islander   | Races  | Races |       |
| Barbour         88         0         0         0         0         0         88           Berkelev         491         26         0         3         6         0         526           Boone         150         1         0         0         0         0         0         151           Brooke         159         3         0         0         1         0         163           Cabell         661         0         0         0         0         0         0         66           Calhoun         55         0         0         0         0         0         66         0         0         0         0         66         0         0         0         0         66         0         0         0         0         66         0         0         0         0         66         0         0         0         0         0         42         28         19         0         0         0         0         1         0         0         0         42         28         1         0         0         0         74         4         0         0         0         0         74<   |          |           |          | Islander | isialiuei  |        |       |       |
| Berkeley         491         26         0         3         6         0         5526           Braxton         81         0         0         0         0         0         1515           Braxton         81         0         0         0         0         0         163           Cabell         601         23         0         1         3         1         629           Caly         66         0         0         0         0         0         55           Clay         66         0         0         0         0         0         0         66           Clay         66         0         0         0         0         0         42           Favette         283         19         0         0         1         0         303           Gilmer         4         0         0         0         1         0         303         4           Grant         73         1         0         0         0         1         0         0         74           Greenbrier         237         6         0         1         0         0         0  | Barbour  | 88        | 0        |          | 0          | 0      | 0     | 88    |
| Braxton  | Berkeley | 491       | 26       | 0        | 3          | 6      | 0     | 526   |
| Brooke         159         3         0         0         1         0         163           Cabluon         55         0         0         0         0         0         0         55           Clay         66         0         0         0         0         0         0         55           Doddridge         42         0         0         0         0         0         0         66           Doddridge         42         0         0         0         0         0         0         42           Favette         283         19         0         0         0         0         0         42           Glmer         44         0         0         0         0         0         44           Grenthier         237         6         0         1         0         0         244           Hardson         237         6         0         1         0         0         244           Hardwal         85         2         0         0         0         0         214           Hardwal         1,285         2         0         0         0         0 <td>Boone</td> <td>150</td> <td></td> <td></td> <td></td> <td></td> <td>0</td> <td>151</td>   | Boone    | 150       |          |          |            |        | 0     | 151   |
| Cabell         601         23         0         1         3         1         629           Caly         66         0         0         0         0         0         55           Clay         66         0         0         0         0         0         66           Doddridge         42         0         0         0         0         0         42           Favette         283         19         0         0         0         0         42           Favette         283         19         0         0         0         0         42           Gillmer         44         0         0         0         0         0         44           Grant         73         1         0         0         0         0         44           Grant         73         1         0         0         0         0         74           Harrison         428         2         0         0         0         0         0         124           Harrison         428         2         0         0         0         0         130           Jackson         187 <td></td> <td></td> <td></td> <td></td> <td></td> <td></td> <td></td> <td></td>  |          |           |          |          |            |        |       |       |
| Calhoun  |          |           |          |          |            |        |       |       |
| Clay 666 0 0 0 0 0 0 0 0 66   Doddridge 42 0 0 0 0 0 0 0 0 0 0 42   Fayette 283 19 0 0 0 1 0 0 0 42   Grant 73 1 0 0 0 0 0 0 0 74   Greenbrier 237 6 0 0 1 0 0 0 74   Hampshire 105 0 0 0 1 1 0 0 0 106   Hancock 210 4 0 0 0 0 0 0 244   Hampshire 105 0 0 0 0 0 0 0 244   Hardy 85 2 0 0 0 0 0 0 214   Hardy 85 2 0 0 0 0 0 0 87   Hardson 428 2 0 0 0 0 0 0 187   Hardson 187 0 0 1 0 0 0 188   Jefferson 214 18 0 2 3 3 0 237   Sanawha 1,285 66 1 3 3 3 0 1,358   Lewis 129 0 0 0 0 0 0 129   Lincoln 135 0 0 0 0 0 0 129   Lincoln 135 0 0 0 0 0 0 1 0 0 0 129   Lincoln 135 0 0 0 0 0 0 1 0 0 0 126   Marshall 180 0 0 0 1 0 0 0 188   Marshall 180 0 0 0 0 0 0 188   Marshall 180 0 0 0 0 0 0 165   Marshall 180 0 0 0 1 0 0 0 188   Marshall 180 0 0 0 1 0 0 0 185   Marshall 180 0 0 0 1 0 0 0 185   Marshall 180 0 0 0 1 0 0 0 155   Mingo 148 3 0 0 0 0 0 0 0 155   Monorgalia 360 8 1 1 4 4 3 1 377   Monorgan 112 2 0 0 0 0 0 0 0 155   Monorgan 112 2 0 0 0 0 0 0 0 0 147   Morrore 100 144 0 0 0 0 0 147   Morrore 100 147   Morrore 100 148 3 1 377   Monorgan 112 2 0 0 0 0 0 0 0 0 147   Morrore 100 144 0 0 0 0 0 0 0 0 0 0 0 0 0 0 0 0  |          |           |          |          |            |        |       |       |
| Doddridge         42         0         0         0         0         42           Favette         283         19         0         0         0         0         303           Gilmer         44         0         0         0         0         0         44           Grant         73         1         0         0         0         74           Greenbrier         105         0         0         1         0         0         106           Hanpshire         105         0         0         1         0         0         106           Hardy         85         2         0         0         0         0         214           Harrison         428         2         0         0         0         0         87           Jackson         187         0         1         0         0         0         188           Jefferson         214         18         0         2         3         0         237           Kanawha         1,285         66         1         3         3         0         1,358           Logan         260         2         0 </td <td></td> <td></td> <td></td> <td></td> <td></td> <td></td> <td></td> <td></td>   |          |           |          |          |            |        |       |       |
| Fayette  |          |           |          |          |            | -      |       |       |
| Gilmer   |          |           |          |          |            | -      |       |       |
| Grant Greenbrier 237 6 0 0 0 0 74 Greenbrier 105 0 0 1 1 0 0 0 244 Hampshire 105 0 0 1 1 0 0 0 106 Hancock 210 4 0 0 0 0 0 0 214 Hardy 85 2 0 0 0 0 0 0 214 Hardy 85 2 0 0 0 0 0 0 0 387 Harrison 428 2 0 0 0 0 0 0 0 430 Jackson 187 0 1 0 0 0 188 Jefferson 214 18 0 2 3 0 0 237 Kanawha 1,285 66 1 3 3 3 0 237 Kanawha 1,285 66 1 3 3 3 0 1,358 Lewis 129 0 0 0 0 0 0 0 129 Lincoln 135 0 0 0 0 0 0 129 Lincoln 135 0 0 0 0 0 0 135 Logan 260 2 0 0 0 1 0 0 129 Lincoln 135 0 0 0 0 0 0 1 0 0 135 Logan 260 2 0 0 0 1 0 0 0 135 Logan 368 18 1 1 0 0 0 388 Marshall 180 0 0 1 1 0 0 388 Marshall 180 0 0 0 1 1 0 0 388 Marshall 180 0 0 0 1 1 0 0 388 Marshall 180 0 0 0 1 1 0 0 388 Marshall 180 0 0 0 1 1 0 0 181 Mineral 148 6 1 0 0 0 155 Mineral 148 3 0 0 0 0 0 155 Mingo 148 3 0 0 0 0 0 155 Mingo 148 3 0 0 0 0 0 155 Monoroe 100 1 0 0 0 114 Nicholas 146 0 0 0 1 1 0 0 0 114 Nicholas 146 0 0 0 1 1 0 0 0 147 Nohrore 100 1 1 0 0 0 147 Nohrore 100 1 1 0 0 0 187 Pendleton 44 0 0 0 0 0 0 0 0 0 147 Perston 186 1 0 0 0 0 0 0 147 Perston 186 1 0 0 0 0 0 0 0 0 0 0 0 0 0 0 0 0 0 0  |          |           |          |          |            |        |       |       |
| Greenbrier   |          |           |          |          |            |        |       |       |
| Hampshire Hancock 210  |          |           |          |          |            |        |       |       |
| Hancock  |          |           |          |          |            | -      |       |       |
| Hardy  |          |           |          |          |            |        |       |       |
| Harrison   |          |           |          |          | -          | -      |       |       |
| Jackson   187  |          |           |          |          |            |        |       |       |
| Jefferson  |          |           |          |          |            | -      |       |       |
| Kanawha   1,285   66   |          |           |          |          |            |        |       |       |
| Lewis         129         0         0         0         0         129           Lincoln         135         0         0         0         0         135           Logan         260         2         0         0         1         0         263           McDowell         144         19         0         0         0         0         163           Marion         368         18         1         1         0         0         388           Marshall         180         0         0         0         0         0         181           Mason         165         0         0         0         0         0         181           Mercer         407         21         0         1         0         0         429           Mineral         148         6         1         0         0         0         155           Mingo         148         3         0         0         0         0         155           Mingo         148         3         0         0         0         0         151           Morran         100         1         0  |          |           |          |          |            |        |       |       |
| Logan         260         2         0         0         1         0         263           McDowell         144         19         0         0         0         0         163           Marion         368         18         1         1         0         0         388           Marshall         180         0         0         0         1         0         0         181           Mason         165         0         0         0         0         0         0         165           Mercer         407         21         0         1         0         0         429           Mineral         148         6         1         0         0         0         155           Minego         148         3         0         0         0         0         155           Minego         148         3         0         0         0         0         155           Minego         148         3         0         0         0         0         155           Minego         144         3         1         377         0         0         0         0 <td< td=""><td></td><td></td><td></td><td></td><td></td><td></td><td></td><td></td></td<>   |          |           |          |          |            |        |       |       |
| McDowell         144         19         0         0         0         163           Marion         368         18         1         1         0         0         388           Marshall         180         0         0         1         0         0         181           Mason         165         0         0         0         0         0         165           Mercer         407         21         0         1         0         0         429           Mineral         148         6         1         0         0         0         155           Mineral         148         6         1         0         0         0         155           Mineral         148         6         1         0         0         0         151           Mineral         148         6         1         0         0         0         151           Mineral         148         3         0         0         0         0         151           Mineral         148         3         0         0         0         0         0         151           Monro         0   | Lincoln  |           |          |          |            | 0      |       |       |
| Marion         368         18         1         1         0         0         388           Marshall         180         0         0         1         0         0         181           Mason         165         0         0         0         0         0         0         181           Marcer         407         21         0         1         0         0         429           Miner         448         6         1         0         0         0         429           Mineral         148         3         0         0         0         0         155           Mingo         148         3         0         0         0         0         155           Mingo         148         3         0         0         0         0         155           Mingo         148         3         0         0         0         0         0         155           Mingo         148         3         0         0         0         0         0         0         0         151           Monroe         100         1         0         0         0         0  | Logan    | 260       | 2        | 0        | 0          | 1      | 0     | 263   |
| Marshall         180         0         0         1         0         0         181           Mason         165         0         0         0         0         0         165           Mercer         407         21         0         1         0         0         429           Mineral         148         6         1         0         0         0         155           Mingo         148         3         0         0         0         0         0         151           Monorgalia         360         8         1         1         0         0         0         0         101         101           Micro         100         1         0         0         0         0         0 <td>McDowell</td> <td>144</td> <td>19</td> <td>0</td> <td>0</td> <td>0</td> <td>0</td> <td>163</td>  | McDowell | 144       | 19       | 0        | 0          | 0      | 0     | 163   |
| Mason         165         0         0         0         0         0         165           Mercer         407         21         0         1         0         0         429           Mineral         148         6         1         0         0         0         155           Mingo         148         3         0         0         0         0         151           Monorgal         148         3         0         0         0         0         151           Monorgal         100         1         0         0         0         0         101           Morgan         112         2         0         0         0         0         101           Morgan         112         2         0         0         0         0         101           Morgan         112         2         0         0         0         0         0         101           Morgan         112         2         0         0         0         0         0         114         0         0         114         0         0         147         0         0         0         147         0 <td>Marion</td> <td>368</td> <td>18</td> <td></td> <td>1</td> <td>0</td> <td>0</td> <td>388</td>   | Marion   | 368       | 18       |          | 1          | 0      | 0     | 388   |
| Mercer         407         21         0         1         0         0         429           Mineral         148         6         1         0         0         0         155           Mingo         148         3         0         0         0         0         151           Monongalia         360         8         1         4         3         1         377           Monroe         100         1         0         0         0         0         101           Morgan         112         2         0         0         0         0         114           Nicholas         146         0         0         0         0         0         114           Nicholas         146         0         0         0         0         0         147           Ohio         277         8         0         0         2         0         287           Pendleton         44         0         0         0         0         0         287           Pendleton         44         0         0         0         0         0         0         187           Pendleton <td>Marshall</td> <td></td> <td></td> <td>-</td> <td></td> <td>-</td> <td></td> <td></td>  | Marshall |           |          | -        |            | -      |       |       |
| Mineral         148         6         1         0         0         0         155           Mingo         148         3         0         0         0         0         151           Monongalia         360         8         1         4         3         1         377           Monroe         100         1         0         0         0         0         101           Morgan         112         2         0         0         0         0         114           Nicholas         146         0         0         0         1         0         0         114           Ohio         277         8         0         0         2         0         287           Pendleton         44         0         0         0         0         0         0         147           Ohio         277         8         0         0         0         0         0         287           Pendleton         44         0         0         0         0         0         0         44         0         0         0         0         587           Preston         186 <td< td=""><td></td><td></td><td></td><td></td><td></td><td></td><td></td><td></td></td<>   |          |           |          |          |            |        |       |       |
| Mingo         148         3         0         0         0         0         151           Monorea         100         1         0         0         0         0         101           Morgan         112         2         0         0         0         0         114           Nicholas         146         0         0         0         1         0         0         147           Ohio         277         8         0         0         2         0         287           Pendleton         44         0         0         0         0         0         0         287           Pendleton         44         0         0         0         0         0         0         287           Perston         186         1         0         0         0         0         0  |          |           |          | -        |            | -      |       |       |
| Monongalia         360         8         1         4         3         1         377           Monroe         100         1         0         0         0         0         101           Morgan         112         2         0         0         0         0         114           Nicholas         146         0         0         0         1         0         0         147           Ohio         277         8         0         0         2         0         287           Pendleton         44         0         0         0         0         0         0         44           Pleasants         50         0         0         0         0         0         0         44           Pleasants         50         0         0         0         0         0         0         550           Pocahontas         54         0         0         0         0         0         0         54         186         1         0         0         0         0         187         187         187         187         187         187         187         187         187         187   |          |           |          |          |            |        |       |       |
| Monroe         100         1         0         0         0         0         101           Morgan         112         2         0         0         0         0         114           Nicholas         146         0         0         0         0         0         1147           Ohio         277         8         0         0         2         0         287           Pendleton         44         0         0         0         0         0         0         22         0         287           Pendleton         44         0         0         0         0         0         0         444         0         0         0         0         0         444         0         0         0         0         0         0         444         0         0         0         0         0         54         0         0         0         0         0         54         0         0         0         0         0         54         0         0         0         0         0         0         187         0         0         0         0         0         187         0         0   |          |           |          |          |            |        |       |       |
| Morgan         112         2         0         0         0         114           Nicholas         146         0         0         1         0         0         147           Ohio         277         8         0         0         2         0         287           Pendleton         44         0         0         0         0         0         44           Pleasants         50         0         0         0         0         0         44           Pleasants         50         0         0         0         0         0         0         50           Pocahontas         54         0         0         0         0         0         0         50         50           Pocahontas         54         0         0         0         0         0         0         50         50         60         0         0         0         0         54         48         0         0         0         0         0         0         187         48         0         0         0         0         182         13         0         0         0         0         0         182  |          |           |          |          |            |        |       |       |
| Nicholas         146         0         0         1         0         0         147           Ohio         277         8         0         0         2         0         287           Pendleton         44         0         0         0         0         0         2         0         287           Pendleton         44         0         0         0         0         0         0         44         44         9         0         0         0         0         0         44         44         9         0         0         0         0         0         0         44         44         9         0         0         0         0         0         0         44         44         9         0         0         0         0         0         50         50         0         0         0         0         0         0         50         0         0         18         18         18         1         0         0         18         18         1         0         1         1         0         1         12         0         182         18         1         0         0         0  |          |           |          |          |            | -      |       |       |
| Ohio         277         8         0         0         2         0         287           Pendleton         44         0         0         0         0         0         44           Pleasants         50         0         0         0         0         0         50           Pocahontas         54         0         0         0         0         0         50           Preston         186         1         0         0         0         0         0         187           Putnam         295         0         0         1         0         0         296         296         286         286         296         287         296         296         286         286         296         296         286         286         296         296         286         286         296         286         286         296         296         286         286         286         286         296         296         286         286         286         286         296         296         286         286         286         286         286         286         286         286         287         296         296   |          |           |          |          |            |        |       |       |
| Pendleton         44         0         0         0         0         0         44           Pleasants         50         0         0         0         0         0         50           Pocahontas         54         0         0         0         0         0         50           Preston         186         1         0         0         0         0         187           Putnam         295         0         0         1         0         0         296           Raleigh         487         36         0         1         2         0         526           Randolph         180         1         0         1         0         0         182           Ritchie         57         0         0         0         0         0         182           Ritchie         57         0         0         0         0         0         57           Roane         113         0         0         0         0         0         113           Summers         83         1         0         0         0         0         107           Tucker         48  |          | -         |          |          |            | -      |       |       |
| Pleasants         50         0         0         0         0         0         50           Pocahontas         54         0         0         0         0         0         54           Preston         186         1         0         0         0         0         187           Putnam         295         0         0         1         0         0         296           Raleigh         487         36         0         1         0         0         296           Randolph         180         1         0         1         0         0         226           Randolph         180         1         0         1         0         0         182           Ritchie         57         0         0         0         0         0         57           Roane         113         0         0         0         0         0         113           Summers         83         1         0         0         0         0         84           Taylor         105         2         0         0         0         0         107           Tucker         48  |          |           |          |          |            |        |       |       |
| Pocahontas         54         0         0         0         0         0         54           Preston         186         1         0         0         0         0         187           Putnam         295         0         0         1         0         0         296           Raleigh         487         36         0         1         0         0         296           Raleigh         487         36         0         1         0         0         296           Raleigh         487         36         0         1         0         0         0         296           Raleigh         487         36         0         1         0         0         0         182           Raleigh         487         36         0         1         0         0         0         182           Raleigh         487         36         0         0         0         0         0         113         2         0         0         0         0         113         2         0         0         0         0         0         0         0         0         0         0         0  |          |           |          |          | -          | -      |       |       |
| Preston         186         1         0         0         0         0         187           Putnam         295         0         0         1         0         0         296           Raleigh         487         36         0         1         2         0         526           Randolph         180         1         0         1         0         0         0         0         526           Ritchie         57         0         0         0         0         0         0         57           Roane         113         0         0         0         0         0         0         57           Roane         113         0         0         0         0         0         113         0         0         0         0         0         113         0         0         0         0         0         0         0         0         0         113         0 <t< td=""><td></td><td></td><td></td><td></td><td></td><td>-</td><td></td><td></td></t<>   |          |           |          |          |            | -      |       |       |
| Putnam         295         0         0         1         0         0         296           Raleigh         487         36         0         1         2         0         526           Randolph         180         1         0         1         0         0         182           Ritchie         57         0         0         0         0         0         57           Roane         113         0         0         0         0         0         0         113           Summers         83         1         0         0         0         0         0         84           Taylor         105         2         0         0         0         0         107         107           Tucker         48         0         0         0         0         0         48         107         0         0         0         48         0         0         0         0         46         0         0         0         0         0         0         46         0         0         0         0         0         116         0         0         0         0         0         0 <td></td> <td></td> <td></td> <td></td> <td></td> <td></td> <td></td> <td></td>  |          |           |          |          |            |        |       |       |
| Randolph         180         1         0         1         0         0         182           Ritchie         57         0         0         0         0         0         57           Roane         113         0         0         0         0         0         113           Summers         83         1         0         0         0         0         84           Taylor         105         2         0         0         0         0         107           Tucker         48         0         0         0         0         0         48           Tyler         45         1         0         0         0         0         46           Upshur         116         0         0         0         0         0         46           Upshur         116         0         0         0         0         0         16           Wayne         221         1         0         0         0         0         222           Webster         58         0         0         0         0         0         58           Wetzel         123         0  |          |           |          | -        |            |        |       |       |
| Ritchie         57         0         0         0         0         0         57           Roane         113         0         0         0         0         0         0         113           Summers         83         1         0         0         0         0         84           Taylor         105         2         0         0         0         0         0         107           Tucker         48         0         0         0         0         0         48           Tyler         45         1         0         0         0         0         46           Upshur         116         0         0         0         0         0         116           Wayne         221         1         0         0         0         0         222           Webster         58         0         0         0         0         0         58           Wetzel         123         0         0         0         0         0         123           Wood         553         3         0         1         0         0         557           Wyoming   | Raleigh  | 487       | 36       |          | 1          |        | 0     | 526   |
| Roane         113         0         0         0         0         0         113           Summers         83         1         0         0         0         0         84           Taylor         105         2         0         0         0         0         107           Tucker         48         0         0         0         0         0         46           Tyler         45         1         0         0         0         0         46           Upshur         116         0         0         0         0         0         116           Wayne         221         1         0         0         0         0         222           Webster         58         0         0         0         0         0         58           Wetzel         123         0         0         0         0         0         123           Wirt         30         0         0         1         0         0         31           Wood         553         3         0         1         0         0         557           Wyoming         163         2  |          |           |          |          |            |        |       |       |
| Summers         83         1         0         0         0         0         84           Taylor         105         2         0         0         0         0         107           Tucker         48         0         0         0         0         0         48           Tyler         45         1         0         0         0         0         46           Upshur         116         0         0         0         0         0         116           Wayne         221         1         0         0         0         0         222           Webster         58         0         0         0         0         0         58           Wetzel         123         0         0         0         0         0         123           Wirt         30         0         0         1         0         0         31           Wood         553         3         0         1         0         0         557           Wyoming         163         2         0         0         0         0         0         165  |          |           |          |          |            | -      |       |       |
| Taylor         105         2         0         0         0         0         107           Tucker         48         0         0         0         0         0         48           Tyler         45         1         0         0         0         0         46           Upshur         116         0         0         0         0         0         116           Wayne         221         1         0         0         0         0         222           Webster         58         0         0         0         0         0         58           Wetzel         123         0         0         0         0         0         123           Wirt         30         0         0         1         0         0         31           Wood         553         3         0         1         0         0         557           Wyoming         163         2         0         0         0         0         165  |          |           |          |          |            |        |       |       |
| Tucker         48         0         0         0         0         0         48           Tyler         45         1         0         0         0         0         46           Upshur         116         0         0         0         0         0         116           Wayne         221         1         0         0         0         0         222           Webster         58         0         0         0         0         0         58           Wetzel         123         0         0         0         0         0         123           Wirt         30         0         0         1         0         0         31           Wood         553         3         0         1         0         0         557           Wyoming         163         2         0         0         0         0         165   |          |           |          |          | -          | -      |       |       |
| Tyler         45         1         0         0         0         0         46           Upshur         116         0         0         0         0         0         116           Wayne         221         1         0         0         0         0         222           Webster         58         0         0         0         0         0         58           Wetzel         123         0         0         0         0         0         123           Wirt         30         0         0         1         0         0         31           Wood         553         3         0         1         0         0         557           Wyoming         163         2         0         0         0         0         165  |          |           |          | _        | -          | -      | -     |       |
| Upshur         116         0         0         0         0         0         116           Wayne         221         1         0         0         0         0         222           Webster         58         0         0         0         0         0         58           Wetzel         123         0         0         0         0         0         123           Wirt         30         0         0         1         0         0         31           Wood         553         3         0         1         0         0         557           Wyoming         163         2         0         0         0         0         165  |          |           |          |          |            |        |       |       |
| Wayne         221         1         0         0         0         0         222           Webster         58         0         0         0         0         0         58           Wetzel         123         0         0         0         0         0         123           Wirt         30         0         0         1         0         0         31           Wood         553         3         0         1         0         0         557           Wyoming         163         2         0         0         0         0         165   |          |           |          |          |            |        |       |       |
| Webster         58         0         0         0         0         0         58           Wetzel         123         0         0         0         0         0         123           Wirt         30         0         0         1         0         0         31           Wood         553         3         0         1         0         0         557           Wyoming         163         2         0         0         0         0         165   |          |           |          |          | -          | -      |       |       |
| Wetzel         123         0         0         0         0         0         123           Wirt         30         0         0         1         0         0         31           Wood         553         3         0         1         0         0         557           Wyoming         163         2         0         0         0         0         165   |          |           |          |          |            |        |       |       |
| Wirt     30     0     0     1     0     0     31       Wood     553     3     0     1     0     0     557       Wyoming     163     2     0     0     0     0     165  |          |           |          |          |            |        |       |       |
| Wood         553         3         0         1         0         0         557           Wyoming         163         2         0         0         0         0         165   |          |           |          |          |            |        |       |       |
| Wyoming 163 2 0 0 0 0 165  |          |           |          |          |            |        |       |       |
|  |          |           | 2        |          |            |        |       |       |
|  |          |           |          |          |            |        |       |       |

#### Number of Deaths by County of Residence and Occurrence West Virginia, 2018 Table 66

| County     | Residence | Occurrence | County     | Residence | Occurrence |
|------------|-----------|------------|------------|-----------|------------|
| Barbour    | 199       | 144        | Monongalia | 732       | 1,826      |
| Berkeley   | 1,102     | 936        | Monroe     | 194       | 94         |
| Boone      | 326       | 195        | Morgan     | 231       | 164        |
| Braxton    | 198       | 136        | Nicholas   | 317       | 195        |
| Brooke     | 307       | 354        | Ohio       | 571       | 1,023      |
| Cabell     | 1,338     | 2,326      | Pendleton  | 98        | 71         |
| Calhoun    | 109       | 66         | Pleasants  | 97        | 69         |
| Clay       | 136       | 79         | Pocahontas | 107       | 69         |
| Doddridge  | 77        | 43         | Preston    | 387       | 255        |
| Fayette    | 626       | 376        | Putnam     | 603       | 452        |
| Gilmer     | 92        | 75         | Raleigh    | 1,099     | 1,324      |
| Grant      | 146       | 138        | Randolph   | 353       | 329        |
| Greenbrier | 503       | 502        | Ritchie    | 133       | 73         |
| Hampshire  | 246       | 168        | Roane      | 236       | 149        |
| Hancock    | 443       | 200        | Summers    | 183       | 113        |
| Hardy      | 170       | 87         | Taylor     | 208       | 156        |
| Harrison   | 868       | 1,021      | Tucker     | 98        | 75         |
| Jackson    | 384       | 256        | Tyler      | 117       | 81         |
| Jefferson  | 500       | 546        | Upshur     | 254       | 178        |
| Kanawha    | 2,678     | 3,532      | Wayne      | 534       | 254        |
| Lewis      | 251       | 194        | Webster    | 126       | 76         |
| Lincoln    | 311       | 130        | Wetzel     | 235       | 143        |
| Logan      | 555       | 476        | Wirt       | 64        | 31         |
| McDowell   | 372       | 240        | Wood       | 1,138     | 1,138      |
| Marion     | 743       | 520        | Wyoming    | 317       | 138        |
| Marshall   | 398       | 243        |            |           |            |
| Mason      | 374       | 216        |            |           |            |
| Mercer     | 892       | 864        | Total      | 23,462    | 22,921     |
| Mineral    | 340       | 215        |            |           |            |
| Mingo      | 346       | 167        |            |           |            |

West Virginia Bureau for Public Health

Resident deaths include 2,261 West Virginians dying out of state.

#### Method of Disposition by County of Residence West Virginia Deaths, 2018 Table 67

|                    |            |                | N          | ∕lethod of D   | isposition |               |           |              |        |            |
|--------------------|------------|----------------|------------|----------------|------------|---------------|-----------|--------------|--------|------------|
| •                  |            |                |            |                | Remov      | al From       | All C     | Other        | Un-    |            |
| County             | Buri       | al             | Crem       | nation         |            | ate           |           | ods**        | known  | Total      |
|                    | Number     | Percent*       | Number     | Percent*       | Number     | Percent*      | Number    | Percent*     |        |            |
| Barbour            | 120        | 60.3%          | 67         | 33.7%          | 5          | 2.5%          | 7         | 3.5%         | 0      | 199        |
| Berkeley           | 403        | 36.6%          | 568        | 51.5%          | 73         | 6.6%          | 58        | 5.3%         | 0      | 1,102      |
| Boone              | 211        | 64.7%          | 102        | 31.3%          | 5          | 1.5%          | 8         | 2.5%         | 0      | 326        |
| Braxton            | 106        | 53.5%          | 80         | 40.4%          | 2          | 1.0%          | 10        | 5.1%         | 0      | 198        |
| Brooke             | 131        | 42.7%          | 95         | 30.9%          | 72         | 23.5%         | 9         | 2.9%         | 0      | 307        |
| Cabell             | 706        | 52.8%          | 522        | 39.0%          | 39         | 2.9%          | 71        | 5.3%         | 0      | 1,338      |
| Calhoun            | 69         | 63.3%          | 37         | 33.9%          | 2          | 1.8%          | 1         | 0.9%         | 0      | 109        |
| Clay               | 91         | 66.9%          | 36         | 26.5%          | 5          | 3.7%          | 4         | 2.9%         | 0      | 136        |
| Doddridge          | 48         | 62.3%          | 26         | 33.8%          | 2          | 2.6%          | 1         | 1.3%         | 0      | 77         |
| Fayette            | 330        | 52.7%          | 245        | 39.1%          | 6          | 1.0%          | 45        | 7.2%         | 0      | 626        |
| Gilmer             | 60         | 65.2%          | 28         | 30.4%          | 2          | 2.2%          | 2         | 2.2%         | 0      | 92         |
| Grant              | 91         | 62.3%          | 35         | 24.0%          | 16         | 11.0%         | 4         | 2.7%         | 0      | 146        |
| Greenbrier         | 258        | 51.3%          | 179        | 35.6%          | 33         | 6.6%          | 33        | 6.6%         | 0      | 503        |
| Hampshire          | 82         | 33.3%          | 126        | 51.2%          | 30         | 12.2%         | 8         | 3.3%         | 0      | 246        |
| Hancock            | 155        | 35.0%          | 137        | 30.9%          | 115        | 26.0%         | 36        | 8.1%         | 0      | 443        |
| Hardy              | 80<br>485  | 47.1%          | 54<br>314  | 31.8%<br>36.2% | 34<br>11   | 20.0%<br>1.3% | 2<br>58   | 1.2%<br>6.7% | 0<br>0 | 170<br>868 |
| Harrison           |            | 55.9%          |            |                |            |               |           |              | -      |            |
| Jackson            | 210<br>170 | 54.7%<br>34.0% | 140<br>253 | 36.5%          | 17<br>49   | 4.4%<br>9.8%  | 17<br>28  | 4.4%<br>5.6% | 0<br>0 | 384<br>500 |
| Jefferson          | 1.295      | 48.4%          | 1.134      | 50.6%          | 35         | 9.8%<br>1.3%  | 28<br>214 | 5.6%<br>8.0% | 0      | 2.678      |
| Kanawha            |            |                |            | 42.3%          |            |               | 7         |              | 0      |            |
| Lewis              | 151<br>222 | 60.2%          | 85<br>82   | 33.9%<br>26.4% | 8<br>2     | 3.2%<br>0.6%  | 5         | 2.8%         | 0      | 251<br>311 |
| Lincoln            | 364        | 71.4%<br>65.6% | 170        | 30.6%          | 6          | 1.1%          | 15        | 1.6%<br>2.7% | 0      | 555        |
| Logan              | 228        | 61.3%          | 103        | 27.7%          | 22         | 5.9%          | 19        | 5.1%         | 0      | 372        |
| McDowell<br>Marion | 456        | 61.4%          | 227        | 30.6%          | 22         | 2.8%          | 39        | 5.1%         | 0      | 743        |
| Marshall           | 178        | 44.7%          | 175        | 44.0%          | 25         | 6.3%          | 20        | 5.0%         | 0      | 398        |
| Mason              | 193        | 51.6%          | 1/3        | 31.3%          | 55<br>55   | 14.7%         | 9         | 2.4%         | 0      | 374        |
| Mercer             | 475        | 53.3%          | 306        | 34.3%          | 63         | 7.1%          | 48        | 5.4%         | 0      | 892        |
| Mineral            | 160        | 47.1%          | 153        | 45.0%          | 10         | 2.9%          | 17        | 5.0%         | 0      | 340        |
| Mingo              | 245        | 70.8%          | 88         | 25.4%          | 7          | 2.0%          | 6         | 1.7%         | 0      | 346        |
| Monongalia         | 361        | 49.3%          | 311        | 42.5%          | ,<br>25    | 3.4%          | 35        | 4.8%         | ő      | 732        |
| Monroe             | 117        | 60.3%          | 40         | 20.6%          | 32         | 16.5%         | 5         | 2.6%         | ő      | 194        |
| Morgan             | 77         | 33.3%          | 115        | 49.8%          | 31         | 13.4%         | 8         | 3.5%         | ő      | 231        |
| Nicholas           | 193        | 60.9%          | 110        | 34.7%          | 5          | 1.6%          | 9         | 2.8%         | ő      | 317        |
| Ohio               | 236        | 41.3%          | 273        | 47.8%          | 36         | 6.3%          | 26        | 4.6%         | ő      | 571        |
| Pendleton          | 49         | 50.0%          | 32         | 32.7%          | 15         | 15.3%         | 2         | 2.0%         | Ö      | 98         |
| Pleasants          | 51         | 52.6%          | 28         | 28.9%          | 15         | 15.5%         | 3         | 3.1%         | Ö      | 97         |
| Pocahontas         | 55         | 51.4%          | 44         | 41.1%          | 6          | 5.6%          | 2         | 1.9%         | Ö      | 107        |
| Preston            | 232        | 59.9%          | 138        | 35.7%          | 8          | 2.1%          | 9         | 2.3%         | 0      | 387        |
| Putnam             | 336        | 55.7%          | 212        | 35.2%          | 8          | 1.3%          | 47        | 7.8%         | 0      | 603        |
| Raleigh            | 629        | 57.2%          | 387        | 35.2%          | 32         | 2.9%          | 51        | 4.6%         | 0      | 1,099      |
| Randolph           | 190        | 53.8%          | 151        | 42.8%          | 1          | 0.3%          | 11        | 3.1%         | 0      | 353        |
| Ritchie            | 73         | 54.9%          | 43         | 32.3%          | 13         | 9.8%          | 4         | 3.0%         | 0      | 133        |
| Roane              | 127        | 53.8%          | 102        | 43.2%          | 2          | 0.8%          | 5         | 2.1%         | 0      | 236        |
| Summers            | 96         | 52.5%          | 74         | 40.4%          | 10         | 5.5%          | 3         | 1.6%         | 0      | 183        |
| Taylor             | 125        | 60.1%          | 74         | 35.6%          | 4          | 1.9%          | 5         | 2.4%         | 0      | 208        |
| Tucker             | 62         | 63.3%          | 36         | 36.7%          | 0          | 0.0%          | 0         | 0.0%         | 0      | 98         |
| Tyler              | 52         | 44.4%          | 55         | 47.0%          | 7          | 6.0%          | 3         | 2.6%         | 0      | 117        |
| Upshur             | 132        | 52.0%          | 114        | 44.9%          | 3          | 1.2%          | 5         | 2.0%         | 0      | 254        |
| Wayne              | 371        | 69.5%          | 133        | 24.9%          | 23         | 4.3%          | 7         | 1.3%         | 0      | 534        |
| Webster            | 85         | 67.5%          | 36         | 28.6%          | 3          | 2.4%          | 2         | 1.6%         | 0      | 126        |
| Wetzel             | 135        | 57.4%          | 85         | 36.2%          | 8          | 3.4%          | 7         | 3.0%         | 0      | 235        |
| Wirt               | 33         | 51.6%          | 20         | 31.3%          | 7          | 10.9%         | 4         | 6.3%         | 0      | 64         |
| Wood               | 512        | 45.0%          | 419        | 36.8%          | 118        | 10.4%         | 89        | 7.8%         | 0      | 1,138      |
| Wyoming            | 206        | 65.0%          | 96         | 30.3%          | 6          | 1.9%          | 9         | 2.8%         | 0      | 317        |
| Total              | 12,308     | 52.5%          | 8,812      | 37.6%          | 1,190      | 5.1%<br>*Pe   | 1,152     | 4.9%         | 0      | 23,462     |

<sup>\*</sup>Percentages calculated excluding unknown disposition.
\*\*Includes donation, entombment or any other method.

#### Method of Disposition by County of Occurrence West Virginia Deaths, 2018 Table 67 (Cont'd)

|                            |              |                | N            | Method of D    | isposition |              |              |                       |         |        |
|----------------------------|--------------|----------------|--------------|----------------|------------|--------------|--------------|-----------------------|---------|--------|
|                            |              | _              |              |                |            | al From      | All (        | Other                 | Un-     |        |
| County                     | Buri         | al             | Crem         | nation         |            | ate          |              | ods**                 | known   | Total  |
|                            | Nicconlega   | Dausau+*       | Niconala au  | Dausaut*       |            |              |              |                       | KIIOWII |        |
| Darhaur                    | Number       | Percent*       | Number       | Percent*       | Number     | Percent*     | Number       | Percent*              | 0       | 144    |
| Barbour<br>Berkeley        | 89<br>357    | 61.8%<br>38.1% | 51<br>512    | 35.4%<br>54.7% | 0<br>14    | 0.0%<br>1.5% | 4<br>53      | 2.8%<br>5.7%          | 0<br>0  | 936    |
| Boone                      | 137          | 70.3%          | 52           | 26.7%          | 0          | 0.0%         | 6            | 3.1%                  | 0       | 195    |
| Braxton                    | 74           | 54.4%          | 53           | 39.0%          | 2          | 1.5%         | 7            | 5.1%                  | 0       | 136    |
| Brooke                     | 177          | 50.0%          | 150          | 42.4%          | 6          | 1.7%         | 21           | 5.9%                  | 0       | 354    |
| Cabell                     | 1,367        | 58.8%          | 821          | 35.3%          | 31         | 1.7%         | 107          | 4.6%                  | 0       | 2,326  |
| Calhoun                    | 43           | 65.2%          | 23           | 34.8%          | 0          | 0.0%         | 0            | 0.0%                  | 0       | 66     |
| Clay                       | 54           | 68.4%          | 23           | 29.1%          | ő          | 0.0%         | 2            | 2.5%                  | ő       | 79     |
| Doddridge                  | 28           | 65.1%          | 13           | 30.2%          | 1          | 2.3%         | 1            | 2.3%                  | ő       | 43     |
| Fayette                    | 196          | 52.1%          | 154          | 41.0%          | 3          | 0.8%         | 23           | 6.1%                  | Ő       | 376    |
| Gilmer                     | 52           | 69.3%          | 22           | 29.3%          | ő          | 0.0%         | 1            | 1.3%                  | ő       | 75     |
| Grant                      | 98           | 71.0%          | 35           | 25.4%          | 1          | 0.7%         | 4            | 2.9%                  | ő       | 138    |
| Greenbrier                 | 298          | 59.4%          | 167          | 33.3%          | 1          | 0.2%         | 36           | 7.2%                  | Ö       | 502    |
| Hampshire                  | 68           | 40.5%          | 93           | 55.4%          | 1          | 0.6%         | 6            | 3.6%                  | ő       | 168    |
| Hancock                    | 105          | 52.5%          | 72           | 36.0%          | 1          | 0.5%         | 22           | 11.0%                 | ő       | 200    |
| Hardy                      | 48           | 55.2%          | 38           | 43.7%          | Ō          | 0.0%         | 1            | 1.1%                  | ő       | 87     |
| Harrison                   | 591          | 57.9%          | 367          | 35.9%          | 5          | 0.5%         | 58           | 5.7%                  | Ö       | 1,021  |
| Jackson                    | 140          | 54.7%          | 106          | 41.4%          | 2          | 0.8%         | 8            | 3.1%                  | Ö       | 256    |
| Jefferson                  | 220          | 40.3%          | 293          | 53.7%          | 0          | 0.0%         | 33           | 6.0%                  | 0       | 546    |
| Kanawha                    | 1,835        | 52.0%          | 1,430        | 40.5%          | 16         | 0.5%         | 251          | 7.1%                  | 0       | 3,532  |
| Lewis                      | 128          | 66.0%          | 61           | 31.4%          | 0          | 0.0%         | 5            | 2.6%                  | 0       | 194    |
| Lincoln                    | 96           | 73.8%          | 32           | 24.6%          | 0          | 0.0%         | 2            | 1.5%                  | 0       | 130    |
| Logan                      | 327          | 68.7%          | 137          | 28.8%          | 0          | 0.0%         | 12           | 2.5%                  | 0       | 476    |
| McDowell                   | 154          | 64.2%          | 74           | 30.8%          | 0          | 0.0%         | 12           | 5.0%                  | 0       | 240    |
| Marion                     | 328          | 63.1%          | 159          | 30.6%          | 3          | 0.6%         | 30           | 5.8%                  | 0       | 520    |
| Marshall                   | 115          | 47.3%          | 119          | 49.0%          | 2          | 0.8%         | 7            | 2.9%                  | 0       | 243    |
| Mason                      | 132          | 61.1%          | 78           | 36.1%          | 1          | 0.5%         | 5            | 2.3%                  | 0       | 216    |
| Mercer                     | 516          | 59.7%          | 297          | 34.4%          | 4          | 0.5%         | 47           | 5.4%                  | 0       | 864    |
| Mineral                    | 108          | 50.2%          | 99           | 46.0%          | 0          | 0.0%         | 8            | 3.7%                  | 0       | 215    |
| Mingo                      | 115          | 68.9%          | 50           | 29.9%          | 0          | 0.0%         | 2            | 1.2%                  | 0       | 167    |
| Monongalia                 | 942          | 51.6%          | 795          | 43.5%          | 16         | 0.9%         | 73           | 4.0%                  | 0       | 1,826  |
| Monroe                     | 70           | 74.5%          | 22           | 23.4%          | 0          | 0.0%         | 2            | 2.1%                  | 0       | 94     |
| Morgan                     | 68           | 41.5%          | 87           | 53.0%          | 3          | 1.8%         | 6            | 3.7%                  | 0       | 164    |
| Nicholas                   | 117          | 60.0%          | 73           | 37.4%          | 1          | 0.5%         | 4            | 2.1%                  | 0       | 195    |
| Ohio                       | 472          | 46.1%          | 491          | 48.0%          | 8          | 0.8%         | 52           | 5.1%                  | 0       | 1,023  |
| Pendleton                  | 43           | 60.6%          | 26           | 36.6%          | 1          | 1.4%         | 1            | 1.4%                  | 0       | 71     |
| Pleasants                  | 40           | 58.0%          | 26           | 37.7%          | 1          | 1.4%         | 2            | 2.9%                  | 0       | 69     |
| Pocahontas                 | 36           | 52.2%          | 31           | 44.9%          | 1          | 1.4%         | 1            | 1.4%                  | 0       | 69     |
| Preston                    | 160          | 63.0%          | 81           | 31.9%          | 5          | 2.0%         | 8            | 3.1%                  | 1       | 255    |
| Putnam                     | 257          | 56.9%          | 162          | 35.8%          | 2          | 0.4%         | 31           | 6.9%                  | 0       | 452    |
| Raleigh                    | 777          | 58.7%          | 479          | 36.2%          | 3          | 0.2%         | 65           | 4.9%                  | 0       | 1,324  |
| Randolph                   | 190          | 57.8%          | 129          | 39.2%          | 1          | 0.3%         | 9            | 2.7%                  | 0       | 329    |
| Ritchie                    | 45           | 61.6%          | 27           | 37.0%          | 0          | 0.0%         | 1            | 1.4%                  | 0       | 73     |
| Roane                      | 90           | 60.4%          | 56           | 37.6%          | 0          | 0.0%         | 3            | 2.0%                  | 0       | 149    |
| Summers                    | 60           | 53.1%          | 50           | 44.2%          | 0          | 0.0%         | 3            | 2.7%                  | 0       | 113    |
| Taylor                     | 97           | 62.2%          | 54           | 34.6%          | 1          | 0.6%         | 4            | 2.6%                  | 0       | 156    |
| Tucker                     | 49           | 65.3%          | 26           | 34.7%          | 0          | 0.0%         | 0            | 0.0%                  | 0       | 75     |
| Tyler                      | 42           | 51.9%          | 38           | 46.9%          | 0          | 0.0%         | 1            | 1.2%                  | 0       | 81     |
| Upshur                     | 90           | 50.6%          | 82           | 46.1%          | 1          | 0.6%         | 5            | 2.8%                  | 0       | 178    |
| Wayne                      | 169          | 66.5%          | 81           | 31.9%          | 2          | 0.8%         | 2            | 0.8%                  | 0       | 254    |
| Webster                    | 59           | 77.6%          | 15           | 19.7%          | 0          | 0.0%         | 2            | 2.6%                  | 0       | 76     |
| Wetzel                     | 80           | 55.9%          | 55           | 38.5%          | 2          | 1.4%         | 6            | 4.2%                  | 0       | 143    |
| Wirt                       | 22           | 71.0%          | 7            | 22.6%          | 0          | 0.0%         | 2            | 6.5%                  | 0       | 31     |
| Wood                       | 595          | 52.3%          | 439          | 38.6%          | 10         | 0.9%         | 94           | 8.3%                  | 0       | 1,138  |
| Wyoming                    | 95<br>12.661 | 68.8%          | 40<br>8 0E 2 | 29.0%          | 152        | 0.0%         | 3<br>1 1 E A | 2.2%                  | 0<br>1  | 138    |
| Total West Virginia Bureau | 12,661       | 55.2%          | 8,953        | 39.1%          | 152        | 0.7%         | 1,154        | 5.0% ulated excluding | _       | 22,921 |

<sup>\*</sup>Percentages calculated excluding unknown disposition. \*\*Includes donation, entombment or any other method.

Number of Deaths by County of Residence West Virginia, 2014-2018 Table 68

| County     | 2014  | 2015  | 2016  | 2017  | 2018  | County     | 2014   | 2015   | 2016   | 2017   | 2018   |
|------------|-------|-------|-------|-------|-------|------------|--------|--------|--------|--------|--------|
| Barbour    | 203   | 198   | 192   | 182   | 199   | Monongalia | 656    | 709    | 729    | 723    | 732    |
| Berkeley   | 992   | 984   | 1,050 | 1,051 | 1,102 | Monroe     | 183    | 177    | 160    | 169    | 194    |
| Boone      | 352   | 342   | 299   | 338   | 326   | Morgan     | 205    | 206    | 242    | 238    | 231    |
| Braxton    | 186   | 177   | 179   | 178   | 198   | Nicholas   | 311    | 322    | 336    | 358    | 317    |
| Brooke     | 342   | 342   | 391   | 291   | 307   | Ohio       | 580    | 577    | 576    | 557    | 571    |
| Cabell     | 1,280 | 1,228 | 1,267 | 1,359 | 1,338 | Pendleton  | 87     | 93     | 95     | 96     | 98     |
| Calhoun    | 85    | 95    | 79    | 98    | 109   | Pleasants  | 95     | 90     | 94     | 101    | 97     |
| Clay       | 112   | 109   | 123   | 118   | 136   | Pocahontas | 106    | 107    | 95     | 103    | 107    |
| Doddridge  | 90    | 86    | 85    | 83    | 77    | Preston    | 351    | 381    | 367    | 395    | 387    |
| Fayette    | 672   | 649   | 660   | 650   | 626   | Putnam     | 578    | 568    | 625    | 631    | 603    |
| Gilmer     | 67    | 84    | 90    | 81    | 92    | Raleigh    | 968    | 1,088  | 1,049  | 1,029  | 1,099  |
| Grant      | 135   | 136   | 133   | 120   | 146   | Randolph   | 345    | 374    | 366    | 355    | 353    |
| Greenbrier | 457   | 496   | 478   | 500   | 503   | Ritchie    | 132    | 126    | 108    | 133    | 133    |
| Hampshire  | 238   | 279   | 254   | 289   | 246   | Roane      | 196    | 191    | 216    | 208    | 236    |
| Hancock    | 425   | 394   | 403   | 466   | 443   | Summers    | 190    | 207    | 185    | 232    | 183    |
| Hardy      | 158   | 169   | 170   | 137   | 170   | Taylor     | 174    | 214    | 203    | 191    | 208    |
| Harrison   | 843   | 848   | 851   | 881   | 868   | Tucker     | 76     | 85     | 95     | 76     | 98     |
| Jackson    | 341   | 364   | 348   | 393   | 384   | Tyler      | 117    | 114    | 123    | 105    | 117    |
| Jefferson  | 477   | 444   | 488   | 540   | 500   | Upshur     | 275    | 256    | 308    | 293    | 254    |
| Kanawha    | 2,433 | 2,523 | 2,520 | 2,598 | 2,678 | Wayne      | 521    | 524    | 506    | 554    | 534    |
| Lewis      | 229   | 241   | 233   | 247   | 251   | Webster    | 114    | 133    | 117    | 129    | 126    |
| Lincoln    | 260   | 259   | 276   | 277   | 311   | Wetzel     | 218    | 210    | 196    | 251    | 235    |
| Logan      | 515   | 572   | 539   | 572   | 555   | Wirt       | 72     | 66     | 56     | 67     | 64     |
| McDowell   | 305   | 348   | 337   | 294   | 372   | Wood       | 1,097  | 1,068  | 1,108  | 1,094  | 1,138  |
| Marion     | 648   | 714   | 708   | 705   | 743   | Wyoming    | 321    | 343    | 313    | 344    | 317    |
| Marshall   | 411   | 403   | 432   | 411   | 398   |            |        |        |        |        |        |
| Mason      | 359   | 366   | 343   | 346   | 374   |            |        |        |        |        |        |
| Mercer     | 900   | 887   | 846   | 950   | 892   | Total      | 22,164 | 22,643 | 22,721 | 23,290 | 23,462 |
| Mineral    | 279   | 344   | 339   | 332   | 340   |            |        |        |        |        |        |
| Mingo      | 402   | 333   | 340   | 371   | 346   |            |        |        |        |        |        |

West Virginia Bureau for Public Health

#### Age at Death by County of Residence West Virginia, 2018 Table 69

|                   |            |         |        |        |        |        |         | Age in \ | ears/    |           |           |           |           |           | Average      |
|-------------------|------------|---------|--------|--------|--------|--------|---------|----------|----------|-----------|-----------|-----------|-----------|-----------|--------------|
| County            | Total      | .4      |        | - 0    | 40.44  | 45.40  | 20.24   | 25.24    | 25.44    | 45.54     | 55.64     | 65.74     | 75.04     | 0.        | Age at       |
| -                 |            | <1      | 1-4    | 5-9    | 10-14  | 15-19  | 20-24   | 25-34    | 35-44    | 45-54     | 55-64     | 65-74     | 75-84     | 85+       | Death        |
| Barbour           | 199        | 1       | 0      | 0      | 0      | 1      | 2       | 4        | 8        | 10        | 29        | 41        | 56        | 47        | 71.7         |
| Berkeley          | 1,102      | 11      | 2      | 1      | 2      | 4      | 8       | 45       | 28       | 83        | 189       | 257       | 250       | 222       | 68.9         |
| Boone             | 326        | 1       | 0      | 0      | 0      | 1      | 1       | 10       | 16       | 34        | 54        | 74        | 78        | 57        | 68.8         |
| Braxton           | 198        | 1       | 0      | 1      | 0      | 0      | 0       | 5        | 8        | 15        | 37        | 57        | 39        | 35        | 68.9         |
| Brooke            | 307        | 2       | 0      | 0      | 0      | 1      | 0       | 3        | 6        | 9         | 41        | 56        | 83        | 106       | 76.3         |
| Cabell            | 1,338      | 13      | 0      | 0      | 2      | 2      | 8       | 48       | 71       | 101       | 206       | 237       | 311       | 339       | 70.0         |
| Calhoun           | 109        | 0       | 0      | 0      | 0      | 0      | 0       | 0        | 0        | 6         | 18        | 21        | 35        | 29        | 75.7         |
| Clay              | 136        | 1       | 0      | 0      | 0      | 1      | 0       | 1        | 8        | 10        | 23        | 28        | 34        | 30        | 70.7         |
| Doddridge         | 77         | 0       | 0      | 0      | 0      | 0      | 0       | 2        | 2        | 5         | 14        | 19        | 23        | 12        | 70.8         |
| Fayette           | 626        | 5       | 2      | 1      | 0      | 2      | 1       | 11       | 27       | 33        | 99        | 139       | 149       | 157       | 71.6         |
| Gilmer            | 92         | 0       | 0      | 0      | 0      | 0      | 0       | 2        | 0        | 14        | 10        | 16        | 28        | 22        | 73.1         |
| Grant             | 146        | 0       | 0      | 1      | 1      | 0      | 3       | 3        | 3        | 11        | 18        | 31        | 35        | 40        | 71.8         |
| Greenbrier        | 503        | 2       | 0      | 1      | 1      | 1      | 2       | 8        | 11       | 23        | 67        | 96        | 143       | 148       | 74.5         |
| Hampshire         | 246        | 5       | 0      | 1      | 1      | 0      | 4       | 3        | 6        | 28        | 27        | 65        | 59        | 47        | 68.8         |
| Hancock           | 443        | 1       | 0      | 0      | 0      | 0      | 2       | 3        | 14       | 17        | 73        | 87        | 99        | 147       | 74.9         |
| Hardy             | 170<br>868 | 0<br>3  | 1      | 0      | 0      | 2<br>5 | 1       | 1<br>14  | 4<br>24  | 10<br>57  | 19<br>128 | 34<br>178 | 47<br>199 | 51<br>253 | 74.3         |
| Harrison          |            |         | 1      | _      | -      | _      | 6       |          |          | _         | _         | _         |           |           | 72.8         |
| Jackson           | 384        | 2       | 0      | 0      | 1<br>0 | 1      | 6       | 5        | 10       | 14        | 54        | 75<br>109 | 108       | 108       | 73.6         |
| Jefferson         | 500        | 2<br>15 | _      | 0      | 2      | 3      | 3<br>19 | 15<br>71 | 16<br>94 | 33<br>174 | 73        | 558       | 125       | 121       | 71.5         |
| Kanawha           | 2,678      | _       | 2      | _      | 0      | 8<br>0 | _       |          | 94       |           | 357<br>29 | 558<br>50 | 655       | 723       | 72.0         |
| Lewis             | 251<br>311 | 4       | 0<br>1 | 0<br>1 | 0      | 2      | 0<br>2  | 3<br>8   | 9        | 19<br>27  | 56        | 64        | 70<br>69  | 67<br>71  | 72.6<br>69.7 |
| Lincoln           | 555        | 1<br>4  | 0      | 1      | 2      | 1      | 0       | 10       | 29       | 48        | 104       | 131       | 123       | 102       | 68.9         |
| Logan<br>McDowell | 372        | 2       | 0      | 1      | 0      | 2      | 1       | 7        | 15       | 43        | 67        | 86        | 85        | 63        | 68.5         |
| Marion            | 743        | 3       | 1      | 0      | 0      | 1      | 6       | 16       | 11       | 36        | 90        | 149       | 187       | 243       | 74.9         |
| Marshall          | 398        | 0       | 0      | 0      | 1      | 1      | 1       | 8        | 12       | 17        | 64        | 71        | 113       | 110       | 73.7         |
| Mason             | 374        | 2       | 1      | 0      | 0      | 0      | 3       | 13       | 14       | 29        | 59        | 81        | 83        | 89        | 70.2         |
| Mercer            | 892        | 4       | 2      | 0      | 0      | 4      | 4       | 16       | 37       | 57        | 134       | 181       | 220       | 233       | 71.9         |
| Mineral           | 340        | 0       | 0      | Ö      | 0      | 1      | 1       | 7        | 12       | 24        | 42        | 85        | 90        | 78        | 72.4         |
| Mingo             | 346        | 1       | ő      | Ö      | Ö      | Ō      | Ō       | 8        | 10       | 45        | 54        | 80        | 93        | 55        | 69.4         |
| Monongalia        | 732        | 13      | Ö      | Ö      | 1      | 1      | 6       | 15       | 19       | 49        | 88        | 137       | 172       | 231       | 72.8         |
| Monroe            | 194        | 0       | Ö      | Ö      | Ō      | Ō      | 1       | 2        | 3        | 5         | 36        | 27        | 52        | 68        | 75.8         |
| Morgan            | 231        | 1       | 0      | 0      | 0      | 0      | 0       | 4        | 8        | 12        | 40        | 49        | 57        | 60        | 72.4         |
| Nicholas          | 317        | 0       | 0      | 1      | 1      | 1      | 1       | 2        | 12       | 21        | 44        | 76        | 76        | 82        | 72.5         |
| Ohio              | 571        | 3       | 0      | 1      | 0      | 0      | 3       | 12       | 17       | 32        | 78        | 105       | 132       | 188       | 74.0         |
| Pendleton         | 98         | 1       | 0      | 0      | 0      | 1      | 2       | 0        | 1        | 4         | 14        | 24        | 21        | 30        | 74.1         |
| Pleasants         | 97         | 0       | 0      | 0      | 0      | 0      | 1       | 1        | 3        | 6         | 7         | 23        | 22        | 34        | 75.6         |
| Pocahontas        | 107        | 0       | 1      | 0      | 1      | 0      | 3       | 4        | 2        | 9         | 11        | 21        | 26        | 29        | 70.4         |
| Preston           | 387        | 1       | 1      | 1      | 2      | 0      | 4       | 12       | 5        | 16        | 47        | 87        | 113       | 98        | 72.9         |
| Putnam            | 603        | 2       | 0      | 0      | 2      | 0      | 4       | 11       | 22       | 38        | 82        | 133       | 150       | 159       | 72.4         |
| Raleigh           | 1,099      | 7       | 1      | 0      | 0      | 4      | 7       | 26       | 56       | 78        | 135       | 258       | 256       | 271       | 71.1         |
| Randolph          | 353        | 1       | 0      | 0      | 1      | 1      | 2       | 4        | 13       | 24        | 41        | 72        | 91        | 103       | 73.4         |
| Ritchie           | 133        | 0       | 0      | 0      | 0      | 0      | 1       | 3        | 1        | 8         | 18        | 33        | 31        | 38        | 74.4         |
| Roane             | 236        | 0       | 0      | 0      | 2      | 0      | 0       | 3        | 12       | 14        | 45        | 50        | 55        | 55        | 71.2         |
| Summers           | 183        | 0       | 0      | 0      | 0      | 0      | 0       | 5        | 6        | 10        | 33        | 46        | 48        | 35        | 71.6         |
| Taylor            | 208        | 0       | 0      | 0      | 0      | 0      | 3       | 3        | 3        | 11        | 32        | 46        | 45        | 65        | 74.0         |
| Tucker            | 98         | 1       | 0      | 0      | 0      | 0      | 0       | 1        | 2        | 8         | 7         | 23        | 33        | 23        | 74.1         |
| Tyler             | 117        | 0       | 0      | 0      | 0      | 0      | 1       | 3        | 0        | 5         | 21        | 26        | 34        | 27        | 73.3         |
| Upshur            | 254        | 3       | 0      | 0      | 0      | 0      | 3       | 2        | 4        | 11        | 27        | 62        | 71        | 71        | 74.1         |
| Wayne             | 534        | 1       | 0      | 1      | 0      | 0      | 1       | 11       | 23       | 38        | 73        | 119       | 138       | 129       | 72.0         |
| Webster           | 126        | 0       | 0      | 0      | 0      | 0      | 2       | 0        | 7        | 4         | 11        | 33        | 41        | 28        | 73.6         |
| Wetzel            | 235        | 0       | 0      | 0      | 0      | 1      | 2       | 5        | 5        | 11        | 28        | 53        | 63        | 67        | 74.3         |
| Wirt              | 64         | 0       | 0      | 0      | 1      | 0      | 0       | 0        | 3        | 4         | 10        | 14        | 17        | 15        | 72.1         |
| Wood              | 1,138      | 6       | 1      | 1      | 1      | 3      | 8       | 27       | 20       | 65<br>25  | 155       | 244       | 310       | 297       | 73.0         |
| Wyoming           | 317        | 2       | 0      | 0      | 0      | 1      | 0       | 5        | 9        | 25        | 62        | 85        | 81        | 47        | 69.7         |
| Total             | 23,462     | 128     | 17     | 14     | 25     | 57     | 139     | 511      | 770      | 1,540     | 3,380     | 5,002     | 5,824     | 6,055     | 72.0         |

#### Place Death Occurred by County of Residence West Virginia, 2018 Table 70

|                   |            |          |          |        | Place [   | Death Occurre | ed        |          |          |          |        |            |
|-------------------|------------|----------|----------|--------|-----------|---------------|-----------|----------|----------|----------|--------|------------|
| _                 |            | Out-of-  | En Route | Clinic | Licensed  | Other         |           |          | Named    |          |        |            |
| County            | WV         | State    | to       | or     | Nursing   | Personal      | Home      | Hospice  | Place or | Doctor's | Un-    | Total      |
|                   | Hospital   | Hospital | Hospital | Center | Home      | Care          | Home      | Care     | Address  | Office   | known  |            |
| Barbour           | 6.4        | 4        | 5        | 0      | 40        | 6             | 78        | 2        | 0        | 0        | 0      | 199        |
| Berkeley          | 64<br>305  | 114      | 5<br>1   | 0      | 40<br>142 | 45            | 78<br>347 | 2<br>148 | 0        | 0        | 0      | 1,102      |
| Boone             | 110        | 6        | 0        | 0      | 37        | 23            | 109       | 41       | 0        | 0        | 0      | 326        |
| Braxton           | 75         | 4        | 0        | 0      | 21        | 14            | 77        | 7        | 0        | 0        | 0      | 198        |
| Brooke            | 65         | 47       | 0        | 0      | 72        | 14            | 74        | 35       | 0        | 0        | 0      | 307        |
| Cabell            | 445        | 32       | 3        | 0      | 232       | 71            | 364       | 191      | ő        | Ö        | 0      | 1,338      |
| Calhoun           | 39         | 3        | Ö        | Ö      | 14        | 3             | 47        | 3        | ő        | ő        | 0      | 109        |
| Clay              | 36         | 3        | Ö        | 0      | 15        | 12            | 53        | 17       | Ö        | ő        | 0      | 136        |
| Doddridge         | 27         | 3        | Ö        | Ö      | 11        | 3             | 32        | 1        | Ö        | ő        | Ö      | 77         |
| Fayette           | 218        | 8        | 1        | Ö      | 78        | 46            | 146       | 129      | Ö        | Ö        | 0      | 626        |
| Gilmer            | 29         | 3        | 0        | Ö      | 14        | 6             | 39        | 1        | Ö        | Ö        | 0      | 92         |
| Grant             | 37         | 24       | 0        | 0      | 32        | 10            | 43        | 0        | 0        | 0        | 0      | 146        |
| Greenbrier        | 127        | 40       | 6        | 0      | 89        | 19            | 110       | 112      | 0        | 0        | 0      | 503        |
| Hampshire         | 34         | 46       | 0        | 0      | 38        | 23            | 92        | 13       | 0        | 0        | 0      | 246        |
| Hancock           | 93         | 94       | 0        | 0      | 102       | 18            | 104       | 32       | 0        | 0        | 0      | 443        |
| Hardy             | 24         | 32       | 0        | 0      | 41        | 12            | 54        | 7        | 0        | 0        | 0      | 170        |
| Harrison          | 287        | 15       | 4        | 0      | 181       | 37            | 326       | 18       | 0        | 0        | 0      | 868        |
| Jackson           | 126        | 13       | 0        | 0      | 75        | 25            | 113       | 32       | 0        | 0        | 0      | 384        |
| Jefferson         | 97         | 87       | 1        | 0      | 53        | 26            | 160       | 76       | 0        | 0        | 0      | 500        |
| Kanawha           | 793        | 47       | 2        | 0      | 350       | 119           | 723       | 644      | 0        | 0        | 0      | 2,678      |
| Lewis             | 100        | 6        | 2        | 0      | 41        | 11            | 90        | 1        | 0        | 0        | 0      | 251        |
| Lincoln           | 108        | 4        | 1        | 0      | 35        | 27            | 98        | 38       | 0        | 0        | 0      | 311        |
| Logan             | 222        | 41       | 1        | 0      | 55        | 23            | 135       | 78       | 0        | 0        | 0      | 555        |
| McDowell          | 121        | 46       | 2        | 0      | 47        | 21            | 124       | 11       | 0        | 0        | 0      | 372        |
| Marion            | 292        | 18       | 1        | 0      | 174       | 33            | 217       | 8        | 0        | 0        | 0      | 743        |
| Marshall<br>Mason | 137        | 19       | 2        | 0      | 73<br>67  | 9<br>27       | 129       | 29       | 0        | 0        | 0      | 398        |
| Mercer            | 121<br>341 | 39<br>61 | 1<br>7   | 0      | 67<br>158 | 34            | 98<br>262 | 21<br>29 | 0<br>0   | 0        | 0<br>0 | 374<br>892 |
| Mineral           | 45         | 95       | 0        | 0      | 71        | 13            | 105       | 11       | 0        | 0        | 0      | 340        |
| Mingo             | 67         | 85       | 9        | 0      | 31        | 17            | 109       | 28       | 0        | 0        | 0      | 346        |
| Monongalia        | 255        | 21       | 1        | 0      | 152       | 31            | 266       | 6        | 0        | 0        | 0      | 732        |
| Monroe            | 29         | 33       | 1        | Ö      | 42        | 11            | 56        | 22       | ő        | ő        | 0      | 194        |
| Morgan            | 26         | 42       | ō        | Ö      | 35        | 14            | 95        | 19       | Ö        | ő        | Ö      | 231        |
| Nicholas          | 118        | 7        | 1        | Ö      | 51        | 16            | 86        | 38       | Ö        | Ö        | 0      | 317        |
| Ohio              | 219        | 33       | 2        | 0      | 118       | 11            | 134       | 54       | 0        | 0        | 0      | 571        |
| Pendleton         | 8          | 23       | 0        | 0      | 24        | 7             | 36        | 0        | 0        | 0        | 0      | 98         |
| Pleasants         | 25         | 16       | 0        | 0      | 20        | 6             | 30        | 0        | 0        | 0        | 0      | 97         |
| Pocahontas        | 25         | 5        | 0        | 0      | 23        | 6             | 37        | 11       | 0        | 0        | 0      | 107        |
| Preston           | 133        | 14       | 3        | 0      | 75        | 8             | 151       | 3        | 0        | 0        | 0      | 387        |
| Putnam            | 191        | 14       | 4        | 0      | 92        | 23            | 162       | 117      | 0        | 0        | 0      | 603        |
| Raleigh           | 360        | 37       | 2        | 0      | 105       | 53            | 271       | 271      | 0        | 0        | 0      | 1,099      |
| Randolph          | 108        | 7        | 2        | 0      | 75<br>20  | 24            | 136       | 1        | 0        | 0        | 0      | 353        |
| Ritchie           | 42         | 12       | 0        | 0      | 30        | 5             | 44        | 0        | 0        | 0        | 0      | 133        |
| Roane<br>Summers  | 89<br>E1   | 3        | 1        | 0      | 24        | 7             | 80        | 32       | 0        | 0        | 0      | 236        |
| Taylor            | 51<br>76   | 9<br>5   | 2<br>1   | 0      | 29<br>32  | 8<br>11       | 53<br>83  | 31<br>0  | 0<br>0   | 0        | 0<br>0 | 183<br>208 |
| Tucker            | 22         | 6        | 0        | 0      | 32<br>30  | 2             | 37        | 1        | 0        | 0        | 0      | 208<br>98  |
| Tyler             | 46         | 5        | 0        | 0      | 30<br>17  | 9             | 39        | 1        | 0        | 0        | 0      | 98<br>117  |
| Upshur            | 90         | 3        | 1        | 0      | 48        | 12            | 98        | 2        | 0        | 0        | 0      | 254        |
| Wayne             | 156        | 40       | 1        | 0      | 66        | 21            | 178       | 72       | 0        | 0        | 0      | 534        |
| Webster           | 55         | 3        | 2        | 0      | 17        | 4             | 37        | 8        | ő        | Ö        | 0      | 126        |
| Wetzel            | 79         | 12       | 0        | 0      | 40        | 21            | 74        | 9        | Ö        | Ö        | 0      | 235        |
| Wirt              | 20         | 6        | Ö        | Ö      | 9         | 5             | 23        | 1        | Ö        | ő        | 0      | 64         |
| Wood              | 371        | 108      | 2        | Ö      | 248       | 43            | 364       | 2        | Ö        | Ö        | Ö      | 1,138      |
| Wyoming           | 102        | 11       | 1        | 0      | 33        | 10            | 103       | 57       | 0        | 0        | 0      | 317        |
| Total             | 7,281      | 1,514    | 76       | 0      | 3,824     | 1,115         | 7,131     | 2,521    | 0        | 0        | 0      | 23,462     |

West Virginia Bureau for Public Health Health Statistics Center, Vital Statistics System, 2022

Note: En Route to Hospital includes any patient status listed as Dead On Arrival.

#### Firearm Injury Deaths by Type of Injury and County West Virginia Residents, 2018 Table 71

|            |               |         | Intentional |                       |              |       |
|------------|---------------|---------|-------------|-----------------------|--------------|-------|
| County     | Unintentional | Suicide | Assault     | Legal<br>Intervention | Undetermined | Total |
| Barbour    | 0             | 5       | 1           | 0                     | 0            | 6     |
| Berkeley   | 0             | 16      | 3           | 0                     | 1            | 20    |
| Boone      | 0             | 2       | 0           | 0                     | 0            | 2     |
| Braxton    | 0             | 6       | 2           | 0                     | 0            | 8     |
| Brooke     | 0             | 1       | 0           | 0                     | 0            | 1     |
| Cabell     | 0             | 5       | 4           | 0                     | 1            | 10    |
| Calhoun    | 0             | 0       | 0           | 0                     | 0            | 0     |
| Clay       | 0             | 3       | 0           | 0                     | 1            | 4     |
| Doddridge  | 0             | 3       | 0           | 0                     | 0            | 3     |
| Favette    | 0             | 3       | 0           | 0                     | 1            | 4     |
| Gilmer     | 0             | 1       | 0           | 0                     | 0            | 1     |
| Grant      | 0             | 3       | 0           | 0                     | 0            | 3     |
| Greenbrier | 2             | 5       | 2           | 0                     | 0            | 9     |
| Hampshire  | 0             | 3       | 0           | 0                     | 0            | 3     |
| Hancock    | 0             | 5       | 1           | 0                     | 0            | 6     |
| Hardy      | 0             | 4       | 0           | 0                     | 0            | 4     |
| Harrison   | 1             | 11      | 3           | 1                     | 0            | 16    |
| Jackson    | 0             | 6       | 2           | 0                     | 0            | 8     |
| Jefferson  | 0             | 6       | 0           | 0                     | 0            | 6     |
| Kanawha    | 1             | 36      | 14          | 2                     | 0            | 53    |
| Lewis      | 0             | 3       | 0           | 0                     | 0            | 3     |
| Lincoln    | 0             | 6       | 0           | 0                     | 1            |       |
| Logan      | 0             | 2       | 2           | 0                     | 0            | 4     |
| McDowell   | 0             | 5       | 2           | 0                     | 0            | 7     |
| Marion     | 0             | 6       | 7           | 0                     | 0            | 13    |
| Marshall   | 0             | 8       | 0           | 0                     | 0            | 8     |
| Mason      | 0             | 8       | 1           | 0                     | 0            | 9     |
| Mercer     | 0             | 5       | 3           | 0                     | 0            | 8     |
| Mineral    | 0             | 4       | 0           | 0                     | 0            | 4     |
| Mingo      | 1             | 0       | 1           | 0                     | 0            | 2     |
| Monongalia | 0             | 11      | 1           | 1                     | 0            | 13    |
| Monroe     | 1             | 3       | 2           | 0                     | 0            | 6     |
| Morgan     | 0             | 2       | 0           | 0                     | 0            | 2     |
| Nicholas   | 0             | 6       | 0           | 0                     | 0            | 6     |
| Ohio       | 0             | 3       | 1           | 0                     | 0            | 4     |
| Pendleton  | 0             | 1       | 0           | 0                     | 0            | 1     |
| Pleasants  | 0             | 0       | 0           | 0                     | 0            | 0     |
| Pocahontas | 0             | 1       | 0           | 0                     | 0            | 1     |
| Preston    | 0             | 3       | 0           | 0                     | 0            | 3     |
| Putnam     | 0             | 5       | 0           | 0                     | 0            | 5     |
| Raleigh    | 0             | 15      | 4           | 0                     | 1            | 20    |
| Randolph   | 0             | 4       | 1           | 0                     | 0            | 5     |
| Ritchie    | 0             | 2       | 1           | 0                     | 0            | 3     |
| Roane      | 0             | 5       | 2           | 0                     | 0            | 7     |
| Summers    | 0             | 0       | 0           | 0                     | 0            | 0     |
| Taylor     | 0             | 1       | 1           | 0                     | 0            | 2     |
| Tucker     | 0             | 1       | 0           | 0                     | 0            | 1     |
| Tyler      | 0             | 2       | 0           | 0                     | 0            | 2     |
| Upshur     | 0             | 4       | 0           | 0                     | 0            | 4     |
| Wayne      | 0             | 5       | 2           | 0                     | 2            | 9     |
| Webster    | 0             | 0       | 3           | 0                     | 0            | 3     |
| Wetzel     | 0             | 1       | 0           | 0                     | 0            | 1     |
| Wirt       | 0             | 0       | 0           | 0                     | 0            | 0     |
| Wood       | 1             | 11      | 2           | 0                     | 0            | 14    |
| Wyoming    | 0             | 3       | 0           | 0                     | 0            | 3     |
| Total      | 7             | 260     | 68          | 4                     | 8            | 347   |

#### Motor Vehicle Accident Deaths by County Transportation Role of Decedent at the Time of Injury West Virginia Residents, 2018 Table 72

|            | Role                 | e of Decedent a | t the Time of In | jury        |                           |        |
|------------|----------------------|-----------------|------------------|-------------|---------------------------|--------|
| County     | Driver /<br>Operator | Passenger       | Pedestrian       | Other Roles | Unknown /<br>Not Reported | Total  |
| Barbour    | 1                    | 0               | 0                | 0           | 1                         | 2      |
| Berkeley   | 8                    | 1               | 2                | 0           | 3                         | 14     |
| Boone      | 5                    | 2               | 1                | 0           | 0                         | 8      |
| Braxton    | 5                    | 0               | 0                | 0           | 1                         | 6      |
| Brooke     | 1                    | 0               | 0                | 0           | 4                         | 5      |
| Cabell     | 9                    | 0               | 1                | 0           | 2                         | 12     |
| Calhoun    | 1                    | 0               | 0                | 0           | 0                         | 1      |
| Clay       | 3                    | 1               | 0                | 0           | 1                         | 5      |
| Doddridge  | 1                    | 0               | 0                | 0           | 0                         | 1      |
| Fayette    | 6                    | 3               | 0                | 0           | 1                         | 10     |
| Gilmer     | 0                    | 0               | 1                | 0           | 0                         | 1      |
| Grant      | 6                    | 2               | 0                | 0           | 0                         | 8      |
| Greenbrier | 2                    | 0               | 0                | 0           | 3                         | 5      |
| Hampshire  | 3                    | 2               | 1                | 0           | 1                         | 7      |
| Hancock    | 1                    | 0               | 0                | 0           | 3                         | 4      |
| Hardy      | 0                    | 1               | 0                | 0           | 1                         | 2      |
| Harrison   | 5                    | 5               | 1                | 0           | 1                         | 12     |
| Jackson    | 3                    | 1               | 0                | 0           | 1                         | 5      |
| Jefferson  | 3                    | 0               | 1                | 0           | 1                         | 5      |
| Kanawha    | 19                   | 7               | 8                | 0           | 6                         | 40     |
| Lewis      | 0                    | 0               | 0                | 0           | 1                         | 1      |
| Lincoln    | 6                    | 1               | 0                | 0           | 0                         | 7      |
| Logan      | 6                    | 1               | 0                | 0           | 0                         | ,<br>7 |
| McDowell   | 4                    | 0               | 1                | 0           | 3                         | 8      |
| Marion     | 2                    | 3               | 0                | 0           | 0                         | 5      |
| Marshall   | 1                    | 0               | 0                | 0           | 0                         | 1      |
| Mason      | 1                    | 0               | 0                | 1           | 0                         | 2      |
| Mercer     | 7                    | 3               | 3                | 0           | 2                         | 15     |
| Mineral    | 4                    | 0               | 0                | 0           | 0                         | 4      |
| Mingo      | 3                    | 0               | 1                | 0           | 1                         | 5      |
| Monongalia | 2                    | 3               | 1                | 1           | 0                         | 7      |
| Monroe     | 0                    | 1               | 0                | 0           | 4                         | 5      |
| Morgan     | 1                    | 2               | 1                | 0           | 1                         | 5      |
| Nicholas   | 4                    | 1               | 0                | 0           | 2                         | 7      |
| Ohio       | 1                    | 1               | 0                | 0           | 1                         | 3      |
| Pendleton  | 2                    | 0               | 0                | 0           | 0                         | 2      |
| Pleasants  | 1                    | 0               | 0                | 0           | 0                         | 1      |
| Pocahontas | 1                    | 1               | 2                | 0           | 1                         | 5      |
| Preston    | 1                    | 3               | 0                | 0           | 0                         | 4      |
| Putnam     | 6                    | 2               | 0                | 0           | 1                         | 9      |
| Raleigh    | 10                   | 2               | 2                | 0           | 1                         | 15     |
| Randolph   | 1                    | 0               | 0                | 0           | 4                         | 5      |
| Ritchie    | 3                    | 0               | 0                | 0           | 0                         | 3      |
| Roane      | 2                    | 4               | 0                | 0           | 0                         | 6      |
| Summers    | 3                    | 0               | 0                | 0           | 2                         | 5      |
| Taylor     | 2                    | 0               | 0                | 0           | 0                         | 2      |
| Tucker     | 0                    | 0               | 0                | 0           | 0                         | 0      |
| Tyler      | 2                    | 0               | 0                | 0           | 0                         | 2      |
| Upshur     | 2                    | 1               | 0                | 0           | 0                         | 3      |
| Wayne      | 6                    | 2               | 2                | 0           | 2                         | 12     |
| Webster    | 1                    | 0               | 0                | 0           | 0                         | 1      |
| Wetzel     | 5                    | 2               | 0                | 0           | 1                         | 8      |
| Wirt       | 1                    | 0               | 0                | 0           | 0                         | 1      |
| Wood       | 9                    | 1               | 0                | 0           | 1                         | 11     |
| Wyoming    | 1                    | 1               | 0                | 0           | 1                         | 3      |
| Total      | 183                  | 60              | 29               | 2           | 59                        | 333    |

#### Number and Rate of Resident Infant Deaths by County West Virginia, 2014-2018 Table 73

| Country    | 201    | .4    | 201    | 5     | 201    | 6     | 201    | 7     | 201    | 8     |
|------------|--------|-------|--------|-------|--------|-------|--------|-------|--------|-------|
| County     | Number | Rate* |
| Barbour    | 0      | 0.0   | 1      | 6.1   | 2      | 11.7  | 1      | 6.1   | 1      | 6.4   |
| Berkeley   | 14     | 10.3  | 7      | 5.1   | 6      | 4.3   | 9      | 6.6   | 11     | 7.4   |
| Boone      | 1      | 4.2   | 4      | 17.2  | 2      | 8.3   | 6      | 24.5  | 1      | 5.0   |
| Braxton    | 1      | 6.4   | 0      | 0.0   | 2      | 17.4  | 0      | 0.0   | 1      | 8.4   |
| Brooke     | 0      | 0.0   | 2      | 9.8   | 1      | 5.3   | 3      | 14.5  | 2      | 10.6  |
| Cabell     | 6      | 5.4   | 7      | 6.4   | 16     | 15.4  | 7      | 6.8   | 13     | 12.9  |
| Calhoun    | 0      | 0.0   | 0      | 0.0   | 0      | 0.0   | 3      | 56.6  | 0      | 0.0   |
| Clay       | 1      | 10.6  | 0      | 0.0   | 0      | 0.0   | 1      | 10.9  | 1      | 10.6  |
| Doddridge  | 2      | 30.3  | 0      | 0.0   | 0      | 0.0   | 0      | 0.0   | 0      | 0.0   |
| Fayette    | 2      | 3.9   | 2      | 4.0   | 7      | 15.5  | 1      | 2.3   | 5      | 11.9  |
| Gilmer     | 1      | 15.4  | 0      | 0.0   | 0      | 0.0   | 0      | 0.0   | 0      | 0.0   |
| Grant      | 0      | 0.0   | 1      | 7.5   | 1      | 8.8   | 0      | 0.0   | 0      | 0.0   |
| Greenbrier | 2      | 6.0   | 2      | 5.3   | 3      | 8.7   | 1      | 2.7   | 2      | 6.5   |
| Hampshire  | 2      | 8.5   | 2      | 8.2   | 1      | 5.3   | 0      | 0.0   | 5      | 21.7  |
| Hancock    | 3      | 10.3  | 1      | 3.7   | 0      | 0.0   | 1      | 3.9   | 1      | 4.0   |
| Hardy      | 0      | 0.0   | 1      | 6.7   | 1      | 5.9   | 3      | 19.0  | 0      | 0.0   |
| Harrison   | 8      | 10.1  | 4      | 5.0   | 5      | 6.8   | 6      | 8.4   | 3      | 4.2   |
| Jackson    | 1      | 3.1   | 6      | 17.8  | 2      | 6.5   | 1      | 3.5   | 2      | 6.4   |
| Jefferson  | 2      | 3.4   | 3      | 5.3   | 1      | 1.9   | 2      | 3.3   | 2      | 3.8   |
| Kanawha    | 11     | 5.1   | 4      | 1.9   | 14     | 7.1   | 17     | 8.8   | 15     | 8.1   |
| Lewis      | 3      | 15.0  | 2      | 9.6   | 1      | 5.3   | 7      | 45.8  | 4      | 22.7  |
| Lincoln    | 2      | 7.4   | 1      | 4.2   | 1      | 4.1   | 2      | 9.0   | 1      | 4.4   |
| Logan      | 1      | 2.6   | 4      | 11.3  | 3      | 8.4   | 3      | 8.2   | 4      | 11.9  |
| McDowell   | 2      | 8.9   | 3      | 14.2  | 2      | 9.0   | 3      | 16.0  | 2      | 11.5  |
|            | 4      |       | 5      |       | 4      |       | 5<br>5 |       | 3      |       |
| Marion     | 1      | 6.3   |        | 8.0   |        | 6.1   |        | 8.1   | 0      | 5.2   |
| Marshall   |        | 3.0   | 1      | 3.2   | 3      | 9.8   | 1      | 3.4   | _      | 0.0   |
| Mason      | 1      | 3.6   | 2      | 7.1   | 1      | 4.1   | 8      | 28.8  | 2      | 7.4   |
| Mercer     | 5      | 7.1   | 4      | 5.4   | 2      | 3.0   | 9      | 12.7  | 4      | 6.1   |
| Mineral    | 4      | 13.6  | 1      | 3.7   | 2      | 7.2   | 1      | 3.8   | 0      | 0.0   |
| Mingo      | 5      | 14.4  | 1      | 3.1   | 1      | 3.7   | 2      | 6.2   | 1      | 3.6   |
| Monongalia | 9      | 7.5   | 8      | 7.3   | 10     | 8.9   | 5      | 4.5   | 13     | 12.8  |
| Monroe     | 0      | 0.0   | 2      | 15.4  | 0      | 0.0   | 0      | 0.0   | 0      | 0.0   |
| Morgan     | 2      | 13.0  | 1      | 7.9   | 2      | 13.8  | 1      | 6.5   | 1      | 7.9   |
| Nicholas   | 1      | 3.8   | 5      | 18.2  | 2      | 7.5   | 1      | 3.8   | 0      | 0.0   |
| Ohio       | 0      | 0.0   | 5      | 10.6  | 3      | 7.2   | 3      | 7.4   | 3      | 7.4   |
| Pendleton  | 0      | 0.0   | 0      | 0.0   | 0      | 0.0   | 0      | 0.0   | 1      | 17.9  |
| Pleasants  | 0      | 0.0   | 1      | 11.6  | 0      | 0.0   | 0      | 0.0   | 0      | 0.0   |
| Pocahontas | 1      | 13.5  | 3      | 36.1  | 0      | 0.0   | 1      | 13.3  | 0      | 0.0   |
| Preston    | 1      | 2.8   | 5      | 15.5  | 5      | 14.8  | 1      | 3.1   | 1      | 3.0   |
| Putnam     | 3      | 4.7   | 4      | 6.7   | 1      | 1.8   | 0      | 0.0   | 2      | 3.9   |
| Raleigh    | 10     | 11.3  | 11     | 13.3  | 6      | 7.2   | 4      | 5.3   | 7      | 8.8   |
| Randolph   | 4      | 12.0  | 4      | 14.0  | 2      | 7.0   | 1      | 3.2   | 1      | 3.8   |
| Ritchie    | 3      | 29.1  | 0      | 0.0   | 0      | 0.0   | 0      | 0.0   | 0      | 0.0   |
| Roane      | 0      | 0.0   | 0      | 0.0   | 2      | 15.4  | 0      | 0.0   | 0      | 0.0   |
| Summers    | 3      | 30.6  | 0      | 0.0   | 0      | 0.0   | 0      | 0.0   | 0      | 0.0   |
| Taylor     | 2      | 12.5  | 2      | 10.4  | 5      | 29.1  | 0      | 0.0   | 0      | 0.0   |
| Tucker     | 2      | 29.4  | 1      | 15.9  | 1      | 13.5  | 1      | 15.6  | 1      | 17.9  |
| Tyler      | 0      | 0.0   | 1      | 11.9  | 1      | 10.5  | 0      | 0.0   | 0      | 0.0   |
| Upshur     | 2      | 7.2   | 3      | 12.1  | 1      | 3.4   | 3      | 12.9  | 3      | 12.0  |
| Wayne      | 2      | 4.5   | 2      | 4.8   | 4      | 9.3   | 3      | 8.0   | 1      | 2.7   |
| Webster    | 0      | 0.0   | 1      | 12.8  | 1      | 11.4  | 0      | 0.0   | 0      | 0.0   |
| Wetzel     | 0      | 0.0   | 2      | 11.2  | 0      | 0.0   | 2      | 13.2  | 0      | 0.0   |
| Wirt       | 1      | 17.2  | 0      | 0.0   | 0      | 0.0   | 0      | 0.0   | 0      | 0.0   |
| Wood       | 10     | 9.8   | 6      | 6.1   | 8      | 8.5   | 4      | 4.4   | 6      | 6.6   |
| Wyoming    | 3      | 12.8  | 1      | 4.7   | 1      | 5.1   | 0      | 0.0   | 2      | 10.8  |
| Total      | 144    | 7.1   | 139    | 7.0   | 139    | 7.3   | 133    | 7.1   | 128    | 7.0   |

West Virginia Bureau for Public Health

<sup>\*</sup>Infant death rate = (infant deaths/live births) X 1,000 in each respective county.

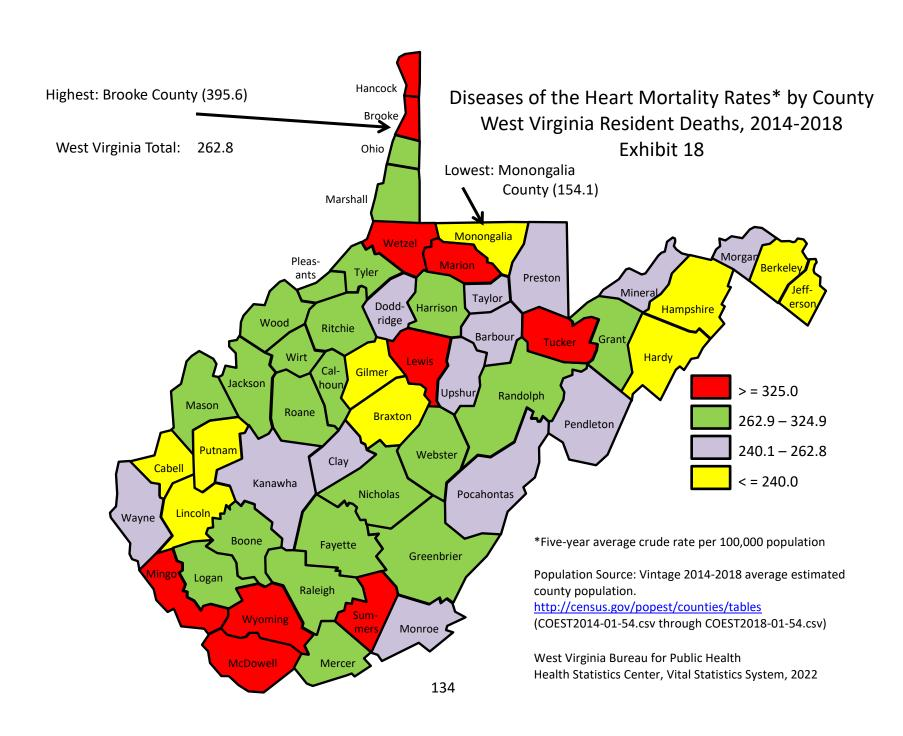
#### Number and Ratio of Resident Fetal Deaths by County West Virginia, 2014-2018 Table 74

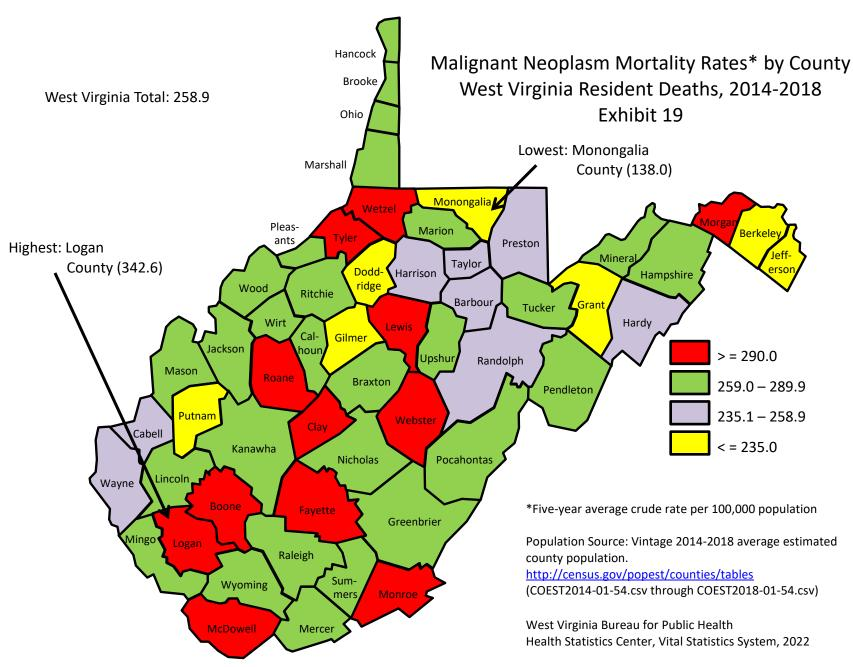
| County                | 201    | 4           | 201    | 5           | 201    | 6            | 201    | 7           | 201    | 8           |
|-----------------------|--------|-------------|--------|-------------|--------|--------------|--------|-------------|--------|-------------|
| County                | Number | Ratio*      | Number | Ratio*      | Number | Ratio*       | Number | Ratio*      | Number | Ratio*      |
| Barbour               | 2      | 11.6        | 0      | 0.0         | 0      | 0.0          | 2      | 12.1        | 0      | 0.0         |
| Berkeley              | 4      | 2.9         | 10     | 7.2         | 8      | 5.7          | 10     | 7.3         | 7      | 4.7         |
| Boone                 | 0      | 0.0         | 0      | 0.0         | 3      | 12.4         | 0      | 0.0         | 0      | 0.0         |
| Braxton               | 0      | 0.0         | 1      | 5.7         | 1      | 8.7          | 0      | 0.0         | 0      | 0.0         |
| Brooke                | 0      | 0.0         | 0      | 0.0         | 0      | 0.0          | 2      | 9.7         | 0      | 0.0         |
| Cabell                | 3      | 2.7         | 3      | 2.8         | 9      | 8.7          | 4      | 3.9         | 7      | 6.9         |
| Calhoun               | 0      | 0.0         | 0      | 0.0         | 0      | 0.0          | 0      | 0.0         | 2      | 37.7        |
| Clay                  | 0      | 0.0         | 1      | 8.8         | 0      | 0.0          | 0      | 0.0         | 0      | 0.0         |
| Doddridge             | 1 4    | 15.2        | 0<br>2 | 0.0         | 1<br>3 | 14.7         | 0<br>6 | 0.0         | 0<br>4 | 0.0<br>9.5  |
| Fayette<br>Gilmer     | 0      | 7.9<br>0.0  | 0      | 4.0<br>0.0  | 3<br>1 | 6.6<br>14.7  | 0      | 14.0<br>0.0 | 0      | 0.0         |
| Grant                 | 0      | 0.0         | 0      | 0.0         | 0      | 0.0          | 1      | 7.5         | 2      | 17.4        |
| Greenbrier            | 2      | 6.0         | 0      | 0.0         | 1      | 2.9          | 6      | 16.3        | 4      | 13.0        |
| Hampshire             | 0      | 0.0         | 1      | 4.1         | 0      | 0.0          | 2      | 9.3         | 2      | 8.7         |
| Hancock               | 2      | 6.9         | 0      | 0.0         | 2      | 9.2          | 2      | 7.9         | 3      | 12.1        |
| Hardy                 | 2      | 13.5        | 3      | 20.1        | 1      | 5.9          | 0      | 0.0         | 0      | 0.0         |
| Harrison              | 4      | 5.0         | 4      | 5.0         | 5      | 6.8          | 3      | 4.2         | 0      | 0.0         |
| Jackson               | 2      | 6.2         | 2      | 5.9         | 0      | 0.0          | 0      | 0.0         | 3      | 9.6         |
| Jefferson             | 0      | 0.0         | 3      | 5.3         | 3      | 5.6          | 2      | 3.3         | 1      | 1.9         |
| Kanawha               | 5      | 2.3         | 10     | 4.9         | 13     | 6.6          | 9      | 4.7         | 11     | 5.9         |
| Lewis                 | 0      | 0.0         | 3      | 14.4        | 0      | 0.0          | 1      | 6.5         | 1      | 5.7         |
| Lincoln               | 1      | 3.7         | 0      | 0.0         | 0      | 0.0          | 1      | 4.5         | 0      | 0.0         |
| Logan                 | 2      | 5.3         | 1      | 2.8         | 0      | 0.0          | 0      | 0.0         | 3      | 8.9         |
| McDowell              | 2      | 8.9         | 0      | 0.0         | 0      | 0.0          | 2      | 10.7        | 1      | 5.6         |
| Marion                | 3      | 4.8         | 1      | 1.6         | 0      | 0.0          | 6      | 9.7         | 5      | 8.7         |
| Marshall              | 3      | 8.9         | 2      | 6.3         | 2      | 6.5          | 0      | 0.0         | 4      | 14.3        |
| Mason                 | 2      | 7.1         | 0      | 0.0         | 0      | 0.0          | 1      | 3.6         | 2      | 7.4         |
| Mercer                | 2      | 2.8         | 5      | 6.8         | 5      | 7.6          | 7      | 9.9         | 4      | 6.1         |
| Mineral               | 0      | 0.0         | 1      | 3.7         | 2      | 7.2          | 1      | 3.8         | 2      | 8.0         |
| Mingo                 | 2      | 5.8         | 3      | 9.4         | 1      | 3.7          | 1      | 3.1         | 1      | 3.6         |
| Monongalia            | 5      | 4.2         | 2      | 1.8         | 4      | 3.6          | 2      | 1.8         | 3      | 3.0         |
| Monroe                | 2      | 15.9        | 0      | 0.0         | 1      | 7.6          | 0      | 0.0         | 1      | 7.9         |
| Morgan                | 1      | 6.5         | 1      | 7.9         | 0      | 0.0          | 1      | 6.5         | 0      | 0.0         |
| Nicholas              | 0      | 0.0         | 4      | 14.6        | 1      | 3.7          | 2      | 7.6         | 1      | 4.3         |
| Ohio                  | 0      | 0.0         | 2      | 4.3         | 3      | 7.2          | 1      | 2.5         | 0      | 0.0         |
| Pendleton             | 0      | 0.0         | 1      | 16.1        | 1      | 13.3         | 1      | 15.9        | 1      | 17.9        |
| Pleasants             | 0      | 0.0         | 0<br>1 | 0.0         | 0      | 0.0          | 2<br>2 | 28.2        | 1<br>2 | 13.3        |
| Pocahontas<br>Preston | 1      | 40.5<br>2.8 | 1      | 12.0<br>3.1 | 1<br>4 | 11.0<br>11.9 | 1      | 26.7<br>3.1 | 2      | 26.7<br>6.0 |
| Putnam                | 1      | 1.6         | 2      | 3.3         | 1      | 1.8          | 0      | 0.0         | 2      | 3.9         |
| Raleigh               | 7      | 7.9         | 4      | 4.9         | 5      | 6.0          | 7      | 9.2         | 4      | 5.0         |
| Randolph              | 2      | 6.0         | 0      | 0.0         | 0      | 0.0          | 3      | 9.5         | 2      | 7.7         |
| Ritchie               | 0      | 0.0         | 0      | 0.0         | Ö      | 0.0          | 0      | 0.0         | 0      | 0.0         |
| Roane                 | Ö      | 0.0         | Ö      | 0.0         | Ö      | 0.0          | 0      | 0.0         | 1      | 7.5         |
| Summers               | 4      | 40.8        | 1      | 8.3         | 0      | 0.0          | 1      | 9.8         | 1      | 9.9         |
| Taylor                | 0      | 0.0         | 0      | 0.0         | 1      | 5.8          | 1      | 7.1         | 2      | 13.7        |
| Tucker                | 0      | 0.0         | 0      | 0.0         | 0      | 0.0          | 0      | 0.0         | 0      | 0.0         |
| Tyler                 | 0      | 0.0         | 0      | 0.0         | 1      | 10.5         | 1      | 13.0        | 0      | 0.0         |
| Upshur                | 5      | 18.1        | 1      | 4.0         | 1      | 3.4          | 2      | 8.6         | 2      | 8.0         |
| Wayne                 | 0      | 0.0         | 2      | 4.8         | 2      | 4.7          | 5      | 13.3        | 2      | 5.3         |
| Webster               | 2      | 21.3        | 0      | 0.0         | 0      | 0.0          | 2      | 27.8        | 0      | 0.0         |
| Wetzel                | 0      | 0.0         | 0      | 0.0         | 1      | 5.9          | 0      | 0.0         | 0      | 0.0         |
| Wirt                  | 0      | 0.0         | 0      | 0.0         | 1      | 18.2         | 0      | 0.0         | 1      | 18.2        |
| Wood                  | 3      | 2.9         | 5      | 5.1         | 5      | 5.3          | 2      | 2.2         | 3      | 3.3         |
| Wyoming               | 3      | 12.8        | 3      | 14.2        | 2      | 10.2         | 2      | 10.4        | 3      | 16.2        |
| Total                 | 87     | 4.3         | 86     | 4.3         | 96     | 5.0          | 107    | 5.7         | 103    | 5.6         |

West Virginia Bureau for Public Health

Health Statistics Center, Vital Statistics System, 2022

<sup>\*</sup>Fetal death ratio = (fetal deaths/live births) X 1,000 in each respective county.





|   | Number and Rate by County |       |        |       |        |       |        |       |
|---|---------------------------|-------|--------|-------|--------|-------|--------|-------|
| Selected Causes of Death                                      | Barb                      | our   | Berke  |       | Воог   | -     | Braxt  | on    |
|   | Number                    | Rate  | Number | Rate  | Number | Rate  | Number | Rate  |
| Fetal Deaths  | 0                         | 0.0   | 7      | 4.7   | 0      | 0.0   | 0      | 0.0   |
| Total Deaths, All Causes                                      | 199                       | 12.0  | 1,102  | 9.4   | 326    | 14.9  | 198    | 14.1  |
| Deaths Under One Year   | 1                         | 6.4   | 11     | 7.4   | 1      | 5.0   | 1      | 8.4   |
| Deaths Under 28 Days  | 1                         | 6.4   | 6      | 4.0   | 1      | 5.0   | 0      | 0.0   |
| Tuberculosis  | 0                         | 0.0   | 0      | 0.0   | 0      | 0.0   | 0      | 0.0   |
| Septicemia  | 3                         | 18.1  | 21     | 17.9  | 8      | 36.4  | 5      | 35.5  |
| Human Immunodeficiency Virus Infection                        | 0                         | 0.0   | 1      | 0.9   | 2      | 9.1   | 0      | 0.0   |
| Malignant Neoplasms   | 43                        | 260.1 | 243    | 207.5 | 64     | 291.6 | 37     | 262.6 |
| of Digestive Organs   | 13                        | 78.6  | 48     | 41.0  | 17     | 77.4  | 14     | 99.4  |
| Colon   | 5                         | 30.2  | 17     | 14.5  | 4      | 18.2  | 3      | 21.3  |
| Pancreas  | 3                         | 18.1  | 12     | 10.2  | 2      | 9.1   | 4      | 28.4  |
| of Respiratory and Intrathoracic Organs                       | 10                        | 60.5  | 77     | 65.7  | 19     | 86.6  | 12     | 85.2  |
| Trachea, Bronchus and Lung                                    | 10                        | 60.5  | 72     | 61.5  | 19     | 86.6  | 11     | 78.1  |
| of Breast   | 3                         | 18.1  | 17     | 14.5  | 6      | 27.3  | 0      | 0.0   |
| of Genitourinary Organs                                       | 6                         | 36.3  | 36     | 30.7  | 10     | 45.6  | 5      | 35.5  |
| Cervix Uteri  | 0                         | 0.0   | 2      | 1.7   | 2      | 9.1   | 0      | 0.0   |
| Ovary   | 0                         | 0.0   | 7      | 6.0   | 2      | 9.1   | 0      | 0.0   |
| Prostate  | 4                         | 24.2  | 9      | 7.7   | 0      | 0.0   | 1      | 7.1   |
| Bladder   | 1                         | 6.0   | 9      | 7.7   | 1      | 4.6   | 3      | 21.3  |
| All Other (Malignant Neoplasms)                               | 11                        | 66.5  | 65     | 55.5  | 12     | 54.7  | 6      | 42.6  |
| Benign Neoplasms, Carcinoma in Situ and Unspecified Neoplasms | 0                         | 0.0   | 3      | 2.6   | 2      | 9.1   | 2      | 14.2  |
| Diabetes Mellitus   | 5                         | 30.2  | 42     | 35.9  | 15     | 68.3  | 9      | 63.9  |
| Dementia  | 8                         | 48.4  | 29     | 24.8  | 9      | 41.0  | 7      | 49.7  |
| Alzheimer's Disease   | 8                         | 48.4  | 24     | 20.5  | 11     | 50.1  | 1      | 7.1   |
| Major Cardiovascular Disease                                  | 53                        | 320.5 | 269    | 229.7 | 71     | 323.4 | 38     | 269.7 |
| Diseases of the Heart   | 39                        | 235.9 | 200    | 170.8 | 56     | 255.1 | 33     | 234.2 |
| Ischemic Heart Disease  | 26                        | 157.2 | 121    | 103.3 | 35     | 159.4 | 22     | 156.2 |
| Essential Hypertension and Hypertensive Renal Disease         | 5                         | 30.2  | 13     | 11.1  | 2      | 9.1   | 1      | 7.1   |
| Cerebrovascular Diseases (Stroke)                             | 6                         | 36.3  | 51     | 43.5  | 9      | 41.0  | 3      | 21.3  |
| Arteriosclerosis  | 2                         | 12.1  | 0      | 0.0   | 0      | 0.0   | 0      | 0.0   |
| Other Diseases of Arteries, Arterioles and Capillaries        | 1                         | 6.0   | 5      | 4.3   | 4      | 18.2  | 1      | 7.1   |
| Influenza and Pneumonia                                       | 0                         | 0.0   | 23     | 19.6  | 6      | 27.3  | 4      | 28.4  |
| Influenza   | 0                         | 0.0   | 4      | 3.4   | 2      | 9.1   | 2      | 14.2  |
| Pneumonia   | 0                         | 0.0   | 19     | 16.2  | 4      | 18.2  | 2      | 14.2  |
| Chronic Lower Respiratory Diseases                            | 23                        | 139.1 | 70     | 59.8  | 31     | 141.2 | 19     | 134.9 |
| Bronchitis, Emphysema and Asthma                              | 0                         | 0.0   | 4      | 3.4   | 0      | 0.0   | 4      | 28.4  |
| Lung Diseases due to External Agents                          | 3                         | 18.1  | 6      | 5.1   | 6      | 27.3  | 2      | 14.2  |
| Coal Worker's Pneumoconiosis                                  | 0                         | 0.0   | 0      | 0.0   | 3      | 13.7  | 0      | 0.0   |
| Chronic Liver Disease and Cirrhosis                           | 4                         | 24.2  | 13     | 11.1  | 7      | 31.9  | 4      | 28.4  |
| Nephritis, Nephrotic Syndrome and Nephrosis                   | 5                         | 30.2  | 25     | 21.3  | 9      | 41.0  | 4      | 28.4  |
| Congenital Malformations                                      | 1                         | 6.0   | 8      | 6.8   | 2      | 9.1   | 1      | 7.1   |
| Ill-Defined and Unknown Causes of Death                       | 3                         | 18.1  | 20     | 17.1  | 7      | 31.9  | 3      | 21.3  |
| Accidents, All Forms  | 10                        | 60.5  | 109    | 93.1  | 37     | 168.6 | 22     | 156.2 |
| Motor Vehicle   | 2                         | 12.1  | 14     | 12.0  | 8      | 36.4  | 6      | 42.6  |
| Falls   | 3                         | 18.1  | 22     | 18.8  | 2      | 9.1   | 2      | 14.2  |
| Drownings   | 0                         | 0.0   | 1      | 0.9   | 2      | 9.1   | 0      | 0.0   |
| Smoke, Fires and Flames                                       | 0                         | 0.0   | 2      | 1.7   | 0      | 0.0   | 3      | 21.3  |
| Poisonings  | 3                         | 18.1  | 64     | 54.6  | 24     | 109.3 | 6      | 42.6  |
| Other Accidents   | 2                         | 12.1  | 6      | 5.1   | 1      | 4.6   | 5      | 35.5  |
| Intentional Self-Harm (Suicide)                               | 7                         | 42.3  | 24     | 20.5  | 2      | 9.1   | 6      | 42.6  |
| Assault (Homicide)  | 1                         | 6.0   | 5      | 4.3   | 2      | 9.1   | 2      | 14.2  |
| Injury Undetermined Whether Accidental or Purposely Inflicted | 1                         | 6.0   | 4      | 3.4   | 1      | 4.6   | 1      | 7.1   |
| All Other Causes (Residual)                                   | 21                        | 127.0 | 163    | 139.2 | 34     | 154.9 | 31     | 220.0 |

All Other Causes (Residual)
West Virginia Bureau for Public Health

Health Statistics Center, Vital Statistics System, 2022

|   |         |                | Numl      | per and F     | Rate by Cou | nty           |          |               |
|---|---------|----------------|-----------|---------------|-------------|---------------|----------|---------------|
| Selected Causes of Death  | Broo    | ke             | Cabe      |               | Calho       |               | Cla      | v             |
| 33.55550 33.355 37.2533.1   | Number  | Rate           | Number    | Rate          | Number      | Rate          | Number   | Rate          |
| Fetal Deaths  | 0       | 0.0            | 7         | 6.9           | 2           | 37.7          | 0        | 0.0           |
| Total Deaths, All Causes  | 307     | 13.8           | 1,338     | 14.4          | 109         | 15.0          | 136      | 15.8          |
| Deaths Under One Year   | 2       | 10.6           | 13        | 12.9          | 0           | 0.0           | 1        | 10.6          |
| Deaths Under 28 Days  | 1       | 5.3            | 10        | 9.9           | 0           | 0.0           | 0        | 0.0           |
| Tuberculosis  | 0       | 0.0            | 0         | 0.0           | 0           | 0.0           | 0        | 0.0           |
| Septicemia  | 10      | 45.0           | 20        | 21.5          | 3           | 41.4          | 1        | 11.6          |
| Human Immunodeficiency Virus Infection  | 0       | 0.0            | 1         | 1.1           | 0           | 0.0           | 0        | 0.0           |
| Malignant Neoplasms   | 56      | 252.2          | 228       | 244.6         | 24          | 330.9         | 25       | 289.6         |
| of Digestive Organs   | 12      | 54.0           | 59        | 63.3          | 4           | 55.1          | 4        | 46.3          |
| Colon   | 4       | 18.0           | 19        | 20.4          | 2           | 27.6          | 0        | 0.0           |
| Pancreas  | 3       | 13.5           | 19        | 20.4          | 0           | 0.0           | 0        | 0.0           |
| of Respiratory and Intrathoracic Organs   | 21      | 94.6           | 73        | 78.3          | 9           | 124.1         | 10       | 115.8         |
| Trachea, Bronchus and Lung  | 21      | 94.6           | 66        | 70.8          | 8           | 110.3         | 10       | 115.8         |
| of Breast   | 4       | 18.0           | 13        | 13.9          | 1           | 13.8          | 1        | 11.6          |
| of Genitourinary Organs   | 9       | 40.5           | 28        | 30.0          | 2           | 27.6          | 3        | 34.8          |
| Cervix Uteri  | 1       | 4.5            | 1         | 1.1           | 2           | 27.6          | 0        | 0.0           |
| Ovary   | 1       | 4.5            | 3         | 3.2           | 0           | 0.0           | 0        | 0.0           |
| Prostate  | 2       | 9.0            | 5         | 5.4           | 0           | 0.0           | 1        | 11.6          |
| Bladder   | 1       | 4.5            | 9         | 9.7           | 0           | 0.0           | 0        | 0.0           |
| All Other (Malignant Neoplasms)   | 10      | 45.0           | 55        | 59.0          | 8           | 110.3         | 7        | 81.1          |
| Benign Neoplasms, Carcinoma in Situ and Unspecified Neoplasms                   | 1       | 4.5            | 5         | 5.4           | 0           | 0.0           | 2        | 23.2          |
| Diabetes Mellitus   | 8       | 36.0           | 53        | 56.9          | 2           | 27.6          | 11       | 127.4         |
| Dementia  | 18      | 81.1           | 74        | 79.4          | 2           | 27.6          | 7        | 81.1          |
| Alzheimer's Disease   | 7       | 31.5           | 41        | 44.0          | 5           | 68.9          | 8        | 92.7          |
| Major Cardiovascular Disease  | 98      | 441.4          | 321       | 344.3         | 32          | 441.1         | 36       | 417.1         |
| Diseases of the Heart<br>Ischemic Heart Disease                                 | 88      | 396.3<br>292.8 | 242       | 259.6         | 28          | 386.0         | 26<br>13 | 301.2         |
| Ischemic Heart Disease<br>Essential Hypertension and Hypertensive Renal Disease | 65<br>2 | 9.0            | 150<br>16 | 160.9<br>17.2 | 18<br>3     | 248.1<br>41.4 | 3        | 150.6<br>34.8 |
| Cerebrovascular Diseases (Stroke)   | 8       | 36.0           | 55        | 59.0          | 1           | 13.8          | 6        | 69.5          |
| Arteriosclerosis  | 0       | 0.0            | 0         | 0.0           | 0           | 0.0           | 0        | 0.0           |
| Other Diseases of Arteries, Arterioles and Capillaries                          | 0       | 0.0            | 8         | 8.6           | 0           | 0.0           | 1        | 11.6          |
| Influenza and Pneumonia   | 14      | 63.1           | 22        | 23.6          | 2           | 27.6          | 2        | 23.2          |
| Influenza   | 1       | 4.5            | 7         | 7.5           | 2           | 27.6          | 0        | 0.0           |
| Pneumonia   | 13      | 58.6           | 15        | 16.1          | 0           | 0.0           | 2        | 23.2          |
| Chronic Lower Respiratory Diseases  | 20      | 90.1           | 87        | 93.3          | 4           | 55.1          | 8        | 92.7          |
| Bronchitis, Emphysema and Asthma  | 0       | 0.0            | 3         | 3.2           | 2           | 27.6          | 2        | 23.2          |
| Lung Diseases due to External Agents  | 1       | 4.5            | 8         | 8.6           | 1           | 13.8          | 0        | 0.0           |
| Coal Worker's Pneumoconiosis  | 0       | 0.0            | 0         | 0.0           | 0           | 0.0           | 0        | 0.0           |
| Chronic Liver Disease and Cirrhosis   | 1       | 4.5            | 18        | 19.3          | 4           | 55.1          | 1        | 11.6          |
| Nephritis, Nephrotic Syndrome and Nephrosis                                     | 10      | 45.0           | 34        | 36.5          | 2           | 27.6          | 1        | 11.6          |
| Congenital Malformations  | 0       | 0.0            | 8         | 8.6           | 0           | 0.0           | 1        | 11.6          |
| III-Defined and Unknown Causes of Death   | 4       | 18.0           | 23        | 24.7          | 0           | 0.0           | 3        | 34.8          |
| Accidents, All Forms  | 18      | 81.1           | 167       | 179.1         | 5           | 68.9          | 13       | 150.6         |
| Motor Vehicle   | 5       | 22.5           | 12        | 12.9          | 1           | 13.8          | 5        | 57.9          |
| Falls   | 6       | 27.0           | 28        | 30.0          | 1           | 13.8          | 0        | 0.0           |
| Drownings   | 0       | 0.0            | 0         | 0.0           | 0           | 0.0           | 1        | 11.6          |
| Smoke, Fires and Flames   | 0       | 0.0            | 0         | 0.0           | 0           | 0.0           | 0        | 0.0           |
| Poisonings  | 7       | 31.5           | 116       | 124.4         | 3           | 41.4          | 5        | 57.9          |
| Other Accidents   | 0       | 0.0            | 11        | 11.8          | 0           | 0.0           | 2        | 23.2          |
| Intentional Self-Harm (Suicide)   | 1       | 4.5            | 14        | 15.0          | 0           | 0.0           | 3        | 34.8          |
| Assault (Homicide)  | 0       | 0.0            | 4         | 4.3           | 0           | 0.0           | 0        | 0.0           |
| Injury Undetermined Whether Accidental or Purposely Inflicted                   | 0       | 0.0            | 2         | 2.1           | 0           | 0.0           | 1        | 11.6          |
| All Other Causes (Residual)   | 40      | 180.2          | 208       | 223.1         | 23          | 317.1         | 13       | 150.6         |

West Virginia Bureau for Public Health

Health Statistics Center, Vital Statistics System, 2022

|   |        | Number and Rate by County |        |       |        |       |        |       |  |
|---|--------|---------------------------|--------|-------|--------|-------|--------|-------|--|
| Selected Causes of Death                                      | Doddr  | idge                      | Faye   | tte   | Gilm   | er    | Grai   | nt    |  |
|   | Number | Rate                      | Number | Rate  | Number | Rate  | Number | Rate  |  |
| Fetal Deaths  | 0      | 0.0                       | 4      | 9.5   | 0      | 0.0   | 2      | 17.4  |  |
| Total Deaths, All Causes                                      | 77     | 9.2                       | 626    | 14.6  | 92     | 11.5  | 146    | 12.6  |  |
| Deaths Under One Year   | 0      | 0.0                       | 5      | 11.9  | 0      | 0.0   | 0      | 0.0   |  |
| Deaths Under 28 Days  | 0      | 0.0                       | 3      | 7.2   | 0      | 0.0   | 0      | 0.0   |  |
| Tuberculosis  | 0      | 0.0                       | 0      | 0.0   | 0      | 0.0   | 0      | 0.0   |  |
| Septicemia  | 0      | 0.0                       | 14     | 32.5  | 2      | 24.9  | 1      | 8.6   |  |
| Human Immunodeficiency Virus Infection                        | 0      | 0.0                       | 0      | 0.0   | 0      | 0.0   | 0      | 0.0   |  |
| Malignant Neoplasms   | 18     | 214.1                     | 130    | 302.2 | 20     | 249.2 | 25     | 215.0 |  |
| of Digestive Organs   | 4      | 47.6                      | 27     | 62.8  | 3      | 37.4  | 4      | 34.4  |  |
| Colon   | 1      | 11.9                      | 11     | 25.6  | 2      | 24.9  | 2      | 17.2  |  |
| Pancreas  | 2      | 23.8                      | 4      | 9.3   | 1      | 12.5  | 1      | 8.6   |  |
| of Respiratory and Intrathoracic Organs                       | 6      | 71.4                      | 51     | 118.6 | 7      | 87.2  | 7      | 60.2  |  |
| Trachea, Bronchus and Lung                                    | 5      | 59.5                      | 48     | 111.6 | 7      | 87.2  | 6      | 51.6  |  |
| of Breast   | 1      | 11.9                      | 6      | 13.9  | 1      | 12.5  | 0      | 0.0   |  |
| of Genitourinary Organs                                       | 1      | 11.9                      | 14     | 32.5  | 6      | 74.8  | 5      | 43.0  |  |
| Cervix Uteri  | 0      | 0.0                       | 0      | 0.0   | 1      | 12.5  | 2      | 17.2  |  |
| Ovary   | 0      | 0.0                       | 4      | 9.3   | 2      | 24.9  | 1      | 8.6   |  |
| Prostate  | 1      | 11.9                      | 3      | 7.0   | 1      | 12.5  | 1      | 8.6   |  |
| Bladder   | 0      | 0.0                       | 2      | 4.6   | 1      | 12.5  | 1      | 8.6   |  |
| All Other (Malignant Neoplasms)                               | 6      | 71.4                      | 32     | 74.4  | 3      | 37.4  | 9      | 77.4  |  |
| Benign Neoplasms, Carcinoma in Situ and Unspecified Neoplasms | 0      | 0.0                       | 1      | 2.3   | 0      | 0.0   | 0      | 0.0   |  |
| Diabetes Mellitus   | 1      | 11.9                      | 24     | 55.8  | 4      | 49.8  | 5      | 43.0  |  |
| Dementia  | 1      | 11.9                      | 30     | 69.7  | 0      | 0.0   | 2      | 17.2  |  |
| Alzheimer's Disease   | 2      | 23.8                      | 12     | 27.9  | 4      | 49.8  | 2      | 17.2  |  |
| Major Cardiovascular Disease                                  | 20     | 237.9                     | 172    | 399.8 | 33     | 411.2 | 56     | 481.7 |  |
| Diseases of the Heart   | 16     | 190.3                     | 133    | 309.2 | 27     | 336.4 | 37     | 318.3 |  |
| Ischemic Heart Disease  | 11     | 130.9                     | 94     | 218.5 | 21     | 261.6 | 24     | 206.4 |  |
| Essential Hypertension and Hypertensive Renal Disease         | 0      | 0.0                       | 4      | 9.3   | 3      | 37.4  | 2      | 17.2  |  |
| Cerebrovascular Diseases (Stroke)                             | 3      | 35.7                      | 33     | 76.7  | 2      | 24.9  | 7      | 60.2  |  |
| Arteriosclerosis  | 0      | 0.0                       | 1      | 2.3   | 0      | 0.0   | 6      | 51.6  |  |
| Other Diseases of Arteries, Arterioles and Capillaries        | 1      | 11.9                      | 1      | 2.3   | 1      | 12.5  | 4      | 34.4  |  |
| Influenza and Pneumonia                                       | 2      | 23.8                      | 18     | 41.8  | 1      | 12.5  | 1      | 8.6   |  |
| Influenza   | 1      | 11.9                      | 3      | 7.0   | 0      | 0.0   | 0      | 0.0   |  |
| Pneumonia   | 1      | 11.9                      | 15     | 34.9  | 1      | 12.5  | 1      | 8.6   |  |
| Chronic Lower Respiratory Diseases                            | 3      | 35.7                      | 38     | 88.3  | 9      | 112.1 | 9      | 77.4  |  |
| Bronchitis, Emphysema and Asthma                              | 0      | 0.0                       | 4      | 9.3   | 0      | 0.0   | 0      | 0.0   |  |
| Lung Diseases due to External Agents                          | 0      | 0.0                       | 4      | 9.3   | 0      | 0.0   | 1      | 8.6   |  |
| Coal Worker's Pneumoconiosis                                  | 0      | 0.0                       | 2      | 4.6   | 0      | 0.0   | 0      | 0.0   |  |
| Chronic Liver Disease and Cirrhosis                           | 3      | 35.7                      | 4      | 9.3   | 2      | 24.9  | 1      | 8.6   |  |
| Nephritis, Nephrotic Syndrome and Nephrosis                   | 2      | 23.8                      | 7      | 16.3  | 0      | 0.0   | 4      | 34.4  |  |
| Congenital Malformations                                      | 0      | 0.0                       | 2      | 4.6   | 0      | 0.0   | 0      | 0.0   |  |
| III-Defined and Unknown Causes of Death                       | 1      | 11.9                      | 6      | 13.9  | 0      | 0.0   | 5      | 43.0  |  |
| Accidents, All Forms  | 5      | 59.5                      | 54     | 125.5 | 2      | 24.9  | 16     | 137.6 |  |
| Motor Vehicle   | 1      | 11.9                      | 10     | 23.2  | 1      | 12.5  | 8      | 68.8  |  |
| Falls   | 2      | 23.8                      | 14     | 32.5  | 0      | 0.0   | 0      | 0.0   |  |
| Drownings   | 0      | 0.0                       | 1      | 2.3   | 0      | 0.0   | 0      | 0.0   |  |
| Smoke, Fires and Flames                                       | 0      | 0.0                       | 1      | 2.3   | 0      | 0.0   | 0      | 0.0   |  |
| Poisonings  | 0      | 0.0                       | 24     | 55.8  | 1      | 12.5  | 6      | 51.6  |  |
| Other Accidents   | 2      | 23.8                      | 4      | 9.3   | 0      | 0.0   | 2      | 17.2  |  |
| Intentional Self-Harm (Suicide)                               | 3      | 35.7                      | 6      | 13.9  | 1      | 12.5  | 3      | 25.8  |  |
| Assault (Homicide)  | 0      | 0.0                       | 1      | 2.3   | 0      | 0.0   | 0      | 0.0   |  |
| Injury Undetermined Whether Accidental or Purposely Inflicted | 0      | 0.0                       | 2      | 4.6   | 0      | 0.0   | 2      | 17.2  |  |
| All Other Causes (Residual)                                   | 16     | 190.3                     | 101    | 234.8 | 14     | 174.4 | 13     | 111.8 |  |

West Virginia Bureau for Public Health

Health Statistics Center, Vital Statistics System, 2022

|  |         |             | Numb   | er and F    | Rate by Cou | nty         |         |             |
|--|---------|-------------|--------|-------------|-------------|-------------|---------|-------------|
| Selected Causes of Death   | Greenl  | orier       | Hamps  | hire        | Hance       | ock         | Hard    | vb          |
|  | Number  | Rate        | Number | Rate        | Number      | Rate        | Number  | Rate        |
| Fetal Deaths   | 4       | 13.0        | 2      | 8.7         | 3           | 12.1        | 0       | 0.0         |
| Total Deaths, All Causes   | 503     | 14.5        | 246    | 10.5        | 443         | 15.2        | 170     | 12.3        |
| Deaths Under One Year  | 2       | 6.5         | 5      | 21.7        | 1           | 4.0         | 0       | 0.0         |
| Deaths Under 28 Days   | 2       | 6.5         | 2      | 8.7         | 0           | 0.0         | 0       | 0.0         |
| Tuberculosis   | 0       | 0.0         | 0      | 0.0         | 0           | 0.0         | 0       | 0.0         |
| Septicemia   | 8       | 23.0        | 1      | 4.3         | 8           | 27.5        | 3       | 21.8        |
| Human Immunodeficiency Virus Infection                                 | 0       | 0.0         | 0      | 0.0         | 0           | 0.0         | 0       | 0.0         |
| Malignant Neoplasms  | 89      | 255.9       | 59     | 252.7       | 86          | 295.6       | 37      | 268.6       |
| of Digestive Organs  | 21      | 60.4        | 13     | 55.7        | 27          | 92.8        | 8       | 58.1        |
| Colon  | 12      | 34.5        | 2      | 8.6         | 4           | 13.7        | 2       | 14.5        |
| Pancreas   | 1       | 2.9         | 5      | 21.4        | 9           | 30.9        | 1       | 7.3         |
| of Respiratory and Intrathoracic Organs                                | 25      | 71.9        | 18     | 77.1        | 26          | 89.4        | 11      | 79.9        |
| Trachea, Bronchus and Lung   | 23      | 66.1        | 17     | 72.8        | 25          | 85.9        | 11      | 79.9        |
| of Breast  | 6       | 17.2        | 3      | 12.8        | 3           | 10.3        | 3       | 21.8        |
| of Genitourinary Organs  | 12      | 34.5        | 8      | 34.3        | 12          | 41.2        | 5       | 36.3        |
| Cervix Uteri   | 0       | 0.0         | 0      | 0.0         | 1           | 3.4         | 0       | 0.0         |
| Ovary  | 1       | 2.9         | 1      | 4.3         | 3           | 10.3        | 0       | 0.0         |
| Prostate   | 5       | 14.4        | 4      | 17.1        | 3           | 10.3        | 1       | 7.3         |
| Bladder  | 3       | 8.6         | 1      | 4.3         | 1           | 3.4         | 2       | 14.5        |
| All Other (Malignant Neoplasms)  | 25      | 71.9        | 17     | 72.8        | 18          | 61.9        | 10      | 72.6        |
| Benign Neoplasms, Carcinoma in Situ and Unspecified Neoplasms          | 2       | 5.7         | 0      | 0.0         | 0           | 0.0         | 0       | 0.0         |
| Diabetes Mellitus  | 18      | 51.7        | 17     | 72.8        | 20          | 68.7        | 2       | 14.5        |
| Dementia   | 27      | 77.6        | 10     | 42.8        | 19          | 65.3        | 2       | 14.5        |
| Alzheimer's Disease  | 18      | 51.7        | 6      | 25.7        | 2           | 6.9         | 3       | 21.8        |
| Major Cardiovascular Disease   | 116     | 333.5       | 51     | 218.4       | 137         | 470.9       | 55      | 399.3       |
| Diseases of the Heart  | 88      | 253.0       | 45     | 192.7       | 115         | 395.3       | 37      | 268.6       |
| Ischemic Heart Disease   | 49      | 140.9       | 34     | 145.6       | 80          | 275.0       | 22      | 159.7       |
| Essential Hypertension and Hypertensive Renal Disease                  | 4       | 11.5        | 0      | 0.0         | 2           | 6.9         | 2       | 14.5        |
| Cerebrovascular Diseases (Stroke)<br>Arteriosclerosis                  | 20<br>0 | 57.5<br>0.0 | 4<br>1 | 17.1<br>4.3 | 16<br>1     | 55.0<br>3.4 | 12<br>1 | 87.1<br>7.3 |
| ArterioscierosisOther Diseases of Arteries, Arterioles and Capillaries | 4       | 11.5        | 1      | 4.3         | 3           | 10.3        | 3       | 21.8        |
| Influenza and Pneumonia  | 15      | 43.1        | 2      | 8.6         | 18          | 61.9        | 3       | 21.8        |
| Influenza  | 5       | 14.4        | 1      | 4.3         | 0           | 0.0         | 0       | 0.0         |
| Pneumonia  | 10      | 28.7        | 1      | 4.3         | 18          | 61.9        | 3       | 21.8        |
| Chronic Lower Respiratory Diseases                                     | 37      | 106.4       | 22     | 94.2        | 18          | 61.9        | 7       | 50.8        |
| Bronchitis, Emphysema and Asthma                                       | 6       | 17.2        | 3      | 12.8        | 1           | 3.4         | 0       | 0.0         |
| Lung Diseases due to External Agents                                   | 9       | 25.9        | ő      | 0.0         | 5           | 17.2        | 2       | 14.5        |
| Coal Worker's Pneumoconiosis   | ő       | 0.0         | ő      | 0.0         | ő           | 0.0         | 0       | 0.0         |
| Chronic Liver Disease and Cirrhosis                                    | 12      | 34.5        | 1      | 4.3         | 8           | 27.5        | 1       | 7.3         |
| Nephritis, Nephrotic Syndrome and Nephrosis                            | 15      | 43.1        | 7      | 30.0        | 8           | 27.5        | 3       | 21.8        |
| Congenital Malformations   | 2       | 5.7         | 0      | 0.0         | 1           | 3.4         | Ö       | 0.0         |
| III-Defined and Unknown Causes of Death                                | 7       | 20.1        | 3      | 12.8        | 17          | 58.4        | 14      | 101.6       |
| Accidents, All Forms   | 30      | 86.2        | 31     | 132.8       | 29          | 99.7        | 11      | 79.9        |
| Motor Vehicle  | 5       | 14.4        | 7      | 30.0        | 4           | 13.7        | 2       | 14.5        |
| Falls  | 8       | 23.0        | 7      | 30.0        | 9           | 30.9        | 1       | 7.3         |
| Drownings  | 2       | 5.7         | 1      | 4.3         | 1           | 3.4         | 0       | 0.0         |
| Smoke, Fires and Flames  | 0       | 0.0         | 0      | 0.0         | 3           | 10.3        | 0       | 0.0         |
| Poisonings   | 11      | 31.6        | 14     | 60.0        | 12          | 41.2        | 6       | 43.6        |
| Other Accidents  | 4       | 11.5        | 2      | 8.6         | 0           | 0.0         | 2       | 14.5        |
| Intentional Self-Harm (Suicide)  | 9       | 25.9        | 3      | 12.8        | 6           | 20.6        | 4       | 29.0        |
| Assault (Homicide)   | 3       | 8.6         | 0      | 0.0         | 1           | 3.4         | 1       | 7.3         |
| Injury Undetermined Whether Accidental or Purposely Inflicted          | 0       | 0.0         | 3      | 12.8        | 0           | 0.0         | 0       | 0.0         |
| All Other Causes (Residual)  | 86      | 247.2       | 30     | 128.5       | 60          | 206.2       | 22      | 159.7       |

West Virginia Bureau for Public Health

Health Statistics Center, Vital Statistics System, 2022

|   | Number and Rate by County |       |        |       |         |       |        |       |
|---|---------------------------|-------|--------|-------|---------|-------|--------|-------|
| Selected Causes of Death                                      | Harri                     | son   | Jacks  |       | Jeffers |       | Kanav  | vha   |
|   | Number                    | Rate  | Number | Rate  | Number  | Rate  | Number | Rate  |
| Fetal Deaths  | 0                         | 0.0   | 3      | 9.6   | 1       | 1.9   | 11     | 5.9   |
| Total Deaths, All Causes                                      | 868                       | 12.8  | 384    | 13.4  | 500     | 8.8   | 2,678  | 14.8  |
| Deaths Under One Year   | 3                         | 4.2   | 2      | 6.4   | 2       | 3.8   | 15     | 8.1   |
| Deaths Under 28 Days  | 2                         | 2.8   | 1      | 3.2   | 2       | 3.8   | 7      | 3.8   |
| Tuberculosis  | 0                         | 0.0   | 0      | 0.0   | 0       | 0.0   | 0      | 0.0   |
| Septicemia  | 14                        | 20.7  | 3      | 10.5  | 4       | 7.0   | 47     | 26.0  |
| Human Immunodeficiency Virus Infection                        | 0                         | 0.0   | 0      | 0.0   | 0       | 0.0   | 4      | 2.2   |
| Malignant Neoplasms   | 184                       | 272.4 | 71     | 247.3 | 115     | 202.4 | 483    | 267.7 |
| of Digestive Organs   | 48                        | 71.1  | 17     | 59.2  | 28      | 49.3  | 109    | 60.4  |
| Colon   | 22                        | 32.6  | 5      | 17.4  | 10      | 17.6  | 27     | 15.0  |
| Pancreas  | 10                        | 14.8  | 6      | 20.9  | 9       | 15.8  | 29     | 16.1  |
| of Respiratory and Intrathoracic Organs                       | 42                        | 62.2  | 16     | 55.7  | 32      | 56.3  | 144    | 79.8  |
| Trachea, Bronchus and Lung                                    | 42                        | 62.2  | 16     | 55.7  | 32      | 56.3  | 141    | 78.1  |
| of Breast   | 10                        | 14.8  | 6      | 20.9  | 5       | 8.8   | 33     | 18.3  |
| of Genitourinary Organs                                       | 26                        | 38.5  | 15     | 52.3  | 17      | 29.9  | 79     | 43.8  |
| Cervix Uteri  | 2                         | 3.0   | 0      | 0.0   | 0       | 0.0   | 4      | 2.2   |
| Ovary   | 4                         | 5.9   | 3      | 10.5  | 4       | 7.0   | 8      | 4.4   |
| Prostate  | 1                         | 1.5   | 5      | 17.4  | 5       | 8.8   | 25     | 13.9  |
| Bladder   | 9                         | 13.3  | 3      | 10.5  | 3       | 5.3   | 19     | 10.5  |
| All Other (Malignant Neoplasms)                               | 58                        | 85.9  | 17     | 59.2  | 33      | 58.1  | 118    | 65.4  |
| Benign Neoplasms, Carcinoma in Situ and Unspecified Neoplasms | 3                         | 4.4   | 1      | 3.5   | 4       | 7.0   | 13     | 7.2   |
| Diabetes Mellitus   | 39                        | 57.7  | 25     | 87.1  | 18      | 31.7  | 86     | 47.7  |
| Dementia  | 11                        | 16.3  | 8      | 27.9  | 17      | 29.9  | 121    | 67.1  |
| Alzheimer's Disease   | 37                        | 54.8  | 22     | 76.6  | 10      | 17.6  | 154    | 85.3  |
| Major Cardiovascular Disease                                  | 272                       | 402.6 | 109    | 379.7 | 139     | 244.7 | 668    | 370.2 |
| Diseases of the Heart   | 201                       | 297.5 | 73     | 254.3 | 105     | 184.8 | 507    | 281.0 |
| Ischemic Heart Disease  | 151                       | 223.5 | 44     | 153.3 | 67      | 117.9 | 304    | 168.5 |
| Essential Hypertension and Hypertensive Renal Disease         | 11                        | 16.3  | 8      | 27.9  | 4       | 7.0   | 24     | 13.3  |
| Cerebrovascular Diseases (Stroke)                             | 32                        | 47.4  | 21     | 73.2  | 28      | 49.3  | 114    | 63.2  |
| Arteriosclerosis  | 27                        | 40.0  | 2      | 7.0   | 0       | 0.0   | 1      | 0.6   |
| Other Diseases of Arteries, Arterioles and Capillaries        | 1                         | 1.5   | 5      | 17.4  | 2       | 3.5   | 22     | 12.2  |
| Influenza and Pneumonia                                       | 13                        | 19.2  | 10     | 34.8  | 12      | 21.1  | 53     | 29.4  |
| Influenza   | 6                         | 8.9   | 1      | 3.5   | 0       | 0.0   | 14     | 7.8   |
| Pneumonia   | 7                         | 10.4  | 9      | 31.4  | 12      | 21.1  | 39     | 21.6  |
| Chronic Lower Respiratory Diseases                            | 63                        | 93.3  | 27     | 94.1  | 24      | 42.2  | 202    | 111.9 |
| Bronchitis, Emphysema and Asthma                              | 1                         | 1.5   | 1      | 3.5   | 2       | 3.5   | 13     | 7.2   |
| Lung Diseases due to External Agents                          | 3                         | 4.4   | 1      | 3.5   | 1       | 1.8   | 19     | 10.5  |
| Coal Worker's Pneumoconiosis                                  | 0                         | 0.0   | 0      | 0.0   | 0       | 0.0   | 1      | 0.6   |
| Chronic Liver Disease and Cirrhosis                           | 12                        | 17.8  | 6      | 20.9  | 4       | 7.0   | 44     | 24.4  |
| Nephritis, Nephrotic Syndrome and Nephrosis                   | 11                        | 16.3  | 8      | 27.9  | 6       | 10.6  | 65     | 36.0  |
| Congenital Malformations                                      | 1                         | 1.5   | 0      | 0.0   | 1       | 1.8   | 8      | 4.4   |
| III-Defined and Unknown Causes of Death                       | 15                        | 22.2  | 7      | 24.4  | 11      | 19.4  | 41     | 22.7  |
| Accidents, All Forms  | 48                        | 71.1  | 17     | 59.2  | 42      | 73.9  | 230    | 127.5 |
| Motor Vehicle   | 12                        | 17.8  | 5      | 17.4  | 5       | 8.8   | 40     | 22.2  |
| Falls   | 10                        | 14.8  | 3      | 10.5  | 8       | 14.1  | 56     | 31.0  |
| Drownings   | 1                         | 1.5   | 0      | 0.0   | 0       | 0.0   | 2      | 1.1   |
| Smoke, Fires and Flames                                       | 1                         | 1.5   | Ö      | 0.0   | 1       | 1.8   | 2      | 1.1   |
| Poisonings  | 19                        | 28.1  | 7      | 24.4  | 25      | 44.0  | 114    | 63.2  |
| Other Accidents   | 5                         | 7.4   | 2      | 7.0   | 3       | 5.3   | 16     | 8.9   |
| Intentional Self-Harm (Suicide)                               | 21                        | 31.1  | 9      | 31.4  | 10      | 17.6  | 56     | 31.0  |
| Assault (Homicide)  | 6                         | 8.9   | 2      | 7.0   | 0       | 0.0   | 22     | 12.2  |
| Injury Undetermined Whether Accidental or Purposely Inflicted | ő                         | 0.0   | 0      | 0.0   | 2       | 3.5   | 3      | 1.7   |
| All Other Causes (Residual)                                   | 115                       | 170.2 | 58     | 202.0 | 80      | 140.8 | 359    | 198.9 |

West Virginia Bureau for Public Health Health Statistics Center, Vital Statistics System, 2022

|   | Number and Rate by County |             |        |              |         |             |        |             |  |
|---|---------------------------|-------------|--------|--------------|---------|-------------|--------|-------------|--|
| Selected Causes of Death                                      | Lew                       | ris         | Linco  |              | Loga    |             | McDo   | well        |  |
|   | Number                    | Rate        | Number | Rate         | Number  | Rate        | Number | Rate        |  |
| Fetal Deaths  | 1                         | 5.7         | 0      | 0.0          | 3       | 8.9         | 1      | 5.6         |  |
| Total Deaths, All Causes                                      | 251                       | 15.7        | 311    | 15.1         | 555     | 17.0        | 372    | 20.4        |  |
| Deaths Under One Year   | 4                         | 22.7        | 1      | 4.4          | 4       | 11.9        | 2      | 11.1        |  |
| Deaths Under 28 Days  | 4                         | 22.7        | 1      | 4.4          | 2       | 6.0         | 2      | 11.1        |  |
| Tuberculosis  | 0                         | 0.0         | 0      | 0.0          | 0       | 0.0         | 0      | 0.0         |  |
| Septicemia  | 2                         | 12.5        | 5      | 24.3         | 15      | 46.0        | 8      | 43.9        |  |
| Human Immunodeficiency Virus Infection                        | 0                         | 0.0         | 0      | 0.0          | 1       | 3.1         | 0      | 0.0         |  |
| Malignant Neoplasms   | 63                        | 393.2       | 63     | 305.8        | 117     | 358.8       | 69     | 378.6       |  |
| of Digestive Organs   | 15                        | 93.6        | 14     | 68.0         | 29      | 88.9        | 25     | 137.2       |  |
| Colon   | 4                         | 25.0        | 4      | 19.4         | 7       | 21.5        | 13     | 71.3        |  |
| Pancreas  | 4                         | 25.0        | 1      | 4.9          | 13      | 39.9        | 1      | 5.5         |  |
| of Respiratory and Intrathoracic Organs                       | 12                        | 74.9        | 15     | 72.8         | 31      | 95.1        | 20     | 109.8       |  |
| Trachea, Bronchus and Lung                                    | 12                        | 74.9        | 14     | 68.0         | 28      | 85.9        | 20     | 109.8       |  |
| of Breast   | 4                         | 25.0        | 4      | 19.4         | 8       | 24.5        | 2      | 11.0        |  |
| of Genitourinary Organs                                       | 11<br>1                   | 68.6<br>6.2 | 6<br>0 | 29.1<br>0.0  | 14<br>1 | 42.9<br>3.1 | 7<br>0 | 38.4<br>0.0 |  |
| Cervix Uteri<br>Ovary   | 1 1                       | 6.2         | 1      | 0.0<br>4.9   | 5       | 3.1<br>15.3 | 0      | 0.0         |  |
| Ovary   | 6                         | 37.4        | 2      | 4.9<br>9.7   | 3       | 9.2         | 1      | 5.5         |  |
| Bladder   | 1                         | 6.2         | 2      | 9.7          | 2       | 6.1         | 2      | 11.0        |  |
| BladderAll Other (Malignant Neoplasms)                        | 21                        | 131.1       | 24     | 116.5        | 35      | 107.3       | 15     | 82.3        |  |
| Benign Neoplasms, Carcinoma in Situ and Unspecified Neoplasms | 0                         | 0.0         | 0      | 0.0          | 3       | 9.2         | 1      | 5.5         |  |
| Diabetes Mellitus   | 11                        | 68.6        | 13     | 63.1         | 30      | 92.0        | 15     | 82.3        |  |
| Dementia  | 2                         | 12.5        | 16     | 77.7         | 19      | 58.3        | 16     | 87.8        |  |
| Alzheimer's Disease   | 10                        | 62.4        | 11     | 53.4         | 16      | 49.1        | 3      | 16.5        |  |
| Major Cardiovascular Disease                                  | 73                        | 455.6       | 74     | 359.2        | 151     | 463.1       | 92     | 504.9       |  |
| Diseases of the Heart   | 58                        | 362.0       | 54     | 262.1        | 111     | 340.4       | 74     | 406.1       |  |
| Ischemic Heart Disease  | 46                        | 287.1       | 37     | 179.6        | 66      | 202.4       | 47     | 257.9       |  |
| Essential Hypertension and Hypertensive Renal Disease         | 5                         | 31.2        | 5      | 24.3         | 8       | 24.5        | 6      | 32.9        |  |
| Cerebrovascular Diseases (Stroke)                             | 6                         | 37.4        | 13     | 63.1         | 30      | 92.0        | 11     | 60.4        |  |
| Arteriosclerosis  | 1                         | 6.2         | 0      | 0.0          | 0       | 0.0         | 0      | 0.0         |  |
| Other Diseases of Arteries, Arterioles and Capillaries        | 3                         | 18.7        | 2      | 9.7          | 2       | 6.1         | 1      | 5.5         |  |
| Influenza and Pneumonia                                       | 9                         | 56.2        | 9      | 43.7         | 9       | 27.6        | 12     | 65.9        |  |
| Influenza   | 2                         | 12.5        | 2      | 9.7          | 2       | 6.1         | 2      | 11.0        |  |
| Pneumonia   | 7                         | 43.7        | 7      | 34.0         | 7       | 21.5        | 10     | 54.9        |  |
| Chronic Lower Respiratory Diseases                            | 22                        | 137.3       | 32     | 155.3        | 51      | 156.4       | 30     | 164.6       |  |
| Bronchitis, Emphysema and Asthma                              | 1                         | 6.2         | 4      | 19.4         | 1       | 3.1         | 0      | 0.0         |  |
| Lung Diseases due to External Agents                          | 0                         | 0.0         | 2      | 9.7          | 5       | 15.3        | 2      | 11.0        |  |
| Coal Worker's Pneumoconiosis                                  | 0                         | 0.0         | 0      | 0.0          | 3       | 9.2         | 1      | 5.5         |  |
| Chronic Liver Disease and Cirrhosis                           | 2                         | 12.5        | 2      | 9.7          | 9       | 27.6        | 5      | 27.4        |  |
| Nephritis, Nephrotic Syndrome and Nephrosis                   | 3                         | 18.7        | 6      | 29.1         | 7       | 21.5        | 8      | 43.9        |  |
| Congenital Malformations                                      | 2                         | 12.5        | 2      | 9.7          | 2       | 6.1         | 0      | 0.0         |  |
| III-Defined and Unknown Causes of Death                       | 3                         | 18.7        | 5      | 24.3         | 4       | 12.3        | 4      | 22.0        |  |
| Accidents, All Forms  | 14                        | 87.4        | 25     | 121.4        | 40      | 122.7       | 33     | 181.1       |  |
| Motor Vehicle   | 1 3                       | 6.2         | 7<br>4 | 34.0<br>19.4 | 7<br>6  | 21.5        | 8<br>4 | 43.9        |  |
| Falls   | 0                         | 18.7<br>0.0 | 0      | 0.0          | 1       | 18.4<br>3.1 | 0      | 22.0<br>0.0 |  |
| Drownings<br>Smoke, Fires and Flames                          | 0                         | 0.0         | 0      | 0.0          | 2       | 6.1         | 0      | 0.0         |  |
| Sinoke, Fires and Flames<br>Poisonings                        | 6                         | 37.4        | 12     | 58.3         | 20      | 61.3        | 15     | 82.3        |  |
| Other Accidents   | 4                         | 25.0        | 2      | 9.7          | 4       | 12.3        | 6      | 32.9        |  |
| Intentional Self-Harm (Suicide)                               | 3                         | 18.7        | 7      | 34.0         | 4       | 12.3        | 9      | 49.4        |  |
| Assault (Homicide)  | 0                         | 0.0         | 0      | 0.0          | 2       | 6.1         | 3      | 16.5        |  |
| Injury Undetermined Whether Accidental or Purposely Inflicted | 0                         | 0.0         | 2      | 9.7          | 0       | 0.0         | 1      | 5.5         |  |
| All Other Causes (Residual)                                   | 32                        | 199.7       | 37     | 179.6        | 70      | 214.7       | 61     | 334.7       |  |

All Other Causes (Residual)
West Virginia Bureau for Public Health

Health Statistics Center, Vital Statistics System, 2022

|   | Number and Rate by County |       |        |       |        |       |        |       |  |
|---|---------------------------|-------|--------|-------|--------|-------|--------|-------|--|
| Selected Causes of Death                                      | Mari                      | on    | Mars   | hall  | Mase   | on    | Merc   | cer   |  |
|   | Number                    | Rate  | Number | Rate  | Number | Rate  | Number | Rate  |  |
| Fetal Deaths  | 5                         | 8.7   | 4      | 14.3  | 2      | 7.4   | 4      | 6.1   |  |
| Total Deaths, All Causes                                      | 743                       | 13.2  | 398    | 12.9  | 374    | 14.0  | 892    | 15.1  |  |
| Deaths Under One Year   | 3                         | 5.2   | 0      | 0.0   | 2      | 7.4   | 4      | 6.1   |  |
| Deaths Under 28 Days  | 1                         | 1.7   | 0      | 0.0   | 0      | 0.0   | 1      | 1.5   |  |
| Tuberculosis  | 0                         | 0.0   | 0      | 0.0   | 0      | 0.0   | 0      | 0.0   |  |
| Septicemia  | 20                        | 35.7  | 6      | 19.5  | 8      | 29.9  | 9      | 15.2  |  |
| Human Immunodeficiency Virus Infection                        | 0                         | 0.0   | 0      | 0.0   | 0      | 0.0   | 0      | 0.0   |  |
| Malignant Neoplasms   | 137                       | 244.2 | 72     | 233.9 | 74     | 277.0 | 173    | 292.0 |  |
| of Digestive Organs   | 42                        | 74.9  | 24     | 78.0  | 21     | 78.6  | 44     | 74.4  |  |
| Colon   | 14                        | 25.0  | 8      | 26.0  | 11     | 41.2  | 18     | 30.4  |  |
| Pancreas  | 13                        | 23.2  | 7      | 22.7  | 1      | 3.7   | 7      | 11.8  |  |
| of Respiratory and Intrathoracic Organs                       | 29                        | 51.7  | 24     | 78.0  | 25     | 93.6  | 46     | 77.8  |  |
| Trachea, Bronchus and Lung                                    | 29                        | 51.7  | 24     | 78.0  | 24     | 89.8  | 46     | 77.8  |  |
| of Breast   | 6                         | 10.7  | 5      | 16.2  | 6      | 22.5  | 17     | 28.7  |  |
| of Genitourinary Organs                                       | 18                        | 32.1  | 9      | 29.2  | 7      | 26.2  | 15     | 25.4  |  |
| Cervix Uteri  | 0                         | 0.0   | 0      | 0.0   | 0      | 0.0   | 0      | 0.0   |  |
| Ovary   | 2                         | 3.6   | 1      | 3.2   | 1      | 3.7   | 3      | 5.1   |  |
| Prostate  | 5                         | 8.9   | 5      | 16.2  | 1      | 3.7   | 6      | 10.3  |  |
| Bladder   | 5                         | 8.9   | 1      | 3.2   | 0      | 0.0   | 1      | 1.7   |  |
| All Other (Malignant Neoplasms)                               | 42                        | 74.9  | 10     | 32.5  | 15     | 56.1  | 51     | 86.2  |  |
| Benign Neoplasms, Carcinoma in Situ and Unspecified Neoplasms | 2                         | 3.6   | 2      | 6.5   | 5      | 18.7  | 4      | 6.8   |  |
| Diabetes Mellitus   | 31                        | 55.3  | 10     | 32.5  | 16     | 59.9  | 40     | 67.0  |  |
| Dementia  | 26                        | 46.3  | 16     | 52.0  | 17     | 63.6  | 52     | 87.9  |  |
| Alzheimer's Disease   | 18                        | 32.1  | 18     | 58.5  | 11     | 41.2  | 22     | 37.2  |  |
| Major Cardiovascular Disease                                  | 260                       | 463.5 | 129    | 419.0 | 107    | 400.5 | 241    | 407.  |  |
| Diseases of the Heart   | 223                       | 397.5 | 99     | 321.6 | 83     | 310.7 | 195    | 329.  |  |
| Ischemic Heart Disease  | 172                       | 306.6 | 63     | 204.6 | 55     | 205.9 | 107    | 181.  |  |
| Essential Hypertension and Hypertensive Renal Disease         | 5                         | 8.9   | 4      | 13.0  | 3      | 11.2  | 7      | 11.8  |  |
| Cerebrovascular Diseases (Stroke)                             | 27                        | 48.1  | 23     | 74.7  | 17     | 63.6  | 32     | 54.1  |  |
| Arteriosclerosis  | 2                         | 3.6   | 0      | 0.0   | 1      | 3.7   | 1      | 1.7   |  |
| Other Diseases of Arteries, Arterioles and Capillaries        | 3                         | 5.3   | 3      | 9.7   | 3      | 11.2  | 6      | 10.1  |  |
| Influenza and Pneumonia                                       | 17                        | 30.3  | 13     | 42.2  | 6      | 22.5  | 19     | 32.1  |  |
| Influenza   | 4                         | 7.1   | 3      | 9.7   | 1      | 3.7   | 2      | 3.4   |  |
| Pneumonia   | 13                        | 23.2  | 10     | 32.5  | 5      | 18.7  | 17     | 28.7  |  |
| Chronic Lower Respiratory Diseases                            | 58                        | 103.4 | 37     | 120.2 | 18     | 67.4  | 72     | 121.  |  |
| Bronchitis, Emphysema and Asthma                              | 0                         | 0.0   | 1      | 3.2   | 0      | 0.0   | 2      | 3.4   |  |
| Lung Diseases due to External Agents                          | 3                         | 5.3   | 2      | 6.5   | 2      | 7.5   | 4      | 6.8   |  |
| Coal Worker's Pneumoconiosis                                  | 0                         | 0.0   | 0      | 0.0   | 0      | 0.0   | 1      | 1.7   |  |
| Chronic Liver Disease and Cirrhosis                           | 7                         | 12.5  | 2      | 6.5   | 9      | 33.7  | 13     | 22.0  |  |
| Nephritis, Nephrotic Syndrome and Nephrosis                   | 12                        | 21.4  | 9      | 29.2  | 5      | 18.7  | 14     | 23.7  |  |
| Congenital Malformations                                      | 0                         | 0.0   | 0      | 0.0   | 0      | 0.0   | 1      | 1.7   |  |
| III-Defined and Unknown Causes of Death                       | 3                         | 5.3   | 4      | 13.0  | 8      | 29.9  | 13     | 22.0  |  |
| Accidents, All Forms  | 41                        | 73.1  | 18     | 58.5  | 25     | 93.6  | 68     | 115.  |  |
| Motor Vehicle   | 5                         | 8.9   | 1      | 3.2   | 2      | 7.5   | 15     | 25.4  |  |
| Falls   | 17                        | 30.3  | 8      | 26.0  | 3      | 11.2  | 11     | 18.6  |  |
| Drownings   | 0                         | 0.0   | 0      | 0.0   | 1      | 3.7   | 0      | 0.0   |  |
| Smoke, Fires and Flames                                       | 0                         | 0.0   | 0      | 0.0   | 0      | 0.0   | 1      | 1.7   |  |
| Poisonings  | 15                        | 26.7  | 8      | 26.0  | 14     | 52.4  | 35     | 59.2  |  |
| Other Accidents   | 4                         | 7.1   | 1      | 3.2   | 5      | 18.7  | 6      | 10.   |  |
| Intentional Self-Harm (Suicide)                               | 13                        | 23.2  | 12     | 39.0  | 10     | 37.4  | 10     | 16.9  |  |
| Assault (Homicide)  | 7                         | 12.5  | 0      | 0.0   | 1      | 3.7   | 5      | 8.5   |  |
| Injury Undetermined Whether Accidental or Purposely Inflicted | 2                         | 3.6   | 0      | 0.0   | 1      | 3.7   | 0      | 0.0   |  |
| All Other Causes (Residual)                                   | 86                        | 153.3 | 48     | 155.9 | 51     | 190.9 | 132    | 223.  |  |

West Virginia Bureau for Public Health

Health Statistics Center, Vital Statistics System, 2022

|   |        |       | Numb   | per and F | Rate by Cou | nty   |        |       |
|---|--------|-------|--------|-----------|-------------|-------|--------|-------|
| Selected Causes of Death                                      | Mine   | ral   | Ming   | 20        | Monon       | galia | Moni   | roe   |
|   | Number | Rate  | Number | Rate      | Number      | Rate  | Number | Rate  |
| Fetal Deaths  | 2      | 8.0   | 1      | 3.6       | 3           | 3.0   | 1      | 7.9   |
| Total Deaths, All Causes                                      | 340    | 12.6  | 346    | 14.5      | 732         | 6.9   | 194    | 14.6  |
| Deaths Under One Year   | 0      | 0.0   | 1      | 3.6       | 13          | 12.8  | 0      | 0.0   |
| Deaths Under 28 Days  | 0      | 0.0   | 0      | 0.0       | 7           | 6.9   | 0      | 0.0   |
| Tuberculosis  | 0      | 0.0   | 0      | 0.0       | 0           | 0.0   | 0      | 0.0   |
| Septicemia  | 2      | 7.4   | 10     | 42.0      | 14          | 13.2  | 3      | 22.6  |
| Human Immunodeficiency Virus Infection                        | 0      | 0.0   | 0      | 0.0       | 0           | 0.0   | 0      | 0.0   |
| Malignant Neoplasms   | 81     | 300.7 | 68     | 285.9     | 154         | 144.7 | 35     | 263.6 |
| of Digestive Organs   | 22     | 81.7  | 16     | 67.3      | 42          | 39.5  | 10     | 75.3  |
| Colon   | 4      | 14.8  | 4      | 16.8      | 11          | 10.3  | 5      | 37.7  |
| Pancreas  | 4      | 14.8  | 3      | 12.6      | 17          | 16.0  | 2      | 15.1  |
| of Respiratory and Intrathoracic Organs                       | 22     | 81.7  | 27     | 113.5     | 40          | 37.6  | 11     | 82.8  |
| Trachea, Bronchus and Lung                                    | 21     | 78.0  | 27     | 113.5     | 37          | 34.8  | 11     | 82.8  |
| of Breast   | 7      | 26.0  | 3      | 12.6      | 14          | 13.2  | 3      | 22.6  |
| of Genitourinary Organs                                       | 10     | 37.1  | 8      | 33.6      | 20          | 18.8  | 6      | 45.2  |
| Cervix Uteri  | 0      | 0.0   | 0      | 0.0       | 0           | 0.0   | 1      | 7.5   |
| Ovary   | 2      | 7.4   | 2      | 8.4       | 4           | 3.8   | 2      | 15.1  |
| Ovary   | 4      | 14.8  | 2      | 8.4       | 3           | 2.8   | 0      | 0.0   |
| Bladder   | 0      | 0.0   | 1      | 4.2       | 2           | 1.9   | 1      | 7.5   |
| Bladdel<br>All Other (Malignant Neoplasms)                    | 20     | 74.2  | 14     | 58.9      | 38          | 35.7  | 5      | 37.7  |
| Benign Neoplasms, Carcinoma in Situ and Unspecified Neoplasms | 0      | 0.0   | 4      | 16.8      | 5           | 4.7   | 0      | 0.0   |
| Diabetes Mellitus   | 16     | 59.4  | 11     | 46.2      | 25          | 23.5  | 5      | 37.7  |
| Dementia  |        |       |        |           |             |       |        |       |
| Alzheimer's Disease   | 7      | 26.0  | 4      | 16.8      | 37          | 34.8  | 16     | 120.5 |
|   |        | 26.0  | 15     | 63.1      | 36          | 33.8  | 3      | 22.6  |
| Major Cardiovascular Disease                                  | 95     | 352.6 | 111    | 466.7     | 200         | 187.9 | 57     | 429.2 |
| Diseases of the Heart   | 71     | 263.5 | 92     | 386.8     | 148         | 139.1 | 44     | 331.3 |
| Ischemic Heart Disease  | 43     | 159.6 | 62     | 260.7     | 105         | 98.7  | 27     | 203.3 |
| Essential Hypertension and Hypertensive Renal Disease         | 3      | 11.1  | 3      | 12.6      | 14<br>34    | 13.2  | 2<br>7 | 15.1  |
| Cerebrovascular Diseases (Stroke)                             | 18     | 66.8  | 14     | 58.9      | _           | 31.9  | 0      | 52.7  |
| Arteriosclerosis  | 1      | 3.7   | 0      | 0.0       | 2           | 1.9   | -      | 0.0   |
| Other Diseases of Arteries, Arterioles and Capillaries        | 2      | 7.4   | 2      | 8.4       | 2           | 1.9   | 4      | 30.1  |
| Influenza and Pneumonia                                       | 12     | 44.5  | 10     | 42.0      | 12          | 11.3  | 4      | 30.1  |
| Influenza   | 1      | 3.7   | 1      | 4.2       | 1           | 0.9   | 1      | 7.5   |
| Pneumonia   | 11     | 40.8  | 9      | 37.8      | 11          | 10.3  | 3      | 22.6  |
| Chronic Lower Respiratory Diseases                            | 23     | 85.4  | 36     | 151.4     | 48          | 45.1  | 7      | 52.7  |
| Bronchitis, Emphysema and Asthma                              | 4      | 14.8  | 1      | 4.2       | 2           | 1.9   | 0      | 0.0   |
| Lung Diseases due to External Agents                          | 3      | 11.1  | 3      | 12.6      | 9           | 8.5   | 1      | 7.5   |
| Coal Worker's Pneumoconiosis                                  | 0      | 0.0   | 2      | 8.4       | 0           | 0.0   | 0      | 0.0   |
| Chronic Liver Disease and Cirrhosis                           | 8      | 29.7  | 6      | 25.2      | 8           | 7.5   | 4      | 30.1  |
| Nephritis, Nephrotic Syndrome and Nephrosis                   | 13     | 48.3  | 6      | 25.2      | 14          | 13.2  | 6      | 45.2  |
| Congenital Malformations                                      | 1      | 3.7   | 0      | 0.0       | 2           | 1.9   | 2      | 15.1  |
| III-Defined and Unknown Causes of Death                       | 4      | 14.8  | 5      | 21.0      | 9           | 8.5   | 1      | 7.5   |
| Accidents, All Forms  | 17     | 63.1  | 18     | 75.7      | 43          | 40.4  | 18     | 135.5 |
| Motor Vehicle   | 4      | 14.8  | 5      | 21.0      | 7           | 6.6   | 5      | 37.7  |
| Falls   | 3      | 11.1  | 2      | 8.4       | 10          | 9.4   | 7      | 52.7  |
| Drownings   | 1      | 3.7   | 1      | 4.2       | 0           | 0.0   | 0      | 0.0   |
| Smoke, Fires and Flames                                       | 0      | 0.0   | 0      | 0.0       | 1           | 0.9   | 0      | 0.0   |
| Poisonings  | 7      | 26.0  | 7      | 29.4      | 22          | 20.7  | 3      | 22.6  |
| Other Accidents   | 2      | 7.4   | 3      | 12.6      | 3           | 2.8   | 3      | 22.6  |
| Intentional Self-Harm (Suicide)                               | 6      | 22.3  | 2      | 8.4       | 18          | 16.9  | 3      | 22.6  |
| Assault (Homicide)  | 0      | 0.0   | 1      | 4.2       | 1           | 0.9   | 2      | 15.1  |
| Injury Undetermined Whether Accidental or Purposely Inflicted | 4      | 14.8  | 0      | 0.0       | 1           | 0.9   | 0      | 0.0   |
| All Other Causes (Residual)                                   | 41     | 152.2 | 36     | 151.4     | 96          | 90.2  | 27     | 203.3 |

West Virginia Bureau for Public Health

Health Statistics Center, Vital Statistics System, 2022

|  |        |       | Numl   | per and F    | Rate by Cou | nty         |        |       |
|--|--------|-------|--------|--------------|-------------|-------------|--------|-------|
| Selected Causes of Death   | Morg   | gan   | Nicho  |              | Ohi         |             | Pendle | eton  |
|  | Number | Rate  | Number | Rate         | Number      | Rate        | Number | Rate  |
| Fetal Deaths   | 0      | 0.0   | 1      | 4.3          | 0           | 0.0         | 1      | 17.9  |
| Total Deaths, All Causes   | 231    | 13.0  | 317    | 12.8         | 571         | 13.7        | 98     | 14.0  |
| Deaths Under One Year  | 1      | 7.9   | 0      | 0.0          | 3           | 7.4         | 1      | 17.9  |
| Deaths Under 28 Days   | 1      | 7.9   | 0      | 0.0          | 3           | 7.4         | 1      | 17.9  |
| Tuberculosis   | 0      | 0.0   | 0      | 0.0          | 0           | 0.0         | 0      | 0.0   |
| Septicemia   | 1      | 5.6   | 3      | 12.1         | 9           | 21.6        | 1      | 14.3  |
| Human Immunodeficiency Virus Infection                           | 0      | 0.0   | 0      | 0.0          | 0           | 0.0         | 0      | 0.0   |
| Malignant Neoplasms  | 63     | 354.2 | 58     | 233.5        | 106         | 253.9       | 24     | 343.0 |
| of Digestive Organs  | 24     | 134.9 | 16     | 64.4         | 32          | 76.6        | 6      | 85.8  |
| Colon  | 6      | 33.7  | 8      | 32.2         | 9           | 21.6        | 2      | 28.6  |
| Pancreas   | 7      | 39.4  | 3      | 12.1         | 10          | 23.9        | 0      | 0.0   |
| of Respiratory and Intrathoracic Organs                          | 15     | 84.3  | 15     | 60.4         | 40          | 95.8        | 3      | 42.9  |
| Trachea, Bronchus and Lung                                       | 15     | 84.3  | 15     | 60.4         | 40          | 95.8        | 3      | 42.9  |
| of Breast  | 5      | 28.1  | 5      | 20.1         | 5           | 12.0        | 0      | 0.0   |
| of Genitourinary Organs  | 7      | 39.4  | 8      | 32.2         | 7           | 16.8        | 6      | 85.8  |
| Cervix Uteri   | ,<br>O | 0.0   | 1      | 4.0          | 0           | 0.0         | 0      | 0.0   |
| Ovary  | 2      | 11.2  | 2      | 8.1          | Ö           | 0.0         | 1      | 14.3  |
| Prostate   | 1      | 5.6   | 2      | 8.1          | 2           | 4.8         | 3      | 42.9  |
| Bladder  | 2      | 11.2  | 2      | 8.1          | 3           | 7.2         | 1      | 14.3  |
| All Other (Malignant Neoplasms)                                  | 12     | 67.5  | 14     | 56.4         | 22          | 52.7        | 9      | 128.6 |
| Benign Neoplasms, Carcinoma in Situ and Unspecified Neoplasms    | 2      | 11.2  | 5      | 20.1         | 4           | 9.6         | 0      | 0.0   |
| Diabetes Mellitus  | 13     | 73.1  | 11     | 44.3         | 26          | 62.3        | 6      | 85.8  |
| Dementia   | 8      | 45.0  | 20     | 80.5         | 33          | 79.0        | 2      | 28.6  |
| Alzheimer's Disease  | 9      | 50.6  | 7      | 28.2         | 12          | 28.7        | 4      | 57.2  |
| Major Cardiovascular Disease                                     | 56     | 314.8 | 90     | 362.3        | 163         | 390.4       | 31     | 443.0 |
| Diseases of the Heart  | 44     | 247.4 | 64     | 257.6        | 129         | 308.9       | 19     | 271.5 |
| Ischemic Heart Disease   | 25     | 140.6 | 35     | 140.9        | 80          | 191.6       | 9      | 128.6 |
| Essential Hypertension and Hypertensive Renal Disease            | 25     | 11.2  | 4      | 16.1         | 5           | 12.0        | 2      | 28.6  |
| Cerebrovascular Diseases (Stroke)                                | 7      | 39.4  | 19     | 76.5         | 27          | 64.7        | 9      | 128.6 |
| Arteriosclerosis   | 2      | 11.2  | 19     | 4.0          | 0           | 0.0         | 0      | 0.0   |
| Other Diseases of Arteries, Arterioles and Capillaries           | 1      | 5.6   | 2      | 8.1          | 2           | 4.8         | 1      | 14.3  |
| Influenza and Pneumonia  | 8      | 45.0  | 10     | 40.3         | 30          | 71.8        | 1      | 14.3  |
|  | 2      |       | 10     |              |             | 23.9        | 0      |       |
| Influenza  | 6      | 11.2  | 9      | 4.0          | 10          |             | 1      | 0.0   |
| Pneumonia  |        | 33.7  | _      | 36.2<br>76.5 | 20<br>33    | 47.9        | 3      | 14.3  |
| Chronic Lower Respiratory Diseases                               | 12     | 67.5  | 19     |              |             | 79.0        |        | 42.9  |
| Bronchitis, Emphysema and Asthma                                 | 0      | 0.0   | 2      | 8.1          | 1           | 2.4         | 0      | 0.0   |
| Lung Diseases due to External AgentsCoal Worker's Pneumoconiosis | 0      | 0.0   | 2<br>1 | 8.1<br>4.0   | 6<br>0      | 14.4<br>0.0 | 0      | 0.0   |
|  | 4      |       |        |              | 9           |             | 0      |       |
| Chronic Liver Disease and Cirrhosis                              |        | 22.5  | 2      | 8.1          |             | 21.6        | _      | 0.0   |
| Nephritis, Nephrotic Syndrome and Nephrosis                      | 5      | 28.1  | 10     | 40.3         | 14          | 33.5        | 0      | 0.0   |
| Congenital Malformations   | 0      | 0.0   | 1      | 4.0          | 4           | 9.6         | 0      | 0.0   |
| III-Defined and Unknown Causes of Death                          | 2      | 11.2  | 1      | 4.0          | 5           | 12.0        | 0      | 0.0   |
| Accidents, All Forms   | 18     | 101.2 | 18     | 72.5         | 35          | 83.8        | 8      | 114.3 |
| Motor Vehicle  | 5      | 28.1  | 7      | 28.2         | 3           | 7.2         | 2      | 28.6  |
| Falls  | 4      | 22.5  | 6      | 24.2         | 9           | 21.6        | 1      | 14.3  |
| Drownings  | 0      | 0.0   | 0      | 0.0          | 0           | 0.0         | 1      | 14.3  |
| Smoke, Fires and Flames  | 0      | 0.0   | 0      | 0.0          | 1           | 2.4         | 0      | 0.0   |
| Poisonings   | 8      | 45.0  | 3      | 12.1         | 19          | 45.5        | 2      | 28.6  |
| Other Accidents  | 1      | 5.6   | 2      | 8.1          | 3           | 7.2         | 2      | 28.6  |
| Intentional Self-Harm (Suicide)                                  | 2      | 11.2  | 6      | 24.2         | 9           | 21.6        | 1      | 14.3  |
| Assault (Homicide)   | 0      | 0.0   | 0      | 0.0          | 2           | 4.8         | 0      | 0.0   |
| Injury Undetermined Whether Accidental or Purposely Inflicted    | 0      | 0.0   | 0      | 0.0          | 0           | 0.0         | 0      | 0.0   |
| All Other Causes (Residual)                                      | 28     | 157.4 | 54     | 217.4        | 71          | 170.0       | 17     | 243.0 |

West Virginia Bureau for Public Health

Health Statistics Center, Vital Statistics System, 2022

|   | Number and Rate by County |       |        |       |        |       |        |       |  |
|---|---------------------------|-------|--------|-------|--------|-------|--------|-------|--|
| Selected Causes of Death                                      | Pleas                     | ants  | Pocaho | ntas  | Prest  | on    | Putn   | am    |  |
|   | Number                    | Rate  | Number | Rate  | Number | Rate  | Number | Rate  |  |
| Fetal Deaths  | 1                         | 13.3  | 2      | 26.7  | 2      | 6.0   | 2      | 3.9   |  |
| Total Deaths, All Causes                                      | 97                        | 12.9  | 107    | 12.7  | 387    | 11.4  | 603    | 10.6  |  |
| Deaths Under One Year   | 0                         | 0.0   | 0      | 0.0   | 1      | 3.0   | 2      | 3.9   |  |
| Deaths Under 28 Days  | 0                         | 0.0   | 0      | 0.0   | 1      | 3.0   | 1      | 1.9   |  |
| Tuberculosis  | 0                         | 0.0   | 0      | 0.0   | 0      | 0.0   | 0      | 0.0   |  |
| Septicemia  | 1                         | 13.3  | 3      | 35.7  | 3      | 8.9   | 7      | 12.3  |  |
| Human Immunodeficiency Virus Infection                        | 0                         | 0.0   | 0      | 0.0   | 0      | 0.0   | 0      | 0.0   |  |
| Malignant Neoplasms   | 20                        | 266.4 | 26     | 309.0 | 88     | 260.1 | 122    | 215.2 |  |
| of Digestive Organs   | 3                         | 40.0  | 9      | 107.0 | 20     | 59.1  | 16     | 28.2  |  |
| Colon   | 0                         | 0.0   | 3      | 35.7  | 5      | 14.8  | 5      | 8.8   |  |
| Pancreas  | 2                         | 26.6  | 4      | 47.5  | 4      | 11.8  | 7      | 12.3  |  |
| of Respiratory and Intrathoracic Organs                       | 7                         | 93.2  | 8      | 95.1  | 24     | 70.9  | 41     | 72.3  |  |
| Trachea, Bronchus and Lung                                    | 7                         | 93.2  | 8      | 95.1  | 24     | 70.9  | 40     | 70.6  |  |
| of Breast   | 1                         | 13.3  | 1      | 11.9  | 7      | 20.7  | 7      | 12.3  |  |
| of Genitourinary Organs                                       | 4                         | 53.3  | 3      | 35.7  | 14     | 41.4  | 24     | 42.3  |  |
| Cervix Uteri  | 0                         | 0.0   | 0      | 0.0   | 1      | 3.0   | 0      | 0.0   |  |
| Ovary   | 0                         | 0.0   | 1      | 11.9  | 2      | 5.9   | 3      | 5.3   |  |
| Prostate  | 0                         | 0.0   | 0      | 0.0   | 5      | 14.8  | 6      | 10.6  |  |
| Bladder   | 0                         | 0.0   | 1      | 11.9  | 3      | 8.9   | 8      | 14.1  |  |
| All Other (Malignant Neoplasms)                               | 5                         | 66.6  | 5      | 59.4  | 23     | 68.0  | 34     | 60.0  |  |
| Benign Neoplasms, Carcinoma in Situ and Unspecified Neoplasms | 0                         | 0.0   | 0      | 0.0   | 4      | 11.8  | 6      | 10.6  |  |
| Diabetes Mellitus   | 6                         | 79.9  | 7      | 83.2  | 28     | 82.7  | 22     | 38.8  |  |
| Dementia  | 4                         | 53.3  | 1      | 11.9  | 6      | 17.7  | 35     | 61.7  |  |
| Alzheimer's Disease   | 11                        | 146.5 | 1      | 11.9  | 9      | 26.6  | 30     | 52.9  |  |
| Major Cardiovascular Disease                                  | 25                        | 333.0 | 32     | 380.3 | 107    | 316.2 | 174    | 307.0 |  |
| Diseases of the Heart   | 23                        | 306.4 | 23     | 273.4 | 81     | 239.4 | 144    | 254.0 |  |
| Ischemic Heart Disease  | 15                        | 199.8 | 14     | 166.4 | 55     | 162.5 | 106    | 187.0 |  |
| Essential Hypertension and Hypertensive Renal Disease         | 1                         | 13.3  | 0      | 0.0   | 6      | 17.7  | 3      | 5.3   |  |
| Cerebrovascular Diseases (Stroke)                             | 1                         | 13.3  | 7      | 83.2  | 16     | 47.3  | 22     | 38.8  |  |
| Arteriosclerosis  | 0                         | 0.0   | 0      | 0.0   | 0      | 0.0   | 0      | 0.0   |  |
| Other Diseases of Arteries, Arterioles and Capillaries        | 0                         | 0.0   | 2      | 23.8  | 4      | 11.8  | 5      | 8.8   |  |
| Influenza and Pneumonia                                       | 1                         | 13.3  | 3      | 35.7  | 12     | 35.5  | 13     | 22.9  |  |
| Influenza   | 1                         | 13.3  | 1      | 11.9  | 2      | 5.9   | 2      | 3.5   |  |
| Pneumonia   | 0                         | 0.0   | 2      | 23.8  | 10     | 29.6  | 11     | 19.4  |  |
| Chronic Lower Respiratory Diseases                            | 6                         | 79.9  | 6      | 71.3  | 35     | 103.4 | 31     | 54.7  |  |
| Bronchitis, Emphysema and Asthma                              | 0                         | 0.0   | 1      | 11.9  | 2      | 5.9   | 5      | 8.8   |  |
| Lung Diseases due to External Agents                          | 0                         | 0.0   | 0      | 0.0   | 4      | 11.8  | 2      | 3.5   |  |
| Coal Worker's Pneumoconiosis                                  | 0                         | 0.0   | 0      | 0.0   | 1      | 3.0   | 0      | 0.0   |  |
| Chronic Liver Disease and Cirrhosis                           | 1                         | 13.3  | 1      | 11.9  | 8      | 23.6  | 6      | 10.6  |  |
| Nephritis, Nephrotic Syndrome and Nephrosis                   | 2                         | 26.6  | 3      | 35.7  | 7      | 20.7  | 12     | 21.2  |  |
| Congenital Malformations                                      | 0                         | 0.0   | 0      | 0.0   | 0      | 0.0   | 2      | 3.5   |  |
| III-Defined and Unknown Causes of Death                       | 1                         | 13.3  | 0      | 0.0   | 5      | 14.8  | 6      | 10.6  |  |
| Accidents, All Forms  | 7                         | 93.2  | 9      | 107.0 | 12     | 35.5  | 43     | 75.9  |  |
| Motor Vehicle   | 1                         | 13.3  | 5      | 59.4  | 4      | 11.8  | 9      | 15.9  |  |
| Falls   | 3                         | 40.0  | 2      | 23.8  | 3      | 8.9   | 10     | 17.6  |  |
| Drownings   | 0                         | 0.0   | 0      | 0.0   | 0      | 0.0   | 0      | 0.0   |  |
| Smoke, Fires and Flames                                       | 0                         | 0.0   | 1      | 11.9  | 0      | 0.0   | 0      | 0.0   |  |
| Poisonings  | 3                         | 40.0  | 1      | 11.9  | 3      | 8.9   | 21     | 37.0  |  |
| Other Accidents   | 0                         | 0.0   | 0      | 0.0   | 2      | 5.9   | 3      | 5.3   |  |
| Intentional Self-Harm (Suicide)                               | 0                         | 0.0   | 2      | 23.8  | 7      | 20.7  | 9      | 15.9  |  |
| Assault (Homicide)  | 0                         | 0.0   | 0      | 0.0   | 4      | 11.8  | 0      | 0.0   |  |
| Injury Undetermined Whether Accidental or Purposely Inflicted | 0                         | 0.0   | 0      | 0.0   | 0      | 0.0   | 3      | 5.3   |  |
| All Other Causes (Residual)                                   | 12                        | 159.9 | 13     | 154.5 | 48     | 141.8 | 80     | 141.1 |  |

All Other Causes (Residual)
West Virginia Bureau for Public Health

Health Statistics Center, Vital Statistics System, 2022

|   |         | Number and Rate by County |         |             |         |              |        |              |  |  |
|---|---------|---------------------------|---------|-------------|---------|--------------|--------|--------------|--|--|
| Selected Causes of Death  | Ralei   | gh                        | Rando   | lph         | Ritch   | ie           | Roai   | ne           |  |  |
|   | Number  | Rate                      | Number  | Rate        | Number  | Rate         | Number | Rate         |  |  |
| Fetal Deaths  | 4       | 5.0                       | 2       | 7.7         | 0       | 0.0          | 1      | 7.5          |  |  |
| Total Deaths, All Causes  | 1,099   | 14.8                      | 353     | 12.2        | 133     | 13.7         | 236    | 16.9         |  |  |
| Deaths Under One Year   | 7       | 8.8                       | 1       | 3.8         | 0       | 0.0          | 0      | 0.0          |  |  |
| Deaths Under 28 Days  | 6       | 7.5                       | 0       | 0.0         | 0       | 0.0          | 0      | 0.0          |  |  |
| Tuberculosis  | 0       | 0.0                       | 0       | 0.0         | 0       | 0.0          | 0      | 0.0          |  |  |
| Septicemia  | 21      | 28.3                      | 1       | 3.5         | 2       | 20.6         | 3      | 21.5         |  |  |
| Human Immunodeficiency Virus Infection  | 2       | 2.7                       | 0       | 0.0         | 0       | 0.0          | 0      | 0.0          |  |  |
| Malignant Neoplasms   | 187     | 251.8                     | 79      | 274.1       | 27      | 277.7        | 64     | 459.4        |  |  |
| of Digestive Organs   | 40      | 53.9                      | 17      | 59.0        | 5       | 51.4         | 18     | 129.2        |  |  |
| Colon   | 15      | 20.2                      | 4       | 13.9        | 3       | 30.9         | 6      | 43.1         |  |  |
| Pancreas  | 4       | 5.4                       | 3       | 10.4        | 0       | 0.0          | 5      | 35.9         |  |  |
| of Respiratory and Intrathoracic Organs   | 55      | 74.1                      | 26      | 90.2        | 5       | 51.4         | 27     | 193.8        |  |  |
| Trachea, Bronchus and Lung  | 52      | 70.0                      | 26      | 90.2        | 5       | 51.4         | 25     | 179.4        |  |  |
| of Breast   | 15      | 20.2                      | 5       | 17.3        | 3       | 30.9         | 3      | 21.5         |  |  |
| of Genitourinary Organs   | 22      | 29.6                      | 17      | 59.0        | 5       | 51.4         | 2      | 14.4         |  |  |
| Cervix Uteri  | 2       | 2.7                       | 0       | 0.0         | 0       | 0.0          | 1      | 7.2          |  |  |
| Ovary   | 2       | 2.7                       | 2       | 6.9         | 0       | 0.0          | 0      | 0.0          |  |  |
| Prostate  | 9       | 12.1                      | 4       | 13.9        | 3       | 30.9         | 0      | 0.0          |  |  |
| Bladder   | 3       | 4.0                       | 5       | 17.3        | 1       | 10.3         | 1      | 7.2          |  |  |
| All Other (Malignant Neoplasms)   | 55      | 74.1                      | 14      | 48.6        | 9       | 92.6         | 14     | 100.5        |  |  |
| Benign Neoplasms, Carcinoma in Situ and Unspecified Neoplasms                     | 8       | 10.8                      | 0       | 0.0         | 2       | 20.6         | 3      | 21.5         |  |  |
| Diabetes Mellitus   | 46      | 61.9                      | 8       | 27.8        | 3       | 30.9         | 2      | 14.4         |  |  |
| Dementia  | 33      | 44.4                      | 17      | 59.0        | 1       | 10.3         | 12     | 86.1         |  |  |
| Alzheimer's Disease   | 7       | 9.4                       | 21      | 72.9        | 9       | 92.6         | 15     | 107.7        |  |  |
| Major Cardiovascular Disease  | 329     | 443.1                     | 104     | 360.8       | 38      | 390.9        | 53     | 380.4        |  |  |
| Diseases of the Heart   | 258     | 347.5                     | 79      | 274.1       | 27      | 277.7        | 39     | 279.9        |  |  |
| Ischemic Heart Disease  | 179     | 241.1                     | 52      | 180.4       | 24      | 246.9        | 23     | 165.1        |  |  |
| Essential Hypertension and Hypertensive Renal Disease                             | 15      | 20.2                      | 6       | 20.8        | 1       | 10.3         | 1      | 7.2          |  |  |
| Cerebrovascular Diseases (Stroke)   | 46<br>0 | 61.9                      | 17<br>1 | 59.0<br>3.5 | 10<br>0 | 102.9<br>0.0 | 10     | 71.8         |  |  |
| Arteriosclerosis  |         | 0.0                       |         |             |         |              | 1<br>2 | 7.2          |  |  |
| Other Diseases of Arteries, Arterioles and Capillaries<br>Influenza and Pneumonia | 10      | 13.5<br>17.5              | 1<br>12 | 3.5<br>41.6 | 0<br>3  | 0.0<br>30.9  | 6      | 14.4<br>43.1 |  |  |
|   | 13<br>6 |                           | 2       |             | 0       |              | 2      |              |  |  |
| Influenza<br>Pneumonia  | 7       | 8.1<br>9.4                | 10      | 6.9<br>34.7 | 3       | 0.0<br>30.9  | 4      | 14.4<br>28.7 |  |  |
| Chronic Lower Respiratory Diseases  | 105     | 141.4                     | 23      | 79.8        | 13      | 133.7        | 24     | 172.3        |  |  |
| Bronchitis, Emphysema and Asthma  | 6       | 8.1                       | 0       | 0.0         | 0       | 0.0          | 0      | 0.0          |  |  |
| Lung Diseases due to External Agents  | 13      | 17.5                      | 1       | 3.5         | 2       | 20.6         | 0      | 0.0          |  |  |
| Coal Worker's Pneumoconiosis  | 4       | 5.4                       | 1       | 3.5         | 0       | 0.0          | 0      | 0.0          |  |  |
| Chronic Liver Disease and Cirrhosis   | 16      | 21.5                      | 8       | 27.8        | 3       | 30.9         | 5      | 35.9         |  |  |
| Nephritis, Nephrotic Syndrome and Nephrosis                                       | 34      | 45.8                      | 5       | 17.3        | 4       | 41.1         | 2      | 14.4         |  |  |
| Congenital Malformations  | 5       | 6.7                       | 1       | 3.5         | 0       | 0.0          | 0      | 0.0          |  |  |
| Ill-Defined and Unknown Causes of Death   | 9       | 12.1                      | 0       | 0.0         | 1       | 10.3         | 1      | 7.2          |  |  |
| Accidents, All Forms  | 79      | 106.4                     | 18      | 62.5        | 5       | 51.4         | 13     | 93.3         |  |  |
| Motor Vehicle   | 15      | 20.2                      | 5       | 17.3        | 3       | 30.9         | 6      | 43.1         |  |  |
| Notor Vernicle<br>Falls   | 9       | 12.1                      | 5       | 17.3        | 0       | 0.0          | 2      | 14.4         |  |  |
| Prownings   | 1       | 1.3                       | 1       | 3.5         | 0       | 0.0          | 0      | 0.0          |  |  |
| Smoke, Fires and Flames   | 0       | 0.0                       | 1       | 3.5         | 0       | 0.0          | 0      | 0.0          |  |  |
| Snioke, Thes and Hames  | 50      | 67.3                      | 2       | 6.9         | 1       | 10.3         | 5      | 35.9         |  |  |
| Other Accidents   | 4       | 5.4                       | 4       | 13.9        | 1       | 10.3         | 0      | 0.0          |  |  |
| Intentional Self-Harm (Suicide)   | 19      | 25.6                      | 7       | 24.3        | 2       | 20.6         | 5      | 35.9         |  |  |
| Assault (Homicide)  | 4       | 5.4                       | 1       | 3.5         | 3       | 30.9         | 2      | 14.4         |  |  |
| Injury Undetermined Whether Accidental or Purposely Inflicted                     | 6       | 8.1                       | 0       | 0.0         | 0       | 0.0          | 1      | 7.2          |  |  |
| All Other Causes (Residual)   | 163     | 219.5                     | 47      | 163.1       | 15      | 154.3        | 25     | 179.4        |  |  |

West Virginia Bureau for Public Health Health Statistics Center, Vital Statistics System, 2022

| Summers   Taylor   Tucker   Taylor   Tucker   Taylor   Tucker   Taylor   Number   Rate   Num   | Rate<br>0.0<br>13.4<br>0.0<br>0.0<br>0.0<br>11.4<br>0.0 |
|--|---|
| Fetal Deaths   | 0.0<br>13.4<br>0.0<br>0.0<br>0.0<br>11.4                |
| Fetal Deaths   1   9.9   2   13.7   0   0.0   0   0   1   17   183   14.3   208   12.3   98   14.1   117  Deaths Under One Year   0   0.0   0   0.0   0   0.0   1   17.9   0   0   0   0   0   0   0   0   0   | 0.0<br>13.4<br>0.0<br>0.0<br>0.0<br>11.4                |
| -Deaths Under One Year -Deaths Under 28 Days 0 0 0.0 0 0 0.0 1 17.9 0 Tuberculosis 0 0 0.0 0 0 0.0 1 17.9 0 Septicemia 13 23.5 4 23.7 1 14.4 1 Human Immunodeficiency Virus Infection 0 0 0.0 0 0 0 0 0 0 0 0 0 0 Malignant Neoplasms 37 290.0 43 255.0 24 345.1 29 -of Digestive Organs 7 54.9 11 65.2 12 172.5 5 -of Digestive Organs 1 1 7.8 5 29.7 2 28.8 4 -Of Respiratory and Intrathoracic Organs 1 1 7.8 5 29.7 2 28.8 4 -Of Respiratory and Intrathoracic Organs 1 1 7.8 5 29.7 2 28.8 4 -of Respiratory and Intrathoracic Organs 1 1 7.8 5 29.7 2 28.8 4 -of Respiratory and Intrathoracic Organs 1 1 7.8 5 29.7 2 28.8 2 -of Genitourinary Organs 1 1 7.8 5 29.7 2 28.8 2 -of Genitourinary Organs 1 1 7.8 5 29.7 2 28.8 2 -of Genitourinary Organs 1 1 7.8 1 106.7 4 57.5 15 -of Genitourinary Organs 1 1 7.8 1 5.9 0 0.0 0 -of Carryix Uteri 1 1 7.8 1 5.9 0 0.0 0 -of Carryix Uteri 1 1 7.8 1 5.9 0 0.0 0 -of Carryix Uteri -of Organs -of Org | 0.0<br>0.0<br>0.0<br>11.4                               |
| -Deaths Under 28 Days Tuberculosis 0 0 0.0 0 0.0 0 0.0 1 17.9 0 Tuberculosis 0 0 0.0 0 0.0 0 0.0 0 0.0 0 0 0.0 0 0.0 0 0.0 0 0 0.0 0 0.0 0 0.0 0 0 0.0 0 0.0 0 0.0 0 0 0.0 0 0.0 0 0.0 0 0 0.0 0 0.0 0 0.0 0 0 0.0 0 0.0 0 0.0 0 0 0.0 0 0.0 0 0.0 0 0 0.0 0 0.0 0 0.0 0 0 0.0 0 0.0 0 0.0 0 0 0.0 0 0 0.0 0 0.0 0 0 0.0 0 0 0.0 0 0 0.0 0 0 0.0 0 0 0.0 0 0 0.0 0 0 0.0 0 0 0.0 0 0 0.0 0 0 0.0 0 0 0.0 0 0 0.0 0 0 0 0.0 0 0 0.0 0 0 0.0 0 0 0 0.0 0 0 0.0 0 0 0.0 0 0 0 0 0   | 0.0<br>0.0<br>11.4                                      |
| Tuberculosis Septicemia 3 23.5 4 23.7 1 14.4 1 Human Immunodeficiency Virus Infection 0 0.0 0.0 0 0.0 0 0.0 0 Malignant Neoplasms  | 0.0<br>11.4   |
| Septicemia   3   23.5   4   23.7   1   14.4   1   1   1   1   1   1   1   1   1  | 11.4  |
| Human Immunodeficiency Virus Infection   0   0.0   0   0.0   0   0.0   0   0   |   |
| Malignant Neoplasms  | 0.0   |
| Malignant Neoplasms  |   |
| Of Digestive OrgansColonColonColonColonColon   | 331.6   |
| Colon  | 57.2  |
| Pancreas  Respiratory and Intrathoracic Organs  14 109.7 19 112.7 4 57.5 15  Trachea, Bronchus and Lung  14 109.7 18 106.7 4 57.5 15  Greast  Genitourinary Organs  5 39.2 6 35.6 1 14.4 4  Cervix Uteri  1 7.8 1 5.9 0 0.0 0  Crovix Uteri  1 7.8 1 5.9 0 0.0 0  Prostate  1 7.8 2 11.9 0 0.0 0  Bladder  All Other (Malignant Neoplasms)  Benign Neoplasms, Carcinoma in Situ and Unspecified Neoplasms  Benign Neoplasms, Carcinoma in Situ and Unspecified Neoplasms  Benign Neoplasms, Carcinoma in Situ and Unspecified Neoplasms  Benign Neoplasms  6 47.0 4 23.7 1 14.4 2  Alzheimer's Disease  4 31.3 10 59.3 6 86.3 2  Alzheimer's Disease  Major Cardiovascular Disease  50 391.8 60 355.8 37 532.0 34  Lischemic Heart Disease  28 219.4 26 154.2 17 244.4 22  Essential Hypertension and Hypertensive Renal Disease  Cerebrovascular Diseases (Stroke)  Cerebrovascular Diseases of Arteries, Arterioles and Capillaries  0 0.0 0  0 0.0 2 211.9 1 14.4 0  Cher Diseases of Arteries, Arterioles and Capillaries  0 0.0 0  1 0.0 2 21.9 1 14.4 0  Other Diseases of Arteries, Arterioles and Capillaries  0 0.0 0  1 0.0 2 21.9 1 14.4 0  Influenza and Pneumonia  2 15.7 7 41.5 2 28.8 1   | 11.4  |
| of Respiratory and Intrathoracic Organsof Respiratory and Intrathoracic Organsof Breastof Breastof Breastof Genitourinary OrgansCervix UteriCervix UteriCervix UteriProstateAll Other (Malignant Neoplasms)Benign Neoplasms, Carcinoma in Situ and Unspecified Neoplasms Diabetes MellitusAll Other (Malignant Neoplasms)  | 45.7  |
| Trachea, Bronchus and Lung   | 171.5   |
| of Breast 3 23.5 1 5.9 2 28.8 2of Genitourinary Organs 5 39.2 6 35.6 1 14.4 4Cervix Uteri 1 7.8 1 5.9 0 0.0 0Ovary 1 7.8 1 5.9 0 0.0 1Prostate 1 7.8 1 5.9 0 0.0 1Bladder 1 7.8 1 5.9 0 0.0 0Bladder 1 7.8 1 5.9 0 0.0 0   | 171.5   |
| of Genitourinary Organsof Genitourinary OrgansCervix UteriCervix UteriCovaryProstateProstateBladderBladderBladderBladderBladderBladderBladderBladderBladderBladderBladderBladderBladder  | 22.9  |
| Cervix UteriOvaryOvaryOvaryOvary   | 45.7  |
| Ovary  | 0.0   |
| Prostate   | 11.4  |
| BladderAll Other (Malignant Neoplasms)  Benign Neoplasms, Carcinoma in Situ and Unspecified Neoplasms  Diabetes Mellitus  Dementia  Alzonometria  Alzonometria  Major Cardiovascular Disease  Major Cardiovascular Disease Ischemic Heart Ischemic Heart Disease Essential Hypertension and Hypertensive Renal Disease Essential Hypertension and Hypertensive Renal Disease   | 0.0   |
| All Other (Malignant Neoplasms)  Benign Neoplasms, Carcinoma in Situ and Unspecified Neoplasms  0 0.0 0 0.0 2 28.8 1  Diabetes Mellitus  8 62.7 9 53.4 1 14.4 4  Dementia  6 47.0 4 23.7 1 14.4 2  Alzheimer's Disease  4 31.3 10 59.3 6 86.3 2  Major Cardiovascular Disease  50 391.8 60 355.8 37 532.0 34 Diseases of the Heart Ischemic Heart Disease  28 219.4 26 154.2 17 244.4 22 Essential Hypertension and Hypertensive Renal Disease Cerebrovascular Diseases (Stroke)  7 54.9 5 29.7 5 71.9 3 Arteriosclerosis  0 0.0 2 11.9 1 14.4 0  Influenza and Pneumonia  2 15.7 7 41.5 2 28.8 3 Influenza Influenza  | 11.4  |
| Benign Neoplasms, Carcinoma in Situ and Unspecified Neoplasms   0   0.0   0   0.0   2   28.8   1   | 34.3  |
| Diabetes Mellitus       8       62.7       9       53.4       1       14.4       4         Dementia       6       47.0       4       23.7       1       14.4       2         Alzheimer's Disease       4       31.3       10       59.3       6       86.3       2         Major Cardiovascular Disease       50       391.8       60       355.8       37       532.0       34        Diseases of the Heart       41       321.3       46       272.8       28       402.6       30        Ischemic Heart Disease       28       219.4       26       154.2       17       244.4       22        Essential Hypertension and Hypertensive Renal Disease       2       15.7       3       17.8       2       28.8       1        Cerebrovascular Diseases (Stroke)       7       54.9       5       29.7       5       71.9       3        Arteriosclerosis       0       0.0       2       11.9       1       14.4       0        Other Diseases of Arteries, Arterioles and Capillaries       0       0.0       4       23.7       1       14.4       0         Influenza and Pneumonia       2       15.7       7 <td>11.4</td>  | 11.4  |
| Dementia   | 45.7  |
| Alzheimer's Disease       4       31.3       10       59.3       6       86.3       2         Major Cardiovascular Disease       50       391.8       60       355.8       37       532.0       34        Diseases of the Heart       41       321.3       46       272.8       28       402.6       30        Ischemic Heart Disease       28       219.4       26       154.2       17       244.4       22        Essential Hypertension and Hypertensive Renal Disease       2       15.7       3       17.8       2       28.8       1        Cerebrovascular Diseases (Stroke)       7       54.9       5       29.7       5       71.9       3        Arteriosclerosis       0       0.0       2       11.9       1       14.4       0        Other Diseases of Arteries, Arterioles and Capillaries       0       0.0       4       23.7       1       14.4       0         Influenza and Pneumonia       2       15.7       7       41.5       2       28.8       3        Influenza       2       15.7       2       11.9       2       28.8       1   | 22.9  |
| Major Cardiovascular Disease     50     391.8     60     355.8     37     532.0     34      Diseases of the Heart     41     321.3     46     272.8     28     402.6     30      Ischemic Heart Disease     28     219.4     26     154.2     17     244.4     22  | 22.9  |
| Diseases of the HeartDiseases of the HeartDiseases of the HeartIschemic Heart DiseaseIschemic Heart DiseaseEssential Hypertension and Hypertensive Renal DiseaseEssential Hypertension and Hypertensive Renal DiseaseCerebrovascular Diseases (Stroke)ArteriosclerosisArteriosclerosisOther Diseases of Arteries, Arterioles and CapillariesOther Diseases of Arteries, Arterioles and CapillariesOther Diseases of Arteries, Arterioles and Capillaries   | 388.7   |
| Ischemic Heart Disease 28 219.4 26 154.2 17 244.4 22Essential Hypertension and Hypertensive Renal Disease 2 15.7 3 17.8 2 28.8 1Cerebrovascular Diseases (Stroke) 7 54.9 5 29.7 5 71.9 3Arteriosclerosis 0 0.0 2 11.9 1 14.4 0Other Diseases of Arteries, Arterioles and Capillaries 0 0.0 4 23.7 1 14.4 0 Influenza and Pneumonia 2 15.7 7 41.5 2 28.8 3Influenza 2 15.7 2 11.9 2 28.8 1  | 343.0   |
| Essential Hypertension and Hypertensive Renal Disease 2 15.7 3 17.8 2 28.8 1Cerebrovascular Diseases (Stroke) 7 54.9 5 29.7 5 71.9 3Arteriosclerosis 0 0.0 2 11.9 1 14.4 0Other Diseases of Arteries, Arterioles and Capillaries 0 0.0 4 23.7 1 14.4 0 Influenza and Pneumonia 2 15.7 7 41.5 2 28.8 3Influenza 2 15.7 2 11.9 2 28.8 1  | 251.5   |
| Cerebrovascular Diseases (Stroke) 7 54.9 5 29.7 5 71.9 3Arteriosclerosis 0 0.0 2 11.9 1 14.4 0Other Diseases of Arteries, Arterioles and Capillaries 0 0.0 4 23.7 1 14.4 0 Influenza and Pneumonia 2 15.7 7 41.5 2 28.8 3Influenza 2 15.7 2 11.9 2 28.8 1  | 11.4  |
| Arteriosclerosis 0 0.0 2 11.9 1 14.4 0Other Diseases of Arteries, Arterioles and Capillaries 0 0.0 4 23.7 1 14.4 0 Influenza and Pneumonia 2 15.7 7 41.5 2 28.8 3Influenza 2 15.7 2 11.9 2 28.8 1  | 34.3  |
| Other Diseases of Arteries, Arterioles and Capillaries 0 0.0 4 23.7 1 14.4 0 Influenza and Pneumonia 2 15.7 7 41.5 2 28.8 3Influenza 2 15.7 2 11.9 2 28.8 1  | 0.0   |
| Influenza and Pneumonia 2 15.7 7 41.5 2 28.8 3Influenza 2 15.7 2 11.9 2 28.8 1   | 0.0   |
| Influenza 2 15.7 2 11.9 2 28.8 1   | 34.3  |
|  | 11.4  |
| Pneumonia 0 0.0 5 29.7 0 0.0 2   | 22.9  |
| Chronic Lower Respiratory Diseases 18 141.1 19 112.7 7 100.6 8   | 91.5  |
| Bronchitis, Emphysema and Asthma 0 0.0 0 0.0 1   | 11.4  |
| Lung Diseases due to External Agents 0 0.0 3 17.8 0 0.0 2  | 22.9  |
| Coal Worker's Pneumoconiosis 0 0.0 0 0.0 0 0.0 0   | 0.0   |
| Chronic Liver Disease and Cirrhosis  | 22.9  |
| Nephritis, Nephrotic Syndrome and Nephrosis  1 7.8 4 23.7 2 28.8 5   | 57.2  |
| Congenital Malformations 1 7.8 0 0.0 0 0.0 0   | 0.0   |
| III-Defined and Unknown Causes of Death  | 22.9  |
| Accidents, All Forms 15 117.6 9 53.4 1 14.4 6  | 68.6  |
| Motor Vehicle 5 39.2 2 11.9 0 0.0 2  | 22.9  |
| Falls 2 15.7 3 17.8 0 0.0 2  | 22.9  |
| Drownings 0 0.0 0 0.0 0 0.0 0  | 0.0   |
| Smoke, Fires and Flames 0 0.0 0 0.0 0 0.0 0  | 0.0   |
| Poisonings 5 39.2 4 23.7 1 14.4 2  | 22.9  |
| Other Accidents 3 23.5 0 0.0 0 0.0 0   | 0.0   |
| Intentional Self-Harm (Suicide) 2 15.7 2 11.9 1 14.4 3   | 34.3  |
| Assault (Homicide) 0 0.0 1 5.9 1 14.4 0  | 0.0   |
| Injury Undetermined Whether Accidental or Purposely Inflicted 0 0.0 1 5.9 0 0.0 0  | 0.0   |
| All Other Causes (Residual) 27 211.6 29 172.0 9 129.4 13   | 148.6   |

West Virginia Bureau for Public Health

Health Statistics Center, Vital Statistics System, 2022

|   | Number and Rate by County |              |         |              |        |             |        |              |  |  |
|---|---------------------------|--------------|---------|--------------|--------|-------------|--------|--------------|--|--|
| Selected Causes of Death                                      | Upsh                      | ur           | Wayne   |              | Webs   | ter         | Wetz   | zel          |  |  |
|   | Number                    | Rate         | Number  | Rate         | Number | Rate        | Number | Rate         |  |  |
| Fetal Deaths  | 2                         | 8.0          | 2       | 5.3          | 0      | 0.0         | 0      | 0.0          |  |  |
| Total Deaths, All Causes                                      | 254                       | 10.4         | 534     | 13.4         | 126    | 15.2        | 235    | 15.4         |  |  |
| Deaths Under One Year   | 3                         | 12.0         | 1       | 2.7          | 0      | 0.0         | 0      | 0.0          |  |  |
| Deaths Under 28 Days  | 2                         | 8.0          | 1       | 2.7          | Ō      | 0.0         | 0      | 0.0          |  |  |
| Tuberculosis  | 0                         | 0.0          | 0       | 0.0          | 0      | 0.0         | 0      | 0.0          |  |  |
| Septicemia  | 1                         | 4.1          | 10      | 25.0         | 5      | 60.4        | 3      | 19.6         |  |  |
| Human Immunodeficiency Virus Infection                        | 0                         | 0.0          | 0       | 0.0          | 0      | 0.0         | 0      | 0.0          |  |  |
| Malignant Neoplasms   | 56                        | 229.4        | 105     | 262.9        | 20     | 241.4       | 52     | 340.5        |  |  |
| of Digestive Organs   | 16                        | 65.5         | 25      | 62.6         | 7      | 84.5        | 11     | 72.0         |  |  |
| Colon   | 4                         | 16.4         | 5       | 12.5         | 2      | 24.1        | 2      | 13.1         |  |  |
| Pancreas  | 8                         | 32.8         | 7       | 17.5         | 2      | 24.1        | 3      | 19.6         |  |  |
| of Respiratory and Intrathoracic Organs                       | 19                        | 77.8         | 33      | 82.6         | 7      | 84.5        | 14     | 91.7         |  |  |
| Trachea, Bronchus and Lung                                    | 17                        | 69.6         | 31      | 77.6         | 6      | 72.4        | 13     | 85.1         |  |  |
| of Breast   | 5                         | 20.5         | 6       | 15.0         | 1      | 12.1        | 3      | 19.6         |  |  |
| of Genitourinary Organs                                       | 4                         | 16.4         | 19      | 47.6         | 2      | 24.1        | 11     | 72.0         |  |  |
| Cervix Uteri  | 0                         | 0.0          | 0       | 0.0          | 0      | 0.0         | 0      | 0.0          |  |  |
| Ovary   | 1                         | 4.1          | 0       | 0.0          | 1      | 12.1        | 1      | 6.5          |  |  |
| Prostate  | 0                         | 0.0          | 6       | 15.0         | 1      | 12.1        | 2      | 13.1         |  |  |
| Bladder   | 2                         | 8.2          | 5       | 12.5         | 0      | 0.0         | 4      | 26.2         |  |  |
| All Other (Malignant Neoplasms)                               | 12                        | 49.2         | 22      | 55.1         | 3      | 36.2        | 13     | 85.1         |  |  |
| Benign Neoplasms, Carcinoma in Situ and Unspecified Neoplasms | 1                         | 4.1          | 3       | 7.5          | 2      | 24.1        | 1      | 6.5          |  |  |
| Diabetes Mellitus   | 7                         | 28.7         | 17      | 42.6         | 7      | 84.5        | 5      | 32.7         |  |  |
| Dementia  | 11                        | 45.1         | 19      | 47.6         | 5      | 60.4        | 7      | 45.8         |  |  |
| Alzheimer's Disease   | 7                         | 28.7         | 22      | 55.1         | 1      | 12.1        | 9      | 58.9         |  |  |
| Major Cardiovascular Disease                                  | 72                        | 294.9        | 140     | 350.5        | 41     | 494.9       | 61     | 399.5        |  |  |
| Diseases of the Heart   | 57                        | 233.5        | 105     | 262.9        | 30     | 362.1       | 47     | 307.8        |  |  |
| Ischemic Heart Disease  | 39                        | 159.7        | 60      | 150.2        | 28     | 338.0       | 30     | 196.5        |  |  |
| Essential Hypertension and Hypertensive Renal Disease         | 4                         | 16.4         | 7       | 17.5         | 2      | 24.1        | 4      | 26.2         |  |  |
| Cerebrovascular Diseases (Stroke)                             | 10                        | 41.0         | 25      | 62.6         | 6      | 72.4        | 5      | 32.7         |  |  |
| Arteriosclerosis  | 1                         | 4.1          | 0       | 0.0          | 0      | 0.0         | 1      | 6.5          |  |  |
| Other Diseases of Arteries, Arterioles and Capillaries        | 0                         | 0.0          | 3       | 7.5          | 3      | 36.2        | 4      | 26.2         |  |  |
| Influenza and Pneumonia                                       | 3                         | 12.3         | 7       | 17.5         | 4      | 48.3        | 10     | 65.5         |  |  |
| Influenza   | 1                         | 4.1          | 3       | 7.5          | 1      | 12.1        | 2      | 13.1         |  |  |
| Pneumonia   | 2                         | 8.2          | 4       | 10.0         | 3      | 36.2        | 8      | 52.4         |  |  |
| Chronic Lower Respiratory Diseases                            | 25                        | 102.4        | 41      | 102.6        | 5      | 60.4        | 16     | 104.8        |  |  |
| Bronchitis, Emphysema and Asthma                              | 6                         | 24.6         | 1       | 2.5          | 0      | 0.0         | 2      | 13.1         |  |  |
| Lung Diseases due to External Agents                          | 2                         | 8.2          | 5       | 12.5         | 5      | 60.4        | 2      | 13.1         |  |  |
| Coal Worker's Pneumoconiosis                                  | 1                         | 4.1          | 0       | 0.0          | 2      | 24.1        | 0      | 0.0          |  |  |
| Chronic Liver Disease and Cirrhosis                           | 4                         | 16.4         | 9       | 22.5         | 3      | 36.2        | 3      | 19.6         |  |  |
| Nephritis, Nephrotic Syndrome and Nephrosis                   | 6                         | 24.6         | 13      | 32.5         | 1      | 12.1        | 6      | 39.3         |  |  |
| Congenital Malformations                                      | 0                         | 0.0          | 2       | 5.0          | 0      | 0.0         | 0      | 0.0          |  |  |
| III-Defined and Unknown Causes of Death                       | 4                         | 16.4         | 10      | 25.0         | 0      | 0.0         | 4      | 26.2         |  |  |
| Accidents, All Forms  | 8                         | 32.8         | 47      | 117.7        | 6      | 72.4        | 20     | 131.0        |  |  |
| Motor Vehicle   | 3                         | 12.3<br>12.3 | 12<br>6 | 30.0<br>15.0 | 1      | 12.1        | 8      | 52.4<br>19.6 |  |  |
| Falls<br>Drownings  | 0                         | 0.0          | 0       | 0.0          | 2<br>0 | 24.1<br>0.0 | 3<br>1 | 6.5          |  |  |
| Smoke, Fires and Flames                                       | 0                         | 0.0          | 0       | 0.0          | 0      | 0.0         | 0      | 0.0          |  |  |
| Sinoke, Fires and Flames<br>Poisonings                        | 1                         | 4.1          | 27      | 67.6         | 2      | 24.1        | 6      | 39.3         |  |  |
| Other Accidents   | 1                         | 4.1          | 2       | 5.0          | 1      | 12.1        | 2      | 13.1         |  |  |
| Intentional Self-Harm (Suicide)                               | 5                         | 20.5         | 7       | 17.5         | 1      | 12.1        | 3      | 19.6         |  |  |
| Assault (Homicide)  | 2                         | 8.2          | 3       | 7.5          | 3      | 36.2        | 0      | 0.0          |  |  |
| Injury Undetermined Whether Accidental or Purposely Inflicted | 1                         | 4.1          | 2       | 5.0          | 1      | 12.1        | 0      | 0.0          |  |  |
| All Other Causes (Residual)                                   | 39                        | 159.7        | 72      | 180.3        | 16     | 193.1       | 33     | 216.1        |  |  |

West Virginia Bureau for Public Health

Health Statistics Center, Vital Statistics System, 2022

|  | Number and Rate by County |             |          |              |         |              |             |              |  |  |
|--|---------------------------|-------------|----------|--------------|---------|--------------|-------------|--------------|--|--|
| Selected Causes of Death   | Wir                       | †           | Woo      | nd           | Wyon    | ning         | Tota        | al           |  |  |
| Science Gauses of Beath  | Number                    | Rate        | Number   | Rate         | Number  | Rate         | Number      | Rate         |  |  |
| Fetal Deaths   | 1                         | 18.2        | 3        | 3.3          | 3       | 16.2         | 103         | 5.6          |  |  |
| Total Deaths, All Causes   | 64                        | 11.0        | 1,138    | 13.5         | 317     | 15.3         | 23,462      | 13.0         |  |  |
| Deaths Under One Year  | 0                         | 0.0         | 6        | 6.6          | 2       | 10.8         | 128         | 7.0          |  |  |
| Deaths Under 28 Days   | Ö                         | 0.0         | 3        | 3.3          | 2       | 10.8         | 78          | 4.3          |  |  |
| Tuberculosis   | Ö                         | 0.0         | ő        | 0.0          | 0       | 0.0          | 0           | 0.0          |  |  |
| Septicemia   | 1                         | 17.2        | 12       | 14.3         | 6       | 28.9         | 380         | 21.0         |  |  |
| Human Immunodeficiency Virus Infection                             | 0                         | 0.0         | 0        | 0.0          | 0       | 0.0          | 11          | 0.6          |  |  |
| Malignant Neoplasms  | 10                        | 171.5       | 234      | 277.9        | 59      | 283.8        | 4,676       | 258.9        |  |  |
| of Digestive Organs  | 1                         | 17.2        | 45       | 53.4         | 16      | 77.0         | 1,146       | 63.5         |  |  |
| Colon  | 1                         | 17.2        | 14       | 16.6         | 4       | 19.2         | 366         | 20.3         |  |  |
| Pancreas   | 0                         | 0.0         | 15       | 17.8         | 7       | 33.7         | 297         | 16.4         |  |  |
| of Respiratory and Intrathoracic Organs                            | 4                         | 68.6        | 78       | 92.6         | 24      | 115.5        | 1,415       | 78.4         |  |  |
| Trachea, Bronchus and Lung   | 4                         | 68.6        | 72       | 85.5         | 23      | 110.7        | 1,360       | 75.3         |  |  |
| of Breast  | 2                         | 34.3        | 16       | 19.0         | 3       | 14.4         | 302         | 16.7         |  |  |
| of Genitourinary Organs  | 2                         | 34.3        | 30       | 35.6         | 3       | 14.4         | 636         | 35.2         |  |  |
| Cervix Uteri   | 0                         | 0.0         | 0        | 0.0          | 0       | 0.0          | 28          | 1.6          |  |  |
| Ovary  | 0                         | 0.0         | 4        | 4.8          | 1       | 4.8          | 94          | 5.2          |  |  |
| Prostate   | 0                         | 0.0         | 17       | 20.2         | 0       | 0.0          | 179         | 9.9          |  |  |
| Bladder  | 1                         | 17.2        | 3        | 3.6          | 0       | 0.0          | 135         | 7.5          |  |  |
| All Other (Malignant Neoplasms)                                    | 1                         | 17.2        | 65       | 77.2         | 13      | 62.5         | 1,177       | 65.2         |  |  |
| Benign Neoplasms, Carcinoma in Situ and Unspecified Neoplasms      | 0                         | 0.0         | 8        | 9.5          | 1       | 4.8          | 118         | 6.5          |  |  |
| Diabetes Mellitus  | 5                         | 85.8        | 52       | 61.8         | 12      | 57.7         | 932         | 51.6         |  |  |
| Dementia   | 4                         | 68.6        | 48       | 57.0         | 11      | 52.9         | 920         | 50.9         |  |  |
| Alzheimer's Disease  | 2                         | 34.3        | 41       | 48.7         | 4       | 19.2         | 790         | 43.7         |  |  |
| Major Cardiovascular Disease                                       | 18                        | 308.7       | 324      | 384.8        | 98      | 471.5        | 6,473       | 358.4        |  |  |
| Diseases of the Heart  | 14                        | 240.1       | 259      | 307.6        | 80      | 384.9        | 5,015       | 277.7        |  |  |
| Ischemic Heart Disease   | 8                         | 137.2       | 175      | 207.8        | 61      | 293.5        | 3,292       | 182.3        |  |  |
| Essential Hypertension and Hypertensive Renal Disease              | 2                         | 34.3        | 6        | 7.1          | 3       | 14.4         | 256         | 14.2         |  |  |
| Cerebrovascular Diseases (Stroke)                                  | 1                         | 17.2        | 55       | 65.3         | 13      | 62.5         | 989         | 54.8         |  |  |
| Arteriosclerosis   | 0                         | 0.0         | 1        | 1.2          | 0       | 0.0          | 61          | 3.4          |  |  |
| Other Diseases of Arteries, Arterioles and Capillaries             | 1                         | 17.2        | 3        | 3.6          | 2       | 9.6          | 152         | 8.4          |  |  |
| Influenza and Pneumonia  | 0                         | 0.0         | 29       | 34.4         | 7       | 33.7         | 539         | 29.8         |  |  |
| Influenza  | 0                         | 0.0         | 3        | 3.6          | 1       | 4.8          | 118         | 6.5          |  |  |
| Pneumonia  | 0<br>5                    | 0.0<br>85.8 | 26<br>82 | 30.9<br>97.4 | 6<br>32 | 28.9         | 421         | 23.3<br>95.4 |  |  |
| Chronic Lower Respiratory DiseasesBronchitis, Emphysema and Asthma | 0                         | 0.0         | 2        | 2.4          | 1       | 153.9<br>4.8 | 1,723<br>92 | 5.1          |  |  |
| Lung Diseases due to External Agents                               | 0                         | 0.0         | 3        | 3.6          | 1       | 4.8          | 161         | 8.9          |  |  |
| Coal Worker's Pneumoconiosis                                       | 0                         | 0.0         | 0        | 0.0          | 0       | 0.0          | 23          | 1.3          |  |  |
| Chronic Liver Disease and Cirrhosis                                | 3                         | 51.5        | 20       | 23.8         | 7       | 33.7         | 352         | 19.5         |  |  |
| Nephritis, Nephrotic Syndrome and Nephrosis                        | 2                         | 34.3        | 18       | 21.4         | 6       | 28.9         | 491         | 27.2         |  |  |
| Congenital Malformations   | 1                         | 17.2        | 2        | 2.4          | 0       | 0.0          | 67          | 3.7          |  |  |
| III-Defined and Unknown Causes of Death                            | 0                         | 0.0         | 5        | 5.9          | 6       | 28.9         | 317         | 17.6         |  |  |
| Accidents, All Forms   | 3                         | 51.5        | 60       | 71.3         | 17      | 81.8         | 1,713       | 94.9         |  |  |
| Motor Vehicle  | 1                         | 17.2        | 11       | 13.1         | 3       | 14.4         | 333         | 18.4         |  |  |
| Falls  | 1                         | 17.2        | 15       | 17.8         | 2       | 9.6          | 353         | 19.5         |  |  |
| Drownings  | 0                         | 0.0         | 1        | 1.2          | 0       | 0.0          | 21          | 1.2          |  |  |
| Smoke, Fires and Flames  | 0                         | 0.0         | 4        | 4.8          | 1       | 4.8          | 25          | 1.4          |  |  |
| Poisonings   | 1                         | 17.2        | 27       | 32.1         | 9       | 43.3         | 834         | 46.2         |  |  |
| Other Accidents  | 0                         | 0.0         | 2        | 2.4          | 2       | 9.6          | 147         | 8.1          |  |  |
| Intentional Self-Harm (Suicide)                                    | 0                         | 0.0         | 22       | 26.1         | 4       | 19.2         | 404         | 22.4         |  |  |
| Assault (Homicide)   | 0                         | 0.0         | 5        | 5.9          | 0       | 0.0          | 103         | 5.7          |  |  |
| Injury Undetermined Whether Accidental or Purposely Inflicted      | 0                         | 0.0         | 0        | 0.0          | 0       | 0.0          | 48          | 2.7          |  |  |
| All Other Causes (Residual)  | 10                        | 171.5       | 173      | 205.5        | 46      | 221.3        | 3,244       | 179.6        |  |  |

West Virginia Bureau for Public Health Health Statistics Center, Vital Statistics System, 2022

<sup>\*</sup>Rates for total deaths are per 1,000 population. Rates for fetal deaths, deaths under 1 year and deaths under 28 days are per 1,000 live births. All other rates are per 100,000 population unless otherwise noted.

#### Marriages by County of Occurrence Male-Female, Same-Sex and All Marriages West Virginia, 2018 Table 76

| County     | Male-Female<br>Marriages | Same-Sex<br>Marriages | All<br>Marriages | County     | Male-Female<br>Marriages | Same-Sex<br>Marriages | All<br>Marriages |
|------------|--------------------------|-----------------------|------------------|------------|--------------------------|-----------------------|------------------|
| Barbour    | 95                       | 1                     | 96               | Monongalia | 602                      | 13                    | 615              |
| Berkeley   | 576                      | 17                    | 593              | Monroe     | 76                       | 1                     | 77               |
| Boone      | 146                      | 1                     | 147              | Morgan     | 99                       | 1                     | 100              |
| Braxton    | 84                       | 2                     | 86               | Nicholas   | 156                      | 1                     | 157              |
| Brooke     | 115                      | 0                     | 115              | Ohio       | 281                      | 6                     | 287              |
| Cabell     | 628                      | 24                    | 652              | Pendleton  | 42                       | 0                     | 42               |
| Calhoun    | 39                       | 1                     | 40               | Pleasants  | 56                       | 2                     | 58               |
| Clay       | 62                       | 0                     | 62               | Pocahontas | 42                       | 1                     | 43               |
| Doddridge  | 45                       | 0                     | 45               | Preston    | 158                      | 1                     | 159              |
| Fayette    | 268                      | 7                     | 275              | Putnam     | 301                      | 6                     | 307              |
| Gilmer     | 48                       | 0                     | 48               | Raleigh    | 472                      | 9                     | 481              |
| Grant      | 71                       | 1                     | 72               | Randolph   | 172                      | 2                     | 174              |
| Greenbrier | 221                      | 9                     | 230              | Ritchie    | 51                       | 1                     | 52               |
| Hampshire  | 97                       | 1                     | 98               | Roane      | 87                       | 1                     | 88               |
| Hancock    | 116                      | 0                     | 116              | Summers    | 69                       | 1                     | 70               |
| Hardy      | 68                       | 3                     | 71               | Taylor     | 66                       | 0                     | 66               |
| Harrison   | 440                      | 7                     | 447              | Tucker     | 61                       | 0                     | 61               |
| Jackson    | 185                      | 1                     | 186              | Tyler      | 47                       | 1                     | 48               |
| Jefferson  | 334                      | 10                    | 344              | Upshur     | 179                      | 2                     | 181              |
| Kanawha    | 1,076                    | 35                    | 1,111            | Wayne      | 175                      | 3                     | 178              |
| Lewis      | 125                      | 1                     | 126              | Webster    | 43                       | 1                     | 44               |
| Lincoln    | 92                       | 1                     | 93               | Wetzel     | 92                       | 1                     | 93               |
| Logan      | 265                      | 3                     | 268              | Wirt       | 32                       | 0                     | 32               |
| McDowell   | 105                      | 0                     | 105              | Wood       | 504                      | 8                     | 512              |
| Marion     | 379                      | 7                     | 386              | Wyoming    | 138                      | 1                     | 139              |
| Marshall   | 205                      | 4                     | 209              |            |                          |                       |                  |
| Mason      | 149                      | 3                     | 152              |            |                          |                       |                  |
| Mercer     | 477                      | 12                    | 489              | Total      | 10,735                   | 215                   | 10,950           |
| Mineral    | 36                       | 1                     | 37               |            |                          |                       |                  |
| Mingo      | 187                      | 0                     | 187              |            |                          |                       |                  |

West Virginia Bureau for Public Health

Health Statistics Center, Vital Statistics System, 2022

### All Marriages by Month of Occurrence West Virginia by County, 2018 Table 77

| Barbour 4 1 7 5 4 9 9 17 9 6 6 13 15 8 5 9 96 Berkeley 28 17 33 36 54 78 45 59 96 65 43 39 593 80 one 10 8 100 9 18 16 16 12 19 11 49 9 147 Berkelon 3 5 5 4 5 7 78 45 59 96 65 43 39 593 80 one 10 8 100 9 18 16 16 12 19 11 49 9 147 Berkelon 3 5 5 4 5 7 8 8 21 11 14 14 12 5 5 5 8 7 8 6 Brooke 4 4 8 8 5 8 21 114 14 12 5 5 5 8 8 115 Cabell 25 27 57 48 57 77 66 73 71 15 4 4 4 5 5 6 8 115 Cabell 25 27 57 48 57 77 66 73 71 15 4 4 4 6 6 4 4 4 6 6 40 Clay 3 2 6 1 1 3 5 6 10 0 5 8 8 2 9 1 3 3 46 Fayetta 12 11 1 21 26 6 27 45 24 1 3 6 6 10 0 5 8 8 9 1 1 3 3 45 Fayetta 12 11 1 21 26 6 27 45 24 28 25 24 13 3 4 5 Fayetta 12 11 1 21 26 6 27 45 24 1 3 6 6 6 11 4 4 3 5 5 7 7 6 6 8 1 8 4 6 6 8 1 8 4 6 6 6 1 1 1 8 1 5 6 1 1 1 1 1 1 1 1 1 1 1 1 1 1 1 1 1   | County     | Jan | Feb | Mar | April | May   | June  | July  | Aug   | Sept  | Oct   | Nov | Dec | Total  |
|--|------------|-----|-----|-----|-------|-------|-------|-------|-------|-------|-------|-----|-----|--------|
| Boone  | Barbour    |     |     |     | 4     |       |       |       |       |       |       |     |     |        |
| Bratton   3  | •          |     |     |     |       |       |       |       |       |       |       |     |     |        |
| Brooke   |            |     |     | _   |       |       |       |       |       |       |       |     |     |        |
| Cabell   25   27   57   48   57   77   666   73   71   668   48   45   55   652  |            |     |     |     |       |       |       |       |       |       |       |     |     |        |
| Calhoun  |            |     |     |     |       |       |       |       |       |       |       |     |     |        |
| Clay   3   |            |     |     | _   |       | _     |       |       |       |       |       | _   |     |        |
| Doddridge  |            | _   |     |     |       |       |       |       |       |       |       |     |     |        |
| Fayette   12   11   21   26   27   45   24   28   25   24   13   19   275   Gilmer   2   0   0   9   2   6   4   6   8   8   8   0   3   48   Grant   6   3   7   4   4   13   6   6   6   11   4   3   5   72   Greenbrier   10   9   12   10   30   33   19   31   26   27   13   10   230   Hampshire   3   1   2   7   10   19   9   8   11   14   6   8   89   Hancock   5   2   7   5   14   11   18   15   8   12   8   11   116   Hardy   3   2   3   7   7   9   5   10   13   6   0   6   71   Harrison   13   15   21   35   43   65   50   48   44   61   30   22   447   Harrison   13   15   21   35   43   65   50   48   44   61   30   22   447   Harrison   11   13   12   16   33   44   32   27   52   54   30   20   344   Kanawha   41   44   75   71   101   140   99   120   144   132   69   75   1,111   Lewis   3   1   9   10   15   17   12   6   17   21   7   8   126   Lincoln   4   2   7   9   10   11   16   5   11   11   4   3   93   Logan   17   17   17   17   29   39   20   18   26   26   26   18   24   268   Marshall   5   10   7   7   18   31   25   5   47   55   24   27   386   Marshall   5   10   7   7   7   8   31   25   5   47   51   Monore   2   5   6   4   17   19   19   21   17   24   22   18   11   9   187   Mineral   6   6   6   6   7   9   3   0   0   0   0   0   0   0   0   0 | ,          |     |     | _   |       |       |       | _     |       | _     |       | _   |     |        |
| Gimer  | •          |     |     | _   |       |       |       |       |       |       |       |     |     |        |
| Graenbrier 10 9 12 10 30 33 19 31 26 27 13 10 230 14 16 15 14 4 3 3 5 72 (Greenbrier 10 9 12 10 30 33 19 31 12 6 27 13 10 230 14 11 14 6 8 8 98 14 14 14 14 15 15 14 15 15 14 15 15 14 15 15 14 15 15 14 15 15 14 15 15 14 15 15 14 15 15 14 15 15 15 15 15 15 15 15 15 15 15 15 15  | •          |     |     |     |       |       |       |       |       |       |       | _   |     |        |
| Greenbrier   10   9   12   10   30   33   19   31   26   27   13   10   230   Hampshire   3   1   2   7   10   19   9   8   11   14   66   8   916   Hancock   5   2   7   5   14   11   18   15   8   12   8   11   116   Hardy   3   2   3   7   7   9   5   10   13   6   0   6   71   Harrison   13   15   21   35   43   65   50   48   44   661   30   32   24   47   Jackson   4   3   16   13   17   28   20   13   23   25   13   11   186   Iefferson   11   13   12   16   33   44   32   27   52   54   30   20   344   Kanawha   41   44   75   71   101   140   99   120   144   132   69   75   1,111   Lewis   3   1   9   10   15   17   12   6   17   21   7   8   126   Illincoln   4   2   7   9   10   11   16   5   11   11   4   3   93   10   10   13   17   17   17   17   17   17   17   |            |     |     | _   |       |       |       |       |       |       |       | _   |     |        |
| Hampshire  |            |     |     |     |       |       |       | _     |       |       |       |     |     |        |
| Hardy 3 2 2 3 7 5 144 111 188 15 88 12 88 111 116 Hardy 3 2 2 3 7 7 7 9 5 10 13 3 3 3 2 3 2 447 Hardry 3 15 21 35 43 65 50 48 44 61 30 22 447 Jackson 4 3 16 13 17 28 20 13 23 25 13 11 186 Jefferson 11 13 12 16 33 44 32 27 52 54 30 20 344 Kanawha 41 44 75 71 101 140 99 120 144 132 69 75 1,111 Lewis 3 1 9 10 15 17 12 6 17 12 7 17 7 7 8 126 Lincoln 4 2 7 7 9 10 11 16 5 11 11 1 4 3 39 Logan 17 17 17 17 17 17 29 39 20 18 26 26 18 24 268 Marshall 5 10 7 7 7 18 31 25 25 23 35 14 9 209 Mason 14 19 14 25 39 51 38 33 47 55 24 27 386 Marry Mary Mary Mary Mary Mary Mary Mary  |            |     |     |     |       |       |       |       |       |       |       |     |     |        |
| Harrison 13 15 21 35 43 65 50 48 44 61 30 22 447  Jackson 4 3 16 13 17 28 20 13 23 25 13 11 186  Jefferson 11 13 15 12 16 33 44 32 27 52 52 54 30 20 344  Kanawha 41 44 75 71 101 140 99 120 144 132 69 75 1,111  Lewis 3 1 1 9 100 15 17 12 6 17 21 7 8 126  Lincoln 4 2 7 7 9 100 11 16 5 17 11 11 4 3 99  Logan 17 17 17 17 17 29 39 20 18 26 26 18 24 268  McDowell 2 6 9 5 17 11 12 10 11 11 6 5 105  Marion 14 19 14 25 39 51 38 33 47 55 24 27 386  Marshall 5 10 7 7 7 18 31 25 25 23 35 14 9 209  Mason 3 10 10 13 9 17 21 19 15 20 8 7 152  Mercer 20 26 19 38 62 55 47 51 52 59 22 38 489  Mineral 6 6 6 6 7 9 3 0 0 0 0 0 0 0 0 0 37  Mingo 6 4 17 19 19 21 17 24 22 18 11 9 18  Monongalia 21 21 30 38 70 87 57 47 73 100 30 41 615  Monroe 2 5 2 10 6 8 7 12 8 7 12 8 7 12 19 4 12 100  Nicholas 5 6 4 14 19 14 19 14 15 17 70 17 17 19 19 21 17 17 24 22 18 11 9 18  Monongalia 3 4 4 8 8 7 12 8 7 12 8 9 9 9 9 3 77  Morgan 3 4 4 8 8 7 12 8 7 7 7 7 7 7 7 7 7 7 7 7 7 7 7 7 7 7   | •          |     |     |     |       |       |       | _     |       |       |       |     |     |        |
| Harrison   |            |     |     |     |       |       |       | _     |       | _     |       | _   |     |        |
| Jackson  | •          |     |     |     |       |       |       |       | _     | _     |       | _   |     |        |
| Jefferson  |            |     |     |     |       |       |       |       |       |       |       |     |     |        |
| Kanawha 41 44 75 71 101 140 99 120 144 132 69 75 1,111 Lewis 3 1 9 10 15 17 12 6 17 21 7 8 126 Lincoln 4 2 7 7 9 10 11 16 5 11 11 1 4 3 9 91 10 15 17 12 6 17 12 17 8 126 Lincoln 4 2 7 7 9 10 11 16 5 11 11 11 4 3 3 93 10 10 17 17 17 17 17 17 17 17 17 17 17 17 17  |            |     |     |     |       |       |       |       |       |       |       |     |     |        |
| Lewis         3         1         9         10         15         17         12         6         17         21         7         8         126           Lincoln         4         2         7         9         10         11         16         5         11         11         4         3         93           Logan         17         17         17         17         29         39         20         18         26         26         18         24         268           McCowell         2         6         9         5         17         11         12         10         11         11         6         5         105           Marshall         5         10         7         7         18         31         25         25         23         35         14         9         209           Masson         3         10         10         13         9         17         21         19         15         52         20         8         7         152           Mercer         20         26         19         38         62         55         47         51         52  |            |     | -   |     |       |       |       | _     |       | _     | _     |     |     |        |
| Lincoln  |            |     |     | _   |       |       |       |       |       |       |       |     |     | -      |
| Logan  |            |     |     | _   |       |       |       |       |       |       |       |     |     |        |
| McDowell         2         6         9         5         17         11         12         10         11         11         6         5         105           Marion         14         19         14         25         39         51         38         33         47         55         24         27         386           Marshall         5         10         7         7         18         31         25         25         23         35         14         9         209           Mason         3         10         10         13         9         17         21         19         15         20         8         7         152           Mercer         20         26         19         38         62         55         47         51         52         59         22         38         489           Mineral         6         4         17         19         19         21         17         24         22         18         11         9         187           Monrogan         3         4         4         8         7         12         8         7         12         9  |            |     |     |     |       |       |       |       |       |       |       |     |     |        |
| Marion         14         19         14         25         39         51         38         33         47         55         24         27         386           Marshall         5         10         7         7         118         31         25         25         23         35         14         9         209           Mercer         20         26         19         38         62         55         47         51         52         59         22         38         489           Mineral         6         6         6         7         9         3         0         0         0         0         0         0         38         489           Mingo         6         4         17         19         19         21         17         24         22         18         11         9         187           Monroe         2         5         2         10         6         8         9         6         8         9         9         3         77           Morgan         3         4         4         8         7         12         8         9         9         3   | -          |     |     |     |       | _     |       | _     | _     | _     |       | _   |     |        |
| Marshall         5         10         7         7         18         31         25         25         23         35         14         9         209           Mason         3         10         10         13         9         17         21         19         15         20         8         7         152           Mercer         20         26         19         38         62         55         47         51         52         59         22         38         489           Mineral         6         6         6         7         9         3         0         0         0         0         0         0         37           Mingo         6         4         17         19         19         21         17         24         22         18         11         9         187           Monroe         2         5         2         10         6         8         9         6         8         9         9         3         77           Morgan         3         4         4         8         7         12         8         7         12         9         9 <th< td=""><td></td><td></td><td>_</td><td></td><td></td><td></td><td></td><td></td><td></td><td></td><td></td><td>_</td><td></td><td></td></th<>  |            |     | _   |     |       |       |       |       |       |       |       | _   |     |        |
| Mercer         20         26         19         38         62         55         47         51         52         59         22         38         489           Mineral         6         6         6         7         9         3         0         1         0 </td <td></td> <td></td> <td>10</td> <td>7</td> <td></td> <td></td> <td></td> <td></td> <td></td> <td></td> <td></td> <td>14</td> <td></td> <td></td>   |            |     | 10  | 7   |       |       |       |       |       |       |       | 14  |     |        |
| Mineral Mingo         6         6         7         9         3         0         0         0         0         0         0         37           Mingo         6         4         17         19         19         21         17         24         22         18         11         9         187           Monroe         2         2         5         2         10         6         8         9         6         8         9         9         3         77           Morgan         3         4         4         8         7         12         8         7         12         19         4         12         100           Nicholas         5         6         4         14         19         14         15         17         20         22         7         14         157           Ohio         6         11         16         17         26         30         22         32         41         43         22         21         28           Pendleton         1         0         0         2         7         7         7         6         7         4         0 <th< td=""><td>Mason</td><td>3</td><td>10</td><td>10</td><td>13</td><td>9</td><td>17</td><td>21</td><td>19</td><td>15</td><td>20</td><td>8</td><td>7</td><td>152</td></th<>  | Mason      | 3   | 10  | 10  | 13    | 9     | 17    | 21    | 19    | 15    | 20    | 8   | 7   | 152    |
| Mingo         6         4         17         19         19         21         17         24         22         18         11         9         187           Monongalia         21         21         30         38         70         87         57         47         73         100         30         41         615           Monroe         2         5         2         10         6         8         9         6         8         9         9         3         77           Morgan         3         4         4         8         7         12         8         7         12         19         4         12         100           Nicholas         5         6         4         14         19         14         15         17         20         22         7         14         157           Ohio         6         11         16         17         26         30         22         32         41         43         22         21         287           Pedasants         3         3         3         3         2         7         7         7         6         7         4  | Mercer     | 20  | 26  | 19  | 38    | 62    | 55    | 47    | 51    | 52    | 59    | 22  | 38  | 489    |
| Monongalia         21         21         30         38         70         87         57         47         73         100         30         41         615           Monroe         2         5         2         10         6         8         9         6         8         9         9         3         77           Morgan         3         4         4         8         7         12         8         7         12         19         4         12         100           Nicholas         5         6         4         14         19         14         15         17         20         22         7         14         157           Ohio         6         11         16         17         26         30         22         32         41         43         22         21         287           Pendleton         1         0         0         2         7         7         7         6         7         4         0         1         42         182         28         30         3         5         10         4         5         7         9         2         4         58  | Mineral    | 6   | 6   | 6   | 7     | 9     | 3     | 0     | 0     | 0     | 0     | 0   | 0   | 37     |
| Monroe         2         5         2         10         6         8         9         6         8         9         9         3         77           Morgan         3         4         4         8         7         12         8         7         12         19         4         12         100           Nicholas         5         6         4         14         19         14         15         17         20         22         7         14         157           Ohio         6         11         16         17         26         30         22         32         41         43         22         21         287           Pendleton         1         0         0         2         7         7         7         6         7         4         0         1         42           Pleasants         3         3         3         3         2         3         2         7         7         7         6         7         4         0         1         42           Pleasants         1         3         2         3         2         7         4         5         7   | Mingo      | 6   | 4   | 17  | 19    | 19    | 21    | 17    | 24    | 22    | 18    | 11  | 9   | 187    |
| Morgan Nicholas         3         4         4         8         7         12         8         7         12         19         4         12         100           Nicholas         5         6         4         14         19         14         15         17         20         22         7         14         157           Ohio         6         11         16         17         26         30         22         32         41         43         22         21         287           Pendleton         1         0         0         2         7         7         7         6         7         4         0         1         42           Pleasants         3         3         3         3         5         10         4         5         7         9         2         4         58           Pocahontas         1         3         2         3         2         7         4         5         7         6         3         0         43           Preston         7         8         6         8         11         24         13         19         26         21         6  | Monongalia | 21  | 21  | 30  | 38    | 70    | 87    | 57    | 47    | 73    | 100   | 30  | 41  | 615    |
| Nicholas         5         6         4         14         19         14         15         17         20         22         7         14         157           Ohio         6         11         16         17         26         30         22         32         41         43         22         21         287           Pendleton         1         0         0         2         7         7         7         6         7         4         0         1         42           Pleasants         3         3         3         3         5         10         4         5         7         9         2         4         58           Pocahontas         1         3         2         3         2         7         4         5         7         6         3         0         43           Preston         7         8         6         8         11         24         13         19         26         21         6         10         159           Putnam         18         19         4         18         42         47         23         33         37         33         11  | Monroe     | 2   | 5   | 2   | 10    | 6     | 8     | 9     | 6     | 8     | 9     | 9   | 3   | 77     |
| Ohio         6         11         16         17         26         30         22         32         41         43         22         21         287           Pendleton         1         0         0         2         7         7         7         6         7         4         0         1         42           Pleasants         3         3         3         3         3         5         10         4         5         7         9         2         4         58           Pocahontas         1         3         2         3         2         7         4         5         7         6         3         0         43           Preston         7         8         6         8         11         24         13         19         26         21         6         10         159           Putnam         18         19         4         18         42         47         23         33         37         33         11         22         307           Raleigh         24         18         28         30         33         60         67         47         52         57  | Morgan     | 3   | 4   | 4   | 8     | 7     | 12    | 8     | 7     | 12    | 19    | 4   | 12  |        |
| Pendleton         1         0         0         2         7         7         7         6         7         4         0         1         42           Pleasants         3         3         3         3         5         10         4         5         7         9         2         4         58           Pocahontas         1         3         2         3         2         7         4         5         7         6         3         0         43           Preston         7         8         6         8         11         24         13         19         26         21         6         10         159           Putnam         18         19         4         18         42         7         23         33         37         33         11         22         307           Raleigh         24         18         28         30         33         60         67         47         52         57         29         36         481           Randolph         5         4         10         13         15         27         13         21         26         16         10   | Nicholas   | 5   | 6   | 4   | 14    | 19    | 14    |       | 17    | 20    | 22    | 7   | 14  | 157    |
| Pleasants         3         3         3         3         5         10         4         5         7         9         2         4         58           Pocahontas         1         3         2         3         2         7         4         5         7         6         3         0         43           Preston         7         8         6         8         11         24         13         19         26         21         6         10         159           Putnam         18         19         4         18         42         47         23         33         37         33         11         22         307           Raleigh         24         18         28         30         33         60         67         47         52         57         29         36         481           Randolph         5         4         10         13         15         27         13         21         26         16         10         14         174           Richie         1         3         4         2         7         5         3         9         9         5         1   | Ohio       | 6   | 11  | 16  | 17    | 26    | 30    | 22    | 32    | 41    | 43    | 22  | 21  | 287    |
| Pocahontas         1         3         2         3         2         7         4         5         7         6         3         0         43           Preston         7         8         6         8         11         24         13         19         26         21         6         10         159           Putnam         18         19         4         18         42         47         23         33         37         33         11         22         307           Raleigh         24         18         28         30         33         60         67         47         52         57         29         36         481           Randolph         5         4         10         13         15         27         13         21         26         16         10         14         174           Ritchie         1         3         4         2         7         5         3         9         9         5         1         3         52           Roane         3         0         7         5         7         11         10         13         9         17         2   |            |     |     | _   |       |       |       |       |       |       |       | _   |     |        |
| Preston         7         8         6         8         11         24         13         19         26         21         6         10         159           Putnam         18         19         4         18         42         47         23         33         37         33         11         22         307           Raleigh         24         18         28         30         33         60         67         47         52         57         29         36         481           Randolph         5         4         10         13         15         27         13         21         26         16         10         14         174           Ritchie         1         3         4         2         7         5         3         9         9         5         1         3         52           Roane         3         0         7         5         7         11         10         13         9         17         2         4         88           Summers         0         2         2         8         14         12         3         11         8         6         3   |            |     |     |     |       |       |       |       |       |       |       |     |     |        |
| Putnam         18         19         4         18         42         47         23         33         37         33         11         22         307           Raleigh         24         18         28         30         33         60         67         47         52         57         29         36         481           Randolph         5         4         10         13         15         27         13         21         26         16         10         14         174           Ritchie         1         3         4         2         7         5         3         9         9         5         1         3         52           Roane         3         0         7         5         7         11         10         13         9         17         2         4         88           Summers         0         2         2         8         14         12         3         11         8         6         3         1         70           Taylor         2         3         1         6         5         10         11         8         9         5         3  |            |     |     |     |       |       |       |       |       |       |       |     |     |        |
| Raleigh       24       18       28       30       33       60       67       47       52       57       29       36       481         Randolph       5       4       10       13       15       27       13       21       26       16       10       14       174         Ritchie       1       3       4       2       7       5       3       9       9       5       1       3       52         Roane       3       0       7       5       7       11       10       13       9       17       2       4       88         Summers       0       2       2       8       14       12       3       11       8       6       3       1       70         Taylor       2       3       1       6       5       10       11       8       9       5       3       3       66         Tucker       1       4       4       2       2       7       4       10       13       6       5       3       61         Tyler       2       1       2       4       1       11       2  |            |     |     |     |       |       |       |       |       |       |       |     |     |        |
| Randolph         5         4         10         13         15         27         13         21         26         16         10         14         174           Ritchie         1         3         4         2         7         5         3         9         9         5         1         3         52           Roane         3         0         7         5         7         11         10         13         9         17         2         4         88           Summers         0         2         2         8         14         12         3         11         8         6         3         1         70           Taylor         2         3         1         6         5         10         11         8         9         5         3         3         66           Tucker         1         4         4         2         2         7         4         10         13         6         5         3         61           Tyler         2         1         2         4         1         11         2         5         7         4         5         4  |            |     | -   |     |       |       |       |       |       |       |       |     |     |        |
| Ritchie         1         3         4         2         7         5         3         9         9         5         1         3         52           Roane         3         0         7         5         7         11         10         13         9         17         2         4         88           Summers         0         2         2         8         14         12         3         11         8         6         3         1         70           Taylor         2         3         1         6         5         10         11         8         9         5         3         3         66           Tucker         1         4         4         2         2         7         4         10         13         6         5         3         61           Tyler         2         1         2         4         1         11         2         5         7         4         5         4         48           Upshur         6         3         7         8         13         36         18         25         22         23         12         8         181 <td>_</td> <td></td> <td>-</td> <td></td> <td></td> <td></td> <td></td> <td>_</td> <td></td> <td>_</td> <td></td> <td>_</td> <td></td> <td></td>   | _          |     | -   |     |       |       |       | _     |       | _     |       | _   |     |        |
| Roane         3         0         7         5         7         11         10         13         9         17         2         4         88           Summers         0         2         2         8         14         12         3         11         8         6         3         1         70           Taylor         2         3         1         6         5         10         11         8         9         5         3         3         66           Tucker         1         4         4         2         2         7         4         10         13         6         5         3         61           Tyler         2         1         2         4         1         11         2         5         7         4         5         4         48           Upshur         6         3         7         8         13         36         18         25         22         23         12         8         181           Wayne         7         14         18         15         14         26         20         7         12         23         15         7 <t< td=""><td>•</td><td></td><td></td><td></td><td></td><td></td><td></td><td></td><td></td><td></td><td>_</td><td></td><td></td><td></td></t<>  | •          |     |     |     |       |       |       |       |       |       | _     |     |     |        |
| Summers         0         2         2         8         14         12         3         11         8         6         3         1         70           Taylor         2         3         1         6         5         10         11         8         9         5         3         3         66           Tucker         1         4         4         2         2         7         4         10         13         6         5         3         61           Tyler         2         1         2         4         1         11         2         5         7         4         5         4         48           Upshur         6         3         7         8         13         36         18         25         22         23         12         8         181           Wayne         7         14         18         15         14         26         20         7         12         23         15         7         178           Webster         1         2         1         7         4         5         6         5         5         4         4         0 <th< td=""><td></td><td></td><td>-</td><td></td><td></td><td></td><td></td><td></td><td></td><td>_</td><td></td><td></td><td></td><td></td></th<>   |            |     | -   |     |       |       |       |       |       | _     |       |     |     |        |
| Taylor         2         3         1         6         5         10         11         8         9         5         3         3         66           Tucker         1         4         4         2         2         7         4         10         13         6         5         3         61           Tyler         2         1         2         4         1         11         2         5         7         4         5         4         48           Upshur         6         3         7         8         13         36         18         25         22         23         12         8         181           Wayne         7         14         18         15         14         26         20         7         12         23         15         7         178           Webster         1         2         1         7         4         5         6         5         5         4         4         0         44           Wetzel         3         6         5         4         7         18         15         11         9         9         3         3  |            |     |     |     |       |       |       |       |       |       |       |     |     |        |
| Tucker         1         4         4         2         2         7         4         10         13         6         5         3         61           Tyler         2         1         2         4         1         11         2         5         7         4         5         4         48           Upshur         6         3         7         8         13         36         18         25         22         23         12         8         181           Wayne         7         14         18         15         14         26         20         7         12         23         15         7         178           Webster         1         2         1         7         4         5         6         5         5         4         4         0         44           Wetzel         3         6         5         4         7         18         15         11         9         9         3         3         93           Wirt         2         2         4         1         3         1         4         5         4         2         1         3         32 </td <td></td>  |            |     |     |     |       |       |       |       |       |       |       |     |     |        |
| Tyler         2         1         2         4         1         11         2         5         7         4         5         4         48           Upshur         6         3         7         8         13         36         18         25         22         23         12         8         181           Wayne         7         14         18         15         14         26         20         7         12         23         15         7         178           Webster         1         2         1         7         4         5         6         5         5         4         4         0         44           Wetzel         3         6         5         4         7         18         15         11         9         9         3         3         93           Wirt         2         2         4         1         3         1         4         5         4         2         1         3         32           Wood         15         26         21         29         48         66         47         48         71         69         37         35  | •          |     |     |     |       |       |       |       |       | _     |       |     |     |        |
| Upshur         6         3         7         8         13         36         18         25         22         23         12         8         181           Wayne         7         14         18         15         14         26         20         7         12         23         15         7         178           Webster         1         2         1         7         4         5         6         5         5         4         4         0         44           Wetzel         3         6         5         4         7         18         15         11         9         9         3         3         93           Wirt         2         2         4         1         3         1         4         5         4         2         1         3         32           Wood         15         26         21         29         48         66         47         48         71         69         37         35         512           Wyoming         8         7         11         11         11         15         20         13         12         16         8         7 <td></td>  |            |     |     |     |       |       |       |       |       |       |       |     |     |        |
| Wayne         7         14         18         15         14         26         20         7         12         23         15         7         178           Webster         1         2         1         7         4         5         6         5         5         4         4         0         44           Wetzel         3         6         5         4         7         18         15         11         9         9         3         3         93           Wirt         2         2         4         1         3         1         4         5         4         2         1         3         32           Wood         15         26         21         29         48         66         47         48         71         69         37         35         512           Wyoming         8         7         11         11         11         15         20         13         12         16         8         7         139  | •          |     |     |     |       |       |       |       |       |       |       |     |     |        |
| Webster         1         2         1         7         4         5         6         5         5         4         4         0         44           Wetzel         3         6         5         4         7         18         15         11         9         9         3         3         93           Wirt         2         2         4         1         3         1         4         5         4         2         1         3         32           Wood         15         26         21         29         48         66         47         48         71         69         37         35         512           Wyoming         8         7         11         11         11         15         20         13         12         16         8         7         139   | •          |     |     |     |       |       |       |       |       |       |       |     |     |        |
| Wetzel     3     6     5     4     7     18     15     11     9     9     3     3     93       Wirt     2     2     4     1     3     1     4     5     4     2     1     3     32       Wood     15     26     21     29     48     66     47     48     71     69     37     35     512       Wyoming     8     7     11     11     11     15     20     13     12     16     8     7     139  | •          |     |     |     |       |       |       |       |       |       |       | _   |     |        |
| Wirt     2     2     4     1     3     1     4     5     4     2     1     3     32       Wood     15     26     21     29     48     66     47     48     71     69     37     35     512       Wyoming     8     7     11     11     11     15     20     13     12     16     8     7     139   |            |     |     |     |       |       |       |       |       |       |       |     |     |        |
| Wood Wyoming     15     26     21     29     48     66     47     48     71     69     37     35     512       Homograph     8     7     11     11     11     15     20     13     12     16     8     7     139   |            |     |     |     |       |       |       |       |       |       |       |     |     |        |
| Wyoming         8         7         11         11         11         15         20         13         12         16         8         7         139  |            |     |     |     |       |       |       |       |       |       |       |     |     |        |
|  |            |     |     |     |       |       |       |       |       |       |       |     |     |        |
| .  | Total      | 417 | 448 | 612 | 730   | 1,057 | 1,458 | 1,084 | 1,105 | 1,330 | 1,351 | 663 | 695 | 10,950 |

West Virginia Bureau for Public Health Health Statistics Center, Vital Statistics System, 2022

## Male-Female Marriages by Month of Occurrence West Virginia by County, 2018 Table 78

| Barbour  | County     | Jan | Feb | Mar | April | May | June | July | Aug | Sept | Oct | Nov | Dec | Total  |
|--|------------|-----|-----|-----|-------|-----|------|------|-----|------|-----|-----|-----|--------|
| Boone  | Barbour    | 4   |     |     | 4     |     | 17   |      |     |      |     |     |     |        |
| Braxton   3  | Berkeley   | 28  |     | 33  |       | 52  | 77   | 42   | 58  | 93   | 64  |     |     | 576    |
| Brooke   |            |     |     | _   |       | _   |      |      |     |      |     |     |     |        |
| Calbeul 23 25 54 47 555 76 64 69 70 67 45 33 36 628 Calbour 0 0 4 2 1 1 1 5 3 3 4 6 6 4 3 6 3 9 Clay 3 2 6 6 1 3 3 6 10 5 8 8 8 8 6 4 4 62 Doddridge 3 1 1 0 2 6 2 8 2 8 9 2 8 9 1 3 45 628 Calbour 1 1 11 11 21 26 27 45 23 28 23 23 12 18 268 Gilmer 2 0 0 9 2 6 4 6 6 8 8 8 0 3 48 57 6 6 6 11 4 3 5 6 11 4 3 5 7 6 6 6 6 7 9 9 8 112 10 29 33 19 228 25 26 13 9 9 22 14 6 6 7 9 7 14 6 7 14 11 18 15 8 11 14 6 7 9 7 14 11 18 15 8 11 14 6 7 9 7 14 14 14 18 15 8 11 14 6 7 9 14 14 14 14 14 15 15 8 11 14 14 18 15 8 11 14 14 18 15 8 11 14 14 18 15 15 8 11 14 14 18 15 15 8 11 14 14 18 15 15 14 11 18 18 15 8 11 14 14 18 15 15 14 11 18 18 15 15 14 11 18 18 15 15 14 11 18 18 15 15 14 11 18 18 15 15 14 11 18 18 15 15 14 11 18 18 15 15 15 14 11 18 18 15 15 15 15 15 15 15 15 15 15 15 15 15  |            |     |     |     |       |     |      |      |     |      |     |     |     |        |
| Calhoun  |            |     |     |     |       |     |      |      |     | _    |     |     |     |        |
| Clay   |            |     |     | _   |       |     |      | -    |     |      |     | -   |     |        |
| Doddridge  |            | _   |     |     |       |     |      |      |     |      |     |     |     |        |
| Fayette  | •          |     |     | _   |       |     |      | _    |     | _    |     | _   |     |        |
| Gimer 2 2 0 0 0 9 9 2 6 6 4 6 8 8 8 0 0 3 488 67 11  |            |     |     | _   |       |     |      |      |     |      |     |     |     |        |
| Greenbrier  9 8 12 10 29 33 19 28 25 26 13 9 2221 Hampshire 3 1 1 2 7 10 19 9 8 11 14 6 7 97 Hancock 5 2 7 7 5 14 11 18 15 8 12 8 11 116 Hardy 3 2 3 7 7 9 4 9 12 6 0 6 6 8 Harrison 12 14 20 35 43 63 50 48 43 61 29 22 440 Jackson 4 3 15 13 17 28 20 13 23 25 13 11 185 Jefferson 10 13 11 16 31 43 31 27 55 53 29 18 334 Kanawha 40 42 74 70 99 138 95 115 140 124 65 74 1,076 Lewis 3 1 9 10 15 17 12 6 16 16 21 7 8 12 Lincoln 4 2 7 9 10 11 15 5 111 11 4 3 9 2 Logan 16 17 17 16 29 39 20 17 26 26 18 24 26 57 McDowell 2 6 9 5 17 11 12 10 11 11 16 6 5 105 Marion 14 18 13 24 38 51 38 33 47 53 24 26 379 Marshall 4 10 7 7 18 31 25 24 23 34 13 9 205 Mason 3 10 9 13 9 17 72 0 19 15 19 18 7 13 24 26 379 Marshall 4 10 7 7 7 18 31 25 24 22 33 34 13 9 20 Manongalia 5 6 6 7 9 3 0 0 0 0 0 0 0 0 36 Mingo 6 4 17 19 19 19 21 17 20 19 15 19 8 7 147 Mineral 5 6 6 7 9 3 0 0 0 0 0 0 0 0 36 Mingo 6 4 17 19 19 19 21 17 20 19 15 19 8 7 149 Morcer 19 26 19 37 59 54 46 48 51 59 22 7 7 14 15 9 19 Monongalia 5 6 6 7 9 3 0 0 0 0 0 0 0 0 36 Morgan 3 4 4 8 7 11 9 19 11 17 2 8 7 12 19 4 11 9 19 Monongalia 5 6 6 7 9 3 0 0 0 0 0 0 0 0 0 0 36 Morgan 3 4 4 8 7 12 8 7 12 8 7 12 9 19 15 19 8 7 14 19 19 Monongalia 5 6 6 7 7 9 3 3 0 0 0 0 0 0 0 0 0 36 Morgan 3 4 4 8 8 7 11 9 14 15 15 7 12 19 4 11 19 19 Monone 2 5 5 2 10 6 8 8 9 6 8 8 8 9 3 76 Morgan 3 4 4 8 7 12 8 7 12 8 7 12 19 4 11 99 Micholas 5 6 6 7 7 11 24 22 18 11 9 14 17 Monone 1 7 18 4 18 4 24 6 22 32 37 33 10 22 30 Marshall 6 11 16 17 26 30 20 31 40 42 22 1 21 21 22 31 Raleigh 24 18 25 29 33 59 66 45 55 57 29 35 43 66 Morgan 3 4 4 4 8 7 12 8 7 12 8 7 12 19 4 11 19 14 Morgan 17 18 4 18 4 24 6 22 37 33 31 00 22 30 Marshall 6 11 16 17 26 30 20 31 40 42 22 11 21 21 21 21 21 21 21 21 21 21 21   | •          |     |     |     |       |     |      |      |     |      |     |     |     |        |
| Greenbrier 9 8 8 12 10 2 9 33 1 9 28 25 26 13 9 9 221 Hampshire 3 1 2 7 7 10 19 9 8 11 14 6 7 97 Hancock 5 2 7 5 14 11 18 15 8 12 8 11 116 Hardy 3 2 3 7 7 9 9 4 9 12 6 0 6 6 68 Hardy 3 2 3 5 7 7 9 9 4 9 12 6 0 6 6 68 Hardson 12 14 20 35 43 63 50 48 43 61 29 22 440 Jackson 4 3 15 13 17 28 20 13 23 25 13 11 185 Jefferson 10 13 11 16 31 43 31 27 52 53 29 18 334 Kanawha 40 42 74 70 99 138 95 115 140 124 65 74 1,076 Lewis 3 1 9 10 15 17 12 6 16 21 7 8 125 Lincoln 4 2 7 9 9 10 11 15 5 11 11 4 3 92 Logan 16 17 17 16 29 39 20 17 26 26 18 24 25 Marshall 4 10 7 7 7 18 31 25 17 11 12 10 111 11 6 5 10 Marshall 4 10 7 7 7 18 31 25 24 23 34 13 9 20 Mason 3 10 9 13 9 17 20 19 15 19 8 7 149 Mercer 19 26 19 37 59 54 46 48 851 59 22 37 477 Mineral 5 6 6 7 9 3 0 0 0 0 0 0 0 0 0 36 Mingo 6 4 17 19 19 19 21 17 24 22 18 11 9 18 7 Monoragia 21 21 30 36 69 85 55 46 71 9 8 29 41 600 Morroe 2 5 2 2 10 6 8 8 9 6 8 8 8 9 9 3 76 Morroe 2 5 5 2 10 6 8 8 9 6 8 8 8 9 9 3 76 Morroe 1 10 10 11 16 17 26 30 20 31 40 42 21 12 130 36 69 85 55 46 71 9 8 37 14 19 9 18 15 19 9 18 7 6 Morroe 1 10 10 11 16 17 26 30 20 31 40 42 21 12 130 36 69 85 55 46 71 9 8 29 41 600 Morroe 2 5 5 2 10 6 8 8 9 6 8 8 8 9 9 3 76 Morroe 1 10 10 10 11 11 16 15 16 20 20 22 7 7 14 156 Ohio 6 11 16 17 26 30 20 31 40 42 21 12 130 36 69 85 55 46 71 9 8 29 41 600 Morroe 2 5 5 2 10 6 8 8 9 6 8 8 8 9 9 3 76 Morroe 1 10 0 0 2 7 7 7 7 7 6 7 7 7 7 7 7 7 7 7 7 7 7 7   |            |     |     | _   |       |     |      |      |     |      |     | _   |     |        |
| Hampshire  |            |     |     |     |       |     |      | _    |     |      |     |     |     |        |
| Hardock   5  |            |     |     |     |       |     |      |      |     |      |     |     |     |        |
| Harrison 12 14 20 35 43 63 50 48 43 61 29 22 440 [8] Alarrison 12 14 20 35 43 63 50 48 43 61 29 22 440 [9] Alackson 4 3 15 13 17 28 20 13 23 25 13 11 185 [9] Alackson 4 3 15 13 11 16 31 43 31 27 52 53 29 18 334 Kanawha 40 42 74 70 99 138 95 115 140 124 65 74 1,076 [9] Alackson 4 2 74 70 99 138 95 115 140 124 65 74 1,076 [9] Alackson 4 2 74 70 99 138 95 115 140 124 65 74 1,076 [9] Alackson 4 2 7 7 9 10 15 17 12 6 16 21 7 8 125 [9] Alackson 4 2 7 7 9 10 11 15 5 17 11 11 16 2 6 16 21 7 8 125 [9] Alackson 1 4 2 7 7 9 10 11 15 5 17 11 11 10 11 11 16 6 5 105 [9] Alackson 1 4 18 13 24 38 51 38 33 47 53 24 26 379 [9] Alackson 3 10 9 13 9 17 20 19 15 19 8 7 149 [9] Alackson 3 10 9 13 9 17 20 19 15 19 8 7 149 [9] Alackson 3 10 9 13 9 17 20 19 15 19 8 7 149 [9] Alackson 3 10 9 13 9 17 20 19 15 19 8 7 149 [9] Alackson 3 10 9 13 9 17 20 19 15 19 8 7 149 [9] Alackson 2 2 5 2 2 10 6 8 8 9 6 8 8 9 3 7 6 9 8 9 8 9 6 8 8 9 9 3 7 6 9 8 9 8 9 9 9 13 10 9 9 13 9 17 24 22 18 11 9 9 18 Alackson 2 2 5 2 10 6 8 8 9 6 8 8 9 9 3 7 6 9 8 9 9 9 1 9 19 19 21 17 24 22 18 11 9 9 18 Alackson 3 10 9 9 13 9 17 20 19 15 19 8 9 7 149 [9] Alackson 3 10 9 10 10 10 10 10 10 10 10 10 10 10 10 10  | •          |     |     |     |       |     |      | _    |     |      |     |     |     |        |
| Harrison   12  |            |     |     |     |       |     |      | _    |     | _    |     | _   |     |        |
| Jackson  | •          |     |     |     |       |     |      |      |     |      |     | _   |     |        |
| Jefferson  |            |     |     |     |       |     |      |      |     |      |     | _   |     |        |
| Kanawha   40   42   74   70   99   138   95   115   140   124   65   74   1,076   1, |            |     |     |     |       |     |      |      |     |      |     |     |     |        |
| Lewis 3 1 1 9 10 15 17 12 6 16 16 21 7 8 125 Lincoln 4 2 7 7 9 10 11 15 5 17 12 6 6 16 21 7 8 125 Lincoln 4 2 7 7 9 10 11 1 15 5 11 11 4 3 92 Logan 16 17 17 16 29 39 20 17 26 26 18 24 26 57 McDowell 2 6 9 5 17 11 12 10 11 11 16 6 5 105 McDowell 2 6 9 5 17 11 12 10 11 11 16 6 5 105 McTowell 2 6 9 5 17 11 12 10 11 11 11 6 5 5 105 McTowell 4 18 13 24 38 51 38 33 47 53 24 26 379 Marshall 4 10 7 7 7 18 31 25 24 23 34 13 9 205 Mason 3 10 9 13 9 17 20 19 15 19 8 7 149 Mercer 19 26 19 37 59 54 46 48 51 59 22 37 477 Mineral 5 6 6 6 7 7 9 3 3 0 0 0 0 0 0 0 0 0 0 36 Mingo 6 4 17 19 19 21 17 24 22 18 11 9 187 Monongalia 21 21 30 36 69 85 55 46 71 98 29 41 602 Monroe 2 5 2 10 6 8 8 9 6 8 8 8 9 3 76 Morgan 3 4 4 8 8 7 12 8 8 7 12 19 4 11 99 Nicholas 5 6 4 4 14 19 14 15 16 20 22 7 7 14 156 Ohio 6 11 16 17 26 30 20 31 40 42 21 21 21 281 Pendleton 1 0 0 0 2 7 7 7 7 6 7 4 0 1 42 Pleasants 3 3 3 3 3 5 9 9 4 5 6 9 2 2 4 5 6 Pocahontas 1 3 2 3 2 7 7 7 7 6 7 7 5 3 0 42 Pleasants 3 3 3 3 3 2 7 7 7 7 7 7 7 7 7 7 7 8 7 7 8 7 8 7 8  |            | _   | _   |     |       | -   |      | -    |     | _    |     | _   |     |        |
| Lincoln  |            |     |     |     |       |     |      |      |     | _    |     |     |     |        |
| Logan  |            |     |     | _   |       |     |      |      |     |      |     |     |     |        |
| McDowell         2         6         9         5         17         11         12         10         11         11         6         5         105           Marion         14         18         13         24         38         51         38         33         47         53         24         26         379           Marshall         4         10         7         7         18         31         25         24         23         34         13         9         205           Mason         3         10         9         13         9         17         20         19         15         19         8         7         149           Mercer         19         26         19         37         59         54         46         48         51         59         22         37         477           Milingo         6         4         17         19         19         21         17         24         22         18         11         9         187           Monrogal         21         21         30         36         69         85         55         46         71         98   |            |     |     |     |       |     |      |      |     |      |     |     |     |        |
| Marion         14         18         13         24         38         51         38         33         47         53         24         26         379           Marshall         4         10         7         7         18         31         25         24         23         34         13         9         205           Mason         3         10         9         13         9         17         20         19         15         19         8         7         149           Mercer         19         26         19         37         59         54         46         48         51         59         22         37         477           Mingo         6         6         6         7         9         3         0         0         0         0         0         3         47         17         18         11         9         187           Monroe         2         5         2         10         6         8         9         6         8         8         9         3         76           Morroe         2         5         2         10         6         8   | _          | _   |     |     |       | -   |      | -    |     | _    |     | _   |     |        |
| Marshall         4         10         7         7         18         31         25         24         23         34         13         9         205           Masson         3         10         9         13         9         17         20         19         15         19         8         7         149           Mercer         19         26         19         37         59         54         46         48         51         59         22         37         477           Mineral         5         6         6         7         9         3         0         0         0         0         0         0         3         4         1         19         11         17         24         22         18         11         9         187         Morgan         3         4         4         8         7         12         8         7         12         9         8         9         3         76           Morgan         3         4         4         8         7         12         8         7         12         9         8         9         3         76           Morg  |            |     | -   |     |       |     |      |      |     |      |     | _   |     |        |
| Mercer         19         26         19         37         59         54         46         48         51         59         22         37         477           Mineral         5         6         6         7         9         3         0 </td <td></td> <td>13</td> <td></td> <td></td>  |            |     |     |     |       |     |      |      |     |      |     | 13  |     |        |
| Mineral         5         6         6         7         9         3         0         0         0         0         0         0         36         36         Mingo         6         4         17         19         19         21         17         24         22         18         11         9         187           Monroe         2         5         2         10         6         8         9         6         8         8         9         3         76           Morgan         3         4         4         8         7         12         8         7         12         19         4         11         99           Nicholas         5         6         4         14         19         14         15         16         20         22         7         14         156           Ohio         6         11         16         17         26         30         20         31         40         42         21         21         22         1         24         18         156         9         2         4         156         6         9         2         4         56         9   | Mason      | 3   | 10  | 9   | 13    | 9   | 17   | 20   | 19  | 15   | 19  | 8   | 7   | 149    |
| Mingo         6         4         17         19         19         21         17         24         22         18         11         9         187           Monongalia         21         21         30         36         69         85         55         46         71         98         29         41         602           Monroe         2         5         2         10         6         8         9         6         8         8         9         3         76           Morgan         3         4         4         8         7         12         8         7         12         19         4         11         99           Nicholas         5         6         4         14         19         14         15         16         20         22         7         14         156           Ohio         6         11         16         17         26         30         20         31         40         42         21         21         281           Pecasants         3         3         3         3         3         2         7         7         7         6         7  | Mercer     | 19  | 26  | 19  | 37    | 59  | 54   | 46   | 48  | 51   | 59  | 22  | 37  | 477    |
| Monogalia         21         21         30         36         69         85         55         46         71         98         29         41         602           Morgan         3         4         4         8         7         12         8         7         12         19         4         11         99           Nicholas         5         6         4         14         19         14         15         16         20         22         7         14         156           Ohio         6         11         16         17         26         30         20         31         40         42         21         21         21         281           Pendleton         1         0         0         2         7         7         7         6         7         4         0         1         42         142         182         29         4         5         6         9         2         4         56         6         9         2         4         56         9         2         4         56         9         2         4         56         9         2         4         56   | Mineral    | 5   | 6   | 6   | 7     | 9   | 3    | 0    | 0   | 0    | 0   | 0   | 0   | 36     |
| Monroe         2         5         2         10         6         8         9         6         8         8         9         3         76           Morgan         3         4         4         8         7         12         8         7         12         19         4         11         99           Nicholas         5         6         4         14         19         14         15         16         20         22         7         14         156           Ohio         6         11         16         17         26         30         20         31         40         42         21         21         281           Pendleton         1         0         0         2         7         7         7         6         7         4         0         1         42           Pleasants         3         3         3         3         3         3         3         3         3         3         3         3         3         3         3         3         3         0         4         4         14         14         14         14         14         14         14  | Mingo      | 6   | 4   | 17  | 19    | 19  | 21   | 17   | 24  | 22   | 18  | 11  | 9   | 187    |
| Morgan         3         4         4         8         7         12         8         7         12         19         4         11         99           Nicholas         5         6         4         14         19         14         15         16         20         22         7         144         156           Ohio         6         11         16         17         26         30         20         31         40         42         21         21         21         281           Pendleton         1         0         0         2         7         7         7         7         6         7         4         0         1         42           Pleasants         3         3         3         3         2         7         4         5         6         9         2         4         56           Pocahontas         1         3         2         3         2         7         4         5         7         5         3         0         42           Preston         7         8         6         7         11         24         13         19         26         2  | Monongalia | 21  | 21  | 30  | 36    | 69  | 85   | 55   | 46  | 71   | 98  | 29  | 41  | 602    |
| Nicholas         5         6         4         14         19         14         15         16         20         22         7         14         156           Ohio         6         11         16         17         26         30         20         31         40         42         21         21         281           Pendleton         1         0         0         2         7         7         7         6         7         4         0         1         42           Pleasants         3         4         4         4         4         4         4         4         4         4         5         7         5         3         0         4         2         4         1         5         4         10         158         4         12         46   | Monroe     | 2   | 5   | 2   | 10    | 6   | 8    | 9    | 6   | 8    | 8   | 9   | 3   | 76     |
| Ohio         6         11         16         17         26         30         20         31         40         42         21         21         281           Pendleton         1         0         0         2         7         7         7         6         7         4         0         1         42           Pleasants         3         3         3         3         5         9         4         5         6         9         2         4         56           Pocahontas         1         3         2         3         2         7         4         5         7         5         3         0         42           Preston         7         8         6         7         11         24         13         19         26         21         6         10         158           Putnam         17         18         4         18         42         46         22         32         37         33         10         22         301           Raleigh         24         18         25         29         33         59         66         45         52         57         29  | Morgan     | 3   | 4   | 4   | 8     | 7   | 12   | 8    | 7   | 12   | 19  | 4   | 11  | 99     |
| Pendleton         1         0         0         2         7         7         7         6         7         4         0         1         42           Pleasants         3         3         3         3         3         5         9         4         5         6         9         2         4         56           Pocahontas         1         3         2         3         2         7         4         5         7         5         3         0         42           Preston         7         8         6         7         11         24         13         19         26         21         6         10         158           Putnam         17         18         4         18         42         46         22         32         37         33         10         22         301           Raleigh         24         18         25         29         33         59         66         45         52         57         29         35         472           Randolph         5         4         10         13         14         26         13         21         26         16  | Nicholas   | 5   | 6   | 4   | 14    | 19  | 14   | 15   | 16  | 20   | 22  | 7   | 14  | 156    |
| Pleasants         3         3         3         3         5         9         4         5         6         9         2         4         56           Pocahontas         1         3         2         3         2         7         4         5         7         5         3         0         42           Preston         7         8         6         7         11         24         13         19         26         21         6         10         158           Putnam         17         18         4         18         42         46         22         32         37         33         10         22         301           Raleigh         24         18         25         29         33         59         66         45         52         57         29         35         472           Randolph         5         4         10         13         14         26         13         21         26         16         10         14         172           Ritchie         1         3         3         2         7         5         3         3         9         9         5   | Ohio       | 6   | 11  | 16  | 17    | 26  | 30   | 20   | 31  | 40   | 42  | 21  | 21  | 281    |
| Pocahontas         1         3         2         3         2         7         4         5         7         5         3         0         42           Preston         7         8         6         7         11         24         13         19         26         21         6         10         158           Putnam         17         18         4         18         42         46         22         32         37         33         10         22         301           Raleigh         24         18         25         29         33         59         66         45         52         57         29         35         472           Randolph         5         4         10         13         14         26         13         21         26         16         10         14         172           Ritchie         1         3         3         2         7         5         3         9         9         5         1         3         51           Summers         0         2         2         7         14         12         3         11         8         6         3  |            |     |     | _   |       |     |      |      |     |      |     | _   |     |        |
| Preston         7         8         6         7         11         24         13         19         26         21         6         10         158           Putnam         17         18         4         18         42         46         22         32         37         33         10         22         301           Raleigh         24         18         25         29         33         59         66         45         52         57         29         35         472           Randolph         5         4         10         13         14         26         13         21         26         16         10         14         172           Ritchie         1         3         3         2         7         5         3         9         9         5         1         3         51           Roane         3         0         7         5         7         11         10         12         9         17         2         4         87           Summers         0         2         2         7         14         12         3         11         8         6         3   |            |     |     |     |       |     |      |      |     |      |     |     |     |        |
| Putnam         17         18         4         18         42         46         22         32         37         33         10         22         301           Raleigh         24         18         25         29         33         59         66         45         52         57         29         35         472           Randolph         5         4         10         13         14         26         13         21         26         16         10         14         172           Ritchie         1         3         3         2         7         5         3         9         9         5         1         3         51           Roane         3         0         7         5         7         11         10         12         9         17         2         4         87           Summers         0         2         2         7         14         12         3         11         8         6         3         1         69           Taylor         2         3         1         6         5         10         11         8         9         5         3  |            |     |     |     |       |     |      |      |     |      |     |     |     |        |
| Raleigh         24         18         25         29         33         59         66         45         52         57         29         35         472           Randolph         5         4         10         13         14         26         13         21         26         16         10         14         172           Ritchie         1         3         3         2         7         5         3         9         9         5         1         3         51           Roane         3         0         7         5         7         11         10         12         9         17         2         4         87           Summers         0         2         2         7         14         12         3         11         8         6         3         1         69           Taylor         2         3         1         6         5         10         11         8         9         5         3         3         66           Tucker         1         4         4         2         2         7         4         10         13         6         5         3 <td></td>  |            |     |     |     |       |     |      |      |     |      |     |     |     |        |
| Randolph         5         4         10         13         14         26         13         21         26         16         10         14         172           Ritchie         1         3         3         2         7         5         3         9         9         5         1         3         51           Roane         3         0         7         5         7         11         10         12         9         17         2         4         87           Summers         0         2         2         2         7         14         12         3         11         8         6         3         1         69           Taylor         2         3         1         6         5         10         11         8         9         5         3         3         66           Tucker         1         4         4         2         2         7         4         10         13         6         5         3         61           Tyler         2         1         2         4         1         11         2         5         7         4         4  |            |     |     |     |       |     |      |      |     |      |     |     |     |        |
| Ritchie         1         3         3         2         7         5         3         9         9         5         1         3         51           Roane         3         0         7         5         7         11         10         12         9         17         2         4         87           Summers         0         2         2         7         14         12         3         11         8         6         3         1         69           Taylor         2         3         1         6         5         10         11         8         9         5         3         3         66           Tucker         1         4         4         2         2         7         4         10         13         6         5         3         61           Tyler         2         1         2         4         1         11         2         5         7         4         4         4         4         4         4         4         4         4         4         4         4         4         4         4         4         4         4         4   | _          |     | -   | _   |       |     |      |      |     |      |     | _   |     |        |
| Roane         3         0         7         5         7         11         10         12         9         17         2         4         87           Summers         0         2         2         7         14         12         3         11         8         6         3         1         69           Taylor         2         3         1         6         5         10         11         8         9         5         3         3         66           Tucker         1         4         4         2         2         7         4         10         13         6         5         3         61           Tyler         2         1         2         4         1         11         2         5         7         4  |            |     |     |     |       |     |      |      |     |      | -   |     |     |        |
| Summers         0         2         2         7         14         12         3         11         8         6         3         1         69           Taylor         2         3         1         6         5         10         11         8         9         5         3         3         66           Tucker         1         4         4         2         2         7         4         10         13         6         5         3         61           Tyler         2         1         2         4         1         11         2         5         7         4         4         4         4         4         4         7         4         7         175         Webster         1         2         1         7         4         5   |            |     | -   | _   |       |     |      | _    | -   | _    |     |     |     |        |
| Taylor         2         3         1         6         5         10         11         8         9         5         3         3         66           Tucker         1         4         4         2         2         7         4         10         13         6         5         3         61           Tyler         2         1         2         4         1         11         2         5         7         4         4         4         4         4         4         4         4         4         4         4         4         4         7         10         10         11         11         2         5         7         4         4         4         4         4         4         4         4         4         4         4         4         4         4         4         4         4         7         175   |            |     |     |     |       |     |      |      |     |      |     |     |     |        |
| Tucker         1         4         4         2         2         7         4         10         13         6         5         3         61           Tyler         2         1         2         4         1         11         2         5         7         4         7         175         1   |            |     |     |     |       |     |      |      |     |      |     |     |     |        |
| Tyler         2         1         2         4         1         11         2         5         7         4         4         4         4         47           Upshur         6         3         7         8         13         36         18         24         21         23         12         8         179           Wayne         7         13         17         15         13         26         20         7         12         23         15         7         175           Webster         1         2         1         7         4         5         6         5         4         4         4         0         43           Wetzel         2         6         5         4         7         18         15         11         9         9         3         3         92           Wirt         2         2         4         1         3         1         4         5         4         2         1         3         32           Wood         14         26         20         28         48         66         46         48         70         66         37         <   | •          |     |     |     |       |     |      |      |     | _    |     |     |     |        |
| Upshur         6         3         7         8         13         36         18         24         21         23         12         8         179           Wayne         7         13         17         15         13         26         20         7         12         23         15         7         175           Webster         1         2         1         7         4         5         6         5         4         4         4         0         43           Wetzel         2         6         5         4         7         18         15         11         9         9         3         3         92           Wirt         2         2         4         1         3         1         4         5         4         2         1         3         32           Wood         14         26         20         28         48         66         46         48         70         66         37         35         504           Wyoming         8         7         11         10         11         15         20         13         12         16         8         7 <td></td>  |            |     |     |     |       |     |      |      |     |      |     |     |     |        |
| Wayne         7         13         17         15         13         26         20         7         12         23         15         7         175           Webster         1         2         1         7         4         5         6         5         4         4         4         0         43           Wetzel         2         6         5         4         7         18         15         11         9         9         3         3         92           Wirt         2         2         4         1         3         1         4         5         4         2         1         3         32           Wood         14         26         20         28         48         66         46         48         70         66         37         35         504           Wyoming         8         7         11         10         11         15         20         13         12         16         8         7         138  | •          |     |     |     |       |     |      |      |     |      |     |     |     |        |
| Webster         1         2         1         7         4         5         6         5         4         4         4         0         43           Wetzel         2         6         5         4         7         18         15         11         9         9         3         3         92           Wirt         2         2         4         1         3         1         4         5         4         2         1         3         32           Wood         14         26         20         28         48         66         46         48         70         66         37         35         504           Wyoming         8         7         11         10         11         15         20         13         12         16         8         7         138   | •          |     |     |     |       |     |      |      |     |      |     |     |     |        |
| Wetzel     2     6     5     4     7     18     15     11     9     9     3     3     92       Wirt     2     2     4     1     3     1     4     5     4     2     1     3     32       Wood     14     26     20     28     48     66     46     48     70     66     37     35     504       Wyoming     8     7     11     10     11     15     20     13     12     16     8     7     138  | •          |     |     |     |       |     |      |      |     |      |     | _   |     |        |
| Wirt     2     2     4     1     3     1     4     5     4     2     1     3     32       Wood     14     26     20     28     48     66     46     48     70     66     37     35     504       Wyoming     8     7     11     10     11     15     20     13     12     16     8     7     138   |            |     |     |     |       |     |      |      |     |      |     |     |     |        |
| Wood Wyoming     14     26     20     28     48     66     46     48     70     66     37     35     504       11     10     11     15     20     13     12     16     8     7     138   |            |     |     |     |       |     |      |      |     |      |     |     |     |        |
| Wyoming         8         7         11         10         11         15         20         13         12         16         8         7         138  |            |     |     |     |       |     |      |      |     |      |     |     |     |        |
|  |            |     |     |     |       |     |      |      |     |      |     |     |     |        |
| Total   403   437   597   717   1,041   1,442   1,061   1,077   1,308   1,326   643   683   10,73  |            |     |     |     |       |     |      |      |     |      |     |     |     | 10,735 |

West Virginia Bureau for Public Health Health Statistics Center, Vital Statistics System, 2022

Number of Marriages by County West Virginia, 2014-2018 Table 79

| County               | 2014       | 2015       | 2016       | 2017       | 2018       | County                | 2014       | 2015      | 2016      | 2017      | 2018      |
|----------------------|------------|------------|------------|------------|------------|-----------------------|------------|-----------|-----------|-----------|-----------|
| Barbour              | 94         | 93         | 92         | 114        | 96         | Monongalia            | 688        | 695       | 603       | 672       | 615       |
| Berkeley             | 631<br>151 | 634<br>160 | 647<br>155 | 640<br>134 | 593<br>147 | Monroe                | 75<br>106  | 81<br>102 | 74<br>119 | 75<br>139 | 77<br>100 |
| Boone<br>Braxton     | 70         | 79         | 91         | 83         | 86         | Morgan<br>Nicholas    | 192        | 162       | 176       | 179       | 157       |
| Brooke               | 133        | 132        | 113        | 110        | 115        | Ohio                  | 339        | 345       | 281       | 293       | 287       |
| Cabell               | 765        | 808        | 752        | 640        | 652        | Pendleton             | 45         | 37        | 43        | 47        | 42        |
|                      |            |            |            |            |            |                       |            |           |           |           |           |
| Calhoun              | 51         | 44         | 50         | 31         | 40         | Pleasants             | 54         | 67        | 56        | 63        | 58        |
| Clay                 | 70<br>56   | 66<br>62   | 66<br>53   | 75<br>52   | 62<br>45   | Pocahontas<br>Preston | 65         | 58<br>169 | 59<br>177 | 58<br>171 | 43<br>159 |
| Doddridge<br>Fayette | 315        | 325        | 289        | 300        | 45<br>275  | Putnam                | 203<br>344 | 364       | 327       | 339       | 307       |
| Gilmer               | 42         | 48         | 56         | 45         | 48         |                       | 524        | 498       | 471       | 470       | 481       |
|                      |            |            |            |            |            | Raleigh               |            |           |           |           | _         |
| Grant                | 84         | 70         | 68         | 85         | 72         | Randolph              | 197        | 184       | 169       | 185       | 174       |
| Greenbrier           | 210<br>98  | 233<br>101 | 244<br>90  | 226<br>100 | 230<br>98  | Ritchie               | 66<br>96   | 83<br>112 | 59<br>93  | 69<br>88  | 52<br>88  |
| Hampshire<br>Hancock | 185        | 161        | 152        | 141        | 98<br>116  | Roane<br>Summers      | 87         | 69        | 70        | 82        | 70        |
|                      |            |            |            |            |            |                       |            |           |           |           |           |
| Hardy                | 108        | 101        | 105        | 81         | 71         | Taylor                | 92         | 104       | 100       | 86        | 66        |
| Harrison             | 489        | 486        | 424        | 445        | 447        | Tucker                | 64         | 64        | 48        | 47        | 61        |
| Jackson              | 219        | 223        | 178        | 167        | 186        | Tyler                 | 61         | 49        | 51        | 44        | 48        |
| Jefferson            | 295        | 338        | 326        | 310        | 344        | Upshur                | 163        | 187       | 166       | 163       | 181       |
| Kanawha              | 1,245      | 1,194      | 1,280      | 1,189      | 1,111      | Wayne                 | 220        | 217       | 221       | 200       | 178       |
| Lewis                | 136        | 116        | 97         | 125        | 126        | Webster               | 71         | 59        | 62        | 64        | 44        |
| Lincoln              | 139        | 123        | 156        | 126        | 93         | Wetzel                | 99         | 89        | 86        | 84        | 93        |
| Logan                | 296        | 300        | 248        | 253        | 268        | Wirt                  | 47         | 40        | 35        | 42        | 32        |
| McDowell             | 120        | 135        | 117        | 127        | 105        | Wood                  | 635        | 653       | 592       | 549       | 512       |
| Marion               | 435        | 408        | 371        | 365        | 386        | Wyoming               | 158        | 153       | 131       | 162       | 139       |
| Marshall             | 243        | 223        | 219        | 196        | 209        |                       |            |           |           |           |           |
| Mason                | 168        | 179        | 147        | 148        | 152        |                       |            |           |           |           |           |
| Mercer               | 493        | 462        | 444        | 459        | 489        | Total                 | 12,356     | 12,296    | 11,664    | 11,464    | 10,950    |
| Mineral              | 156        | 165        | 180        | 156        | 37         |                       |            |           |           |           |           |
| Mingo                | 168        | 186        | 185        | 170        | 187        |                       |            |           |           |           |           |

West Virginia Bureau for Public Health

Health Statistics Center, Vital Statistics System, 2022

Note: All marriages regardless of gender.

#### Divorces and Annulments by County of Occurrence Male-Female, Same-Sex and All Divorces and Annulments West Virginia, 2018 Table 80

| Country    |         | Male-Female |           |          | Same-Sex   |       |          | All Divorces |           |
|------------|---------|-------------|-----------|----------|------------|-------|----------|--------------|-----------|
| County     | Divorce | Annulment   | Total     | Divorces | Annulments | Total | Divorces | Annulments   | Total     |
| Barbour    | 64      | 0           | 64        | 1        | 0          | 1     | 65       | 0            | 65        |
| Berkeley   | 1       | 0           | 1         | 0        | 0          | 0     | 1        | 0            | 1         |
| Boone      | 108     | 0           | 108       | 4        | 0          | 4     | 112      | 0            | 112       |
| Braxton    | 32      | 0           | 32        | 1        | 0          | 1     | 33       | 0            | 33        |
| Brooke     | 0       | 0           | 0         | 0        | 0          | 0     | 0        | 0            | 0         |
| Cabell     | 337     | 0           | 337       | 8        | 0          | 8     | 345      | 0            | 345       |
| Calhoun    | 28      | 0           | 28        | 0        | 0          | 0     | 28       | 0            | 28        |
| Clay       | 34      | 0           | 34        | 0        | 0          | 0     | 34       | 0            | 34        |
| •          |         |             |           |          | 0          |       |          |              |           |
| Doddridge  | 41      | 0           | 41<br>191 | 0        | _          | 0     | 41       | 0            | 41        |
| Fayette    | 189     | 2           | _         | 4        | 0          | 4     | 193      | 2            | 195       |
| Gilmer     | 18      | 0           | 18        | 1        | 0          | 1     | 19       | 0            | 19        |
| Grant      | 52      | 0           | 52        | 0        | 0          | 0     | 52       | 0            | 52        |
| Greenbrier | 0       | 0           | 0         | 0        | 0          | 0     | 0        | 0            | 0         |
| Hampshire  | 69      | 0           | 69        | 1        | 0          | 1     | 70       | 0            | 70        |
| Hancock    | 90      | 1           | 91        | 4        | 0          | 4     | 94       | 1            | 95        |
| Hardy      | 65      | 0           | 65        | 0        | 0          | 0     | 65       | 0            | 65        |
| Harrison   | 243     | 0           | 243       | 7        | 0          | 7     | 250      | 0            | 250       |
| Jackson    | 91      | 0           | 91        | 0        | 0          | 0     | 91       | 0            | 91        |
| Jefferson  | 175     | 1           | 176       | 4        | 0          | 4     | 179      | 1            | 180       |
| Kanawha    | 802     | 2           | 804       | 18       | 0          | 18    | 820      | 2            | 822       |
| Lewis      | 51      | 0           | 51        | 2        | 0          | 2     | 53       | 0            | 53        |
| Lincoln    | 102     | 0           | 102       | 3        | 0          | 3     | 105      | 0            | 105       |
| Logan      | 173     | 0           | 173       | 1        | 0          | 1     | 174      | 0            | 174       |
| McDowell   | 72      | 0           | 72        | 1        | 0          | 1     | 73       | 0            | 73        |
| Marion     | 42      | 2           | 44        | 1        | 0          | 1     | 43       | 2            | 75<br>45  |
| Marshall   | 104     | 0           | 104       | 1        | 0          | 1     | 105      | 0            | 43<br>105 |
|            | -       | 0           | -         | 0        | 0          | 0     |          |              |           |
| Mason      | 93      | -           | 93        | _        | _          | _     | 93       | 0            | 93        |
| Mercer     | 246     | 0           | 246       | 6        | 0          | 6     | 252      | 0            | 252       |
| Mineral    | 73      | 0           | 73        | 3        | 0          | 3     | 76       | 0            | 76        |
| Mingo      | 0       | 0           | 0         | 0        | 0          | 0     | 0        | 0            | 0         |
| Monongalia | 215     | 0           | 215       | 28       | 0          | 28    | 243      | 0            | 243       |
| Monroe     | 0       | 0           | 0         | 0        | 0          | 0     | 0        | 0            | 0         |
| Morgan     | 69      | 0           | 69        | 2        | 0          | 2     | 71       | 0            | 71        |
| Nicholas   | 0       | 0           | 0         | 0        | 0          | 0     | 0        | 0            | 0         |
| Ohio       | 121     | 0           | 121       | 4        | 0          | 4     | 125      | 0            | 125       |
| Pendleton  | 31      | 0           | 31        | 0        | 0          | 0     | 31       | 0            | 31        |
| Pleasants  | 23      | 0           | 23        | 0        | 0          | 0     | 23       | 0            | 23        |
| Pocahontas | 27      | 0           | 27        | 1        | 0          | 1     | 28       | 0            | 28        |
| Preston    | 118     | 0           | 118       | 1        | 0          | 1     | 119      | 0            | 119       |
| Putnam     | 290     | 0           | 290       | 3        | 0          | 3     | 293      | 0            | 293       |
| Raleigh    | 340     | 0           | 340       | 10       | 0          | 10    | 350      | 0            | 350       |
| Randolph   | 53      | 0           | 53        | 3        | 0          | 3     | 56       | 0            | 56        |
| Ritchie    | 51      | 0           | 51        | 0        | 0          | 0     | 51       | 0            | 51        |
| Roane      | 68      | 0           | 68        | 1        | 0          | 1     | 69       | 0            | 69        |
|            |         | -           |           |          | _          |       |          | -            |           |
| Summers    | 37      | 0           | 37        | 0        | 0          | 0     | 37       | 0            | 37        |
| Taylor     | 72      | 1           | 73        | 0        | 0          | _     | 72       | 1            | 73        |
| Tucker     | 28      | 0           | 28        | 0        | 0          | 0     | 28       | 0            | 28        |
| Tyler      | 29      | 0           | 29        | 0        | 0          | 0     | 29       | 0            | 29        |
| Upshur     | 92      | 0           | 92        | 3        | 0          | 3     | 95       | 0            | 95        |
| Wayne      | 127     | 0           | 127       | 2        | 0          | 2     | 129      | 0            | 129       |
| Webster    | 54      | 0           | 54        | 0        | 0          | 0     | 54       | 0            | 54        |
| Wetzel     | 58      | 0           | 58        | 0        | 0          | 0     | 58       | 0            | 58        |
| Wirt       | 33      | 0           | 33        | 0        | 0          | 0     | 33       | 0            | 33        |
| Wood       | 318     | 0           | 318       | 11       | 0          | 11    | 329      | 0            | 329       |
| Wyoming    | 80      | 0           | 80        | 1        | 0          | 1     | 81       | 0            | 81        |
| Total      | 5,729   | 9           | 5,738     | 141      | 0          | 141   | 5,870    | 9            | 5,879     |
|            | ٠,, ٥,  | , ,         | 2,        |          | _          |       | 2,3,0    |              | 2,0,3     |

Total 5,729 9
West Virginia Bureau for Public Health

Health Statistics Center, Vital Statistics System, 2022

#### All Divorces and Annulments by Month of Occurrence West Virginia by County, 2017 Table 81

| County                  | Jan | Feb    | Mar    | April  | May    | June    | July | Aug    | Sept   | Oct    | Nov    | Dec    | Total     |
|-------------------------|-----|--------|--------|--------|--------|---------|------|--------|--------|--------|--------|--------|-----------|
| Barbour                 | 4   | 0      | 7      | 9      | 5      | 7       | 10   | 0      | 6      | 4      | 5      | 3      | 65        |
|                         | 0   | 0      | 1      | 0      | 0      | 0       | 0    | 0      | 0      | 0      | 0      | 0      | 1         |
| Berkeley<br>Boone       | 13  | 6      | 13     | 15     | 8      | 9       | 7    | 8      | 9      | 12     | 3      | 9      | 112       |
| Braxton                 | 6   | 6      | 7      | 2      | 3      | 8       | 0    | 0      | 0      | 0      | 0      | 1      | 33        |
| Brooke                  | 0   | 0      | 0      | 0      | 0      | 0       | 0    | 0      | 0      | 0      | 0      | 0      | 0         |
| Cabell                  | 30  | 18     | 35     | 30     | 31     | 23      | 29   | 42     | 28     | 27     | 25     | 27     | 345       |
| Calhoun                 | 8   | 0      | 3      | 2      | 0      | 0       | 1    | 3      | 3      | 27     | 25     | 4      | 343<br>28 |
| Clay                    | 6   | 1      | 4      | 3      | 4      | 4       | 3    | 2      | 5      | 0      | 0      | 2      | 34        |
| Doddridge               | 6   | 3      | 2      | 0      | 7      | 4       | 3    | 4      | 4      | 4      | 2      | 2      | 41        |
| Fayette                 | 12  | 10     | 25     | 20     | 22     | 12      | 13   | 13     | 11     | 21     | 16     | 20     | 195       |
| Gilmer                  | 0   | 0      | 2      | 0      | 4      | 1       | 7    | 5      | 0      | 0      | 0      | 0      | 19        |
| Grant                   | 5   | 3      | 1      | 9      | 2      | 6       | 2    | 7      | 7      | 6      | 0      | 4      | 52        |
| Greenbrier              | 0   | 0      | 0      | 0      | 0      | 0       | 0    | ó      | Ó      | 0      | 0      | 0      | 0         |
| Hampshire               | 5   | 4      | 5      | 8      | 14     | 0       | 7    | 9      | 0      | 6      | ő      | 12     | 70        |
| Hancock                 | 9   | 7      | 12     | 16     | 5      | 7       | 3    | 5      | 14     | 6      | 3      | 8      | 95        |
| Hardy                   | 5   | 1      | 2      | 6      | 4      | 6       | 10   | 7      | 10     | 3      | 5      | 6      | 65        |
| Harrison                | 29  | 21     | 22     | 0      | 26     | 29      | 3    | 27     | 25     | 27     | 31     | 10     | 250       |
| Jackson                 | 9   | 3      | 6      | 3      | 6      | 7       | 12   | 2      | 11     | 5      | 16     | 11     | 91        |
| Jefferson               | 13  | 15     | 16     | 17     | 11     | 11      | 17   | 13     | 12     | 15     | 18     | 22     | 180       |
| Kanawha                 | 72  | 83     | 70     | 65     | 67     | 60      | 80   | 60     | 58     | 73     | 50     | 84     | 822       |
| Lewis                   | 5   | 0      | 0      | 8      | 8      | 0       | 2    | 6      | 3      | 5      | 6      | 10     | 53        |
| Lincoln                 | 6   | 14     | 9      | 7      | 4      | 18      | 9    | 6      | 10     | 9      | 5      | 8      | 105       |
| Logan                   | 22  | 11     | 18     | 18     | 21     | 23      | 10   | 21     | 7      | 6      | 2      | 15     | 174       |
| McDowell                | 0   | 3      | 4      | 13     | 5      | 7       | 5    | 7      | 6      | 8      | 9      | 6      | 73        |
| Marion                  | 10  | 4      | 5      | 4      | 3      | 2       | 6    | 2      | 2      | 3      | 1      | 3      | 45        |
| Marshall                | 10  | 6      | 10     | 7      | 11     | 10      | 5    | 15     | 6      | 5      | 13     | 7      | 105       |
| Mason                   | 9   | 11     | 8      | 4      | 6      | 9       | 8    | 8      | 13     | 8      | 0      | 9      | 93        |
| Mercer                  | 34  | 16     | 0      | 0      | 25     | 23      | 31   | 28     | 24     | 21     | 31     | 19     | 252       |
| Mineral                 | 14  | 0      | 0      | 16     | 0      | 5       | 5    | 10     | 11     | 0      | 15     | 0      | 76        |
| Mingo                   | 0   | 0      | 0      | 0      | 0      | 0       | 0    | 0      | 0      | 0      | 0      | 0      | 0         |
| Monongalia              | 17  | 18     | 22     | 25     | 24     | 24      | 12   | 22     | 24     | 22     | 11     | 22     | 243       |
| Monroe                  | 0   | 0      | 0      | 0      | 0      | 0       | 0    | 0      | 0      | 0      | 0      | 0      | 0         |
| Morgan                  | 5   | 2      | 8      | 8      | 7      | 6       | 5    | 5      | 5      | 6      | 4      | 10     | 71        |
| Nicholas                | 0   | 0      | 0      | 0      | 0      | 0       | 0    | 0      | 0      | 0      | 0      | 0      | 0         |
| Ohio                    | 3   | 5      | 13     | 8<br>7 | 15     | 21<br>4 | 12   | 8      | 9      | 12     | 11     | 8      | 125       |
| Pendleton               | 1 2 | 1<br>5 | 1<br>1 | 1      | 6<br>0 | 2       | 2 2  | 2<br>4 | 2<br>1 | 1<br>2 | 1<br>2 | 3<br>1 | 31<br>23  |
| Pleasants<br>Pocahontas | 2   | 2      | 1      | 7      | 2      | 4       | 0    | 1      | 0      | 6      | 1      | 2      | 23<br>28  |
| Preston                 | 11  | 6      | 11     | 10     | 8      | 8       | 15   | 12     | 11     | 11     | 8      | 8      | 28<br>119 |
| Putnam                  | 23  | 33     | 24     | 22     | 34     | 17      | 33   | 26     | 24     | 26     | 14     | 17     | 293       |
| Raleigh                 | 40  | 26     | 32     | 40     | 33     | 31      | 16   | 30     | 29     | 40     | 15     | 18     | 350       |
| Randolph                | 6   | 10     | 10     | 10     | 7      | 12      | 0    | 1      | 0      | 0      | 0      | 0      | 56        |
| Ritchie                 | 1   | 3      | 6      | 0      | 2      | 4       | 2    | 7      | 2      | 12     | 11     | 1      | 51        |
| Roane                   | 7   | 4      | 4      | 11     | 7      | 6       | 4    | 4      | 4      | 3      | 11     | 4      | 69        |
| Summers                 | 5   | 2      | 3      | 8      | 0      | 5       | 1    | 4      | 3      | 2      | 2      | 2      | 37        |
| Taylor                  | 7   | 7      | 11     | 7      | 8      | 12      | 7    | 0      | 10     | 0      | 0      | 4      | 73        |
| Tucker                  | 3   | 4      | 2      | 3      | 1      | 3       | 0    | 1      | 1      | 5      | 0      | 5      | 28        |
| Tyler                   | 0   | 2      | 3      | 3      | 3      | 1       | 2    | 5      | 3      | 2      | 2      | 3      | 29        |
| Upshur                  | 11  | 8      | 11     | 10     | 7      | 4       | 9    | 5      | 7      | 12     | 5      | 6      | 95        |
| Wayne                   | 10  | 21     | 16     | 6      | 12     | 9       | 19   | 7      | 7      | 7      | 0      | 15     | 129       |
| Webster                 | 8   | 0      | 5      | 4      | 6      | 8       | 2    | 5      | 6      | 6      | 0      | 4      | 54        |
| Wetzel                  | 5   | 3      | 4      | 3      | 7      | 7       | 5    | 8      | 5      | 1      | 8      | 2      | 58        |
| Wirt                    | 4   | 3      | 1      | 2      | 2      | 1       | 2    | 3      | 1      | 6      | 5      | 3      | 33        |
| Wood                    | 22  | 15     | 26     | 36     | 23     | 53      | 27   | 28     | 30     | 25     | 20     | 24     | 329       |
| Wyoming                 | 6   | 4      | 6      | 2      | 6      | 12      | 13   | 6      | 8      | 6      | 8      | 4      | 81        |
| Total                   | 541 | 430    | 508    | 515    | 522    | 545     | 478  | 504    | 477    | 489    | 397    | 468    | 5,879     |

West Virginia Bureau for Public Health Health Statistics Center, Vital Statistics System, 2022

#### Male-Female Divorces and Annulments by Month of Occurrence West Virginia by County, 2017 Table 82

|                     |         |         | 1       |          |         |         | 1      | 1       |        |         |         |        |           |
|---------------------|---------|---------|---------|----------|---------|---------|--------|---------|--------|---------|---------|--------|-----------|
| County              | Jan     | Feb     | Mar     | April    | May     | June    | July   | Aug     | Sept   | Oct     | Nov     | Dec    | Total     |
| Barbour             | 4       | 0       | 7       | 9        | 5       | 7       | 10     | 0       | 6      | 4       | 4       | 3      | 64        |
| Berkeley            | 0       | 0       | 1       | 0        | 0       | 0       | 0      | 0       | 0      | 0       | 0       | 0      | 1         |
| Boone               | 12      | 5       | 12      | 15       | 8       | 9       | 7      | 8       | 9      | 11      | 3       | 9      | 108       |
| Braxton             | 6       | 5       | 7       | 2        | 3       | 8       | 0      | 0       | 0      | 0       | 0       | 1      | 32        |
| Brooke              | 0       | 0       | 0       | 0        | 0       | 0       | 0      | 0       | 0      | 0       | 0       | 0      | 0         |
| Cabell              | 30      | 17      | 33      | 29       | 31      | 23      | 28     | 41      | 28     | 26      | 24      | 27     | 337       |
| Calhoun             | 8       | 0       | 3       | 2        | 0       | 0       | 1      | 3       | 3      | 2       | 2       | 4      | 28        |
| Clay                | 6       | 1       | 4       | 3        | 4       | 4       | 3      | 2       | 5      | 0       | 0       | 2      | 34        |
| Doddridge           | 6       | 3       | 2       | 0        | 7       | 4       | 3      | 4       | 4      | 4       | 2       | 2      | 41        |
| Fayette             | 11      | 10      | 24      | 20       | 21      | 12      | 13     | 13      | 11     | 21      | 15      | 20     | 191       |
| Gilmer              | 0       | 0       | 2       | 0        | 3       | 1       | 7      | 5       | 0      | 0       | 0       | 0      | 18        |
| Grant               | 5       | 3       | 1       | 9        | 2       | 6       | 2      | 7       | 7      | 6       | 0       | 4      | 52        |
| Greenbrier          | 0       | 0       | 0       | 0        | 0       | 0       | 0      | 0       | 0      | 0       | 0       | 0      | 0         |
| Hampshire           | 5       | 4       | 5       | 8        | 14      | 0       | 7      | 8       | 0      | 6       | 0       | 12     | 69        |
| Hancock             | 9       | 7       | 11      | 14       | 5       | 7       | 3      | 5       | 14     | 6       | 3       | 7      | 91        |
| Hardy               | 5       | 1       | 2       | 6        | 4       | 6       | 10     | 7       | 10     | 3       | 5       | 6      | 65        |
| Harrison            | 29      | 21      | 22      | 0        | 25      | 26      | 3      | 26      | 25     | 25      | 31      | 10     | 243       |
| Jackson             | 9       | 3       | 6       | 3        | 6       | 7       | 12     | 2       | 11     | 5       | 16      | 11     | 91        |
| Jefferson           | 13      | 15      | 15      | 17       | 11      | 10      | 17     | 12      | 12     | 14      | 18      | 22     | 176       |
| Kanawha             | 70      | 80      | 68      | 64       | 67      | 60      | 79     | 56      | 57     | 71      | 49      | 83     | 804       |
| Lewis               | 5       | 0       | 0       | 8        | 8       | 0       | 2      | 5       | 3      | 5       | 6       | 9      | 51        |
| Lincoln             | 6       | 14      | 9       | 7        | 4       | 17      | 7      | 6<br>21 | 10     | 9       | 5<br>2  | 8      | 102       |
| Logan<br>McDowell   | 22<br>0 | 11<br>2 | 18<br>4 | 18       | 21<br>5 | 22<br>7 | 10     | 7       | 7<br>6 | 6<br>8  | 9       | 15     | 173<br>72 |
| Marion              | 9       | 4       | 5       | 13<br>4  | 3       | 2       | 5<br>6 | 2       | 2      | 3       | 1       | 6<br>3 | 72<br>44  |
| Marshall            | 10      | 6       | 10      | 7        | 11      | 9       | 5      | 15      | 6      | 5       | 13      | 7      | 104       |
| Mason               | 9       | 11      | 8       | 4        | 6       | 9       | 8      | 8       | 13     | 8       | 0       | 9      | 93        |
| Mercer              | 33      | 16      | 0       | 0        | 24      | 23      | 30     | 27      | 24     | 20      | 30      | 19     | 246       |
| Mineral             | 14      | 0       | 0       | 16       | 0       | 5       | 4      | 9       | 11     | 0       | 14      | 0      | 73        |
| Mingo               | 0       | 0       | 0       | 0        | 0       | 0       | 0      | 0       | 0      | 0       | 0       | 0      | 0         |
| Monongalia          | 16      | 16      | 19      | 23       | 17      | 24      | 9      | 19      | 22     | 20      | 10      | 20     | 215       |
| Monroe              | 0       | 0       | 0       | 0        | 0       | 0       | 0      | 0       | 0      | 0       | 0       | 0      | 0         |
| Morgan              | 5       | 2       | 8       | 7        | 7       | 6       | 5      | 5       | 5      | 5       | 4       | 10     | 69        |
| Nicholas            | 0       | 0       | 0       | 0        | 0       | 0       | 0      | 0       | 0      | 0       | 0       | 0      | 0         |
| Ohio                | 3       | 5       | 13      | 7        | 15      | 20      | 11     | 8       | 9      | 12      | 11      | 7      | 121       |
| Pendleton           | 1       | 1       | 1       | 7        | 6       | 4       | 2      | 2       | 2      | 1       | 1       | 3      | 31        |
| Pleasants           | 2       | 5       | 1       | 1        | 0       | 2       | 2      | 4       | 1      | 2       | 2       | 1      | 23        |
| Pocahontas          | 2       | 2       | 1       | 7        | 2       | 3       | 0      | 1       | 0      | 6       | 1       | 2      | 27        |
| Preston             | 11      | 5       | 11      | 10       | 8       | 8       | 15     | 12      | 11     | 11      | 8       | 8      | 118       |
| Putnam              | 22      | 33      | 24      | 22       | 33      | 17      | 33     | 26      | 23     | 26      | 14      | 17     | 290       |
| Raleigh             | 40      | 26<br>9 | 32      | 39<br>10 | 33      | 26      | 16     | 29      | 29     | 40      | 14      | 16     | 340       |
| Randolph<br>Ritchie | 5<br>1  | 3       | 10<br>6 | 10<br>0  | 7<br>2  | 11<br>4 | 0<br>2 | 1<br>7  | 0<br>2 | 0<br>12 | 0<br>11 | 0<br>1 | 53<br>51  |
| Roane               | 7       | 3       | 4       | 11       | 7       | 6       | 4      | 4       | 4      | 3       | 11      | 4      | 68        |
| Summers             | 5       | 2       | 3       | 8        | 0       | 5       | 1      | 4       | 3      | 2       | 2       | 2      | 37        |
| Taylor              | 7       | 7       | 11      | 7        | 8       | 12      | 7      | 0       | 10     | 0       | 0       | 4      | 73        |
| Tucker              | 3       | 4       | 2       | 3        | 1       | 3       | Ó      | 1       | 1      | 5       | 0       | 5      | 28        |
| Tyler               | 0       | 2       | 3       | 3        | 3       | 1       | 2      | 5       | 3      | 2       | 2       | 3      | 29        |
| Upshur              | 11      | 8       | 10      | 9        | 6       | 4       | 9      | 5       | 7      | 12      | 5       | 6      | 92        |
| Wayne               | 10      | 21      | 16      | 6        | 12      | 9       | 19     | 6       | 7      | 7       | 0       | 14     | 127       |
| Webster             | 8       | 0       | 5       | 4        | 6       | 8       | 2      | 5       | 6      | 6       | 0       | 4      | 54        |
| Wetzel              | 5       | 3       | 4       | 3        | 7       | 7       | 5      | 8       | 5      | 1       | 8       | 2      | 58        |
| Wirt                | 4       | 3       | 1       | 2        | 2       | 1       | 2      | 3       | 1      | 6       | 5       | 3      | 33        |
| Wood                | 22      | 14      | 26      | 36       | 21      | 50      | 26     | 27      | 29     | 25      | 20      | 22     | 318       |
| Wyoming             | 5       | 4       | 6       | 2        | 6       | 12      | 13     | 6       | 8      | 6       | 8       | 4      | 80        |
| Total               | 531     | 417     | 496     | 505      | 507     | 527     | 467    | 487     | 472    | 478     | 389     | 457    | 5,738     |

West Virginia Bureau for Public Health Health Statistics Center, Vital Statistics System, 2022

#### Divorces and Annulments by County of Occurrence West Virginia, 2014-2018 Table 83

| County           | 2014       | 2015      | 2016      | 2017      | 2018     | County             | 2014     | 2015      | 2016     | 2017     | 2018    |
|------------------|------------|-----------|-----------|-----------|----------|--------------------|----------|-----------|----------|----------|---------|
| Barbour          | 69         | 5         | 0         | 43        | 65       | Monongalia         | 245      | 223       | 167      | 188      | 243     |
| Berkeley         | 451<br>123 | 437<br>85 | 398<br>70 | 62<br>113 | 1<br>112 | Monroe             | 63<br>68 | 79<br>38  | 45<br>59 | 15<br>59 | 0<br>71 |
| Boone<br>Braxton | 49         | 40        | 55        | 27        | 33       | Morgan<br>Nicholas | 179      | 38<br>145 | 125      | 152      | 0       |
| Brooke           | 74         | 80        | 85        | 80        | 0        | Ohio               | 128      | 103       | 110      | 135      | 125     |
| Cabell           | 322        | 404       | 384       | 400       | 345      | Pendleton          | 23       | 24        | 31       | 20       | 31      |
| Calhoun          | 35         | 41        | 32        | 49        | 28       | Pleasants          | 40       | 33        | 26       | 38       | 23      |
| Clay             | 52         | 67        | 58        | 38        | 34       | Pocahontas         | 38       | 39        | 28       | 22       | 28      |
| Doddridge        | 25         | 33        | 31        | 44        | 41       | Preston            | 130      | 126       | 97       | 138      | 119     |
| Fayette          | 212        | 254       | 189       | 187       | 195      | Putnam             | 321      | 289       | 274      | 187      | 293     |
| Gilmer           | 27         | 20        | 26        | 21        | 19       | Raleigh            | 435      | 329       | 405      | 413      | 350     |
| Grant            | 45         | 50        | 60        | 55        | 52       | Randolph           | 87       | 56        | 73       | 151      | 56      |
| Greenbrier       | 102        | 52        | 101       | 69        | 0        | Ritchie            | 40       | 42        | 37       | 25       | 51      |
| Hampshire        | 99         | 84        | 96        | 54        | 70       | Roane              | 73       | 72        | 81       | 83       | 69      |
| Hancock          | 108        | 105       | 101       | 85        | 95       | Summers            | 74       | 61        | 49       | 55       | 37      |
| Hardy            | 73         | 61        | 53        | 82        | 65       | Taylor             | 73       | 82        | 63       | 46       | 73      |
| Harrison         | 239        | 254       | 253       | 237       | 250      | Tucker             | 20       | 34        | 27       | 27       | 28      |
| Jackson          | 89         | 114       | 125       | 110       | 91       | Tyler              | 50       | 37        | 37       | 38       | 29      |
| Jefferson        | 175        | 169       | 145       | 164       | 180      | Upshur             | 144      | 131       | 99       | 126      | 95      |
| Kanawha          | 902        | 737       | 761       | 683       | 822      | Wayne              | 235      | 208       | 197      | 198      | 129     |
| Lewis            | 72         | 79        | 74        | 65        | 53       | Webster            | 51       | 47        | 58       | 49       | 54      |
| Lincoln          | 136        | 98        | 114       | 99        | 105      | Wetzel             | 71       | 59        | 51       | 42       | 58      |
| Logan            | 184        | 192       | 166       | 229       | 174      | Wirt               | 30       | 35        | 19       | 35       | 33      |
| McDowell         | 87         | 79        | 97        | 98        | 73       | Wood               | 479      | 434       | 390      | 382      | 329     |
| Marion           | 239        | 179       | 33        | 63        | 45       | Wyoming            | 139      | 149       | 108      | 117      | 81      |
| Marshall         | 149        | 119       | 106       | 87        | 105      |                    |          |           |          |          |         |
| Mason            | 108        | 142       | 113       | 89        | 93       |                    |          |           |          |          |         |
| Mercer           | 394        | 377       | 374       | 217       | 252      | Total              | 8,051    | 7,523     | 7,038    | 6,502    | 5,879   |
| Mineral          | 106        | 90        | 129       | 94        | 76       |                    |          |           |          |          |         |
| Mingo            | 69         | 201       | 153       | 117       | 0        |                    |          |           |          |          |         |

West Virginia Bureau for Public Health

Health Statistics Center, Vital Statistics System, 2022

Note: All divorces regardless of gender



# West Virginia Vital Statistics City-Level Data

#### Number and Rate of Births by City of Residence West Virginia, 2018 Table 84

| 50 Most Populated Cities | 2018<br>Population<br>Estimate* | Resident<br>Births | Rate per<br>1,000<br>Population |
|--------------------------|---------------------------------|--------------------|---------------------------------|
| Barboursville            | 4,185                           | 42                 | 10.0                            |
| Beckley                  | 16,183                          | 212                | 13.1                            |
| Bluefield                | 9,730                           | 92                 | 9.5                             |
| Bridgeport               | 8,681                           | 67                 | 7.7                             |
| Buckhannon               | 5,493                           | 53                 | 9.6                             |
| Charles Town             | 6,064                           | 79                 | 13.0                            |
| Charleston               | 47,215                          | 483                | 10.2                            |
| Clarksburg               | 15,480                          | 204                | 13.2                            |
| Dunbar                   | 7,205                           | 89                 | 12.4                            |
| Elkins                   | 7,026                           | 56                 | 8.0                             |
| Fairmont                 | 18,411                          | 199                | 10.8                            |
| Fayetteville             | 2,762                           | 17                 | 6.2                             |
| Follansbee               | 2,735                           | 27                 | 9.9                             |
| Grafton                  | 5,040                           | 45                 | 8.9                             |
| Granville                | 2,590                           | 11                 | 4.2                             |
| Huntington               | 46,048                          | 464                | 10.1                            |
| Hurricane                | 6,506                           | 66                 | 10.1                            |
| Kenova                   | 3,037                           | 28                 | 9.2                             |
| Keyser                   | 4,985                           | 50                 | 10.0                            |
| Kingwood                 | 2,939                           | 44                 | 15.0                            |
| Lewisburg                | 3,831                           | 24                 | 6.3                             |
| Madison                  | 2,758                           | 23                 | 8.3                             |
| Martinsburg              | 17,465                          | 320                | 18.3                            |
| Milton                   | 2,568                           | 27                 | 10.5                            |
| Moorefield               | 2,432                           | 40                 | 16.4                            |
| Morgantown               | 30,955                          | 198                | 6.4                             |
| Moundsville              | 8,401                           | 81                 | 9.6                             |
| New Martinsville         | 5,141                           | 55                 | 10.7                            |
| Nitro                    | 6,462                           | 72                 | 11.1                            |
| Oak Hill                 | 8,218                           | 96                 | 11.7                            |
| Parkersburg              | 29,675                          | 375                | 12.6                            |
| Petersburg               | 2,621                           | 25                 | 9.5                             |
| Philippi                 | 3,352                           | 21                 | 6.3                             |
| Pleasant Valley          | 3,145                           | 30                 | 9.5                             |
| Point Pleasant           | 4,121                           | 43                 | 10.4                            |
| Princeton                | 5,741                           | 67                 | 11.7                            |
| Ranson                   | 5,182                           | 63                 | 12.2                            |
| Ravenswood               | 3,668                           | 46                 | 12.5                            |
| Ripley                   | 3,185                           | 34                 | 10.7                            |
| Saint Albans             | 10,069                          | 103                | 10.2                            |
| South Charleston         | 12,240                          | 135                | 11.0                            |
| Summersville             | 3,322                           | 28                 | 8.4                             |
| Vienna                   | 10,230                          | 112                | 10.9                            |
| Weirton                  | 18,449                          | 162                | 8.8                             |
| Wellsburg                | 2,559                           | 20                 | 7.8                             |
| Weston                   | 3,910                           | 45                 | 11.5                            |
| Westover                 | 4,217                           | 47                 | 11.1                            |
| Wheeling                 | 26,771                          | 240                | 9.0                             |
| Williamson               | 2,744                           | 32                 | 11.7                            |
| Williamstown             | 2,882                           | 27                 | 9.4                             |

\*Census Population Estimates for Incorporated Places in WV Source: Population Division, U.S. Census Bureau - Release Date: July 1, 2018

West Virginia Bureau for Public Health Health Statistics Center, Vital Statistics System, 2022

|   |         | Number and Rate by City |         |              |           |               |        |               |  |  |  |
|---|---------|-------------------------|---------|--------------|-----------|---------------|--------|---------------|--|--|--|
| Selected Causes of Death                                      | Barbou  | rsville                 | Beckley |              | Bluefield |               | Bridge | port          |  |  |  |
|   | Number  | Rate                    | Number  | Rate         | Number    | Rate          | Number | Rate          |  |  |  |
| Fetal Deaths  | 0       | 0.0                     | 2       | 9.4          | 1         | 10.9          | 0      | 0.0           |  |  |  |
| Total Deaths, All Causes                                      | 77      | 18.4                    | 246     | 15.2         | 149       | 15.3          | 95     | 10.9          |  |  |  |
| Deaths Under One Year   | 1       | 23.8                    | 4       | 18.9         | 0         | 0.0           | 0      | 0.0           |  |  |  |
| Deaths Under 28 Days  | 1       | 23.8                    | 4       | 18.9         | 0         | 0.0           | 0      | 0.0           |  |  |  |
| Tuberculosis  | 0       | 0.0                     | 0       | 0.0          | 0         | 0.0           | 0      | 0.0           |  |  |  |
| Septicemia  | 0       | 0.0                     | 7       | 43.3         | 1         | 10.3          | 2      | 23.0          |  |  |  |
| Human Immunodeficiency Virus Infection                        | 0       | 0.0                     | 1       | 6.2          | 0         | 0.0           | 0      | 0.0           |  |  |  |
| Malignant Neoplasms   | 5       | 119.5                   | 39      | 241.0        | 29        | 298.0         | 21     | 241.9         |  |  |  |
| of Digestive Organs   | 2       | 47.8                    | 8       | 49.4         | 10        | 102.8         | 4      | 46.1          |  |  |  |
| Colon   | 1       | 23.9                    | 3       | 18.5         | 6         | 61.7          | 1      | 11.5          |  |  |  |
| Pancreas  | 0       | 0.0                     | 0       | 0.0          | 2         | 20.6          | 1      | 11.5          |  |  |  |
| of Respiratory and Intrathoracic Organs                       | 2       | 47.8                    | 14      | 86.5         | 5         | 51.4          | 5      | 57.6          |  |  |  |
| Trachea, Bronchus and Lung                                    | 1       | 23.9                    | 14      | 86.5         | 5         | 51.4          | 5      | 57.6          |  |  |  |
| of Breast   | 1       | 23.9                    | 4       | 24.7         | 2         | 20.6          | 1      | 11.5          |  |  |  |
| of Genitourinary Organs                                       | 0       | 0.0                     | 2       | 12.4         | 4         | 41.1          | 4      | 46.1          |  |  |  |
| Cervix Uteri  | 0       | 0.0                     | 0       | 0.0          | 0         | 0.0           | 0      | 0.0           |  |  |  |
| Ovary   | 0       | 0.0                     | 1       | 6.2          | 0         | 0.0           | 0      | 0.0           |  |  |  |
| Prostate  | 0       | 0.0                     | 0       | 0.0          | 2         | 20.6          | 0      | 0.0           |  |  |  |
| Bladder   | 0       | 0.0                     | 0       | 0.0          | 1         | 10.3          | 0      | 0.0           |  |  |  |
| All Other (Malignant Neoplasms)                               | 0       | 0.0                     | 11      | 68.0         | 8         | 82.2          | 7      | 80.6          |  |  |  |
| Benign Neoplasms, Carcinoma in Situ and Unspecified Neoplasms | 0       | 0.0                     | 2       | 12.4         | 0         | 0.0           | 1      | 11.5          |  |  |  |
| Diabetes Mellitus   | 6       | 143.4                   | 7       | 43.3         | 6         | 61.7          | 6      | 69.1          |  |  |  |
| Dementia<br>Alzheimer's Disease                               | 10      | 238.9                   | 10      | 61.8         | 9         | 92.5          | 0<br>7 | 0.0           |  |  |  |
|   | 5<br>21 | 119.5<br>501.8          | 1<br>72 | 6.2<br>444.9 | 3<br>43   | 30.8<br>441.9 | 34     | 80.6<br>391.7 |  |  |  |
| Major Cardiovascular DiseaseDiseases of the Heart             | 14      | 334.5                   | 57      | 352.2        | 36        | 370.0         | 28     | 322.5         |  |  |  |
| Ischemic Heart Disease  | 8       | 191.2                   | 44      | 271.9        | 23        | 236.4         | 19     | 218.9         |  |  |  |
| Essential Hypertension and Hypertensive Renal Disease         | 1       | 23.9                    | 7       | 43.3         | 0         | 0.0           | 0      | 0.0           |  |  |  |
| Cerebrovascular Diseases (Stroke)                             | 5       | 119.5                   | 8       | 49.4         | 7         | 71.9          | 2      | 23.0          |  |  |  |
| Arteriosclerosis  | 0       | 0.0                     | 0       | 0.0          | Ó         | 0.0           | 4      | 46.1          |  |  |  |
| Other Diseases of Arteries, Arterioles and Capillaries        | 1       | 23.9                    | 0       | 0.0          | 0         | 0.0           | 0      | 0.0           |  |  |  |
| Influenza and Pneumonia                                       | 2       | 47.8                    | 1       | 6.2          | 3         | 30.8          | 1      | 11.5          |  |  |  |
| Influenza   | 1       | 23.9                    | 0       | 0.0          | 1         | 10.3          | 0      | 0.0           |  |  |  |
| Pneumonia   | 1       | 23.9                    | 1       | 6.2          | 2         | 20.6          | 1      | 11.5          |  |  |  |
| Chronic Lower Respiratory Diseases                            | 7       | 167.3                   | 17      | 105.0        | 15        | 154.2         | 3      | 34.6          |  |  |  |
| Bronchitis, Emphysema and Asthma                              | 0       | 0.0                     | 1       | 6.2          | 0         | 0.0           | 0      | 0.0           |  |  |  |
| Lung Diseases due to External Agents                          | 0       | 0.0                     | 2       | 12.4         | 1         | 10.3          | 1      | 11.5          |  |  |  |
| Coal Worker's Pneumoconiosis                                  | 0       | 0.0                     | 0       | 0.0          | 0         | 0.0           | 0      | 0.0           |  |  |  |
| Chronic Liver Disease and Cirrhosis                           | 1       | 23.9                    | 5       | 30.9         | 1         | 10.3          | 2      | 23.0          |  |  |  |
| Nephritis, Nephrotic Syndrome and Nephrosis                   | 0       | 0.0                     | 10      | 61.8         | 1         | 10.3          | 2      | 23.0          |  |  |  |
| Congenital Malformations                                      | 2       | 47.8                    | 1       | 6.2          | 0         | 0.0           | 0      | 0.0           |  |  |  |
| Ill-Defined and Unknown Causes of Death                       | 0       | 0.0                     | 4       | 24.7         | 0         | 0.0           | 1      | 11.5          |  |  |  |
| Accidents, All Forms  | 3       | 71.7                    | 21      | 129.8        | 10        | 102.8         | 3      | 34.6          |  |  |  |
| Motor Vehicle   | 0       | 0.0                     | 2       | 12.4         | 0         | 0.0           | 0      | 0.0           |  |  |  |
| Falls   | 2       | 47.8                    | 3       | 18.5         | 3         | 30.8          | 2      | 23.0          |  |  |  |
| Drownings   | 0       | 0.0                     | 1       | 6.2          | 0         | 0.0           | 0      | 0.0           |  |  |  |
| Smoke, Fires and Flames                                       | 0       | 0.0                     | 0       | 0.0          | 0         | 0.0           | 0      | 0.0           |  |  |  |
| Poisonings  | 1       | 23.9                    | 12      | 74.2         | 7         | 71.9          | 0      | 0.0           |  |  |  |
| Other Accidents   | 0       | 0.0                     | 3       | 18.5         | 0         | 0.0           | 1      | 11.5          |  |  |  |
| Intentional Self-Harm (Suicide)                               | 2       | 47.8                    | 5       | 30.9         | 2         | 20.6          | 0      | 0.0           |  |  |  |
| Assault (Homicide)  | 0       | 0.0                     | 2       | 12.4         | 1         | 10.3          | 0      | 0.0           |  |  |  |
| Injury Undetermined Whether Accidental or Purposely Inflicted | 0       | 0.0                     | 2       | 12.4         | 0         | 0.0           | 0      | 0.0           |  |  |  |
| All Other Causes (Residual)                                   | 11      | 262.8                   | 37      | 228.6        | 24        | 246.7         | 11     | 126.7         |  |  |  |

West Virginia Bureau for Public Health Health Statistics Center, Vital Statistics System, 2022

|   | Number and Rate by City |       |              |       |            |       |          |      |  |  |
|---|-------------------------|-------|--------------|-------|------------|-------|----------|------|--|--|
| Selected Causes of Death                                      | Buckha                  | nnon  | Charles Town |       | Charleston |       | Clarksl  | burg |  |  |
|   | Number                  | Rate  | Number       | Rate  | Number     | Rate  | Number   | Rate |  |  |
| Fetal Deaths  | 0                       | 0.0   | 0            | 0.0   | 4          | 8.3   | 0        | 0.0  |  |  |
| Total Deaths, All Causes                                      | 53                      | 9.6   | 48           | 7.9   | 710        | 15.0  | 221      | 14.3 |  |  |
| Deaths Under One Year   | 1                       | 18.9  | 0            | 0.0   | 2          | 4.1   | 1        | 4.9  |  |  |
| Deaths Under 28 Days  | 1                       | 18.9  | 0            | 0.0   | 1          | 2.1   | 1        | 4.9  |  |  |
| Tuberculosis  | 0                       | 0.0   | 0            | 0.0   | 0          | 0.0   | 0        | 0.0  |  |  |
| Septicemia  | 0                       | 0.0   | 1            | 16.5  | 15         | 31.8  | 1        | 6.5  |  |  |
| Human Immunodeficiency Virus Infection                        | 0                       | 0.0   | 0            | 0.0   | 4          | 8.5   | 0        | 0.0  |  |  |
| Malignant Neoplasms   | 12                      | 218.5 | 12           | 197.9 | 103        | 218.2 | 45       | 290  |  |  |
| of Digestive Organs   | 2                       | 36.4  | 3            | 49.5  | 21         | 44.5  | 14       | 90.  |  |  |
| Colon   | 0                       | 0.0   | 1            | 16.5  | 4          | 8.5   | 6        | 38.  |  |  |
| Pancreas  | 1                       | 18.2  | 2            | 33.0  | 4          | 8.5   | 5        | 32.  |  |  |
| of Respiratory and Intrathoracic Organs                       | 4                       | 72.8  | 3            | 49.5  | 28         | 59.3  | 8        | 51.  |  |  |
| Trachea, Bronchus and Lung                                    | 2                       | 36.4  | 3            | 49.5  | 27         | 57.2  | 8        | 51.  |  |  |
| of Breast   | 2                       | 36.4  | 0            | 0.0   | 10         | 21.2  | 2        | 12.  |  |  |
| of Genitourinary Organs                                       | 1                       | 18.2  | 0            | 0.0   | 19         | 40.2  | 5        | 32.  |  |  |
| Cervix Uteri  | 0                       | 0.0   | 0            | 0.0   | 2          | 4.2   | 0        | 0.0  |  |  |
| Ovary   | ő                       | 0.0   | 0            | 0.0   | 3          | 6.4   | 1        | 6.5  |  |  |
| Prostate  | o o                     | 0.0   | 0            | 0.0   | 6          | 12.7  | 0        | 0.0  |  |  |
| Bladder   | 1                       | 18.2  | 0            | 0.0   | 5          | 10.6  | 2        | 12.  |  |  |
|   | 3                       | 54.6  | 6            | 98.9  | 25         | 52.9  | 16       | 103  |  |  |
| Benign Neoplasms, Carcinoma in Situ and Unspecified Neoplasms | 1                       | 18.2  | 0            | 0.0   | 3          | 6.4   | 0        | 0.0  |  |  |
| Diabetes Mellitus   | 0                       | 0.0   | 0            | 0.0   | 33         | 69.9  | 11       | 71.  |  |  |
| Dementia  | 1                       | 18.2  | 1            | 16.5  | 40         | 84.7  | 5        | 32.  |  |  |
| Alzheimer's Disease   | 1                       | 18.2  | 1            | 16.5  | 40         | 89.0  | 10       | 64.  |  |  |
| Major Cardiovascular Disease                                  | 13                      | 236.7 | 17           | 280.3 | 177        | 374.9 | 65       | 419  |  |  |
| Diseases of the Heart   | 10                      | 182.0 | 10           | 164.9 | 131        | 277.5 |          | 329  |  |  |
| Diseases of the Heart<br>Ischemic Heart Disease               | 6                       | 109.2 | 10           | 164.9 | 77         | 163.1 | 51<br>38 | 245  |  |  |
|   | 0                       |       | 2            |       | 9          |       | 3        | _    |  |  |
| Essential Hypertension and Hypertensive Renal Disease         |                         | 0.0   | 4            | 33.0  | 31         | 19.1  | 6        | 19.  |  |  |
| Cerebrovascular Diseases (Stroke)                             | 2 1                     | 36.4  | 0            | 66.0  |            | 65.7  | 5        | 38.  |  |  |
| Arteriosclerosis  | 0                       | 18.2  | _            | 0.0   | 1<br>5     | 2.1   | 0        | 32.  |  |  |
| Other Diseases of Arteries, Arterioles and Capillaries        |                         | 0.0   | 1            | 16.5  |            | 10.6  | 4        | 0.0  |  |  |
| Influenza and Pneumonia                                       | 2                       | 36.4  | 1            | 16.5  | 13         | 27.5  |          | 25.  |  |  |
| Influenza   | 1                       | 18.2  | 0            | 0.0   | 4          | 8.5   | 1        | 6.5  |  |  |
| Pneumonia   | 1                       | 18.2  | 1            | 16.5  | 9          | 19.1  | 3        | 19.  |  |  |
| Chronic Lower Respiratory Diseases                            | 4                       | 72.8  | 1            | 16.5  | 45         | 95.3  | 15       | 96.  |  |  |
| Bronchitis, Emphysema and Asthma                              | 1                       | 18.2  | 0            | 0.0   | 3          | 6.4   | 0        | 0.0  |  |  |
| Lung Diseases due to External Agents                          | 2                       | 36.4  | 0            | 0.0   | 3          | 6.4   | 0        | 0.0  |  |  |
| Coal Worker's Pneumoconiosis                                  | 1                       | 18.2  | 0            | 0.0   | 0          | 0.0   | 0        | 0.0  |  |  |
| Chronic Liver Disease and Cirrhosis                           | 0                       | 0.0   | 1            | 16.5  | 11         | 23.3  | 3        | 19.  |  |  |
| Nephritis, Nephrotic Syndrome and Nephrosis                   | 1                       | 18.2  | 1            | 16.5  | 13         | 27.5  | 4        | 25.  |  |  |
| Congenital Malformations                                      | 0                       | 0.0   | 0            | 0.0   | 1          | 2.1   | 0        | 0.0  |  |  |
| II-Defined and Unknown Causes of Death                        | 1                       | 18.2  | 2            | 33.0  | 13         | 27.5  | 5        | 32.  |  |  |
| Accidents, All Forms  | 1                       | 18.2  | 3            | 49.5  | 68         | 144.0 | 11       | 71.  |  |  |
| Motor Vehicle   | 1                       | 18.2  | 0            | 0.0   | 5          | 10.6  | 3        | 19.  |  |  |
| -Falls  | 0                       | 0.0   | 0            | 0.0   | 18         | 38.1  | 0        | 0.0  |  |  |
| -Drownings  | 0                       | 0.0   | 0            | 0.0   | 0          | 0.0   | 1        | 6.5  |  |  |
| Smoke, Fires and Flames                                       | 0                       | 0.0   | 0            | 0.0   | 1          | 2.1   | 1        | 6.5  |  |  |
| Poisonings  | 0                       | 0.0   | 2            | 33.0  | 37         | 78.4  | 5        | 32.  |  |  |
| Other Accidents   | 0                       | 0.0   | 1            | 16.5  | 7          | 14.8  | 1        | 6.   |  |  |
| Intentional Self-Harm (Suicide)                               | 2                       | 36.4  | 1            | 16.5  | 14         | 29.7  | 8        | 51.  |  |  |
| Assault (Homicide)  | 0                       | 0.0   | 0            | 0.0   | 11         | 23.3  | 1        | 6.   |  |  |
| Injury Undetermined Whether Accidental or Purposely Inflicted | 0                       | 0.0   | 0            | 0.0   | 0          | 0.0   | 0        | 0.0  |  |  |
| All Other Causes (Residual)                                   | 12                      | 218.5 | 6            | 98.9  | 101        | 213.9 | 33       | 213  |  |  |

West Virginia Bureau for Public Health

Health Statistics Center, Vital Statistics System, 2022

|  | Number and Rate by City |             |        |              |          |             |         |             |
|--|-------------------------|-------------|--------|--------------|----------|-------------|---------|-------------|
| Selected Causes of Death   | Dunl                    | oar         | Elkins |              | Fairmont |             | Fayette | eville      |
|  | Number                  | Rate        | Number | Rate         | Number   | Rate        | Number  | Rate        |
| Fetal Deaths   | 0                       | 0.0         | 1      | 17.9         | 3        | 15.1        | 1       | 58.8        |
| Total Deaths, All Causes   | 120                     | 16.7        | 104    | 14.8         | 244      | 13.3        | 31      | 11.2        |
| Deaths Under One Year  | 1                       | 11.2        | 0      | 0.0          | 0        | 0.0         | 0       | 0.0         |
| Deaths Under 28 Days   | 1                       | 11.2        | 0      | 0.0          | 0        | 0.0         | 0       | 0.0         |
| Tuberculosis   | 0                       | 0.0         | 0      | 0.0          | 0        | 0.0         | 0       | 0.0         |
| Septicemia   | 2                       | 27.8        | 0      | 0.0          | 6        | 32.6        | 1       | 36.2        |
| Human Immunodeficiency Virus Infection   | 0                       | 0.0         | 0      | 0.0          | 0        | 0.0         | 0       | 0.0         |
| Malignant Neoplasms  | 19                      | 263.7       | 16     | 227.7        | 39       | 211.8       | 5       | 181.0       |
| of Digestive Organs  | 5                       | 69.4        | 6      | 85.4         | 7        | 38.0        | 1       | 36.2        |
| Colon  | 3                       | 41.6        | 1      | 14.2         | 4        | 21.7        | 0       | 0.0         |
| Pancreas   | 0                       | 0.0         | 2      | 28.5         | 1        | 5.4         | 0       | 0.0         |
| of Respiratory and Intrathoracic Organs  | 7                       | 97.2        | 3      | 42.7         | 9        | 48.9        | 2       | 72.4        |
| Trachea, Bronchus and Lung   | 7                       | 97.2        | 3      | 42.7         | 9        | 48.9        | 2       | 72.4        |
| of Breast  | 0                       | 0.0         | 0      | 0.0          | 2        | 10.9        | 0       | 0.0         |
| of Genitourinary Organs  | 1                       | 13.9        | 4      | 56.9         | 7        | 38.0        | 1       | 36.2        |
| Cervix Uteri   | 0                       | 0.0         | 0      | 0.0          | 0        | 0.0         | 0       | 0.0         |
| Ovary  | 0                       | 0.0         | 0      | 0.0          | 0        | 0.0         | 0       | 0.0         |
| Prostate   | 1                       | 13.9        | 1      | 14.2         | 1        | 5.4         | 0       | 0.0         |
| Bladder  | 0                       | 0.0         | 0      | 0.0          | 4        | 21.7        | 0       | 0.0         |
| All Other (Malignant Neoplasms)  | 6                       | 83.3        | 3      | 42.7         | 14       | 76.0        | 1       | 36.2        |
| Benign Neoplasms, Carcinoma in Situ and Unspecified Neoplasms                    | 0                       | 0.0         | 0      | 0.0          | 0        | 0.0         | 0       | 0.0         |
| Diabetes Mellitus  | 3                       | 41.6        | 3      | 42.7         | 11       | 59.7        | 0       | 0.0         |
| Dementia   | 10                      | 138.8       | 5      | 71.2         | 11       | 59.7        | 1       | 36.2        |
| Alzheimer's Disease  | 6                       | 83.3        | 9      | 128.1        | 9        | 48.9        | 0       | 0.0         |
| Major Cardiovascular Disease   | 33                      | 458.0       | 32     | 455.5        | 88       | 478.0       | 10      | 362.1       |
| Diseases of the Heart  | 21                      | 291.5       | 27     | 384.3        | 73       | 396.5       | 6       | 217.2       |
| Ischemic Heart Disease   | 16                      | 222.1       | 18     | 256.2        | 65       | 353.0       | 3       | 108.6       |
| Essential Hypertension and Hypertensive Renal Disease                            | 3                       | 41.6        | 2      | 28.5         | 4        | 21.7        | 0       | 0.0         |
| Cerebrovascular Diseases (Stroke)  | 7                       | 97.2        | 2      | 28.5         | 10       | 54.3        | 3       | 108.6       |
| Arteriosclerosis   | 0                       | 0.0         | 0      | 0.0          | 1        | 5.4         | 1       | 36.2        |
| Other Diseases of Arteries, Arterioles and Capillaries                           | 2                       | 27.8        | 1      | 14.2         | 0        | 0.0         | 0       | 0.0         |
| Influenza and Pneumonia  | 1                       | 13.9        | 2      | 28.5         | 8        | 43.5        | 0       | 0.0         |
| Influenza  | 0                       | 0.0         | 0      | 0.0          | 2        | 10.9        | 0       | 0.0         |
| Pneumonia  | 1                       | 13.9        | 2      | 28.5         | 6        | 32.6        | 0       | 0.0         |
| Chronic Lower Respiratory Diseases   | 12                      | 166.6       | 7      | 99.6         | 15       | 81.5        | 2       | 72.4        |
| Bronchitis, Emphysema and Asthma   | 0                       | 0.0         | 0      | 0.0          | 0        | 0.0         | 1       | 36.2        |
| Lung Diseases due to External Agents   | 0                       | 0.0         | 1      | 14.2         | 0        | 0.0         | 0       | 0.0         |
| Coal Worker's Pneumoconiosis   | 0                       | 0.0         | 1      | 14.2         | 0        | 0.0         | 0       | 0.0         |
| Chronic Liver Disease and Cirrhosis  | 3                       | 41.6        | 2      | 28.5         | 1        | 5.4         | 0       | 0.0         |
| Nephritis, Nephrotic Syndrome and Nephrosis                                      | 2                       | 27.8        | 3      | 42.7         | 4        | 21.7        | 0       | 0.0         |
| Congenital Malformations   | 0                       | 0.0         | 0      | 0.0          | 0        | 0.0         | 0       | 0.0         |
| Ill-Defined and Unknown Causes of Death  | 1                       | 13.9        | 0      | 0.0          | 2        | 10.9        | 1       | 36.2        |
| Accidents, All Forms   | 7                       | 97.2        | 6      | 85.4         | 10       | 54.3        | 2       | 72.4        |
| Motor Vehicle  | 1                       | 13.9        | 0      | 0.0          | 0        | 0.0         | 0       | 0.0         |
| Falls  | 5                       | 69.4        | 3      | 42.7         | 5        | 27.2        | 1       | 36.2        |
| Drownings  | 0                       | 0.0         | 0      | 0.0          | 0        | 0.0         | 0       | 0.0         |
| Smoke, Fires and Flames  | 0                       | 0.0         | _      | 0.0          | 0<br>5   | 0.0         | _       | 0.0         |
| Poisonings   | 1 0                     | 13.9<br>0.0 | 1<br>2 | 14.2<br>28.5 | 0        | 27.2<br>0.0 | 1<br>0  | 36.2<br>0.0 |
| Other Accidents  | 5                       | 69.4        | 2      |              | 4        | 0.0<br>21.7 | 0       | 0.0         |
| Intentional Self-Harm (Suicide)  | 0                       | 0.0         | 1      | 28.5<br>14.2 | 1        | 21.7<br>5.4 | 0       | 0.0         |
| Assault (Homicide) Injury Undetermined Whether Accidental or Purposely Inflicted | 0                       | 0.0         | 0      | 0.0          | 2        | 5.4<br>10.9 | 0       | 0.0         |
| All Other Causes (Residual)  | 16                      | 222.1       | 15     | 213.5        | 33       | 179.2       | 9       | 325.9       |

All Other Causes (Residual)
West Virginia Bureau for Public Health

Health Statistics Center, Vital Statistics System, 2022

| Follansbee   Grafton   Granville   Hunting   Number   Rate   | ton   |
|--|-------|
| Fetal Deaths   |       |
| Total Deaths, All Causes   | Rate  |
| Deaths Under One YearDeaths Under 28 DaysDeaths Under 28 Day   | 4.3   |
| -Deaths Under 28 Days  | 16.2  |
| Tuberculosis Septicemia 0 0 0.0 0 0 0.0 0 0.0 0 0.0 0 0.0 7 Septicemia Human Immunodeficiency Virus Infection 0 0.0 0 0.0 0 0.0 0 0.0 0 0.0 1 Malignant Neoplasms 1 36.6 1 2 39.7 0 0.0 12   | 12.9  |
| Septicemia   0   | 8.6   |
| Human Immunodeficiency Virus Infection   0   0.0   0   0.0   0   0.0   0   1     Malignant Neoplasms   8   29.5   16   317.5   0   0.0   128     And Table Virus Infection   1   36.6   3   37.5   0   0.0   34  | 0.0   |
| Malignant Neoplasms  | 15.2  |
| of Digestive OrgansColon 1 36.6 2 39.7 0 0.0 12Colon 1 36.6 2 39.7 0 0.0 12Corected Sepiratory and Intrathoracic OrgansCoff Respiratory Organs   | 2.2   |
| Clon   | 278.0 |
| Pancreas   | 73.8  |
| of Respiratory and Intrathoracic Organsof Respiratory and Intrathoracic Organsof Streastof Breastof Genitourinary Organsof Organso   | 26.1  |
| Trachea, Bronchus and LungTrachea, Bronchus and LungTrachea, Bronchus and LungFrestatGernitourinary OrgansGernitourinary OrgansGernitourinary OrgansGernitourinary Organs  | 28.2  |
| of Breast  | 91.2  |
| of Genitourinary Organsof Genitourinary Organsof Genitourinary Organscrevix UteriCvaryOvaryOvaryOvaryOvaryOvaryOvaryOvaryOvaryOvaryOvaryOvary  | 82.5  |
| Cervix Uteri   | 10.9  |
| OvaryProstateBratate   | 30.4  |
| Prostate   | 2.2   |
| BladderAll Other (Malignant Neoplasms) Benign Neoplasms, Carcinoma in Situ and Unspecified Neoplasms 0 0.0 0.0 0.0 0.0 0.0 0.0 0.0 0.0 0.0 0   | 0.0   |
| All Other (Malignant Neoplasms)  Benign Neoplasms, Carcinoma in Situ and Unspecified Neoplasms  0 0.0 0 0.0 0 0.0 0 0.0 2 Diabetes Mellitus  0 0.0 5 99.2 0 0.0 25  Dementia  4 146.3 1 19.8 1 38.6 39  Alzheimer's Disease  0 0.0 5 99.2 0 0.0 22  Major Cardiovascular Disease  7 255.9 22 436.5 2 77.2 168 Diseases of the Heart Lischemic Heart Disease  4 146.3 11 218.3 1 38.6 132 Ischemic Heart Disease  4 146.3 11 218.3 1 38.6 88 Essential Hypertension and Hypertensive Renal Disease  4 146.3 11 218.3 1 38.6 88 Essential Hypertension and Hypertensive Renal Disease  0 0.0 1 19.8 1 38.6 11 Arteriosclerosis  0 0.0 0 0 0.0 0.0 0.0 Other Diseases of Arteries, Arterioles and Capillaries  0 0.0 1 19.8 0 0.0 2  Influenza and Pneumonia  0 0.0 1 19.8 0 0.0 5 Pneumonia  Chronic Lower Respiratory Diseases  2 73.1 11 218.3 1 38.6 43 Bronchittis, Emphysema and Asthma  0 0.0 0 0.0 0 0.0 0.0 0.0 3  Lung Diseases due to External Agents  | 8.7   |
| Benign Neoplasms, Carcinoma in Situ and Unspecified Neoplasms  | 6.5   |
| Benign Neoplasms, Carcinoma in Situ and Unspecified Neoplasms   0   0. | 71.7  |
| Diabetes Mellitus       0       0.0       5       99.2       0       0.0       25         Dementia       4       146.3       1       19.8       1       38.6       39         Alzheimer's Disease       0       0.0       5       99.2       0       0.0       22         Major Cardiovascular Disease       7       255.9       22       436.5       2       77.2       168        Diseases of the Heart       6       219.4       18       357.1       1       38.6       132        Ischemic Heart Disease       4       146.3       11       218.3       1       38.6       132        Essential Hypertension and Hypertensive Renal Disease       0       0.0       1       19.8       1       38.6       18        Cerebrovascular Diseases (Stroke)       1       36.6       2       39.7       0       0.0       23        Arteriosclerosis       0       0.0       0       0.0       0       0.0       0       0       0.0       0       0       0.0       0       0       0       0       0       0       0       0       0       0       0       0       0       0  | 4.3   |
| Alzheimer's Disease 0 0 0.0 5 99.2 0 0.0 22 Major Cardiovascular Disease 7 255.9 22 436.5 2 77.2 168Diseases of the Heart 6 219.4 18 357.1 1 38.6 132Ischemic Heart Disease 4 146.3 11 218.3 1 38.6 88Essential Hypertension and Hypertensive Renal Disease 0 0.0 1 19.8 1 38.6 11Cerebrovascular Diseases (Stroke) 1 36.6 2 39.7 0 0.0 23Arteriosclerosis 0 0.0 0 0.0 0 0.0 0 0.0 0 0.0 0 0.0 1 19.8 0 0.0 0 0.0 1 19.8 0 0.0 2 Influenza and Pneumonia 0 0.0 4 79.4 2 77.2 14Influenza 0 0.0 1 19.8 0 0.0 5Pneumonia 0 0.0 1 19.8 0 0.0 5Pneumonia 0 0.0 3 59.5 2 77.2 9 Chronic Lower Respiratory Diseases 0 0.0 0 0.0 0 0.0 0 0.0 3 1 11 218.3 1 38.6 43Bronchitis, Emphysema and Asthma 0 0.0 0.0 1 19.8 0 0.0 3 1 19.8 0 0.0 3 1 19.8 0 0.0 3 1 19.8 0 0.0 3 1 19.8 0 0.0 3 1 19.8 0 0.0 3 1 19.8 0 0.0 3 1 19.8 0 0.0 3 1 19.8 0 0.0 3 1 19.8 0 0.0 3 1 19.8 0 0.0 3 1 19.8 0 0.0 3 1 19.8 0 0.0 0.0 3 1 19.8 0 0.0 0.0 3 1 19.8 0 0.0 0.0 3 1 19.8 0 0.0 0.0 3 1 19.8 0 0.0 0.0 3 1 19.8 0 0.0 0.0 3 1 19.8 0 0.0 0.0 3 1 19.8 0 0.0 0.0 3 1 19.8 0 0.0 0.0 3 1 19.8 0 0.0 0.0 3 1 19.8 0 0.0 0.0 3 1 19.8 0 0.0 0.0 3 1 19.8 0 0.0 0.0 3 1 19.8 0 0.0 0.0 3 1 19.8 0 0.0 0.0 3 1 19.8 0 0.0 0.0 0.0 0.0 0.0 0.0 0.0 0.0 0.0   | 54.3  |
| Alzheimer's Disease 0 0 0.0 5 99.2 0 0.0 22 Major Cardiovascular Disease 7 255.9 22 436.5 2 77.2 168Diseases of the Heart 6 219.4 18 357.1 1 38.6 132Ischemic Heart Disease 4 146.3 11 218.3 1 38.6 88Essential Hypertension and Hypertensive Renal Disease 0 0.0 1 19.8 1 38.6 11Cerebrovascular Diseases (Stroke) 1 36.6 2 39.7 0 0.0 23Arteriosclerosis 0 0.0 0 0.0 0 0.0 0 0.0 0 0.0 0 0.0 1 19.8 0 0.0 0 0.0 1 19.8 0 0.0 2 Influenza and Pneumonia 0 0.0 4 79.4 2 77.2 14Influenza 0 0.0 1 19.8 0 0.0 5Pneumonia 0 0.0 1 19.8 0 0.0 5Pneumonia 0 0.0 3 59.5 2 77.2 9 Chronic Lower Respiratory Diseases 0 0.0 0 0.0 0 0.0 0 0.0 3 1 11 218.3 1 38.6 43Bronchitis, Emphysema and Asthma 0 0.0 0.0 1 19.8 0 0.0 3 1 19.8 0 0.0 3 1 19.8 0 0.0 3 1 19.8 0 0.0 3 1 19.8 0 0.0 3 1 19.8 0 0.0 3 1 19.8 0 0.0 3 1 19.8 0 0.0 3 1 19.8 0 0.0 3 1 19.8 0 0.0 3 1 19.8 0 0.0 3 1 19.8 0 0.0 3 1 19.8 0 0.0 0.0 3 1 19.8 0 0.0 0.0 3 1 19.8 0 0.0 0.0 3 1 19.8 0 0.0 0.0 3 1 19.8 0 0.0 0.0 3 1 19.8 0 0.0 0.0 3 1 19.8 0 0.0 0.0 3 1 19.8 0 0.0 0.0 3 1 19.8 0 0.0 0.0 3 1 19.8 0 0.0 0.0 3 1 19.8 0 0.0 0.0 3 1 19.8 0 0.0 0.0 3 1 19.8 0 0.0 0.0 3 1 19.8 0 0.0 0.0 3 1 19.8 0 0.0 0.0 3 1 19.8 0 0.0 0.0 0.0 0.0 0.0 0.0 0.0 0.0 0.0   | 84.7  |
| Major Cardiovascular Disease       7       255.9       22       436.5       2       77.2       168        Diseases of the Heart       6       219.4       18       357.1       1       38.6       132        Ischemic Heart Disease       4       146.3       11       218.3       1       38.6       88        Essential Hypertension and Hypertensive Renal Disease       0       0.0       1       19.8       1       38.6       11        Cerebrovascular Diseases (Stroke)       1       36.6       2       39.7       0       0.0       23        Arteriosclerosis       0       0.0       0 <t< td=""><td>47.8</td></t<>  | 47.8  |
| Diseases of the HeartDiseases of the HeartIschemic Heart Disease 4 146.3 11 218.3 1 38.6 88Essential Hypertension and Hypertensive Renal DiseaseIschemic Heart Disease 0 0.0 1 19.8 1 38.6 11Cerebrovascular Diseases (Stroke) 1 36.6 2 39.7 0 0.0 23Arteriosclerosis 0 0.0 0 0 0.0 0 0.0 0Other Diseases of Arteries, Arterioles and Capillaries 0 0.0 1 19.8 0 0.0 2 Influenza and Pneumonia 0 0.0 4 79.4 2 77.2 14InfluenzaPneumonia 0 0.0 1 19.8 0 0.0 5Pneumonia 0 0.0 3 59.5 2 77.2 9 Chronic Lower Respiratory Diseases 2 73.1 11 218.3 1 38.6 43Bronchitis, Emphysema and Asthma 0 0.0 0 0 0 0.0 0 0.0 3 Lung Diseases due to External Agents  | 364.8 |
| Ischemic Heart Disease   | 286.7 |
| Essential Hypertension and Hypertensive Renal Disease 0 0.0 1 19.8 1 38.6 11Cerebrovascular Diseases (Stroke) 1 36.6 2 39.7 0 0.0 23Arteriosclerosis 0 0.0 0.0 0.0 0 0.0 0 0.0 0 0.0 0 0.0 0 0.0 0 0.0 0 0.0 0 0.0 0 0.0 0 0.0 0.0 0 0.0 0 0.0 0 0.0 0 0.0 0 0.0 0 0.0 0 0.0 0 0.0 0 0.0       | 191.1 |
| Cerebrovascular Diseases (Stroke) 1 36.6 2 39.7 0 0.0 23Arteriosclerosis 0 0.0 0 0.0 0 0.0 0Other Diseases of Arteries, Arterioles and Capillaries 0 0.0 1 19.8 0 0.0 2 Influenza and Pneumonia 0 0.0 4 79.4 2 77.2 14Influenza 0 0.0 1 19.8 0 0.0 5Pneumonia 0 0.0 3 59.5 2 77.2 9 Chronic Lower Respiratory Diseases 2 73.1 11 218.3 1 38.6 43Bronchitis, Emphysema and Asthma 0 0.0 0 0 0 0 0.0 3 Lung Diseases due to External Agents  | 23.9  |
| Arteriosclerosis 0 0.0 0.0 0 0.0 0 0.0 0 0.0 0Other Diseases of Arteries, Arterioles and Capillaries 0 0.0 1 19.8 0 0.0 2 Influenza and Pneumonia 0 0.0 4 79.4 2 77.2 14Influenza 0 0.0 1 19.8 0 0.0 5Pneumonia 0 0.0 3 59.5 2 77.2 9 Chronic Lower Respiratory Diseases 2 73.1 11 218.3 1 38.6 43Bronchitis, Emphysema and Asthma 0 0.0 0 0 0.0 0 0.0 3 Lung Diseases due to External Agents 0 0.0 1 19.8 0 0.0 3   | 49.9  |
| Other Diseases of Arteries, Arterioles and Capillaries 0 0.0 1 19.8 0 0.0 2 Influenza and Pneumonia 0 0.0 4 79.4 2 77.2 14Influenza 0 0.0 1 19.8 0 0.0 5Pneumonia 0 0.0 3 59.5 2 77.2 9 Chronic Lower Respiratory Diseases 2 73.1 11 218.3 1 38.6 43Bronchitis, Emphysema and Asthma 0 0.0 0 0 0.0 0 0.0 3 Lung Diseases due to External Agents 0 0.0 1 19.8 0 0.0 3   | 0.0   |
| Influenza and Pneumonia   0   0.0   4   79.4   2   77.2   14  Influenza   0   0.0   1   19.8   0   0.0   5  Pneumonia   0   0.0   3   59.5   2   77.2   9   Chronic Lower Respiratory Diseases   2   73.1   11   218.3   1   38.6   43  Bronchitis, Emphysema and Asthma   0   0.0   0   0.0   0   0.0   3   Lung Diseases due to External Agents   0   0.0   1   19.8   0   0.0   3   | 4.3   |
| Influenza       0       0.0       1       19.8       0       0.0       5        Pneumonia       0       0.0       3       59.5       2       77.2       9         Chronic Lower Respiratory Diseases       2       73.1       11       218.3       1       38.6       43        Bronchitis, Emphysema and Asthma       0       0.0       0       0.0       0       0.0       3         Lung Diseases due to External Agents       0       0.0       1       19.8       0       0.0       3   | 30.4  |
| Pneumonia       0       0.0       3       59.5       2       77.2       9         Chronic Lower Respiratory Diseases       2       73.1       11       218.3       1       38.6       43        Bronchitis, Emphysema and Asthma       0       0.0       0       0.0       0       0.0       3         Lung Diseases due to External Agents       0       0.0       1       19.8       0       0.0       3   | 10.9  |
| Chronic Lower Respiratory Diseases       2       73.1       11       218.3       1       38.6       43        Bronchitis, Emphysema and Asthma       0       0.0       0       0.0       0       0.0       3         Lung Diseases due to External Agents       0       0.0       1       19.8       0       0.0       3   | 19.5  |
| Bronchitis, Emphysema and Asthma       0       0.0       0       0.0       0       0.0       3         Lung Diseases due to External Agents       0       0.0       1       19.8       0       0.0       3   | 93.4  |
| Lung Diseases due to External Agents 0 0.0 1 19.8 0 0.0 3  | 6.5   |
|  | 6.5   |
| 0 00 0 0 0 0   | 0.0   |
| Chronic Liver Disease and Cirrhosis 0 0.0 1 19.8 0 0.0 13  | 28.2  |
| Nephritis, Nephrotic Syndrome and Nephrosis  3 109.7 3 59.5 0 0.0 23   | 49.9  |
| Congenital Malformations 0 0.0 0 0.0 0 0.0 4   | 8.7   |
| Ill-Defined and Unknown Causes of Death 0 0.0 0 0.0 19   | 41.3  |
| Accidents, All Forms 4 146.3 3 59.5 3 115.8 111  | 241.1 |
| Motor Vehicle 1 36.6 1 19.8 0 0.0 3  | 6.5   |
| Falls 0 0.0 1 19.8 0 0.0 20  | 43.4  |
| Drownings 0 0.0 0 0.0 0 0.0 0  | 0.0   |
| Smoke, Fires and Flames 0 0.0 0 0.0 0 0.0 0  | 0.0   |
| Poisonings 3 109.7 1 19.8 2 77.2 84  | 182.4 |
| Other Accidents 0 0.0 0 0.0 1 38.6 4   | 8.7   |
| Intentional Self-Harm (Suicide) 0 0.0 2 39.7 0 0.0 9   | 19.5  |
| Assault (Homicide) 0 0.0 0 0.0 0 0.0 4   | 8.7   |
| Injury Undetermined Whether Accidental or Purposely Inflicted 0 0.0 0 0.0 0 0.0 0  | 0.0   |
| All Other Causes (Residual) 5 182.8 13 257.9 1 38.6 113  | 245.4 |

All Other Causes (Residual)
West Virginia Bureau for Public Health

Health Statistics Center, Vital Statistics System, 2022

|   | Number and Rate by City |       |        |        |        |               |        |               |  |  |
|---|-------------------------|-------|--------|--------|--------|---------------|--------|---------------|--|--|
| Selected Causes of Death                                      | Hurrio                  | ane   | Keno   | Kenova |        | Keyser        |        | ood           |  |  |
|   | Number                  | Rate  | Number | Rate   | Number | Rate          | Number | Rate          |  |  |
| Fetal Deaths  | 1                       | 15.2  | 0      | 0.0    | 1      | 20.0          | 1      | 22.7          |  |  |
| Total Deaths, All Causes                                      | 82                      | 12.6  | 43     | 14.2   | 77     | 15.4          | 51     | 17.4          |  |  |
| Deaths Under One Year   | 1                       | 15.2  | 0      | 0.0    | 0      | 0.0           | 0      | 0.0           |  |  |
| Deaths Under 28 Days  | 0                       | 0.0   | 0      | 0.0    | 0      | 0.0           | 0      | 0.0           |  |  |
| Tuberculosis  | 0                       | 0.0   | 0      | 0.0    | 0      | 0.0           | 0      | 0.0           |  |  |
| Septicemia  | 0                       | 0.0   | 1      | 32.9   | 0      | 0.0           | 0      | 0.0           |  |  |
| Human Immunodeficiency Virus Infection                        | 0                       | 0.0   | 0      | 0.0    | 0      | 0.0           | 0      | 0.0           |  |  |
| Malignant Neoplasms   | 21                      | 322.8 | 9      | 296.3  | 17     | 341.0         | 11     | 374.3         |  |  |
| of Digestive Organs   | 3                       | 46.1  | 2      | 65.9   | 5      | 100.3         | 2      | 68.1          |  |  |
| Colon   | 1                       | 15.4  | 0      | 0.0    | 2      | 40.1          | 0      | 0.0           |  |  |
| Pancreas  | 2                       | 30.7  | 0      | 0.0    | 0      | 0.0           | 0      | 0.0           |  |  |
| of Respiratory and Intrathoracic Organs                       | 6                       | 92.2  | 4      | 131.7  | 3      | 60.2          | 2      | 68.1          |  |  |
| Trachea, Bronchus and Lung                                    | 6                       | 92.2  | 4      | 131.7  | 3      | 60.2          | 2      | 68.1          |  |  |
| of Breast   | 1                       | 15.4  | 0      | 0.0    | 3      | 60.2          | 0      | 0.0           |  |  |
| of Genitourinary Organs                                       | 3                       | 46.1  | 3      | 98.8   | 1      | 20.1          | 3      | 102.1         |  |  |
| Cervix Uteri  | 0                       | 0.0   | 0      | 0.0    | 0      | 0.0           | 0      | 0.0           |  |  |
| Ovary   | 0                       | 0.0   | Ö      | 0.0    | Ö      | 0.0           | Ö      | 0.0           |  |  |
| Prostate  | 0                       | 0.0   | 0      | 0.0    | 1      | 20.1          | 2      | 68.1          |  |  |
| Bladder   | 1                       | 15.4  | 2      | 65.9   | 0      | 0.0           | 0      | 0.0           |  |  |
| All Other (Malignant Neoplasms)                               | 8                       | 123.0 | 0      | 0.0    | 5      | 100.3         | 4      | 136.1         |  |  |
| Benign Neoplasms, Carcinoma in Situ and Unspecified Neoplasms | 0                       | 0.0   | 1      | 32.9   | 0      | 0.0           | 1      | 34.0          |  |  |
| Diabetes Mellitus   | 4                       | 61.5  | 1      | 32.9   | 5      | 100.3         | 8      | 272.2         |  |  |
| Dementia  | 6                       | 92.2  | 1      | 32.9   | 3      | 60.2          | 1      | 34.0          |  |  |
| Alzheimer's Disease   | 4                       | 61.5  | 1      | 32.9   | 2      | 40.1          | 3      | 102.1         |  |  |
| Major Cardiovascular Disease                                  | 16                      | 245.9 | 8      | 263.4  | 21     | 421.3         | 14     | 476.4         |  |  |
| Diseases of the Heart   | 12                      | 184.4 | 5      | 164.6  | 12     | 240.7         | 9      | 306.2         |  |  |
|   | 8                       |       | 3      | 98.8   | 9      |               | 3      | I             |  |  |
| Ischemic Heart Disease  | 1                       | 123.0 | 1      | 32.9   | 1      | 180.5<br>20.1 | 1      | 102.1<br>34.0 |  |  |
| Essential Hypertension and Hypertensive Renal Disease         |                         | 15.4  | _      |        |        | _             | 3      |               |  |  |
| Cerebrovascular Diseases (Stroke)                             | 3                       | 46.1  | 1      | 32.9   | 7<br>0 | 140.4         | 0      | 102.1         |  |  |
| Arteriosclerosis  | 0                       | 0.0   | 0      | 0.0    | -      | 0.0           | -      | 0.0           |  |  |
| Other Diseases of Arteries, Arterioles and Capillaries        |                         | 0.0   | 1      | 32.9   | 1      | 20.1          | 1      | 34.0          |  |  |
| Influenza and Pneumonia                                       | 1                       | 15.4  | 3      | 98.8   | 2      | 40.1          | 2      | 68.1          |  |  |
| Influenza   | 0                       | 0.0   | 2      | 65.9   | 0      | 0.0           | 0      | 0.0           |  |  |
| Pneumonia   | 1                       | 15.4  | 1      | 32.9   | 2      | 40.1          | 2      | 68.1          |  |  |
| Chronic Lower Respiratory Diseases                            | 5                       | 76.9  | 3      | 98.8   | 8      | 160.5         | 4      | 136.1         |  |  |
| Bronchitis, Emphysema and Asthma                              | 2                       | 30.7  | 0      | 0.0    | 1      | 20.1          | 0      | 0.0           |  |  |
| Lung Diseases due to External Agents                          | 1                       | 15.4  | 1      | 32.9   | 0      | 0.0           | 1      | 34.0          |  |  |
| Coal Worker's Pneumoconiosis                                  | 0                       | 0.0   | 0      | 0.0    | 0      | 0.0           | 0      | 0.0           |  |  |
| Chronic Liver Disease and Cirrhosis                           | 0                       | 0.0   | 2      | 65.9   | 0      | 0.0           | 0      | 0.0           |  |  |
| Nephritis, Nephrotic Syndrome and Nephrosis                   | 3                       | 46.1  | 0      | 0.0    | 1      | 20.1          | 1      | 34.0          |  |  |
| Congenital Malformations                                      | 1                       | 15.4  | 0      | 0.0    | 0      | 0.0           | 0      | 0.0           |  |  |
| Ill-Defined and Unknown Causes of Death                       | 3                       | 46.1  | 0      | 0.0    | 2      | 40.1          | 1      | 34.0          |  |  |
| Accidents, All Forms  | 3                       | 46.1  | 3      | 98.8   | 5      | 100.3         | 1      | 34.0          |  |  |
| Motor Vehicle   | 0                       | 0.0   | 0      | 0.0    | 0      | 0.0           | 0      | 0.0           |  |  |
| Falls   | 1                       | 15.4  | 1      | 32.9   | 2      | 40.1          | 0      | 0.0           |  |  |
| Drownings   | 0                       | 0.0   | 0      | 0.0    | 0      | 0.0           | 0      | 0.0           |  |  |
| Smoke, Fires and Flames                                       | 0                       | 0.0   | 0      | 0.0    | 0      | 0.0           | 0      | 0.0           |  |  |
| Poisonings  | 2                       | 30.7  | 2      | 65.9   | 3      | 60.2          | 0      | 0.0           |  |  |
| Other Accidents   | 0                       | 0.0   | 0      | 0.0    | 0      | 0.0           | 1      | 34.0          |  |  |
| Intentional Self-Harm (Suicide)                               | 1                       | 15.4  | 1      | 32.9   | 1      | 20.1          | 0      | 0.0           |  |  |
| Assault (Homicide)  | 0                       | 0.0   | 0      | 0.0    | 0      | 0.0           | 1      | 34.0          |  |  |
| Injury Undetermined Whether Accidental or Purposely Inflicted | 0                       | 0.0   | 0      | 0.0    | 2      | 40.1          | 0      | 0.0           |  |  |
| All Other Causes (Residual)                                   | 13                      | 199.8 | 8      | 263.4  | 8      | 160.5         | 2      | 68.1          |  |  |

All Other Causes (Residual)
West Virginia Bureau for Public Health

Health Statistics Center, Vital Statistics System, 2022

|   | Number and Rate by City |       |        |       |        |       |        |       |  |
|---|-------------------------|-------|--------|-------|--------|-------|--------|-------|--|
| Selected Causes of Death                                      | Lewish                  | ourg  | Madis  | son   |        |       |        | ilton |  |
|   | Number                  | Rate  | Number | Rate  | Number | Rate  | Number | Rate  |  |
| Fetal Deaths  | 1                       | 41.7  | 0      | 0.0   | 0      | 0.0   | 0      | 0.0   |  |
| Total Deaths, All Causes                                      | 61                      | 15.9  | 49     | 17.8  | 223    | 12.8  | 42     | 16.4  |  |
| Deaths Under One Year   | 0                       | 0.0   | 0      | 0.0   | 3      | 9.4   | 0      | 0.0   |  |
| Deaths Under 28 Days  | 0                       | 0.0   | 0      | 0.0   | 2      | 6.3   | 0      | 0.0   |  |
| Tuberculosis  | 0                       | 0.0   | 0      | 0.0   | 0      | 0.0   | 0      | 0.0   |  |
| Septicemia  | 0                       | 0.0   | 4      | 145.0 | 4      | 22.9  | 0      | 0.0   |  |
| Human Immunodeficiency Virus Infection                        | 0                       | 0.0   | 0      | 0.0   | 0      | 0.0   | 0      | 0.0   |  |
| Malignant Neoplasms   | 5                       | 130.5 | 8      | 290.1 | 43     | 246.2 | 7      | 272.6 |  |
| of Digestive Organs   | 1                       | 26.1  | 1      | 36.3  | 8      | 45.8  | 2      | 77.9  |  |
| Colon   | 1                       | 26.1  | 0      | 0.0   | 1      | 5.7   | 1      | 38.9  |  |
| Pancreas  | 0                       | 0.0   | 0      | 0.0   | 2      | 11.5  | 1      | 38.9  |  |
| of Respiratory and Intrathoracic Organs                       | 0                       | 0.0   | 2      | 72.5  | 8      | 45.8  | 2      | 77.9  |  |
| Trachea, Bronchus and Lung                                    | 0                       | 0.0   | 2      | 72.5  | 7      | 40.1  | 2      | 77.9  |  |
| of Breast   | 2                       | 52.2  | 1      | 36.3  | 7      | 40.1  | 0      | 0.0   |  |
| of Genitourinary Organs                                       | 1                       | 26.1  | 2      | 72.5  | 5      | 28.6  | 1      | 38.9  |  |
| Cervix Uteri  | 0                       | 0.0   | 0      | 0.0   | 0      | 0.0   | 0      | 0.0   |  |
| Ovary   | 0                       | 0.0   | 0      | 0.0   | 1      | 5.7   | 0      | 0.0   |  |
| Prostate  | 0                       | 0.0   | 0      | 0.0   | 1      | 5.7   | 0      | 0.0   |  |
| Bladder   | 0                       | 0.0   | 0      | 0.0   | 3      | 17.2  | 0      | 0.0   |  |
| All Other (Malignant Neoplasms)                               | 1                       | 26.1  | 2      | 72.5  | 15     | 85.9  | 2      | 77.9  |  |
| Benign Neoplasms, Carcinoma in Situ and Unspecified Neoplasms | 0                       | 0.0   | 0      | 0.0   | 0      | 0.0   | 2      | 77.9  |  |
| Diabetes Mellitus   | 2                       | 52.2  | 3      | 108.8 | 5      | 28.6  | 2      | 77.9  |  |
| Dementia  | 3                       | 78.3  | 1      | 36.3  | 7      | 40.1  | 1      | 38.9  |  |
| Alzheimer's Disease   | 4                       | 104.4 | 2      | 72.5  | 3      | 17.2  | 1      | 38.9  |  |
| Major Cardiovascular Disease                                  | 23                      | 600.4 | 11     | 398.8 | 56     | 320.6 | 11     | 428.3 |  |
| Diseases of the Heart   | 15                      | 391.5 | 9      | 326.3 | 44     | 251.9 | 9      | 350.5 |  |
| Ischemic Heart Disease  | 8                       | 208.8 | 6      | 217.5 | 26     | 148.9 | 7      | 272.6 |  |
| Essential Hypertension and Hypertensive Renal Disease         | 2                       | 52.2  | 0      | 0.0   | 4      | 22.9  | 0      | 0.0   |  |
| Cerebrovascular Diseases (Stroke)                             | 6                       | 156.6 | 1      | 36.3  | 6      | 34.4  | 2      | 77.9  |  |
| Arteriosclerosis  | 0                       | 0.0   | 0      | 0.0   | 0      | 0.0   | 0      | 0.0   |  |
| Other Diseases of Arteries, Arterioles and Capillaries        | 0                       | 0.0   | 1      | 36.3  | 2      | 11.5  | 0      | 0.0   |  |
| Influenza and Pneumonia                                       | 3                       | 78.3  | 0      | 0.0   | 5      | 28.6  | 0      | 0.0   |  |
| Influenza   | 0                       | 0.0   | 0      | 0.0   | 1      | 5.7   | 0      | 0.0   |  |
| Pneumonia   | 3                       | 78.3  | 0      | 0.0   | 4      | 22.9  | 0      | 0.0   |  |
| Chronic Lower Respiratory Diseases                            | 4                       | 104.4 | 3      | 108.8 | 18     | 103.1 | 4      | 155.8 |  |
| Bronchitis, Emphysema and Asthma                              | 1                       | 26.1  | 0      | 0.0   | 0      | 0.0   | 0      | 0.0   |  |
| Lung Diseases due to External Agents                          | 1                       | 26.1  | 1      | 36.3  | 3      | 17.2  | 1      | 38.9  |  |
| Coal Worker's Pneumoconiosis                                  | 0                       | 0.0   | 0      | 0.0   | 0      | 0.0   | 0      | 0.0   |  |
| Chronic Liver Disease and Cirrhosis                           | 2                       | 52.2  | 0      | 0.0   | 2      | 11.5  | 1      | 38.9  |  |
| Nephritis, Nephrotic Syndrome and Nephrosis                   | 2                       | 52.2  | 2      | 72.5  | 5      | 28.6  | 2      | 77.9  |  |
| Congenital Malformations                                      | 0                       | 0.0   | 0      | 0.0   | 2      | 11.5  | 0      | 0.0   |  |
| III-Defined and Unknown Causes of Death                       | 1                       | 26.1  | 1      | 36.3  | 1      | 5.7   | 0      | 0.0   |  |
| Accidents, All Forms  | 0                       | 0.0   | 3      | 108.8 | 21     | 120.2 | 6      | 233.6 |  |
| Motor Vehicle   | 0                       | 0.0   | 0      | 0.0   | 1      | 5.7   | 2      | 77.9  |  |
| Falls   | 0                       | 0.0   | 0      | 0.0   | 3      | 17.2  | 1      | 38.9  |  |
| Drownings   | 0                       | 0.0   | 0      | 0.0   | 0      | 0.0   | 0      | 0.0   |  |
| Smoke, Fires and Flames                                       | 0                       | 0.0   | 0      | 0.0   | 0      | 0.0   | 0      | 0.0   |  |
| Poisonings  | 0                       | 0.0   | 3      | 108.8 | 14     | 80.2  | 2      | 77.9  |  |
| Other Accidents   | 0                       | 0.0   | 0      | 0.0   | 3      | 17.2  | 1      | 38.9  |  |
| Intentional Self-Harm (Suicide)                               | 1                       | 26.1  | 0      | 0.0   | 5      | 28.6  | 0      | 0.0   |  |
| Assault (Homicide)  | 0                       | 0.0   | 0      | 0.0   | 1      | 5.7   | 0      | 0.0   |  |
| Injury Undetermined Whether Accidental or Purposely Inflicted | 0                       | 0.0   | 0      | 0.0   | 2      | 11.5  | 0      | 0.0   |  |
| All Other Causes (Residual)                                   | 10                      | 261.0 | 10     | 362.6 | 40     | 229.0 | 4      | 155.8 |  |

West Virginia Bureau for Public Health

Health Statistics Center, Vital Statistics System, 2022

|   | Number and Rate by City |       |            |       |             |       |          |          |
|---|-------------------------|-------|------------|-------|-------------|-------|----------|----------|
| Selected Causes of Death                                      | Moore                   | field | Morgantown |       | Moundsville |       | New Mart | insville |
|   | Number                  | Rate  | Number     | Rate  | Number      | Rate  | Number   | Rate     |
| Fetal Deaths  | 0                       | 0.0   | 0          | 0.0   | 1           | 12.3  | 0        | 0.0      |
| Total Deaths, All Causes                                      | 37                      | 15.2  | 163        | 5.3   | 136         | 16.2  | 96       | 18.7     |
| Deaths Under One Year   | 0                       | 0.0   | 4          | 20.2  | 0           | 0.0   | 0        | 0.0      |
| Deaths Under 28 Days  | 0                       | 0.0   | 2          | 10.1  | 0           | 0.0   | 0        | 0.0      |
| Tuberculosis  | 0                       | 0.0   | 0          | 0.0   | 0           | 0.0   | 0        | 0.0      |
| Septicemia  | 0                       | 0.0   | 2          | 6.5   | 3           | 35.7  | 0        | 0.0      |
| Human Immunodeficiency Virus Infection                        | 0                       | 0.0   | 0          | 0.0   | 0           | 0.0   | 0        | 0.0      |
| Malignant Neoplasms   | 7                       | 287.8 | 36         | 116.3 | 25          | 297.6 | 20       | 389.0    |
| of Digestive Organs   | 2                       | 82.2  | 11         | 35.5  | 10          | 119.0 | 4        | 77.8     |
| Colon   | 1                       | 41.1  | 5          | 16.2  | 4           | 47.6  | 0        | 0.0      |
| Pancreas  | 1                       | 41.1  | 3          | 9.7   | 2           | 23.8  | 1        | 19.5     |
| of Respiratory and Intrathoracic Organs                       | 2                       | 82.2  | 10         | 32.3  | 11          | 130.9 | 3        | 58.4     |
| Trachea, Bronchus and Lung                                    | 2                       | 82.2  | 10         | 32.3  | 11          | 130.9 | 3        | 58.4     |
| of Breast   | 0                       | 0.0   | 1          | 3.2   | 1           | 11.9  | 3        | 58.4     |
| of Genitourinary Organs                                       | 1                       | 41.1  | 4          | 12.9  | 1           | 11.9  | 5        | 97.3     |
| Cervix Uteri  | 0                       | 0.0   | 0          | 0.0   | 0           | 0.0   | 0        | 0.0      |
| Ovary   | 0                       | 0.0   | 2          | 6.5   | 1           | 11.9  | 0        | 0.0      |
| Prostate  | 1                       | 41.1  | 0          | 0.0   | 0           | 0.0   | 2        | 38.9     |
| Bladder   | 0                       | 0.0   | 0          | 0.0   | Ö           | 0.0   | 1        | 19.5     |
| All Other (Malignant Neoplasms)                               | 2                       | 82.2  | 10         | 32.3  | 2           | 23.8  | 5        | 97.3     |
| Benign Neoplasms, Carcinoma in Situ and Unspecified Neoplasms | 0                       | 0.0   | 1          | 3.2   | 1           | 11.9  | 0        | 0.0      |
| Diabetes Mellitus   | 0                       | 0.0   | 2          | 6.5   | 4           | 47.6  | 1        | 19.5     |
| Dementia  | 0                       | 0.0   | 12         | 38.8  | 5           | 59.5  | 3        | 58.4     |
| Alzheimer's Disease   | 1                       | 41.1  | 8          | 25.8  | 5           | 59.5  | 4        | 77.8     |
| Major Cardiovascular Disease                                  | 10                      | 411.2 | 46         | 148.6 | 48          | 571.4 | 22       | 427.9    |
| Diseases of the Heart   | 9                       | 370.1 | 32         | 103.4 | 36          | 428.5 | 17       | 330.7    |
| Ischemic Heart Disease  | 4                       | 164.5 | 20         | 64.6  | 25          | 297.6 | 8        | 155.6    |
| Essential Hypertension and Hypertensive Renal Disease         | 0                       | 0.0   | 4          | 12.9  | 2           | 23.8  | 1        | 19.5     |
| Cerebrovascular Diseases (Stroke)                             | 1                       | 41.1  | 7          | 22.6  | 10          | 119.0 | 2        | 38.9     |
| Arteriosclerosis  | 0                       | 0.0   | 1          | 3.2   | 0           | 0.0   | 0        | 0.0      |
| Other Diseases of Arteries, Arterioles and Capillaries        | 0                       | 0.0   | 2          | 6.5   | 0           | 0.0   | 2        | 38.9     |
| Influenza and Pneumonia                                       | 0                       | 0.0   | 2          | 6.5   | 5           | 59.5  | 5        | 97.3     |
| Influenza   | o o                     | 0.0   | 0          | 0.0   | 2           | 23.8  | 2        | 38.9     |
| Pneumonia   | Ö                       | 0.0   | 2          | 6.5   | 3           | 35.7  | 3        | 58.4     |
| Chronic Lower Respiratory Diseases                            | 3                       | 123.4 | 10         | 32.3  | 14          | 166.6 | 9        | 175.1    |
| Bronchitis, Emphysema and Asthma                              | 0                       | 0.0   | 0          | 0.0   | 1           | 11.9  | 2        | 38.9     |
| Lung Diseases due to External Agents                          | 1                       | 41.1  | 3          | 9.7   | 1           | 11.9  | 0        | 0.0      |
| Coal Worker's Pneumoconiosis                                  | 0                       | 0.0   | Ö          | 0.0   | 0           | 0.0   | Ö        | 0.0      |
| Chronic Liver Disease and Cirrhosis                           | Ö                       | 0.0   | 2          | 6.5   | Ö           | 0.0   | 1        | 19.5     |
| Nephritis, Nephrotic Syndrome and Nephrosis                   | 1                       | 41.1  | 3          | 9.7   | 3           | 35.7  | 3        | 58.4     |
| Congenital Malformations                                      | 0                       | 0.0   | 0          | 0.0   | 0           | 0.0   | 0        | 0.0      |
| Ill-Defined and Unknown Causes of Death                       | 3                       | 123.4 | 3          | 9.7   | 4           | 47.6  | 2        | 38.9     |
| Accidents, All Forms  | 4                       | 164.5 | 11         | 35.5  | 7           | 83.3  | 7        | 136.2    |
| Motor Vehicle   | 1                       | 41.1  | 2          | 6.5   | 0           | 0.0   | 4        | 77.8     |
| Falls   | 0                       | 0.0   | 3          | 9.7   | 3           | 35.7  | 0        | 0.0      |
| Drownings   | 0                       | 0.0   | 0          | 0.0   | 0           | 0.0   | 0        | 0.0      |
| Smoke, Fires and Flames                                       | 0                       | 0.0   | 0          | 0.0   | 0           | 0.0   | 0        | 0.0      |
| Poisonings  | 3                       | 123.4 | 6          | 19.4  | 3           | 35.7  | 3        | 58.4     |
| Other Accidents   | 0                       | 0.0   | 0          | 0.0   | 1           | 11.9  | 0        | 0.0      |
| Intentional Self-Harm (Suicide)                               | 0                       | 0.0   | 4          | 12.9  | 3           | 35.7  | 2        | 38.9     |
| Assault (Homicide)  | 1                       | 41.1  | 0          | 0.0   | 0           | 0.0   | 0        | 0.0      |
| Injury Undetermined Whether Accidental or Purposely Inflicted | 0                       | 0.0   | 0          | 0.0   | 0           | 0.0   | 0        | 0.0      |
| All Other Causes (Residual)                                   | 6                       | 246.7 | 18         | 58.1  | 8           | 95.2  | 17       | 330.7    |
| All Other Causes (Nesidual)                                   | 0                       | 270./ | 10         | JO.1  |             | JJ.2  | ı +/     | 330.7    |

All Other Causes (Residual)
West Virginia Bureau for Public Health

Health Statistics Center, Vital Statistics System, 2022

|   | Number and Rate by City |       |        |          |        |       |        |       |  |  |
|---|-------------------------|-------|--------|----------|--------|-------|--------|-------|--|--|
| Selected Causes of Death                                      | Nitr                    | 0     | Oak I  | Oak Hill |        | burg  | Peters | burg  |  |  |
|   | Number                  | Rate  | Number | Rate     | Number | Rate  | Number | Rate  |  |  |
| Fetal Deaths  | 0                       | 0.0   | 1      | 10.4     | 2      | 5.3   | 1      | 40.0  |  |  |
| Total Deaths, All Causes                                      | 86                      | 13.3  | 108    | 13.1     | 461    | 15.5  | 48     | 18.3  |  |  |
| Deaths Under One Year   | 0                       | 0.0   | 2      | 20.8     | 2      | 5.3   | 0      | 0.0   |  |  |
| Deaths Under 28 Days  | 0                       | 0.0   | 1      | 10.4     | 0      | 0.0   | 0      | 0.0   |  |  |
| Tuberculosis  | 0                       | 0.0   | 0      | 0.0      | 0      | 0.0   | 0      | 0.0   |  |  |
| Septicemia  | 0                       | 0.0   | 1      | 12.2     | 3      | 10.1  | 0      | 0.0   |  |  |
| Human Immunodeficiency Virus Infection                        | 0                       | 0.0   | 0      | 0.0      | 0      | 0.0   | 0      | 0.0   |  |  |
| Malignant Neoplasms   | 20                      | 309.5 | 21     | 255.5    | 80     | 269.6 | 11     | 419.7 |  |  |
| of Digestive Organs   | 9                       | 139.3 | 4      | 48.7     | 14     | 47.2  | 2      | 76.3  |  |  |
| Colon   | 2                       | 31.0  | 2      | 24.3     | 8      | 27.0  | 1      | 38.2  |  |  |
| Pancreas  | 5                       | 77.4  | 0      | 0.0      | 4      | 13.5  | 1      | 38.2  |  |  |
| of Respiratory and Intrathoracic Organs                       | 5                       | 77.4  | 9      | 109.5    | 36     | 121.3 | 4      | 152.6 |  |  |
| Trachea, Bronchus and Lung                                    | 5                       | 77.4  | 7      | 85.2     | 33     | 111.2 | 4      | 152.6 |  |  |
| of Breast   | 0                       | 0.0   | 2      | 24.3     | 5      | 16.8  | 0      | 0.0   |  |  |
| of Genitourinary Organs                                       | 2                       | 31.0  | 2      | 24.3     | 6      | 20.2  | 1      | 38.2  |  |  |
| Cervix Uteri  | 0                       | 0.0   | 0      | 0.0      | 0      | 0.0   | 1      | 38.2  |  |  |
| Ovary   | 0                       | 0.0   | 0      | 0.0      | 1      | 3.4   | 0      | 0.0   |  |  |
| Prostate  | 0                       | 0.0   | 0      | 0.0      | 4      | 13.5  | 0      | 0.0   |  |  |
| Bladder   | 1                       | 15.5  | 1      | 12.2     | 0      | 0.0   | 0      | 0.0   |  |  |
| All Other (Malignant Neoplasms)                               | 4                       | 61.9  | 4      | 48.7     | 19     | 64.0  | 4      | 152.6 |  |  |
| Benign Neoplasms, Carcinoma in Situ and Unspecified Neoplasms | 1                       | 15.5  | 0      | 0.0      | 2      | 6.7   | 0      | 0.0   |  |  |
| Diabetes Mellitus   | 2                       | 31.0  | 7      | 85.2     | 17     | 57.3  | 0      | 0.0   |  |  |
| Dementia  | 2                       | 31.0  | 3      | 36.5     | 27     | 91.0  | 1      | 38.2  |  |  |
| Alzheimer's Disease   | 5                       | 77.4  | 3      | 36.5     | 16     | 53.9  | 0      | 0.0   |  |  |
| Major Cardiovascular Disease                                  | 25                      | 386.9 | 24     | 292.0    | 128    | 431.3 | 18     | 686.8 |  |  |
| Diseases of the Heart   | 22                      | 340.5 | 17     | 206.9    | 101    | 340.4 | 9      | 343.4 |  |  |
| Ischemic Heart Disease  | 14                      | 216.7 | 13     | 158.2    | 63     | 212.3 | 4      | 152.6 |  |  |
| Essential Hypertension and Hypertensive Renal Disease         | 1                       | 15.5  | 1      | 12.2     | 1      | 3.4   | 0      | 0.0   |  |  |
| Cerebrovascular Diseases (Stroke)                             | 1                       | 15.5  | 6      | 73.0     | 26     | 87.6  | 3      | 114.5 |  |  |
| Arteriosclerosis  | 0                       | 0.0   | 0      | 0.0      | 0      | 0.0   | 4      | 152.6 |  |  |
| Other Diseases of Arteries, Arterioles and Capillaries        | 1                       | 15.5  | 0      | 0.0      | 0      | 0.0   | 2      | 76.3  |  |  |
| Influenza and Pneumonia                                       | 2                       | 31.0  | 4      | 48.7     | 12     | 40.4  | 1      | 38.2  |  |  |
| Influenza   | 0                       | 0.0   | 1      | 12.2     | 2      | 6.7   | 0      | 0.0   |  |  |
| Pneumonia   | 2                       | 31.0  | 3      | 36.5     | 10     | 33.7  | 1      | 38.2  |  |  |
| Chronic Lower Respiratory Diseases                            | 6                       | 92.9  | 9      | 109.5    | 42     | 141.5 | 3      | 114.5 |  |  |
| Bronchitis, Emphysema and Asthma                              | 1                       | 15.5  | 1      | 12.2     | 1      | 3.4   | 0      | 0.0   |  |  |
| Lung Diseases due to External Agents                          | 0                       | 0.0   | 1      | 12.2     | 0      | 0.0   | 1      | 38.2  |  |  |
| Coal Worker's Pneumoconiosis                                  | 0                       | 0.0   | 1      | 12.2     | 0      | 0.0   | 0      | 0.0   |  |  |
| Chronic Liver Disease and Cirrhosis                           | 2                       | 31.0  | 1      | 12.2     | 8      | 27.0  | 1      | 38.2  |  |  |
| Nephritis, Nephrotic Syndrome and Nephrosis                   | 3                       | 46.4  | 0      | 0.0      | 9      | 30.3  | 1      | 38.2  |  |  |
| Congenital Malformations                                      | 0                       | 0.0   | 1      | 12.2     | 1      | 3.4   | 0      | 0.0   |  |  |
| Ill-Defined and Unknown Causes of Death                       | 1                       | 15.5  | 0      | 0.0      | 3      | 10.1  | 2      | 76.3  |  |  |
| Accidents, All Forms  | 9                       | 139.3 | 11     | 133.9    | 24     | 80.9  | 4      | 152.6 |  |  |
| Motor Vehicle   | 0                       | 0.0   | 0      | 0.0      | 24     | 6.7   | 0      | 0.0   |  |  |
| Falls   | 3                       | 46.4  | 3      | 36.5     | 3      | 10.1  | 0      | 0.0   |  |  |
|   | 0                       | 0.0   | _      | 12.2     | _      | 3.4   | 0      | 0.0   |  |  |
| Drownings   | 0                       | 0.0   | 1 0    | 0.0      | 1<br>2 | 6.7   | 0      | 0.0   |  |  |
| Smoke, Fires and Flames                                       | 4                       | 61.9  | 7      | 85.2     |        | 53.9  | 4      |       |  |  |
| Poisonings<br>Other Accidents                                 | 2                       |       |        |          | 16     | 0.0   | 0      | 152.6 |  |  |
|   |                         | 31.0  | 0      | 0.0      | 0      |       | _      | 0.0   |  |  |
| Intentional Self-Harm (Suicide)                               | 1                       | 15.5  | 1      | 12.2     | 12     | 40.4  | 1      | 38.2  |  |  |
| Assault (Homicide)  | 0                       | 0.0   | 0      | 0.0      | 3      | 10.1  | 0      | 0.0   |  |  |
| Injury Undetermined Whether Accidental or Purposely Inflicted | 0                       | 0.0   | 0      | 0.0      | 0      | 0.0   | 0      | 0.0   |  |  |
| All Other Causes (Residual)                                   | 7                       | 108.3 | 21     | 255.5    | 74     | 249.4 | 4      | 152.6 |  |  |
| ğ .   | Rates for total death   |       |        |          | ,      |       | ,      |       |  |  |

Health Statistics Center, Vital Statistics System, 2022

|   |        |       | Nur    | nber and        | Rate by Cit | У     |        |       |
|---|--------|-------|--------|-----------------|-------------|-------|--------|-------|
| Selected Causes of Death                                      | Phili  | рі    |        | Pleasant Valley |             | ·     |        | ton   |
|   | Number | Rate  | Number | Rate            | Number      | Rate  | Number | Rate  |
| Fetal Deaths  | 0      | 0.0   | 0      | 0.0             | 0           | 0.0   | 0      | 0.0   |
| Total Deaths, All Causes                                      | 21     | 6.3   | 39     | 12.4            | 63          | 15.3  | 99     | 17.2  |
| Deaths Under One Year   | 0      | 0.0   | 0      | 0.0             | 2           | 46.5  | 0      | 0.0   |
| Deaths Under 28 Days  | 0      | 0.0   | 0      | 0.0             | 0           | 0.0   | 0      | 0.0   |
| Tuberculosis  | 0      | 0.0   | 0      | 0.0             | 0           | 0.0   | 0      | 0.0   |
| Septicemia  | 1      | 29.8  | 0      | 0.0             | 2           | 48.5  | 0      | 0.0   |
| Human Immunodeficiency Virus Infection                        | 0      | 0.0   | 0      | 0.0             | 0           | 0.0   | 0      | 0.0   |
| Malignant Neoplasms   | 4      | 119.3 | 8      | 254.4           | 10          | 242.7 | 13     | 226.4 |
| of Digestive Organs   | 1      | 29.8  | 4      | 127.2           | 4           | 97.1  | 3      | 52.3  |
| Colon   | 1      | 29.8  | 2      | 63.6            | 2           | 48.5  | 1      | 17.4  |
| Pancreas  | 0      | 0.0   | 0      | 0.0             | 0           | 0.0   | 1      | 17.4  |
| of Respiratory and Intrathoracic Organs                       | 0      | 0.0   | 0      | 0.0             | 4           | 97.1  | 4      | 69.7  |
| Trachea, Bronchus and Lung                                    | 0      | 0.0   | 0      | 0.0             | 4           | 97.1  | 4      | 69.7  |
| of Breast   | 0      | 0.0   | 0      | 0.0             | 0           | 0.0   | 0      | 0.0   |
| of Genitourinary Organs                                       | 0      | 0.0   | 1      | 31.8            | 0           | 0.0   | 2      | 34.8  |
| Cervix Uteri  | 0      | 0.0   | 0      | 0.0             | 0           | 0.0   | 0      | 0.0   |
| Ovary   | 0      | 0.0   | 0      | 0.0             | 0           | 0.0   | 1      | 17.4  |
| Prostate  | 0      | 0.0   | Ö      | 0.0             | ő           | 0.0   | 1      | 17.4  |
| Bladder   | 0      | 0.0   | 0      | 0.0             | 0           | 0.0   | 0      | 0.0   |
| All Other (Malignant Neoplasms)                               | 3      | 89.5  | 3      | 95.4            | 2           | 48.5  | 4      | 69.7  |
| Benign Neoplasms, Carcinoma in Situ and Unspecified Neoplasms | 0      | 0.0   | 0      | 0.0             | 1           | 24.3  | 1      | 17.4  |
| Diabetes Mellitus   | 1      | 29.8  | 0      | 0.0             | 5           | 121.3 | 3      | 52.3  |
| Dementia  | 1      | 29.8  | 4      | 127.2           | 3           | 72.8  | 4      | 69.7  |
| Alzheimer's Disease   | 0      | 0.0   | 0      | 0.0             | 2           | 48.5  | 2      | 34.8  |
| Major Cardiovascular Disease                                  | 4      | 119.3 | 10     | 318.0           | 17          | 412.5 | 26     | 452.9 |
| Diseases of the Heart   | 4      | 119.3 | 8      | 254.4           | 15          | 364.0 | 20     | 348.4 |
| Ischemic Heart Disease  | 2      | 59.7  | 6      | 190.8           | 11          | 266.9 | 12     | 209.0 |
| Essential Hypertension and Hypertensive Renal Disease         | 0      | 0.0   | 0      | 0.0             | 0           | 0.0   | 1      | 17.4  |
|   | 0      | 0.0   | 2      | 63.6            | 2           | 48.5  | 5      | 87.1  |
| Cerebrovascular Diseases (Stroke)<br>Arteriosclerosis         | 0      | 0.0   | 0      | 0.0             | 0           | 0.0   | 0      | 0.0   |
|   |        |       | _      |                 |             |       | -      |       |
| Other Diseases of Arteries, Arterioles and Capillaries        | 0      | 0.0   | 0      | 0.0             | 0           | 0.0   | 0      | 0.0   |
| Influenza and Pneumonia                                       | 0      | 0.0   | 0      | 0.0             | 3           | 72.8  | 5      | 87.1  |
| Influenza   | 0      | 0.0   | 0      | 0.0             | 0           | 0.0   | 0      | 0.0   |
| Pneumonia   | 0      | 0.0   | 0      | 0.0             | 3           | 72.8  | 5      | 87.1  |
| Chronic Lower Respiratory Diseases                            | 3      | 89.5  | 1      | 31.8            | 2           | 48.5  | 11     | 191.6 |
| Bronchitis, Emphysema and Asthma                              | 0      | 0.0   | 0      | 0.0             | 0           | 0.0   | 0      | 0.0   |
| Lung Diseases due to External Agents                          | 0      | 0.0   | 1      | 31.8            | 0           | 0.0   | 1      | 17.4  |
| Coal Worker's Pneumoconiosis                                  | 0      | 0.0   | 0      | 0.0             | 0           | 0.0   | 0      | 0.0   |
| Chronic Liver Disease and Cirrhosis                           | 0      | 0.0   | 1      | 31.8            | 2           | 48.5  | 1      | 17.4  |
| Nephritis, Nephrotic Syndrome and Nephrosis                   | 0      | 0.0   | 0      | 0.0             | 0           | 0.0   | 3      | 52.3  |
| Congenital Malformations                                      | 0      | 0.0   | 0      | 0.0             | 0           | 0.0   | 0      | 0.0   |
| Ill-Defined and Unknown Causes of Death                       | 0      | 0.0   | 0      | 0.0             | 1           | 24.3  | 4      | 69.7  |
| Accidents, All Forms  | 2      | 59.7  | 4      | 127.2           | 5           | 121.3 | 5      | 87.1  |
| Motor Vehicle   | 1      | 29.8  | 1      | 31.8            | 0           | 0.0   | 1      | 17.4  |
| Falls   | 0      | 0.0   | 3      | 95.4            | 2           | 48.5  | 0      | 0.0   |
| Drownings   | 0      | 0.0   | 0      | 0.0             | 0           | 0.0   | 0      | 0.0   |
| Smoke, Fires and Flames                                       | 0      | 0.0   | 0      | 0.0             | 0           | 0.0   | 0      | 0.0   |
| Poisonings  | 1      | 29.8  | 0      | 0.0             | 2           | 48.5  | 4      | 69.7  |
| Other Accidents   | 0      | 0.0   | 0      | 0.0             | 1           | 24.3  | 0      | 0.0   |
| Intentional Self-Harm (Suicide)                               | 1      | 29.8  | 1      | 31.8            | 2           | 48.5  | 1      | 17.4  |
| Assault (Homicide)  | 0      | 0.0   | 1      | 31.8            | 0           | 0.0   | 1      | 17.4  |
| Injury Undetermined Whether Accidental or Purposely Inflicted | 0      | 0.0   | 0      | 0.0             | 0           | 0.0   | 0      | 0.0   |
| All Other Causes (Residual)                                   | 4      | 119.3 | 8      | 254.4           | 8           | 194.1 | 18     | 313.5 |

West Virginia Bureau for Public Health Health Statistics Center, Vital Statistics System, 2022

|   | Number and Rate by City |         |        |       |         |       |        |       |  |  |
|---|-------------------------|---------|--------|-------|---------|-------|--------|-------|--|--|
| Selected Causes of Death                                      | Rans                    | Ravensv | wood   | ?y    | Saint A | lbans |        |       |  |  |
|   | Number                  | Rate    | Number | Rate  | Number  | Rate  | Number | Rate  |  |  |
| Fetal Deaths  | 1                       | 15.9    | 2      | 43.5  | 0       | 0.0   | 0      | 0.0   |  |  |
| Total Deaths, All Causes                                      | 45                      | 8.7     | 77     | 21.0  | 63      | 19.8  | 178    | 17.7  |  |  |
| Deaths Under One Year   | 1                       | 15.9    | 1      | 21.7  | 0       | 0.0   | 1      | 9.7   |  |  |
| Deaths Under 28 Days  | 1                       | 15.9    | 1      | 21.7  | 0       | 0.0   | 1      | 9.7   |  |  |
| Tuberculosis  | 0                       | 0.0     | 0      | 0.0   | 0       | 0.0   | 0      | 0.0   |  |  |
| Septicemia  | 0                       | 0.0     | 1      | 27.3  | 0       | 0.0   | 3      | 29.8  |  |  |
| Human Immunodeficiency Virus Infection                        | 0                       | 0.0     | 0      | 0.0   | 0       | 0.0   | 0      | 0.0   |  |  |
| Malignant Neoplasms   | 13                      | 250.9   | 10     | 272.6 | 10      | 314.0 | 39     | 387.3 |  |  |
| of Digestive Organs   | 2                       | 38.6    | 2      | 54.5  | 1       | 31.4  | 6      | 59.6  |  |  |
| Colon   | 1                       | 19.3    | 1      | 27.3  | 0       | 0.0   | 1      | 9.9   |  |  |
| Pancreas  | 0                       | 0.0     | 1      | 27.3  | 1       | 31.4  | 1      | 9.9   |  |  |
| of Respiratory and Intrathoracic Organs                       | 4                       | 77.2    | 2      | 54.5  | 4       | 125.6 | 10     | 99.3  |  |  |
| Trachea, Bronchus and Lung                                    | 4                       | 77.2    | 2      | 54.5  | 4       | 125.6 | 10     | 99.3  |  |  |
| of Breast   | 1                       | 19.3    | 0      | 0.0   | 1       | 31.4  | 1      | 9.9   |  |  |
| of Genitourinary Organs                                       | 3                       | 57.9    | 4      | 109.1 | 1       | 31.4  | 6      | 59.6  |  |  |
| Cervix Uteri  | 0                       | 0.0     | 0      | 0.0   | 0       | 0.0   | 0      | 0.0   |  |  |
| Ovary   | 1                       | 19.3    | 1      | 27.3  | 0       | 0.0   | 0      | 0.0   |  |  |
| Prostate  | 2                       | 38.6    | 0      | 0.0   | 1       | 31.4  | 3      | 29.8  |  |  |
| Bladder   | 0                       | 0.0     | 0      | 0.0   | 0       | 0.0   | 2      | 19.9  |  |  |
| All Other (Malignant Neoplasms)                               | 3                       | 57.9    | 2      | 54.5  | 3       | 94.2  | 16     | 158.9 |  |  |
| Benign Neoplasms, Carcinoma in Situ and Unspecified Neoplasms | 1                       | 19.3    | 0      | 0.0   | 0       | 0.0   | 3      | 29.8  |  |  |
| Diabetes Mellitus   | 2                       | 38.6    | 6      | 163.6 | 6       | 188.4 | 6      | 59.6  |  |  |
| Dementia  | 2                       | 38.6    | 3      | 81.8  | 0       | 0.0   | 8      | 79.5  |  |  |
| Alzheimer's Disease   | 0                       | 0.0     | 5      | 136.3 | 4       | 125.6 | 6      | 59.6  |  |  |
| Major Cardiovascular Disease                                  | 12                      | 231.6   | 22     | 599.8 | 16      | 502.4 | 51     | 506.5 |  |  |
| Diseases of the Heart   | 9                       | 173.7   | 17     | 463.5 | 12      | 376.8 | 42     | 417.1 |  |  |
| Ischemic Heart Disease  | 3                       | 57.9    | 6      | 163.6 | 6       | 188.4 | 20     | 198.6 |  |  |
| Essential Hypertension and Hypertensive Renal Disease         | 1                       | 19.3    | 2      | 54.5  | 3       | 94.2  | 1      | 9.9   |  |  |
| Cerebrovascular Diseases (Stroke)                             | 2                       | 38.6    | 1      | 27.3  | 1       | 31.4  | 7      | 69.5  |  |  |
| Arteriosclerosis  | 0                       | 0.0     | 0      | 0.0   | 0       | 0.0   | 0      | 0.0   |  |  |
| Other Diseases of Arteries, Arterioles and Capillaries        | 0                       | 0.0     | 2      | 54.5  | 0       | 0.0   | 1      | 9.9   |  |  |
| Influenza and Pneumonia                                       | 0                       | 0.0     | 6      | 163.6 | 1       | 31.4  | 3      | 29.8  |  |  |
| Influenza   | 0                       | 0.0     | 1      | 27.3  | 0       | 0.0   | 1      | 9.9   |  |  |
| Pneumonia   | 0                       | 0.0     | 5      | 136.3 | 1       | 31.4  | 2      | 19.9  |  |  |
| Chronic Lower Respiratory Diseases                            | 3                       | 57.9    | 4      | 109.1 | 6       | 188.4 | 9      | 89.4  |  |  |
| Bronchitis, Emphysema and Asthma                              | 0                       | 0.0     | 0      | 0.0   | 0       | 0.0   | 0      | 0.0   |  |  |
| Lung Diseases due to External Agents                          | 0                       | 0.0     | 0      | 0.0   | 1       | 31.4  | 0      | 0.0   |  |  |
| Coal Worker's Pneumoconiosis                                  | 0                       | 0.0     | 0      | 0.0   | 0       | 0.0   | 0      | 0.0   |  |  |
| Chronic Liver Disease and Cirrhosis                           | 0                       | 0.0     | 1      | 27.3  | 0       | 0.0   | 1      | 9.9   |  |  |
| Nephritis, Nephrotic Syndrome and Nephrosis                   | 1                       | 19.3    | 3      | 81.8  | 1       | 31.4  | 6      | 59.6  |  |  |
| Congenital Malformations                                      | 0                       | 0.0     | ő      | 0.0   | 0       | 0.0   | 1      | 9.9   |  |  |
| III-Defined and Unknown Causes of Death                       | Ö                       | 0.0     | 3      | 81.8  | 0       | 0.0   | 5      | 49.7  |  |  |
| Accidents, All Forms  | 6                       | 115.8   | 2      | 54.5  | 3       | 94.2  | 13     | 129.1 |  |  |
| Motor Vehicle   | 2                       | 38.6    | 1      | 27.3  | 2       | 62.8  | 2      | 19.9  |  |  |
| Falls   | 0                       | 0.0     | 0      | 0.0   | 1       | 31.4  | 4      | 39.7  |  |  |
| Drownings   | Ö                       | 0.0     | Ö      | 0.0   | 0       | 0.0   | 0      | 0.0   |  |  |
| Smoke, Fires and Flames                                       | Ö                       | 0.0     | Ö      | 0.0   | Ö       | 0.0   | 0      | 0.0   |  |  |
| Poisonings  | 4                       | 77.2    | 1      | 27.3  | Ö       | 0.0   | 6      | 59.6  |  |  |
| Other Accidents   | 0                       | 0.0     | 0      | 0.0   | 0       | 0.0   | 1      | 9.9   |  |  |
| Intentional Self-Harm (Suicide)                               | 0                       | 0.0     | 3      | 81.8  | 1       | 31.4  | 7      | 69.5  |  |  |
| Assault (Homicide)  | 0                       | 0.0     | 1      | 27.3  | 1       | 31.4  | 0      | 0.0   |  |  |
| Injury Undetermined Whether Accidental or Purposely Inflicted | 0                       | 0.0     | 0      | 0.0   | 0       | 0.0   | 0      | 0.0   |  |  |
| All Other Causes (Residual)                                   | 5                       | 96.5    | 7      | 190.8 | 13      | 408.2 | 17     | 168.8 |  |  |

All Other Causes (Residual)
West Virginia Bureau for Public Health

Health Statistics Center, Vital Statistics System, 2022

\*Rates for total deaths are per 1,000 population. Rates for fetal deaths, deaths under 1 year and deaths under 28 days are per 1,000 live births. All other rates are per 100,000 population unless otherwise noted.

|   | Number and Rate by City |         |        |       |        |       |        |       |  |  |
|---|-------------------------|---------|--------|-------|--------|-------|--------|-------|--|--|
| Selected Causes of Death                                      | South Cha               | rleston | Summe  |       | Vienna |       | Weirt  | ton   |  |  |
|   | Number                  | Rate    | Number | Rate  | Number | Rate  | Number | Rate  |  |  |
| Fetal Deaths  | 2                       | 14.8    | 0      | 0.0   | 0      | 0.0   | 1      | 6.2   |  |  |
| Total Deaths, All Causes                                      | 169                     | 13.8    | 44     | 13.2  | 129    | 12.6  | 289    | 15.7  |  |  |
| Deaths Under One Year   | 0                       | 0.0     | 0      | 0.0   | 1      | 8.9   | 2      | 12.3  |  |  |
| Deaths Under 28 Days  | 0                       | 0.0     | 0      | 0.0   | 1      | 8.9   | 0      | 0.0   |  |  |
| Tuberculosis  | 0                       | 0.0     | 0      | 0.0   | 0      | 0.0   | 0      | 0.0   |  |  |
| Septicemia  | 3                       | 24.5    | 2      | 60.2  | 7      | 68.4  | 7      | 37.9  |  |  |
| Human Immunodeficiency Virus Infection                        | 0                       | 0.0     | 0      | 0.0   | 0      | 0.0   | 0      | 0.0   |  |  |
| Malignant Neoplasms   | 30                      | 245.1   | 8      | 240.8 | 26     | 254.2 | 48     | 260.2 |  |  |
| of Digestive Organs   | 8                       | 65.4    | 0      | 0.0   | 7      | 68.4  | 13     | 70.5  |  |  |
| Colon   | 1                       | 8.2     | 0      | 0.0   | 2      | 19.6  | 1      | 5.4   |  |  |
| Pancreas  | 3                       | 24.5    | 0      | 0.0   | 4      | 39.1  | 5      | 27.1  |  |  |
| of Respiratory and Intrathoracic Organs                       | 12                      | 98.0    | 3      | 90.3  | 3      | 29.3  | 9      | 48.8  |  |  |
| Trachea, Bronchus and Lung                                    | 12                      | 98.0    | 3      | 90.3  | 2      | 19.6  | 9      | 48.8  |  |  |
| of Breast   | 1                       | 8.2     | 1      | 30.1  | 3      | 29.3  | 2      | 10.8  |  |  |
| of Genitourinary Organs                                       | 5                       | 40.8    | 2      | 60.2  | 5      | 48.9  | 11     | 59.6  |  |  |
| Cervix Uteri  | 0                       | 0.0     | 0      | 0.0   | 0      | 0.0   | 1      | 5.4   |  |  |
| Ovary   | 0                       | 0.0     | 1      | 30.1  | 0      | 0.0   | 3      | 16.3  |  |  |
| Prostate  | 3                       | 24.5    | 1      | 30.1  | 3      | 29.3  | 5      | 27.1  |  |  |
| Bladder   | 0                       | 0.0     | 0      | 0.0   | 1      | 9.8   | 1      | 5.4   |  |  |
| All Other (Malignant Neoplasms)                               | 4                       | 32.7    | 2      | 60.2  | 8      | 78.2  | 13     | 70.5  |  |  |
| Benign Neoplasms, Carcinoma in Situ and Unspecified Neoplasms | 0                       | 0.0     | 0      | 0.0   | 4      | 39.1  | 0      | 0.0   |  |  |
| Diabetes Mellitus   | 5                       | 40.8    | 1      | 30.1  | 5      | 48.9  | 14     | 75.9  |  |  |
| Dementia  | 7                       | 57.2    | 5      | 150.5 | 4      | 39.1  | 14     | 75.9  |  |  |
| Alzheimer's Disease   | 8                       | 65.4    | 2      | 60.2  | 3      | 29.3  | 1      | 5.4   |  |  |
| Major Cardiovascular Disease                                  | 33                      | 269.6   | 10     | 301.0 | 37     | 361.7 | 98     | 531.2 |  |  |
| Diseases of the Heart   | 26                      | 212.4   | 7      | 210.7 | 31     | 303.0 | 82     | 444.5 |  |  |
| Ischemic Heart Disease  | 13                      | 106.2   | 3      | 90.3  | 22     | 215.1 | 54     | 292.7 |  |  |
| Essential Hypertension and Hypertensive Renal Disease         | 0                       | 0.0     | 1      | 30.1  | 1      | 9.8   | 1      | 5.4   |  |  |
| Cerebrovascular Diseases (Stroke)                             | 4                       | 32.7    | 2      | 60.2  | 5      | 48.9  | 12     | 65.0  |  |  |
| Arteriosclerosis  | 0                       | 0.0     | 0      | 0.0   | 0      | 0.0   | 1      | 5.4   |  |  |
| Other Diseases of Arteries, Arterioles and Capillaries        | 3                       | 24.5    | 0      | 0.0   | 0      | 0.0   | 2      | 10.8  |  |  |
| Influenza and Pneumonia                                       | 5                       | 40.8    | 1      | 30.1  | 3      | 29.3  | 14     | 75.9  |  |  |
| Influenza   | 2                       | 16.3    | 0      | 0.0   | 1      | 9.8   | 0      | 0.0   |  |  |
| Pneumonia   | 3                       | 24.5    | 1      | 30.1  | 2      | 19.6  | 14     | 75.9  |  |  |
| Chronic Lower Respiratory Diseases                            | 18                      | 147.1   | 2      | 60.2  | 5      | 48.9  | 16     | 86.7  |  |  |
| Bronchitis, Emphysema and Asthma                              | 0                       | 0.0     | 0      | 0.0   | 0      | 0.0   | 1      | 5.4   |  |  |
| Lung Diseases due to External Agents                          | 3                       | 24.5    | 0      | 0.0   | 1      | 9.8   | 4      | 21.7  |  |  |
| Coal Worker's Pneumoconiosis                                  | 0                       | 0.0     | 0      | 0.0   | 0      | 0.0   | 0      | 0.0   |  |  |
| Chronic Liver Disease and Cirrhosis                           | 4                       | 32.7    | 1      | 30.1  | 2      | 19.6  | 5      | 27.1  |  |  |
| Nephritis, Nephrotic Syndrome and Nephrosis                   | 3                       | 24.5    | 1      | 30.1  | 3      | 29.3  | 4      | 21.7  |  |  |
| Congenital Malformations                                      | 0                       | 0.0     | 0      | 0.0   | 0      | 0.0   | 1      | 5.4   |  |  |
| Ill-Defined and Unknown Causes of Death                       | 1                       | 8.2     | 0      | 0.0   | 1      | 9.8   | 12     | 65.0  |  |  |
| Accidents, All Forms  | 14                      | 114.4   | 2      | 60.2  | 4      | 39.1  | 14     | 75.9  |  |  |
| Motor Vehicle   | 3                       | 24.5    | 0      | 0.0   | 0      | 0.0   | 1      | 5.4   |  |  |
| Falls   | 4                       | 32.7    | 2      | 60.2  | 2      | 19.6  | 6      | 32.5  |  |  |
| Drownings   | 0                       | 0.0     | 0      | 0.0   | 0      | 0.0   | 0      | 0.0   |  |  |
| Smoke, Fires and Flames                                       | 0                       | 0.0     | 0      | 0.0   | 0      | 0.0   | 3      | 16.3  |  |  |
| Poisonings  | 7                       | 57.2    | 0      | 0.0   | 2      | 19.6  | 4      | 21.7  |  |  |
| Other Accidents   | 0                       | 0.0     | 0      | 0.0   | 0      | 0.0   | 0      | 0.0   |  |  |
| Intentional Self-Harm (Suicide)                               | 4                       | 32.7    | 0      | 0.0   | 3      | 29.3  | 1      | 5.4   |  |  |
| Assault (Homicide)  | 1                       | 8.2     | 0      | 0.0   | 0      | 0.0   | 0      | 0.0   |  |  |
| Injury Undetermined Whether Accidental or Purposely Inflicted | 0                       | 0.0     | 0      | 0.0   | 0      | 0.0   | 0      | 0.0   |  |  |
| All Other Causes (Residual)                                   | 30                      | 245.1   | 9      | 270.9 | 21     | 205.3 | 36     | 195.1 |  |  |

West Virginia Bureau for Public Health

Health Statistics Center, Vital Statistics System, 2022

\*Rates for total deaths are per 1,000 population. Rates for fetal deaths, deaths under 1 year and deaths under 28 days are per 1,000 live births. All other rates are per 100,000 population unless otherwise noted.

|   | Number and Rate by City |       |        |       |          |       |  |  |  |
|---|-------------------------|-------|--------|-------|----------|-------|--|--|--|
| Selected Causes of Death                                      | Wellsl                  |       | West   |       | Westover |       |  |  |  |
|   | Number                  | Rate  | Number | Rate  | Number   | Rate  |  |  |  |
| Fetal Deaths  | 0                       | 0.0   | 1      | 22.2  | 0        | 0.0   |  |  |  |
| Total Deaths, All Causes                                      | 40                      | 15.6  | 68     | 17.4  | 49       | 11.6  |  |  |  |
| Deaths Under One Year   | 0                       | 0.0   | 1      | 22.2  | 0        | 0.0   |  |  |  |
| Deaths Under 28 Days  | 0                       | 0.0   | 1      | 22.2  | 0        | 0.0   |  |  |  |
| Tuberculosis  | 0                       | 0.0   | 0      | 0.0   | 0        | 0.0   |  |  |  |
| Septicemia  | 1                       | 39.1  | 1      | 25.6  | 0        | 0.0   |  |  |  |
| Human Immunodeficiency Virus Infection                        | 0                       | 0.0   | 0      | 0.0   | 0        | 0.0   |  |  |  |
| Malignant Neoplasms   | 9                       | 351.7 | 14     | 358.1 | 11       | 260.8 |  |  |  |
| of Digestive Organs   | 0                       | 0.0   | 1      | 25.6  | 1        | 23.7  |  |  |  |
| Colon   | 0                       | 0.0   | 1      | 25.6  | 0        | 0.0   |  |  |  |
| Pancreas  | Ö                       | 0.0   | ō      | 0.0   | Ö        | 0.0   |  |  |  |
| of Respiratory and Intrathoracic Organs                       | 4                       | 156.3 | 2      | 51.2  | 5        | 118.6 |  |  |  |
| Trachea, Bronchus and Lung                                    | 4                       | 156.3 | 2      | 51.2  | 4        | 94.9  |  |  |  |
| of Breast   | 2                       | 78.2  | 1      | 25.6  | 0        | 0.0   |  |  |  |
| of Genitourinary Organs                                       | 2                       | 78.2  | 1      | 25.6  | 2        | 47.4  |  |  |  |
| Cervix Uteri  | 0                       | 0.0   | 0      | 0.0   | 0        | 0.0   |  |  |  |
| Ovary   | 1                       | 39.1  | 0      | 0.0   | 0        | 0.0   |  |  |  |
| Prostate  | 0                       | 0.0   | 0      | 0.0   | 2        | 47.4  |  |  |  |
|   | 0                       |       |        |       | 0        | 0.0   |  |  |  |
| Bladder   |                         | 0.0   | 0      | 0.0   |          |       |  |  |  |
| All Other (Malignant Neoplasms)                               | 1                       | 39.1  | 9      | 230.2 | 3        | 71.1  |  |  |  |
| Benign Neoplasms, Carcinoma in Situ and Unspecified Neoplasms | 0                       | 0.0   | 0      | 0.0   | 0        | 0.0   |  |  |  |
| Diabetes Mellitus   | 1                       | 39.1  | 2      | 51.2  | 2        | 47.4  |  |  |  |
| Dementia  | 1                       | 39.1  | 0      | 0.0   | 1        | 23.7  |  |  |  |
| Alzheimer's Disease   | 1                       | 39.1  | 2      | 51.2  | 2        | 47.4  |  |  |  |
| Major Cardiovascular Disease                                  | 12                      | 468.9 | 23     | 588.2 | 17       | 403.1 |  |  |  |
| Diseases of the Heart   | 11                      | 429.9 | 18     | 460.4 | 13       | 308.3 |  |  |  |
| Ischemic Heart Disease  | 7                       | 273.5 | 13     | 332.5 | 8        | 189.7 |  |  |  |
| Essential Hypertension and Hypertensive Renal Disease         | 0                       | 0.0   | 2      | 51.2  | 1        | 23.7  |  |  |  |
| Cerebrovascular Diseases (Stroke)                             | 1                       | 39.1  | 2      | 51.2  | 3        | 71.1  |  |  |  |
| Arteriosclerosis  | 0                       | 0.0   | 0      | 0.0   | 0        | 0.0   |  |  |  |
| Other Diseases of Arteries, Arterioles and Capillaries        | 0                       | 0.0   | 1      | 25.6  | 0        | 0.0   |  |  |  |
| Influenza and Pneumonia                                       | 1                       | 39.1  | 3      | 76.7  | 0        | 0.0   |  |  |  |
| Influenza   | 0                       | 0.0   | 0      | 0.0   | 0        | 0.0   |  |  |  |
| Pneumonia   | 1                       | 39.1  | 3      | 76.7  | 0        | 0.0   |  |  |  |
| Chronic Lower Respiratory Diseases                            | 2                       | 78.2  | 5      | 127.9 | 2        | 47.4  |  |  |  |
| Bronchitis, Emphysema and Asthma                              | 0                       | 0.0   | 0      | 0.0   | 0        | 0.0   |  |  |  |
| Lung Diseases due to External Agents                          | 0                       | 0.0   | 0      | 0.0   | 1        | 23.7  |  |  |  |
| Coal Worker's Pneumoconiosis                                  | 0                       | 0.0   | 0      | 0.0   | 0        | 0.0   |  |  |  |
| Chronic Liver Disease and Cirrhosis                           | 0                       | 0.0   | 0      | 0.0   | 1        | 23.7  |  |  |  |
| Nephritis, Nephrotic Syndrome and Nephrosis                   | 0                       | 0.0   | 0      | 0.0   | 2        | 47.4  |  |  |  |
| Congenital Malformations                                      | 0                       | 0.0   | 0      | 0.0   | 0        | 0.0   |  |  |  |
| Ill-Defined and Unknown Causes of Death                       | 1                       | 39.1  | 0      | 0.0   | 1        | 23.7  |  |  |  |
| Accidents, All Forms  | 2                       | 78.2  | 4      | 102.3 | 2        | 47.4  |  |  |  |
| Motor Vehicle   | 0                       | 0.0   | 0      | 0.0   | 0        | 0.0   |  |  |  |
| Falls   | 1                       | 39.1  | 1      | 25.6  | 1        | 23.7  |  |  |  |
| Drownings   | 0                       | 0.0   | 0      | 0.0   | 0        | 0.0   |  |  |  |
| Smoke, Fires and Flames                                       | 0                       | 0.0   | 0      | 0.0   | 0        | 0.0   |  |  |  |
| Poisonings  | 1                       | 39.1  | 2      | 51.2  | 1        | 23.7  |  |  |  |
| Other Accidents   | 0                       | 0.0   | 1      | 25.6  | 0        | 0.0   |  |  |  |
| Intentional Self-Harm (Suicide)                               | ő                       | 0.0   | 1      | 25.6  | 2        | 47.4  |  |  |  |
| Assault (Homicide)  | ő                       | 0.0   | 0      | 0.0   | 0        | 0.0   |  |  |  |
| Injury Undetermined Whether Accidental or Purposely Inflicted | 0                       | 0.0   | 0      | 0.0   | 0        | 0.0   |  |  |  |
| many ondetermined whether Accidental of Fulposery innicted    | 9                       | 351.7 | 13     | 332.5 | 5        | 118.6 |  |  |  |

West Virginia Bureau for Public Health Health Statistics Center, Vital Statistics System, 2022

<sup>\*</sup>Rates for total deaths are per 1,000 population. Rates for fetal deaths, deaths under 1 year and deaths under 28 days are per 1,000 live births. All other rates are per 100,000 population unless otherwise noted.

|   | Number and Rate by City |             |         |             |          |       |  |  |  |
|---|-------------------------|-------------|---------|-------------|----------|-------|--|--|--|
| Selected Causes of Death                                      | Whee                    | ling        | Willian | nson        | Williams | stown |  |  |  |
|   | Number                  | Rate        | Number  | Rate        | Number   | Rate  |  |  |  |
| Fetal Deaths  | 0                       | 0.0         | 0       | 0.0         | 0        | 0.0   |  |  |  |
| Total Deaths, All Causes                                      | 397                     | 14.8        | 49      | 17.9        | 21       | 7.3   |  |  |  |
| Deaths Under One Year   | 2                       | 8.3         | 0       | 0.0         | 0        | 0.0   |  |  |  |
| Deaths Under 28 Days  | 2                       | 8.3         | 0       | 0.0         | 0        | 0.0   |  |  |  |
| Tuberculosis  | 0                       | 0.0         | 0       | 0.0         | 0        | 0.0   |  |  |  |
| Septicemia  | 7                       | 26.1        | 0       | 0.0         | 0        | 0.0   |  |  |  |
| Human Immunodeficiency Virus Infection                        | 0                       | 0.0         | 0       | 0.0         | 0        | 0.0   |  |  |  |
| Malignant Neoplasms   | 79                      | 295.1       | 7       | 255.1       | 8        | 277.6 |  |  |  |
| of Digestive Organs   | 26                      | 97.1        | 0       | 0.0         | 2        | 69.4  |  |  |  |
| Colon   | 8                       | 29.9        | 0       | 0.0         | 1        | 34.7  |  |  |  |
| Pancreas  | 9                       | 33.6        | 0       | 0.0         | 0        | 0.0   |  |  |  |
| of Respiratory and Intrathoracic Organs                       | 31                      | 115.8       | 4       | 145.8       | 1        | 34.7  |  |  |  |
| Trachea, Bronchus and Lung                                    | 31                      | 115.8       | 4       | 145.8       | 1        | 34.7  |  |  |  |
| of Breast   | 4                       | 14.9        | 0       | 0.0         | 1        | 34.7  |  |  |  |
| of Genitourinary Organs                                       | 3                       | 11.2        | 1       | 36.4        | 1        | 34.7  |  |  |  |
| Cervix Uteri  | 0                       | 0.0         | 0       | 0.0         | 0        | 0.0   |  |  |  |
| Ovary   | 0                       | 0.0         | 0       | 0.0         | 1        | 34.7  |  |  |  |
| Prostate  | 1                       | 3.7         | 0       | 0.0         | 0        | 0.0   |  |  |  |
| Bladder   | 2                       | 7.5         | 0       | 0.0         | 0        | 0.0   |  |  |  |
| All Other (Malignant Neoplasms)                               | 15                      | 56.0        | 2       | 72.9        | 3        | 104.1 |  |  |  |
| Benign Neoplasms, Carcinoma in Situ and Unspecified Neoplasms | 3                       | 11.2        | 2       | 72.9        | Ö        | 0.0   |  |  |  |
| Diabetes Mellitus   | 20                      | 74.7        | 3       | 109.3       | 1        | 34.7  |  |  |  |
| Dementia  | 27                      | 100.9       | 1       | 36.4        | 1        | 34.7  |  |  |  |
| Alzheimer's Disease   | 6                       | 22.4        | 3       | 109.3       | 0        | 0.0   |  |  |  |
| Major Cardiovascular Disease                                  | 109                     | 407.2       | 16      | 583.1       | 5        | 173.5 |  |  |  |
| Diseases of the Heart   | 81                      | 302.6       | 14      | 510.2       | 5        | 173.5 |  |  |  |
| Ischemic Heart Disease  | 52                      | 194.2       | 8       | 291.5       | 2        | 69.4  |  |  |  |
| Essential Hypertension and Hypertensive Renal Disease         | 5                       | 18.7        | 1       | 36.4        | 0        | 0.0   |  |  |  |
| Cerebrovascular Diseases (Stroke)                             | 21                      | 78.4        | 1       | 36.4        | 0        | 0.0   |  |  |  |
| Arteriosclerosis  | 0                       | 0.0         | 0       | 0.0         | 0        | 0.0   |  |  |  |
| Other Diseases of Arteries, Arterioles and Capillaries        | 2                       | 7.5         | 0       | 0.0         | 0        | 0.0   |  |  |  |
| Influenza and Pneumonia                                       | 25                      | 93.4        | 1       | 36.4        | 2        | 69.4  |  |  |  |
| Influenza   | 8                       | 29.9        | 0       | 0.0         | 0        | 0.0   |  |  |  |
| Pneumonia   | 17                      | 63.5        | 1       | 36.4        | 2        | 69.4  |  |  |  |
| Chronic Lower Respiratory Diseases                            | 20                      | 74.7        | 3       | 109.3       | 3        | 104.1 |  |  |  |
| Bronchitis, Emphysema and Asthma                              | 1                       | 3.7         | 0       | 0.0         | 0        | 0.0   |  |  |  |
| Lung Diseases due to External Agents                          | 5                       | 18.7        | 0       | 0.0         | 0        | 0.0   |  |  |  |
| Coal Worker's Pneumoconiosis                                  | 0                       | 0.0         | 0       | 0.0         | 0        | 0.0   |  |  |  |
| Chronic Liver Disease and Cirrhosis                           | 3                       | 11.2        | 0       | 0.0         | 0        | 0.0   |  |  |  |
| Nephritis, Nephrotic Syndrome and Nephrosis                   | 10                      | 37.4        | 1       | 36.4        | 1        | 34.7  |  |  |  |
| Congenital Malformations                                      | 2                       | 7.5         | 0       | 0.0         | 0        | 0.0   |  |  |  |
| Ill-Defined and Unknown Causes of Death                       | 5                       | 18.7        | 0       | 0.0         | 0        | 0.0   |  |  |  |
| Accidents, All Forms  | 21                      | 78.4        | 4       | 145.8       | 0        | 0.0   |  |  |  |
|   |                         |             | 1       |             | _        |       |  |  |  |
| Motor Vehicle<br>Falls  | 6                       | 3.7<br>22.4 | 1<br>0  | 36.4<br>0.0 | 0        | 0.0   |  |  |  |
| Falls<br>Drownings  | 0                       | 0.0         | 0       | 0.0         | 0        | 0.0   |  |  |  |
| Drownings<br>Smoke, Fires and Flames                          | 1                       | 3.7         | 0       | 0.0         | 0        | 0.0   |  |  |  |
| ·   | 11                      | 41.1        | 1       | 36.4        | 0        | 0.0   |  |  |  |
| Poisonings<br>Other Accidents                                 | 2                       | 7.5         |         | 72.9        | _        |       |  |  |  |
| Other Accidents<br>Intentional Self-Harm (Suicide)            | 3                       |             | 2       |             | 0        | 0.0   |  |  |  |
| ,   |                         | 11.2        | 1       | 36.4        | 0        | 0.0   |  |  |  |
| Assault (Homicide)  | 1                       | 3.7         | 0       | 0.0         | 0        | 0.0   |  |  |  |
| Injury Undetermined Whether Accidental or Purposely Inflicted | 0                       | 0.0         | 0       | 0.0         | 0        | 0.0   |  |  |  |
| All Other Causes (Residual)                                   | 51                      | 190.5       | 7       | 255.1       | 0        | 0.0   |  |  |  |

West Virginia Bureau for Public Health Health Statistics Center, Vital Statistics System, 2022

<sup>\*</sup>Rates for total deaths are per 1,000 population. Rates for fetal deaths, deaths under 1 year and deaths under 28 days are per 1,000 live births. All other rates are per 100,000 population unless otherwise noted.



## West Virginia Vital Statistics Appendix A: ICD-10 Codes

### APPENDIX A GROUPINGS OF ICD-10 CODES

| ICD-10 CODE        | SELECTED CAUSE  |
|--------------------|---|
| A15-A19            | Tuberculosis  |
| A40-A41            | Septicemia  |
| B20-B24            | Human Immunodeficiency Virus Infection  |
| C00-C97            | Malignant Neoplasms   |
| C15-C26            | ====of Digestive Organs   |
| C18                | ======of Colon  |
| C25                | ======of Pancreas   |
| C30-C39            | ====of Respiratory and Intrathoracic Organs   |
| C33-C34            | =====Trachea, Bronchus and Lung   |
| C50                | ==of Breast   |
| C51-C68            | ==of Genitourinary Organs   |
| C53                | =====Cervix Uteri   |
| C56                | =====Ovary  |
| C61                | ======Prostate  |
| C67                | ======Bladder   |
|                    | ====All Other (Malignant Neoplasms)   |
| D00-D48            | Benign Neoplasms, Carcinoma in Situ and Neoplasms of Unspecified Nature                     |
| E10-E14            | Diabetes Mellitus   |
| F01, F03           | Dementia  |
| G30                | Alzheimer's Disease   |
| 100-178            | Major Cardiovascular Diseases   |
| 100-109, 111, 113, | •   |
| 120-151            | ====Diseases of the Heart   |
| 120-125            | ======Ischemic Heart Disease  |
| 110, 112           | ====Essential Hypertension and Hypertensive Renal Disease                                   |
| 160-169            | ====Cerebrovascular Disease   |
| 170                | ====Arteriosclerosis  |
| 171-178            | ====Other Diseases of the Arteries, Arterioles and Capillaries                              |
| J09-J18            | Influenza and Pneumonia   |
| J09-J11            | ====Influenza   |
| J12-J18            | ====Pneumonia   |
| J40-J47            | Chronic Lower Respiratory Diseases  |
| J40-J43, J45-J46   | ====Bronchitis, Emphysema and Asthma  |
| J60-J70            | Lung Diseases Due to External Agents  |
| J60                | ====Coal Worker's Pneumoconiosis  |
| K70, K73-K74       | Chronic Liver Disease and Cirrhosis   |
| N00-N07, N17-N19,  |   |
| N25-N27            | Nephritis, Nephrotic Syndrome and Nephrosis   |
| Q00-Q99            | Congenital Malformations, Deformations and Chromosomal Abnormalities                        |
| R95-R99            | Ill-Defined and Unknown Causes of Death   |
| V01-X59,           |   |
| Y85-Y86            | Accidents   |
|                    | 2-V14,V19.0-V19.2, V19.4-V19.6,V20-V79,   |
|                    | L,V82.0-V82.1,V83-V86,V87.0-V87.8, V88.0-V88.8,   |
| V89.0,V89.2        | ====Motor Vehicle   |
| W00-W19            | ====Falls   |
| X00-X09            | ====Smoke, Fire and Flames  |
| W65-W74            | ====Drownings   |
| X40-X49            | ====Poisonings  |
| V60 V04 V07 0      | ====All Other (Accidents)   |
| X60-X84, Y87.0     | Intentional Self-Harm (Suicide)   |
| X85-Y09, Y87.1     | Assault (Homicide)  |
| Y10-Y34, Y87.2     | Injury Undetermined Whether Accidentally or Purposely Inflicted All Other Causes (Residual) |
|                    | All Other Causes (Nesidual)   |



West Virginia Vital Statistics

Appendix B:

Methodology,

Rates/Ratios

and Definitions

## APPENDIX B METHODOLOGY

Data used to prepare this report are taken from birth and death certificates, fetal death reports, marriage applications, divorce reports, Induced Termination of Pregnancy (ITOP), and paternity affidavits occurring in calendar year 2018 and filed in the state office of vital statistics prior to February 18, 2019. Vital events occurring to West Virginia residents in other states and tabulated by June 1, 2019, are also included in totals by residence.

#### <u>Place of Residence vs. Place of Occurrence</u>

Statistics on vital events can be reported in two ways: by place of residence or by place of occurrence. For example, 165 births occurred within the geographic confines of Lewis County of which only so many were to mothers who reside in Lewis County; the remainder resides in other counties or states. Resident births for the county for 2018 totaled 176 which include 68 births that occurred in Lewis County and 108 births to Lewis County residents that occurred elsewhere. With the exception of Tables 11, 12, 13, 14, 16, 57 and Exhibit 9, natality data presented in this report are based on place of residence and resident populations are used to calculate rates.

With the exception of Table 19 and the second page of Table 66, mortality data are similarly reported by place of residence.

#### Statistical Variation

All statistics contain variations that are the result of chance, error, or omission. This characteristic is of particular importance in classifications of events with small numbers, in which small variations are proportionately large in relation to base figures. For example, small changes in the number of deaths or births in small population areas or in the number of deaths from uncommon causes could result in large changes in the respective rates. For this reason, rates for counties with small populations or other small bases should be used with caution.

Table 34 presents the number of infant deaths by race of mother while the table on page 77 in the summary has the number of infant deaths by race of infant.

#### **Geographic Classification**

The state has been used as the basic unit of tabulation throughout this report however, statistics have been provided at the county and city level as appropriate.

### APPENDIX B (Cont'd)

#### Cause of Death Classification

The cause of death is coded from information contained in the medical certification section of the death certificate. This portion of the certificate is completed by the attending physician. In the case of unattended death, the medical examiner is responsible for investigation and certification.

Effective in 1999, the National Center for Health Statistics and the World Health Organization adopted the *Tenth Revision of the International Classification of Diseases Adapted for Use in the United States, 1999 (ICD-10)*. The deaths with codes A00 through T98 and Z00-Z99 were coded using the "nature of injury" causes, while those with codes V01 through Y98 were coded using the "external cause" of death. The external codes are used to indicate a death due to an external rather than an internal cause.

In several tables, individual causes of death have been grouped into important selected causes of death. See Appendix A, Page 174, "Groupings of ICD-10 Codes," for a listing of the selected causes of death.

#### Population

The rates given in this publication were calculated using the 2018 population estimated figures from the U.S. Department of Commerce, Bureau of the Census. This can be found at <a href="http://www.census.gov/popest/data/index.html">http://www.census.gov/popest/data/index.html</a>. Detailed population figures are stored under American FactFinder.

#### **Forms**

The following is a list of the certificates and forms used in obtaining the data used in this publication.

Certificate of Live Birth
Physician's/Medical Examiner's Certificate of Death
Report of Fetal Death
Application for Marriage License
Monthly Report of Divorces and Annulments of Marriages Granted
Induced Termination of Pregnancy (ITOP)
Declaration of Paternity Affidavit

Suggestions and comments on alternate methods of data presentation are welcome. Forward any suggestions to the following address:

Health Statistics Center 350 Capitol Street, Room 165 Charleston, WV 25301-3701 Telephone: (304) 558-9100 Fax: (304) 558-1787

Email: <u>dhhrvitaldata@wv.gov</u>

## APPENDIX B (Cont'd) RATES AND RATIOS

The impact of variation must be considered in evaluating categories with small frequencies. For example, a small change in the number of infant deaths in a county can disproportionately affect the infant mortality rate for that county. Therefore, rates for cities and counties require special consideration. State rates with larger frequencies provide more accurate data overall.

Rates used in this report are calculated with the estimated 2018 population figures from the U.S. Department of Commerce, Bureau of the Census.

| Birth Rate (Crude) =     | Number of live births Population                                     | X | 1,000   |
|--------------------------|--|---|---------|
| Fertility Rate =         | Number of live births to women aged 15-44 Number of women aged 15-44 | X | 1,000   |
| Teenage Fertility Rate = | Number of live births to women aged 15-19 Number of women aged 15-19 | X | 1,000   |
| Death Rate (Crude) =     | Number of deaths Population  | X | 1,000   |
| Cause of Death Rate =    | Number of deaths from a stated cause Population                      | X | 100,000 |
| Infant Death Rate =      | Number of infant deaths Number of live births                        | X | 1,000   |
| Neonatal Death Rate =    | Number of neonatal deaths Number of live births                      | X | 1,000   |
| Fetal Death Ratio =      | Number of fetal deaths Number of live births                         | X | 1,000   |
| Maternal Death Rate =    | Number of maternal deaths Number of live births                      | X | 100,000 |

## APPENDIX B (Cont'd) DEFINITIONS

<u>Birthweight</u> - The weight of the fetus or infant at the time of delivery.

<u>Cause of Death</u> - The underlying cause of death/condition giving rise to the chain of events leading to death.

<u>Fetal Death (Stillbirth)</u> - Death prior to the complete expulsion or extraction from its mother of a product of conception weighing at least 350 grams or more or having passed through at least the 20th week of gestation if the weight is unknown.

<u>Induced Termination of Pregnancy (ITOP)</u> - The purposeful interruption of an intrauterine pregnancy with the intention other than to produce a live-born infant that does not result in live birth. This excludes management of prolonged retention of products of conception following fetal death.

Infant Death - The death of a live-born infant before one year of age.

<u>Live Birth</u> - A live birth is the complete expulsion or extraction from its mother of a result of conception, irrespective of the duration of pregnancy, which, after such separation, breathes or shows any other evidence of life, such as beating of the heart, pulsation of umbilical cord, or definite movement of voluntary muscles.

<u>Low Birthweight</u> - A weight at birth of less than 2,500 grams or 5 lbs., 8 oz.

<u>Maternal Death</u> - For the purpose of this publication, it is the death of a woman while pregnant or within 42 days of termination of pregnancy. This is irrespective of the duration and site of the pregnancy or its management but not from accidental or incidental causes. ICD-10 codes A34, O00-O95, O98-O99.

Neonatal Death - The death of a live-born infant that occurs within the first 27 days of life.

Occurrence Data - Vital statistics compiled on the basis of where the vital event actually occurred.

<u>Paternity Affidavit</u> - A legal document signed by both parents declaring the paternity of their child.

<u>Postneonatal Death</u> - The death of a live-born infant that occurs after the 27th day of life but before one year of age.

<u>Residence Data</u> – Vital statistics compiled on the basis of the usual place of residence of the person(s) to whom the vital event occurred. For births and fetal deaths, residence is defined as

#### APPENDIX B (Cont'd)

the mother's usual place of residence.

<u>Unemancipated Minor</u> – For the purpose of this publication and reporting of Induced Termination of Pregnancy (ITOP), any person under the age of 18 years who has not graduated from high school and is neither married nor who has been otherwise emancipated.

<u>Male-Female Marriage</u> – For the purpose of this publication and reporting of marriages, where the groom is a male who is marrying a female bride.

<u>Same-Sex Marriage</u> – For the purpose of this publication and reporting of marriages, where both partners are of the same sex; male is marrying another male, female is marrying another female.



# West Virginia Vital Statistics Appendix C: Grams Conversion

APPENDIX C
Converting Pounds/Ounces into Grams

|        |       |       |       |       |       |       |       | Our   | ices  |       |       |       |       |       |       |       |
|--------|-------|-------|-------|-------|-------|-------|-------|-------|-------|-------|-------|-------|-------|-------|-------|-------|
| Pounds | 0     | 1     | 2     | 3     | 4     | 5     | 6     | 7     | 8     | 9     | 10    | 11    | 12    | 13    | 14    | 15    |
| 0      |       | 28    | 57    | 85    | 113   | 142   | 170   | 198   | 227   | 255   | 284   | 312   | 340   | 369   | 397   | 425   |
| 1      | 454   | 482   | 510   | 539   | 567   | 595   | 624   | 652   | 680   | 709   | 737   | 765   | 794   | 822   | 851   | 879   |
| 2      | 907   | 936   | 964   | 992   | 1,021 | 1,049 | 1,077 | 1,105 | 1,134 | 1,162 | 1,191 | 1,219 | 1,247 | 1,276 | 1,304 | 1,332 |
| 3      | 1,361 | 1,389 | 1,418 | 1,446 | 1,474 | 1,503 | 1,531 | 1,559 | 1,588 | 1,616 | 1,644 | 1,673 | 1,701 | 1,729 | 1,758 | 1,786 |
| 4      | 1,814 | 1,843 | 1,871 | 1,899 | 1,928 | 1,956 | 1,985 | 2,013 | 2,041 | 2,070 | 2,098 | 2,126 | 2,155 | 2,183 | 2,211 | 2,240 |
| 5      | 2,268 | 2,296 | 2,325 | 2,353 | 2,381 | 2,410 | 2,438 | 2,466 | 2,495 | 2,523 | 2,552 | 2,580 | 2,608 | 2,637 | 2,665 | 2,693 |
| 6      | 2,722 | 2,750 | 2,778 | 2,807 | 2,835 | 2,863 | 2,892 | 2,920 | 2,948 | 2,977 | 3,005 | 3,033 | 3,062 | 3,090 | 3,119 | 3,147 |
| 7      | 3,175 | 3,204 | 3,232 | 3,260 | 3,289 | 3,317 | 3,345 | 3,373 | 3,402 | 3,430 | 3,459 | 3,487 | 3,515 | 3,544 | 3,572 | 3,600 |
| 8      | 3,629 | 3,657 | 3,686 | 3,714 | 3,742 | 3,771 | 3,799 | 3,827 | 3,856 | 3,884 | 3,912 | 3,941 | 3,969 | 3,997 | 4,026 | 4,054 |
| 9      | 4,082 | 4,111 | 4,139 | 4,167 | 4,196 | 4,224 | 4,253 | 4,281 | 4,309 | 4,338 | 4,366 | 4,394 | 4,423 | 4,451 | 4,479 | 4,508 |
| 10     | 4,536 | 4,564 | 4,593 | 4,621 | 4,649 | 4,678 | 4,706 | 4,734 | 4,763 | 4,791 | 4,820 | 4,848 | 4,876 | 4,905 | 4,933 | 4,961 |
| 11     | 4,990 | 5,018 | 5,046 | 5,075 | 5,103 | 5,131 | 5,160 | 5,188 | 5,216 | 5,245 | 5,273 | 5,301 | 5,330 | 5,358 | 5,387 | 5,415 |
| 12     | 5,443 | 5,472 | 5,500 | 5,528 | 5,557 | 5,585 | 5,613 | 5,641 | 5,670 | 5,698 | 5,727 | 5,755 | 5,783 | 5,812 | 5,840 | 5,868 |
| 13     | 5,897 | 5,925 | 5,954 | 5,982 | 6,010 | 6,039 | 6,067 | 6,095 | 6,124 | 6,152 | 6,180 | 6,209 | 6,237 | 6,265 | 6,294 | 6,322 |
| 14     | 6,350 | 6,379 | 6,407 | 6,435 | 6,464 | 6,492 | 6,521 | 6,549 | 6,577 | 6,606 | 6,634 | 6,662 | 6,691 | 6,719 | 6,747 | 6,776 |

West Virginia Bureau for Public Health Health Statistics Center, Vital Statistics System, 2022