

# RATIONAL DRUG THERAPY PROGRAM

WVBMS Drug Utilization Board

September 22, 2021

Presented by Angela Wowczuk Doctor of Pharmacy, BCPS, AAHIVE West Virginia University School of Pharmacy



# **RDTP UPDATES**

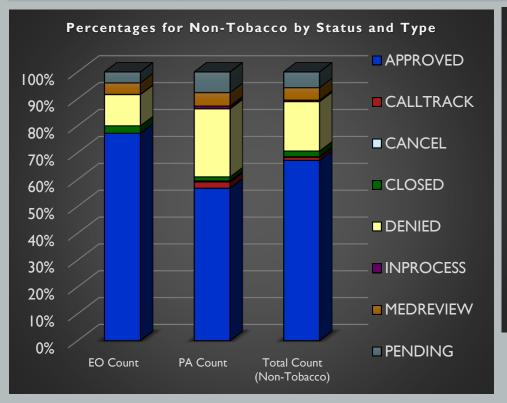
Staffing changes

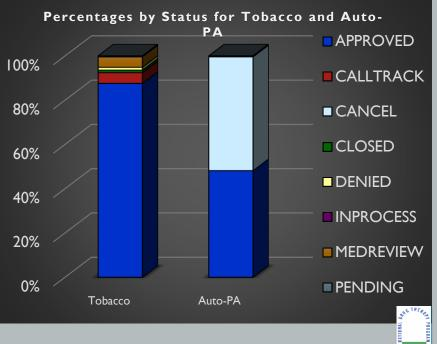
New contract



#### **MAY 2021 PROGRAM SUMMARY**

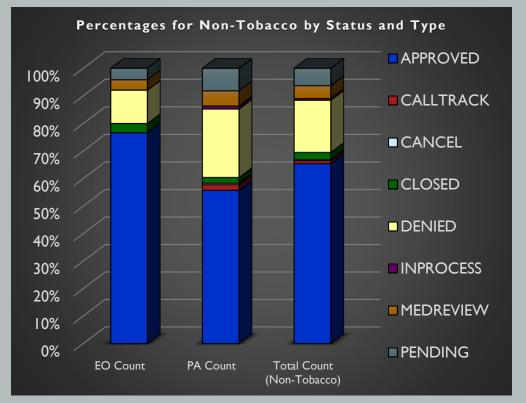
Status	<b>EO Count</b>	% of EO Total	PA Count	% of PA Total	<b>Total Count</b>	% of Total
APPROVED	6,656	77.21%	4,774	56.80%	11,430	67.13%
DENIED	1,001	11.61%	2,126	25.29%	3,127	18.37%
PENDING	351	4.07%	645	7.67%	996	5.85%
Total Program Reviews (including Calltrack, Cancel, Closed, Inprocess, and Medreview status)	8,621	48.63% Of EO/PA total	8,405	47.41% Of EO/PA total	17,026	96.04%
# Member ID# s	6,926	1.24	7,117	1.18	14,043	1.21

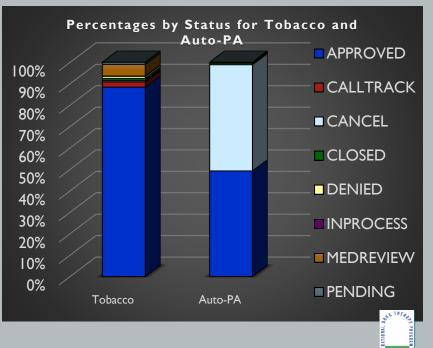




### JUNE 2021 PROGRAM SUMMARY

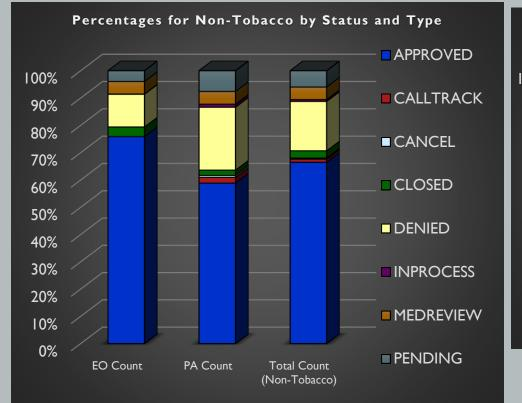
Status	<b>EO Count</b>	% of EO Total	PA Count	% of PA Total	<b>Total Count</b>	% of Total
APPROVED	6,496	76.64%	5,465	55.75%	11,961	65.44%
DENIED	1,023	12.07%	2,434	24.83%	3,457	18.91%
PENDING	352	4.15%	799	8.15%	1,151	6.30%
Total Program Reviews (including Calltrack, Cancel, Closed, Inprocess, and Medreview status)	8,476	44.59% Of EO/PA total	9,802	<b>51.56%</b> Of EO/PA total	18,278	96.15%
# Member ID# s	6,819	1.24	8,041	1.22	14,860	1.23

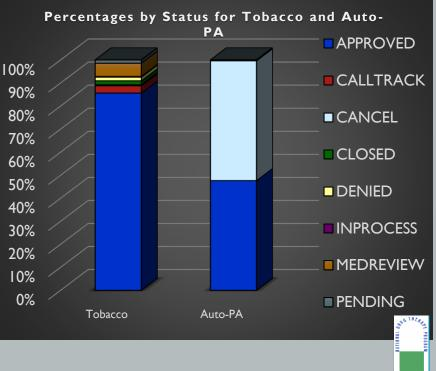




# JULY 2021 PROGRAM SUMMARY

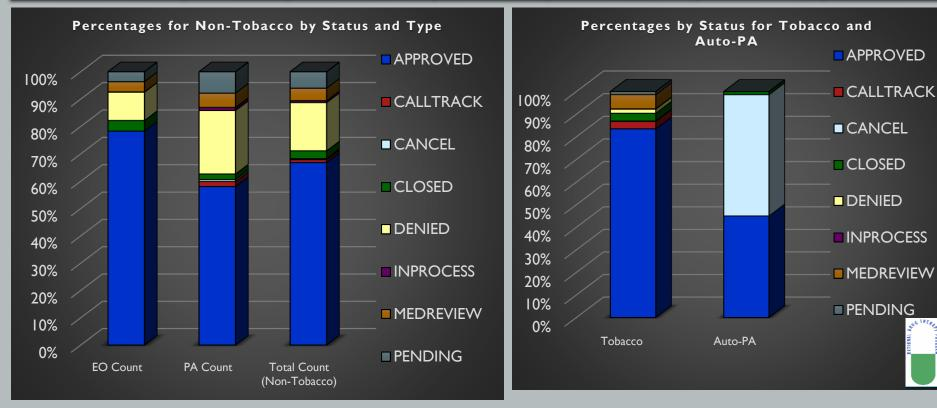
Status,	<b>EO Count</b>	% of EO Total	PA Count	% of PA Total	<b>Total Count</b>	% of Total
APPROVED	6,002	75.88%	5,740	58.87%	11,742	66.49%
DENIED	947	11.97%	2,246	23.03%	3,193	18.08%
PENDING	313	3.96%	740	7.59%	1,053	5.96%
Total Program Reviews (including Calltrack, Cancel, Closed, Inprocess, and Medreview status)	7,910	43.09% Of EO/PA total	9,751	53.12% Of EO/PA total	17,661	96.21%
# Member ID# s	6,403	1.24	8,152	1.20	14,555	1.21





#### **AUGUST 2021 PROGRAM SUMMARY**

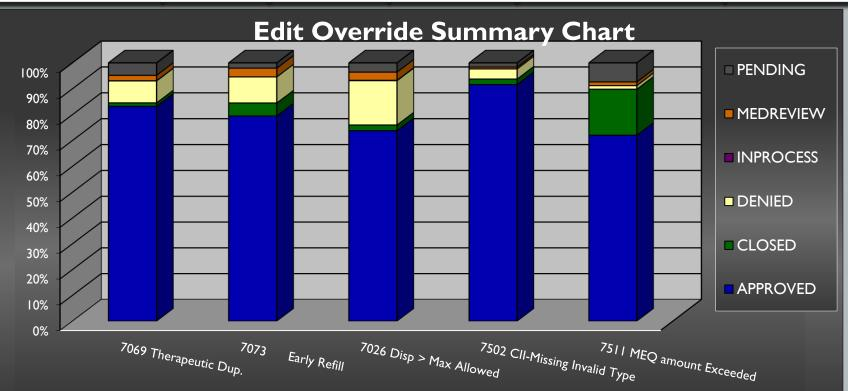
Status,	<b>EO Count</b>	% of EO Total	PA Count	% of PA Total	<b>Total Count</b>	% of Total
APPROVED	6,201	78.32%	6,009	58.07%	12,210	66.85%
DENIED	820	10.36%	2,400	23.19%	3,220	17.63%
PENDING	288	3.64%	807	7.80%	1,095	5.99%
Total Program Reviews (including Calltrack, Cancel, Closed, Inprocess, and Medreview status)	7,918	41.82% Of EO/PA total	10,348	54.65% Of EO/PA total	18,266	96.47%
# Member ID# s	6,349	1.25	8,564	1.21	14,913	1.22



HERA

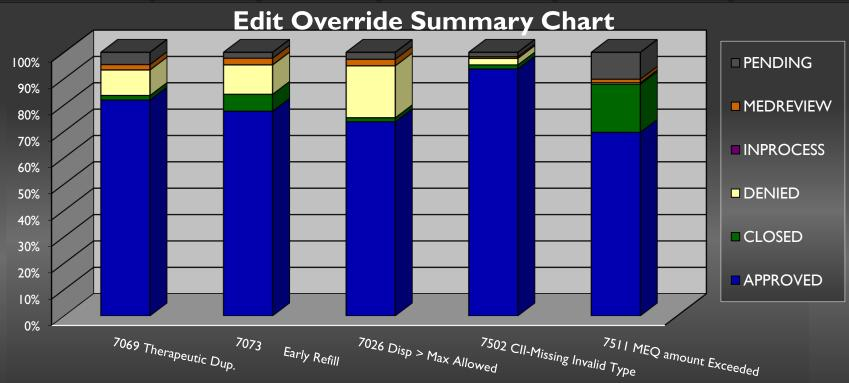
#### **MAY 2021 EDIT OVERRIDES**

	7069	7073	7026	7502 CII	7511
EO Status	Ther.Dup	Early Refill	<b>Exceeds Max</b>	Missing Invalid Type	MME Exceeded
APPROVED	83.21%	79.48%	73.81%	91.62%	72.03%
DENIED	8.49%	10.07%	17.14%	3.92%	1.41%
PENDING	4.79%	2.01%	3.55%	I.60%	7.34%
<b>Total EO's</b> (including, Closed, Inprocess, and Medreview status)	3,735	I,886	817	561	354
% of TOTAL EO					
COUNT	40.50%	20.45%	8.86%	6.08%	3.84%



#### JUNE 2021 EDIT OVERRIDES

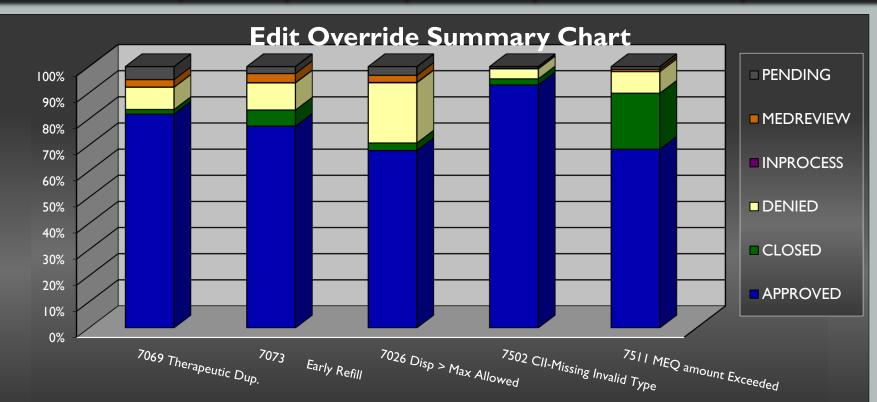
	7069	7073	7026	7502 CII	7511
EO Status	Ther.Dup	Early Refill	Disp > Exceeds Max	<b>Missing Invalid Type</b>	MME Exceeded
APPROVED	81.88%	77.64%	73.65%	93.68%	69.62%
DENIED	9.68%	11.13%	19.69%	2.47%	0.54%
PENDING	4.64%	2.24%	2.64%	1.69%	10.22%
<b>Total EO's</b> (including, Closed, Inprocess, and Medreview status)	3,493	1,923	721	649	372
% of TOTAL EO COUNT	37.83%	20.83%	7.81%	7.03%	4.03%



ANG THERAS

# JULY 2021 EDIT OVERRIDES

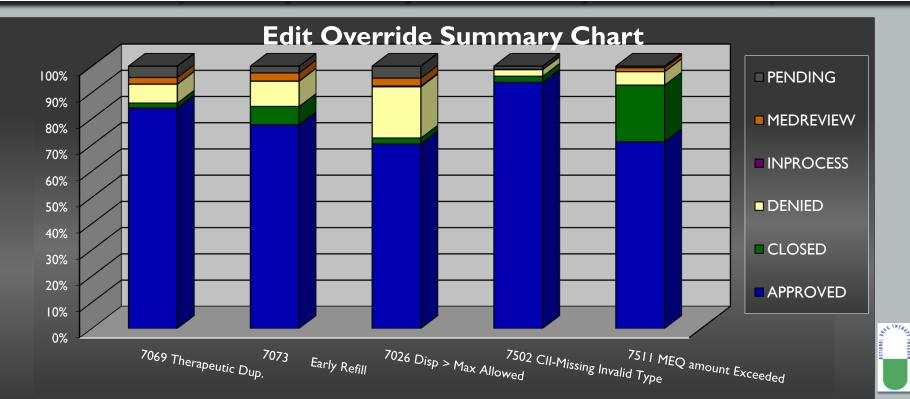
	7069	7073	7026	7502 CII	7511
EO Status	Ther.Dup	Early Refill	<b>Exceeds Max</b>	Missing Invalid Type	MME Exceeded
APPROVED	81.82%	77.23%	67.91%	93.00%	68.41%
DENIED	8.50%	10.37%	23.02%	3.83%	8.24%
PENDING	4.97%	2.66%	3.31%	0.67%	1.10%
<b>Total EO's</b> (including, Closed, Inprocess, and Medreview status)	3,257	I,880	695	600	364
% of TOTAL EO					
COUNT	37.31%	21.53%	7.96%	6.87%	4.17%



SO THERAS

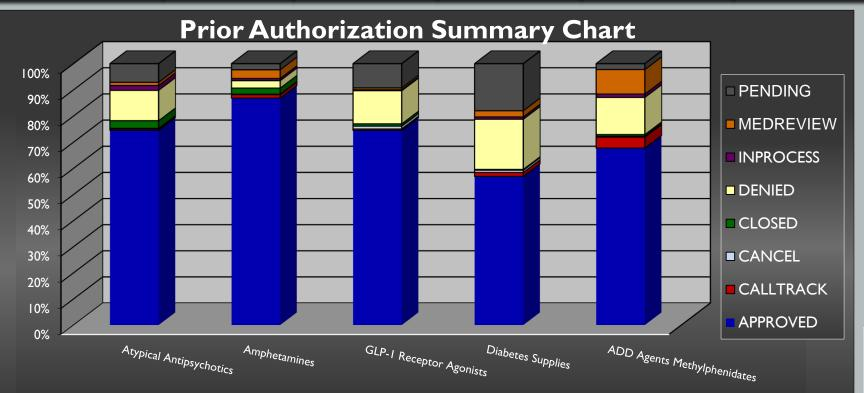
#### **AUGUST 2021 EDIT OVERRIDES**

	7069	7073	7026	7502 CII	7511
EO Status	Ther.Dup	Early Refill	Disp > Exceeds Max	Missing Invalid Type	<b>MME Exceeded</b>
APPROVED	84.05%	77.65%	70.35%	93.85%	71.17%
DENIED	7.19%	9.61%	19.52%	2.49%	5.11%
PENDING	4.29%	2.56%	4.54%	1.16%	0.60%
<b>Total EO's</b> (including, Closed, Inprocess, and Medreview status)	3,311	1,915	661	602	333
% of TOTAL EO					
COUNT	38.27%	22.13%	7.64%	6.96%	3.85%



# MAY 2021 PA STATS

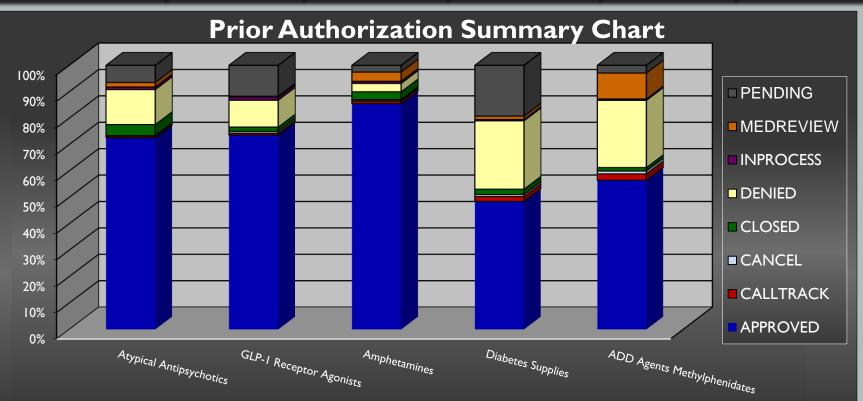
	Atypical		<b>GLP-I</b> Receptor	Diabetic	ADD Agents
EO Status	Antipsychotics	Amphetamines	Agonists	Supplies	Methylphenidates
APPROVED	74.54%	86.83%	74.51%	56.93%	67.74%
DENIED	11.61%	2.83%	12.66%	19.17%	14.19%
PENDING	7.13%	2.33%	9.27%	17.99%	2.26%
<b>Totals</b> (including Calltrack, Cancel, Closed, Inprocess, Medreview status)	982	600	561	339	310



abe THERAS

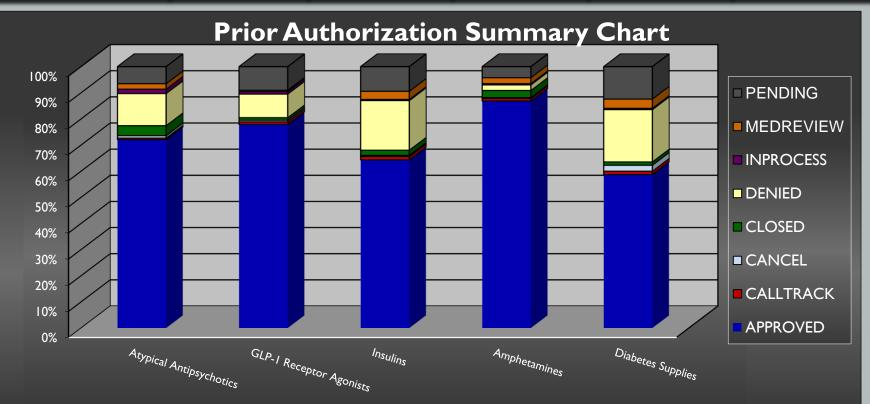
# JUNE 2021 PA STATS

EO Status	Atypical Antipsychotics	GLP-I Receptor Agonists	Amphetamines	Diabetes Supplies	ADD Agents Methylphenidates
APPROVED	72.55%	73.59%	85.53%	48.46%	56.50%
DENIED	13.25%	10.18%	3.18%	25.90%	25.46%
PENDING	6.49%	11.69%	2.54%	19.23%	2.92%
<b>Totals</b> (including Calltrack, Cancel, Closed, Inprocess, Medreview status)	1,155	727	629	390	377



# JULY 2021 PA STATS

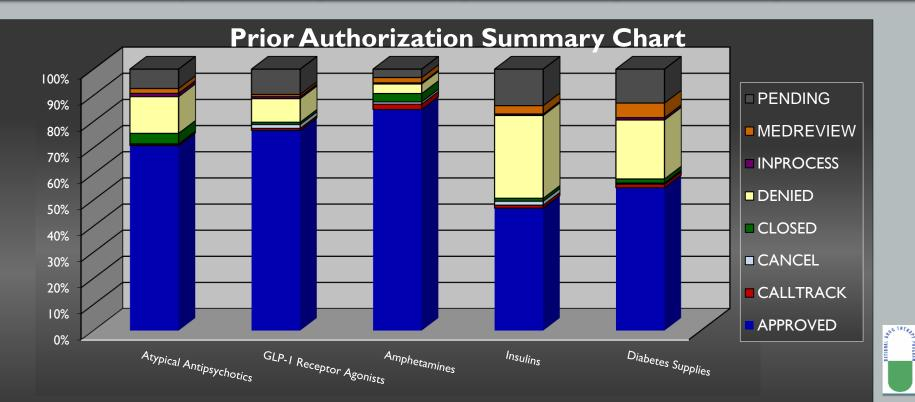
EO Status APPROVED DENIED PENDING	Atypical Antipsychotics 72.08% 12.28% 6.53%	GLP-1 Receptor Agonists 77.90% 9.04% 9.04%		Amphetamines 86.83% 2.11% 4.23%	<b>Diabetes Supplies</b> 58.73% 20.00% 12.41%
<b>Totals</b> (including Calltrack, Cancel, Closed, Inprocess, Medreview status)	1,010	9.04%	701	615	395



and THERAS

#### AUGUST 2021 PA STATS

EO Status APPROVED DENIED	Antipsychotics 70.81% 14.02%	76.61% 9.01%	Amphetamines 84.59% 3.63%	Insulins 46.89% 31.64%	Diabetic Suplies 54.69% 22.54%
PENDING Totals (including Calltrack, Cancel, Closed, Inprocess, Medreview status)	7.41% 1,134	9.66% 932	3.20% 688	13.94% 531	12.95% 448



# PHONE CALL REQUEST TURNAROUND

May 2021						
	Calls Handled	Avg Speed of Answer	Avg Queue Time	Avg Handle Time		
Medicaid PA Line	6,860	0:23 sec	0:24 sec	3:00 min		
DXC HelpDesk DUR Line	8,813	0:49 sec	0:50 sec	2:15 min		
June 2021						
	Calls Handled	Avg Speed of Answer	Avg Queue Time	Avg Handle Time		
Medicaid PA Line	7,389	0:17 sec	0:17 sec	2:59 min		
DXC HelpDesk DUR Line	8,654	0:35 sec	0:36 sec	2:14 min		
July 202 I						
	Calls Handled	Avg Speed of Answer	Avg Queue Time	Avg Handle Time		
Medicaid PA Line	7,787	0:20 sec	0:22 sec	3:00 min		
DXC HelpDesk DUR Line	8,190	0:42 sec	0:46 sec	2:15 min		
August 2021						
	Calls Handled	Avg Speed of Answer	Avg Queue Time	Avg Handle Time		
Medicaid PA Line	7,728	0:21 sec	0:21 sec	2:55 min		
DXC HelpDesk	8,026	0:42 sec	0:42 sec	2:11 min		

**DUR Line** 

# NUMBER OF CONTACTS

	May 2021	June 2021	July 202 I	August 2021
Less Than or Equal to 3 Notes Per Created EO- PA	97.13%	95.74 %	95.61%	95.06%



Any Questions?

