

RATIONAL DRUGTHERAPY PROGRAM

WVBMS Drug Utilization Board

September 28, 2022

Presented by Angela Wowczuk

Doctor of Pharmacy, BCPS, AAHIVE

Service Assistant Professor

West Virginia University School of Pharmacy



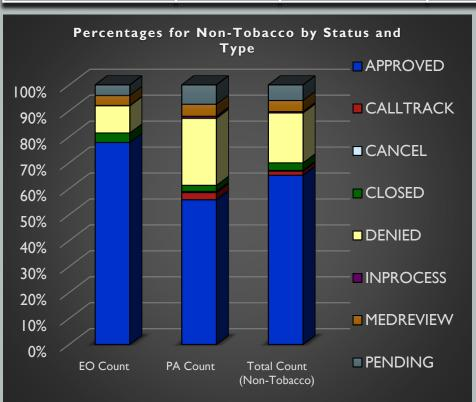
RDTP UPDATES

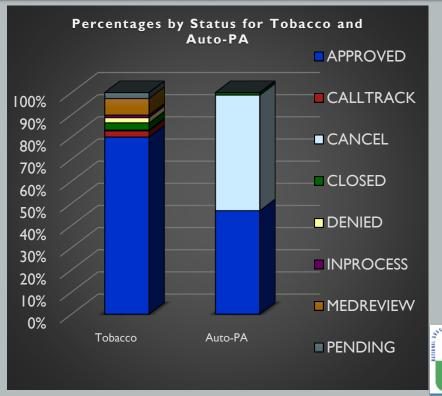
- New Pharmacists and Technicians!
- New Phone System coming late November-December
- New Contract
- ❖ Academic Detailing for ADHD Guidelines in 2023



MAY 2022 PROGRAM SUMMARY

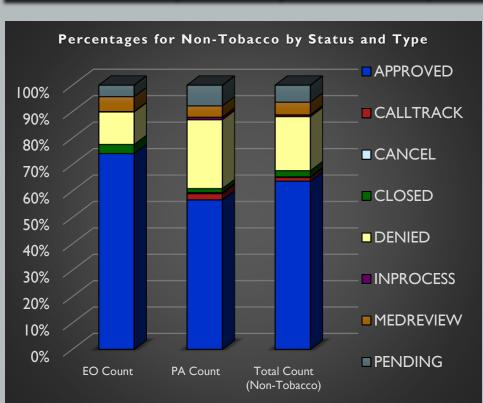
Status	EO Count	% of EO Total	PA Count	% of PA Total	Total Count	% of Total
APPROVED	6,573	77.81%	6,270	55.73%	12,843	65.20%
DENIED	884	10.47%	2,905	25.82%	3,789	19.24%
PENDING	347	4.11%	838	7.45%	1,185	6.02%
Total Program Reviews (including Calltrack, Cancel, Closed, Inprocess, and Medreview status)	8,477	41.09% Of EO/PA total	11,251	54.74% Of EO/PA total	19,698	95.83%
# Member ID# s	6,736	1.25	9,302	1.21	16,038	1.23

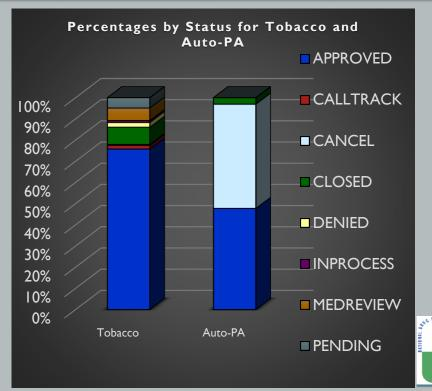




JUNE 2022 PROGRAM SUMMARY

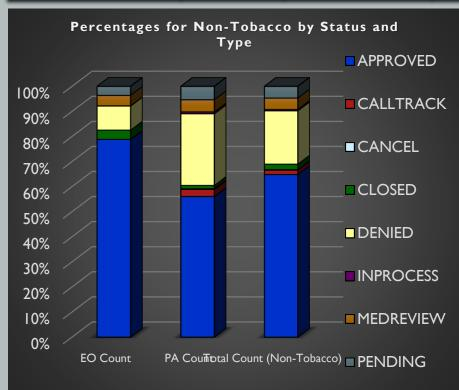
Status	EO Count	% of EO Total	PA Count	% of PA Total	Total Count	% of Total
APPROVED	6,102	74.13%	6,83 l	56.65%	12,933	63.74%
DENIED	1,011	12.28%	3,136	26.01%	4,147	20.44%
PENDING	358	4.35%	942	7.29%	1,300	6.41%
Total Program Reviews (including Calltrack, Cancel, Closed, Inprocess, and Medreview status)	8,231	38.69% Of EO/PA total	12,059	56.69% Of EO/PA total	20,290	95.38%
# Member ID# s	6,387	1.29	9,834	1.23	16,221	1.25

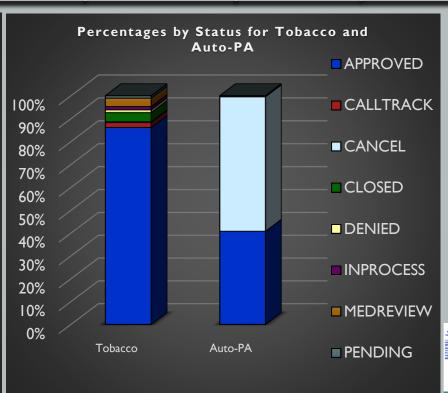




JULY 2022 PROGRAM SUMMARY

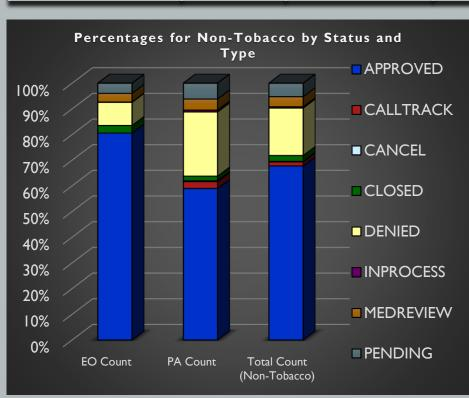
Status	EO Count	% of EO Total	PA Count	% of PA Total	Total Count	% of Total
APPROVED	6,255	78.86%	7,112	56.05%	13,367	64.83%
DENIED	763	9.62%	3,627	28.59%	4,390	21.29%
PENDING	286	3.61%	678	5.34%	964	4.68%
Total Program Reviews (including Calltrack, Cancel, Closed, Inprocess, and Medreview status)	7,932	37.09% Of EO/PA total	12,688	59.33% Of EO/PA total	20,620	96.42%
# Member ID# s	6,025	1.32	10,458	1.21	16,483	1.25

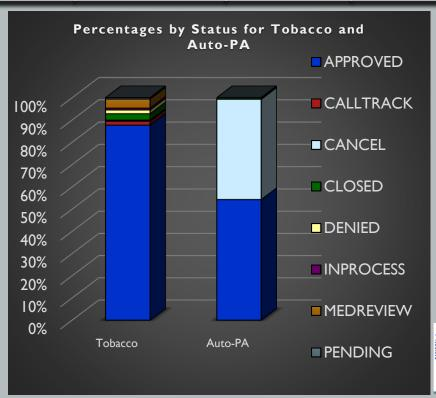




AUGUST 2022 PROGRAM SUMMARY

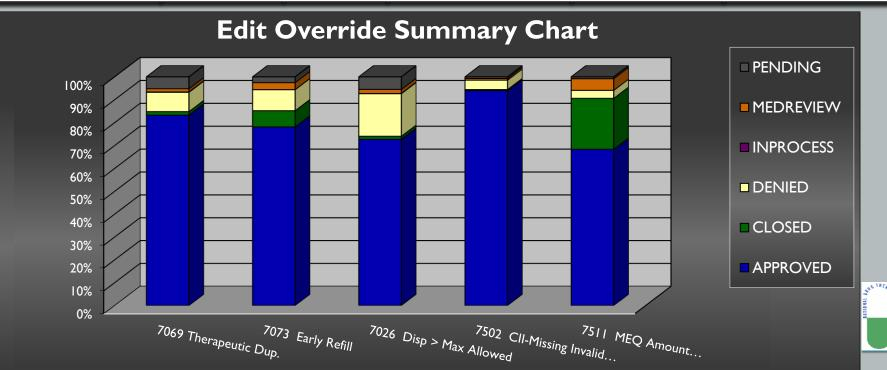
Status	EO Count	% of EO Total	PA Count	% of PA Total	Total Count	% of Total
APPROVED	7,673	80.57%	8,179	58.98%	15,852	67.77%
DENIED	857	9.00%	3,466	24.99%	4,323	18.48%
PENDING	377	3.96%	852	6.14%	1,229	5.25%
Total Program Reviews (including Calltrack, Cancel, Closed, Inprocess, and Medreview status)	9,523	39.31% Of EO/PA total	13,867	57.24% Of EO/PA total	23,390	96.55%
# Member ID# s	7,151	1.33	11,273	1.23	18,424	1.27





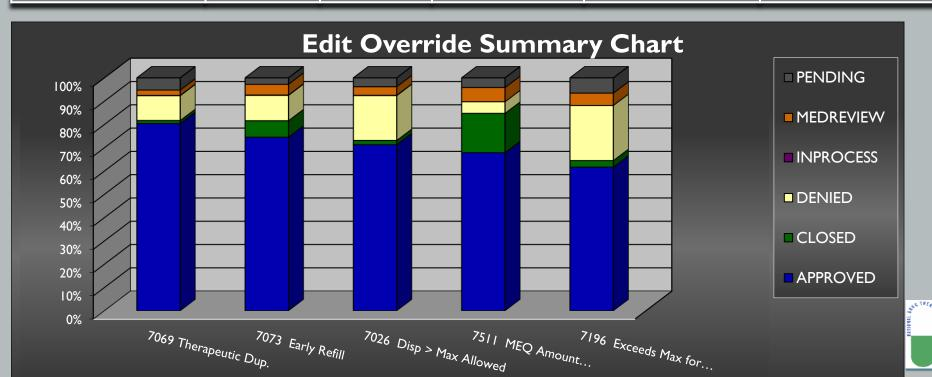
MAY 2022 EDIT OVERRIDES

	7069			7502 CII	
	Therapeutic	7073	7026 Quantity	Missing Invalid	7511 MEQ
EO Status	Duplication	Early Refill	Disp > Exceeds Max	Туре	Amount Exceeded
APPROVED	83.27%	78.12%	72.73%	93.96%	68.36%
DENIED	8.42%	9.16%	18.58%	4.11%	3.49%
PENDING	5.20%	2.52%	5.48%	0.72%	0.80%
Total EO's (including, Closed, Inprocess, and Medreview status)	3,538	2,226	748	414	373
% of TOTAL EO COUNT	38.32%	24.11%	8.10%	4.48%	4.04%



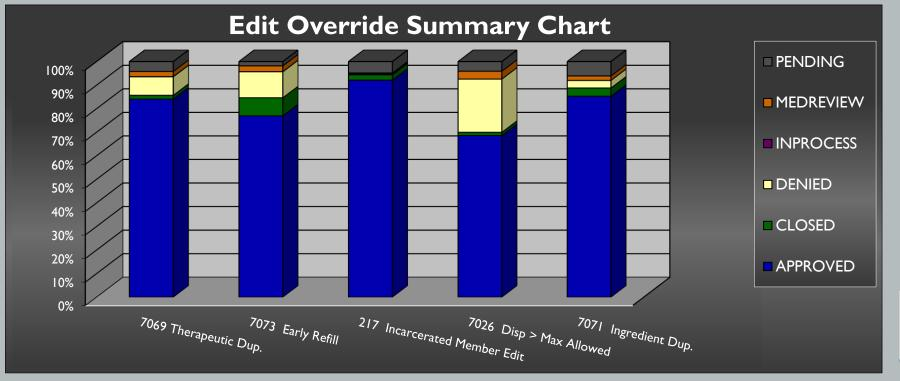
JUNE 2022 EDIT OVERRIDES

	7069		7026 Quantity		
	Therapeutic	7073	Disp > Exceeds	7511 MEQ Amount	7196 Exceeds Max
EO Status	Duplication	Early Refill	Max	Exceeded	for Time Span
APPROVED	80.39%	74.50%	71.30%	67.87%	61.68%
DENIED	10.66%	10.89%	19.27%	4.99%	23.68%
PENDING	5.23%	2.76%	3.80%	4.16%	6.54%
Total EO's (including, Closed, Inprocess, and Medreview status)	3,555	2,102	763	361	321
% of TOTAL EO COUNT	39.38%	23.29%	8.45%	4.00%	3.56%



JULY 2022 EDIT OVERRIDES

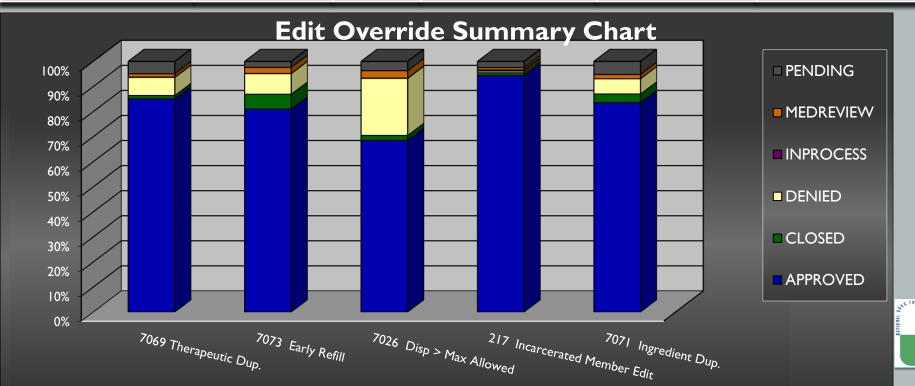
	7069		217		
	Therapeutic	7073	Incarcerated	7026 Quantity	7071 Ingredient
EO Status	Duplication	Early Refill	Member Edit	Disp > Exceeds Max	Duplication
APPROVED	84.07%	76.96%	92.12%	68.59%	85.26%
DENIED	7.87%	11.04%	0.30%	22.61%	3.21%
PENDING	4.22%	1.81%	4.85%	4.10%	6.09%
Total EO's (including, Closed, Inprocess, and Medreview status)	3,202	1,992	660	659	312
% of TOTAL EO COUNT	37.09%	23.08%	7.65%	7.63%	3.61%





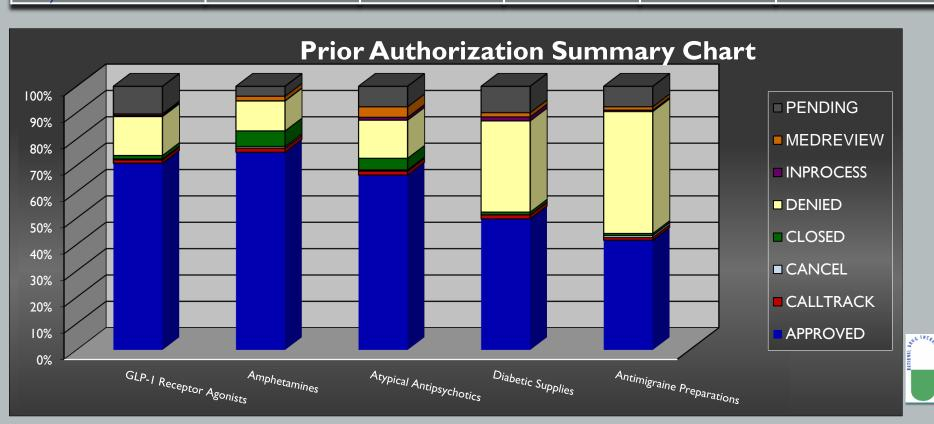
AUGUST 2022 EDIT OVERRIDES

	7069	7073			
	Therapeutic	Early		217 Incarcerated	7071 Ingredient
EO Status	Duplication	Refill	Disp > Exceeds Max	Member Edit	Duplication
APPROVED	85.07%	80.96%	68.51%	94.37%	83.53%
DENIED	7.22%	8.21%	22.76%	0.69%	6.07%
PENDING	4.92%	2.39%	3.69%	2.47%	5.20%
Total EO's (including, Closed, Inprocess, and Medreview status)	4,046	2,301	813	728	346
% of TOTAL EO COUNT	38.87%	22.10%	7.81%	6.99%	3.32%



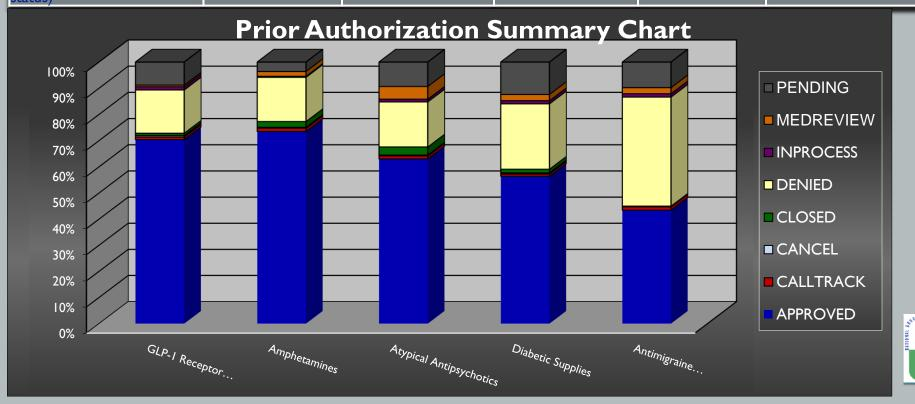
MAY 2022 PA STATS

	GLP-I Receptor		Atypical	Diabetic	
EO Status	Agonists	Amphetamines	Antipsychotics	Supplies	A ntimigraine
APPROVED	70.83%	74.97%	66.34%	49.73%	41.60%
DENIED	14.75%	11.35%	14.46%	34.59%	46.25%
PENDING	10.48%	3.75%	7.77%	10.00%	7.75%
Totals (including Calltrack, Cancel, Closed, Inprocess, Medreview status)	1,193	987	927	740	387



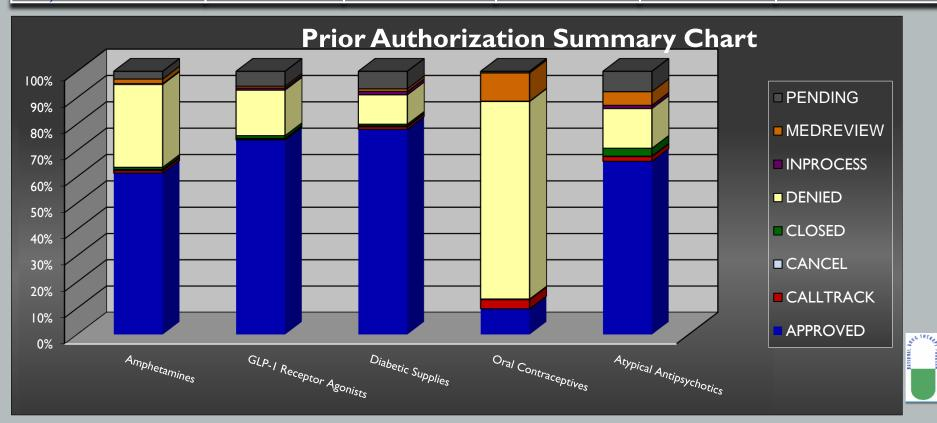
JUNE 2022 PA STATS

EO Status	GLP-I Receptor Agonists	Amphetamines	Atypical Antipsychotics	Diabetic Supplies	Antimigraine Preparations
APPROVED	70.41%	73.52%	63.04%	56.40%	43.44%
DENIED	16.51%	16.88%	17.18%	24.95%	41.65%
PENDING	8.79%	3.59%	9.32%	12.36%	9.77%
Totals (including Calltrack, Cancel, Closed, Inprocess, Medreview status)	1,399	1,031	966	922	389



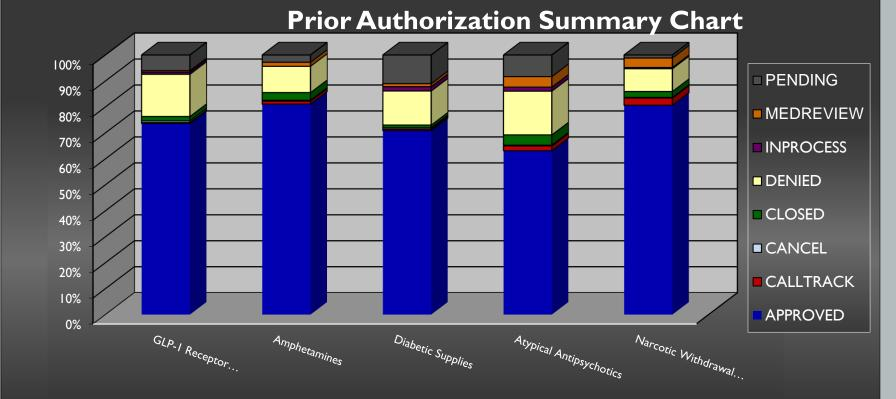
JULY 2022 PA STATS

		GLP-I Receptor	Diabetic	Oral	Atypical
EO Status	Amphetamines	Agonists	Supplies	Contraceptives	Antipsychotics
APPROVED	61.40%	73.97%	78.00%	9.76%	65.86%
DENIED	31.43%	17.27%	11.16%	75.06%	15.08%
PENDING	2.92%	5.65%	6.65%	0.60%	7.72%
Totals (including Calltrack, Cancel, Closed, Inprocess, Medreview status)	1,368	1,291	932	830	829



AUGUST 2022 PA STATS

EO Status	GLP-I Agonists	A mphetamines	Diabetic Supplies	Atypical Antipsychotics	Narcotic Withdrawal Therapy
APPROVED	73.62%	81.09%	70.85%	63.12%	80.65%
DENIED	16.25%	10.12%	13.12%	16.84%	16.84%
PENDING	6.06%	2.80%	11.05%	8.33%	1.15%
Totals (including Calltrack, Cancel, Closed, Inprocess, Medreview status)	1,452	1,216	1,204	1,033	434





PHONE CALL REQUEST TURNAROUND

May 2022

	Calls Presented	Avg Speed of Answer	Avg Handle Time
Medicaid PA Line	8,190	0:37 sec	2:52 min
Gainwell DUR Line	8,432	1:28 min	2:04 min

June 2022

	Calls Presented	Avg Speed of Answer	Avg Handle Time
Medicaid PA Line	8,273	0:26 sec	2:50 min
Gainwell DUR Line	8,290	I:04 min	2:08 min

July 2022

	Calls Presented	Avg Speed of Answer	Avg Handle Time
Medicaid PA Line	9,230	0:49 sec	2:48 min
Gainwell DUR Line	8,367	1:57 min	2:08 min

August 2022

	Calls Presented	Avg Speed of Answer	Avg Handle Time
Medicaid PA Line	9,864	0:51 sec	2:46 min
Gainwell DUR Line	9,559	1:41 min	2:20 min

NUMBER OF CONTACTS

	May 2022	June 2022	July 2022	August 2022
Less Than or Equal to 3 Notes Per Created EO- PA	96.61%	96.55 %	97.58%	97.57 %



THANK YOU

Any Questions?

