

# RATIONAL DRUGTHERAPY PROGRAM

WVBMS Drug Utilization Board

November 17, 2021

Presented by Angela Wowczuk

Doctor of Pharmacy, BCPS, AAHIVE

West Virginia University School of Pharmacy



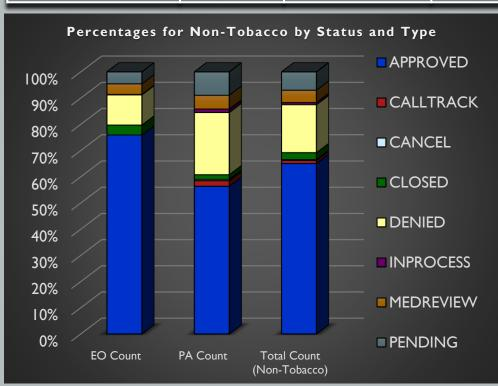
# RDTP UPDATES

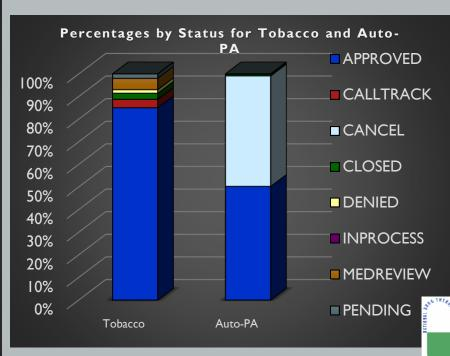
Transition to a new call recording system



#### SEPTEMBER 2021 PROGRAM SUMMARY

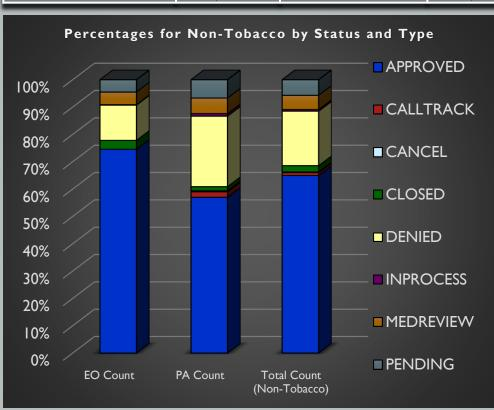
Status	<b>EO</b> Count	% of EO Total	<b>PA</b> Count	% of PA Total	<b>Total Count</b>	% of Total
APPROVED	5,752	75.96%	5,341	56.41%	11,093	65.10%
DENIED	871	11.50%	2,245	23.71%	3,116	18.29%
	344					
PENDING		4.54%	844	8.91%	1,188	6.97%
Total Program Reviews (including Calltrack, Cancel, Closed, Inprocess, and Medreview status)	7,572	43.02% Of EO/PA total	9,468	53.79% Of EO/PA total	17,040	96.81%
# Member ID# s	6,148	1.23	7,951	1.19	14,099	1.21

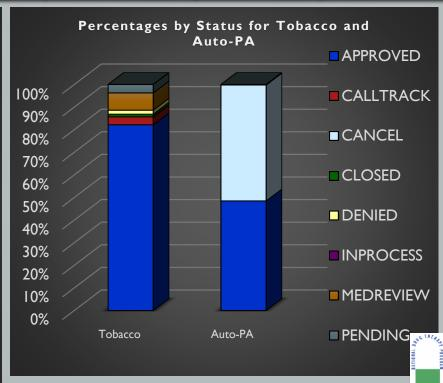




### **OCTOBER 2021 PROGRAM SUMMARY**

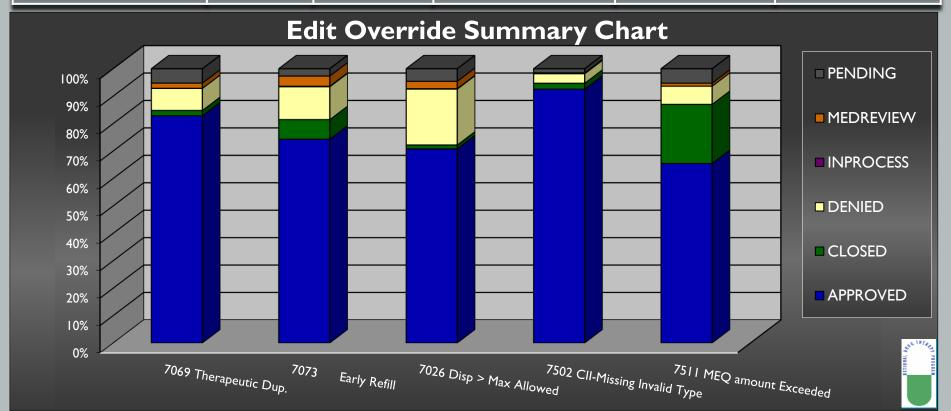
Status	<b>EO</b> Count	% of EO Total	<b>PA</b> Count	% of PA Total	<b>Total Count</b>	% of Total
APPROVED	5,957	74.57%	5,484	56.99%	11,441	64.97%
DENIED	1,030	12.89%	2,481	25.78%	3,511	19.94%
PENDING	360	4.51%	644	6.69%	1,004	5.70%
Total Program Reviews (including Calltrack, Cancel, Closed, Inprocess, and Medreview status)	7,989	44.09% Of EO/PA total	9,622	53.10% Of EO/PA total	17,611	97.19%
# Member ID# s	6,509	1.23	8,035	1.20	14,544	1.21





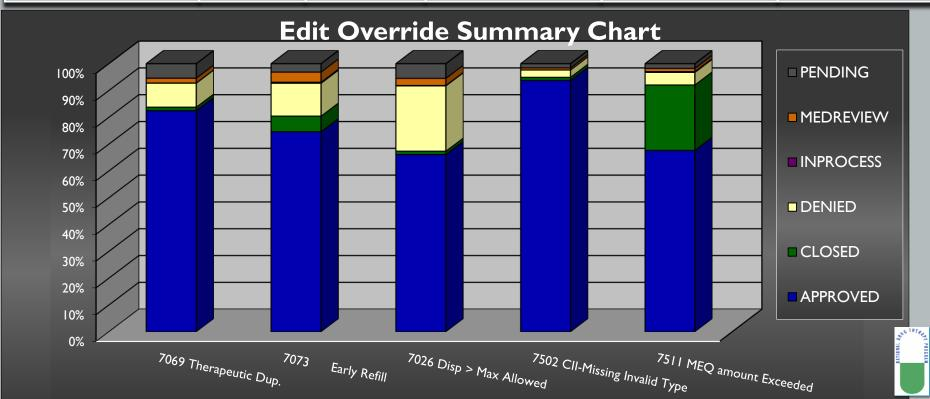
### SEPTEMBER 2021 EDIT OVERRIDES

	7069	7073	7026 Disp>Exceeds	7502 CII-Missing	7511 MME
<b>EO Status</b>	Ther.Dup	Early Refill	Max	Invalid Type	Exceeded
APPROVED	82.85%	74.30%	70.77%	92.56%	65.47%
DENIED	8.04%	11.96%	20.38%	3.47%	6.63%
PENDING	5.24%	2.66%	4.58%	1.49%	5.25%
Total EO's (including, Closed, Inprocess, and Medreview status)	3,148	1,689	633	605	362
% of TOTAL EO COUNT	37.64%	20.19%	7.57%	7.23%	4.33%



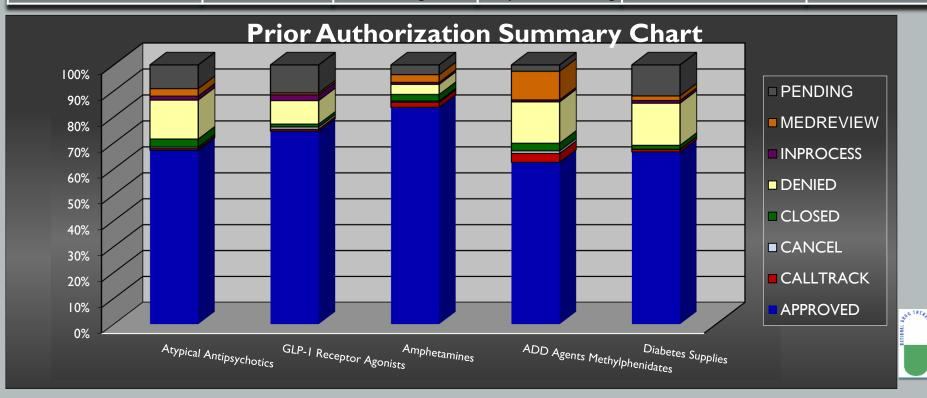
#### **OCTOBER 2021 EDIT OVERRIDES**

	7069	7073	7026	7502 CII	7511
<b>EO Status</b>	Ther.Dup	<b>Early Refill</b>	Disp > Exceeds Max	Missing Invalid Type	MME Exceeded
APPROVED	82.48%	74.61%	66.11%	93.76%	67.65%
DENIED	8.95%	12.26%	24.37%	2.73%	4.71%
PENDING	5.40%	3.13%	5.46%	1.56%	1.76%
Total EO's (including, Closed, Inprocess, and Medreview status)	3,317	1,851	714	513	340
% of TOTAL EO COUNT	37.90%	21.15%	8.16%	5.86%	3.89%



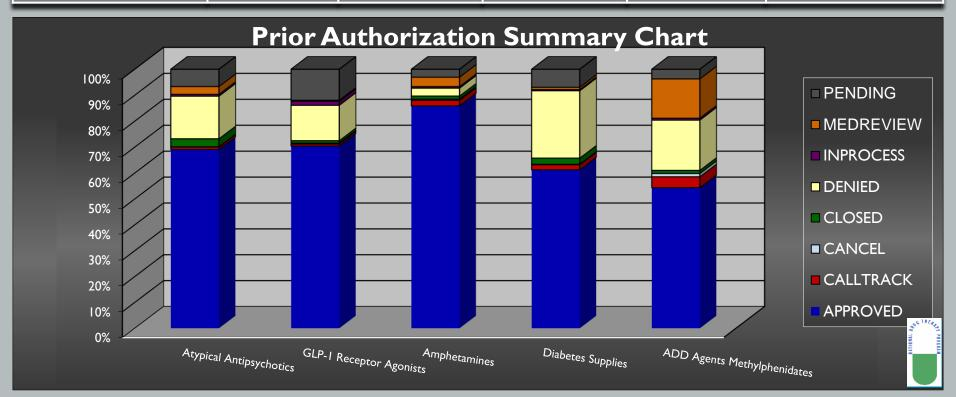
#### SEPTEMBER 2021 PA STATS

	Atypical	<b>GLP-I</b> Receptor		ADD Agents	Diabetic
<b>EO Status</b>	<b>Antipsychotics</b>	Agonists	<b>Amphetamines</b>	Methylphenidates	Supplies
APPROVED	67.14%	74.51%	83.68%	62.50%	66.50%
DENIED	15.02%	9.07%	3.89%	15.93%	16.24%
PENDING	9.11%	10.78%	3.74%	2.45%	11.93%
Totals (including Calltrack, Cancel, Closed, Inprocess, Medreview status	1,065	816	668	408	394
PENDING	aripiprazole 5mg	semaglutide 0.25 or 0.5mg	dextroamphetamine /amphetamine 20mg	methylphenidate 20mg	Dexcom



## OCTOBER 2021 PA STATS

	<b>/ 1</b>	GLP-I Receptor		Diabetic	ADD Agents
<b>EO Status</b>	<b>Antipsychotics</b>	Agonists	<b>Amphetamines</b>	Supplies	<b>Methylphenidates</b>
APPROVED	69.10%	70.39%	85.88%	61.24%	54.34%
DENIED	16.43%	13.64%	3.06%	25.94%	19.35%
PENDING	6.67%	11.95%	3.06%	6.94%	3.72%
Totals (including Calltrack, Cancel, Closed, Inprocess, Medreview status)	974	770	687	663	403
PENDING	aripiprazole 5mg	semaglutide 0.25 or 0.5mg	dextroamphetamine /amphetamine 20mg	Dexcom	methylphenidate 36mg



# PHONE CALL REQUEST TURNAROUND

#### September 2021

	Calls Handled	Avg Speed of Answer	Avg Queue Time	Avg Handle Time
<b>Medicaid PA Line</b>	7,213	0:22 sec	0:23 sec	2:53 min
DXC HelpDesk DUR Line	7,813	0:49 sec	0:50 sec	2:12 min

#### October 2021

	Calls Handled	Avg Speed of Answer	Avg Queue Time	Avg Handle Time
<b>Medicaid PA Line</b>	7,088	0:38 sec	0:40 sec	2:50 min
DXC HelpDesk DUR Line	8,155	1:07 min	1:09 sec	2:02 min

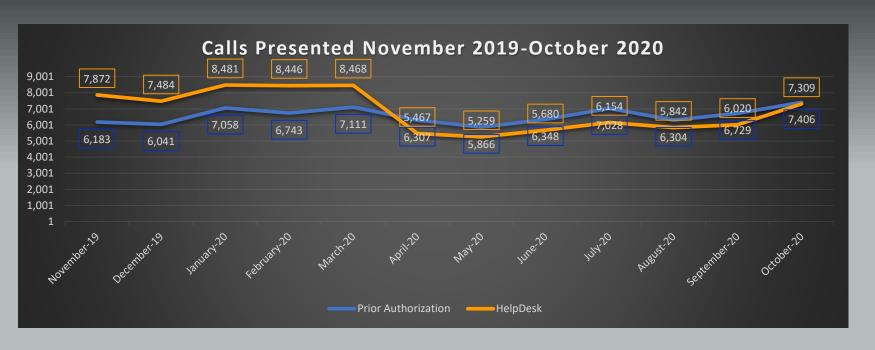


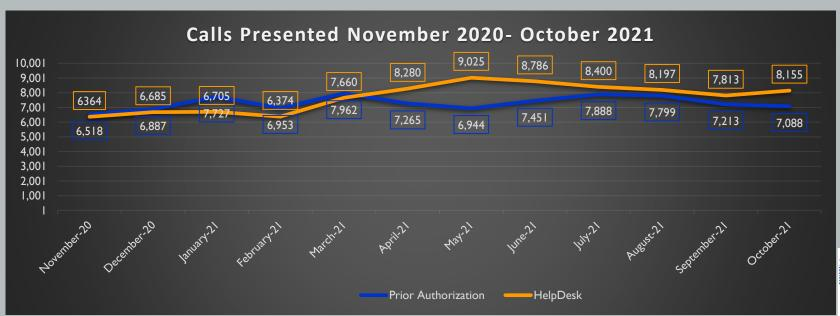
## NUMBER OF CONTACTS

	September 2021	October 2021
Less Than or Equal to 3 Notes Per Created EO-PA	95.87%	96.86 %

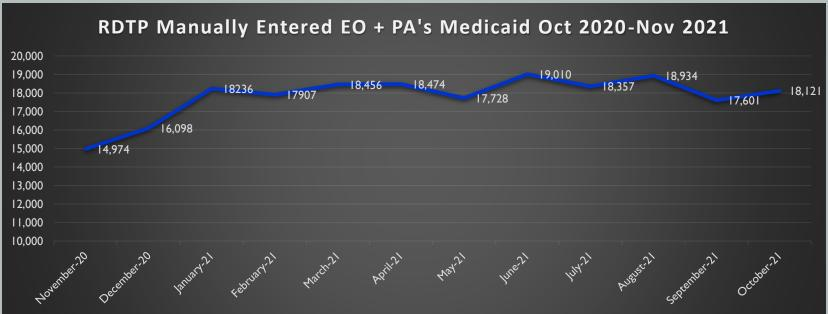














# **THANK YOU**

Any Questions?

